North Carolina Turnpike Authority

Board of Directors Meeting

May 31, 2022



Opening Comments

Secretary Boyette
Chair

Executive Director Comments

JJ Eden
Executive Director

Congratulations, Chambers Family!

Welcoming
Scarlett Claire and Olivia Rose!



Awards & Honors



Operations Committee Report

Montell Irvin, P.E.
Operations Committee Chair

Finance Committee Report

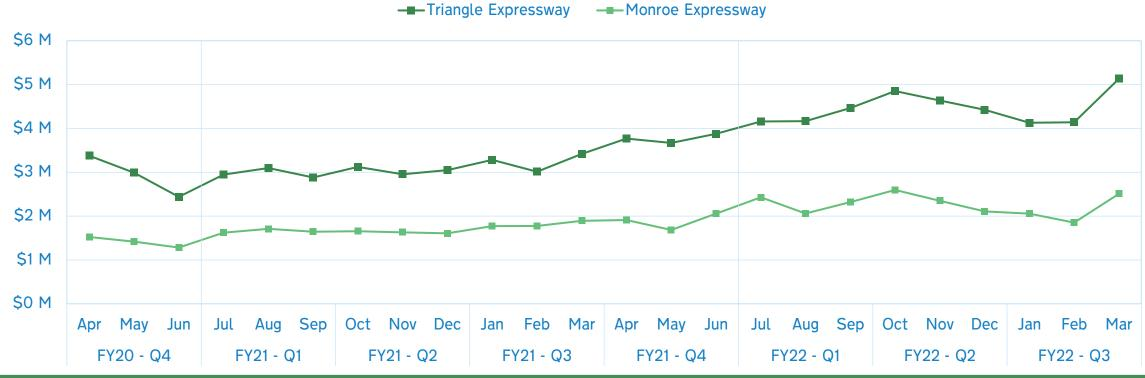
Robert Teer
Finance Committee Chair

Finance & Budget Update

David RoyChief Financial Officer

Kim Medlin Controller

Revenue Statistics



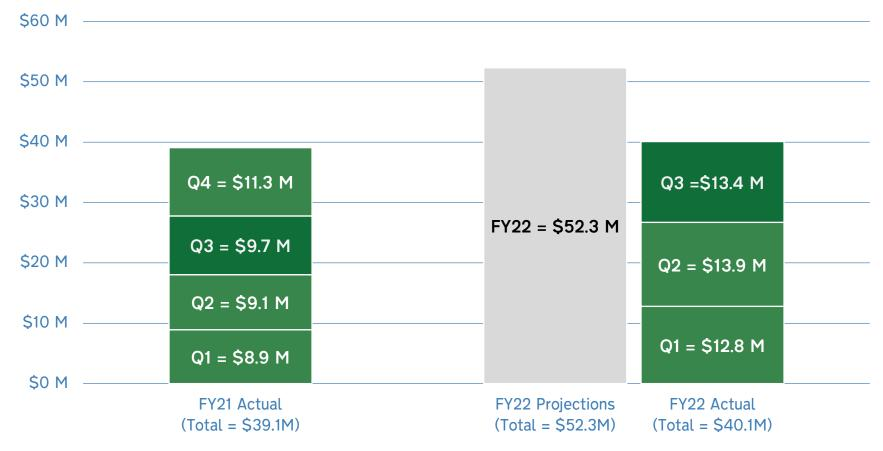
	FY20 – Q4	FY21 – Q1	FY21 – Q2	FY21 – Q3	FY21 - Q4	FY22 - Q1	FY22 – Q2	FY22 – Q3
Triangle Expressway Actual Revenue ¹	\$ 8,810,451	\$8,926,222	\$9,125,206	\$9,710,112	\$11,317,045	\$12,789,168	\$13,912,848	\$13,405,363
YOY Percent Change	-37.9%	-39.5%	-38.3%	-32.8%	28.5%	43.3%	52.5%	38.1%
	FY20 - Q4	FY21 - Q1	FY21 - Q2	FY21 - Q3	FY21 - Q4	FY22 - Q1	FY22 - Q2	FY22 - Q3
Monroe Expressway Actual Revenue ¹	FY20 - Q4 \$ 4,222,890	FY21 - Q1 \$4,974,067	FY21 - Q2 \$4,890,642	FY21 – Q3 \$5,438,045	FY21 - Q4 \$5,647,673	FY22 - Q1 \$6,806,332	FY22 – Q2 \$7,053,956	FY22 - Q3 \$6,416,149

¹Actual revenue is reported on a cash basis

Revenue Statistics

YTD revenues up 44.5% year-over-year

Triangle Expressway

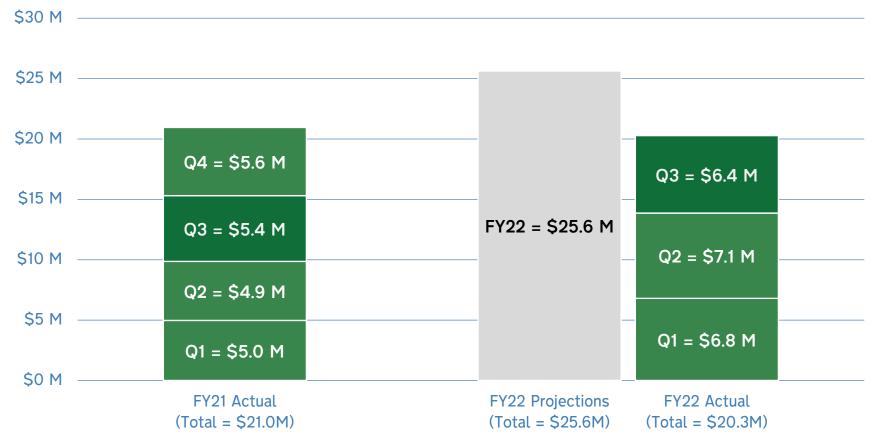


- · Revenue figures are inclusive of all toll revenue and fees
- · Actual revenues reported on a cash basis

Revenue Statistics

Monroe Expressway

YTD revenues up **32.5%** year-over-year

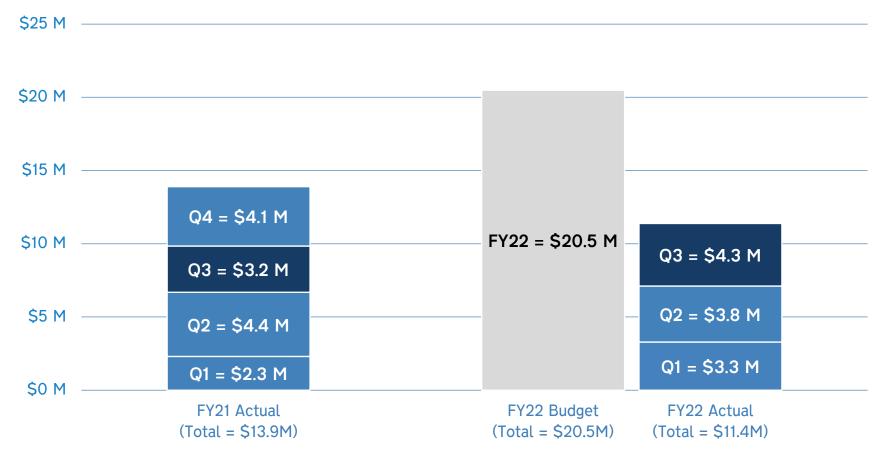


- Revenue figures are inclusive of all toll revenue and fees
- · Actual revenues reported on a cash basis

Operating Expenditures

YTD expenditures **27.0%** lower than projected budget

Triangle Expressway

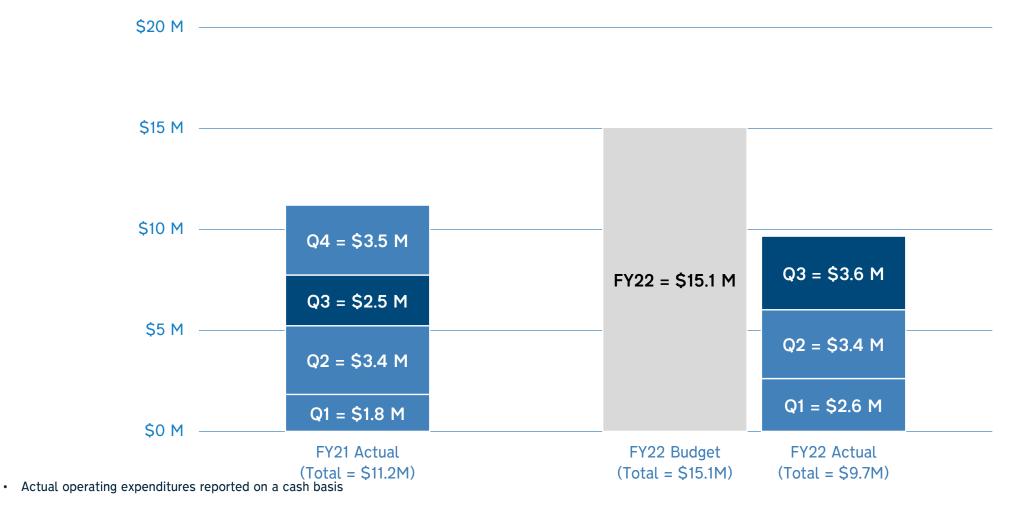


· Actual operating expenditures reported on a cash basis

YTD expenditures 15.7% lower than projected budget

Operating Expenditures

Monroe Expressway



Roadway Operations Update

Dennis Jernigan, P.E. Interim Chief Engineer

Mainline Traffic Statistics Triangle Expressway

147 540 40 12.6% Increase 540 FY21 Q3 AWT = 14,520 FY22 Q3 AWT = 16,350 21.3% Increase **5**4 40 FY21 Q3 AWT = 35,050 FY22 Q3 AWT = 42,520 Morrisville 540 19.1% Increase **5**4 Cary FY21 Q3 AWT = 28,340 FY22 Q3 AWT = 33,760 40 64 64 18.3% Increase Apex FY21 Q3 AWT = 15,440 FY22 Q3 AWT = 18,260 Interchange 16

Q3: January - March

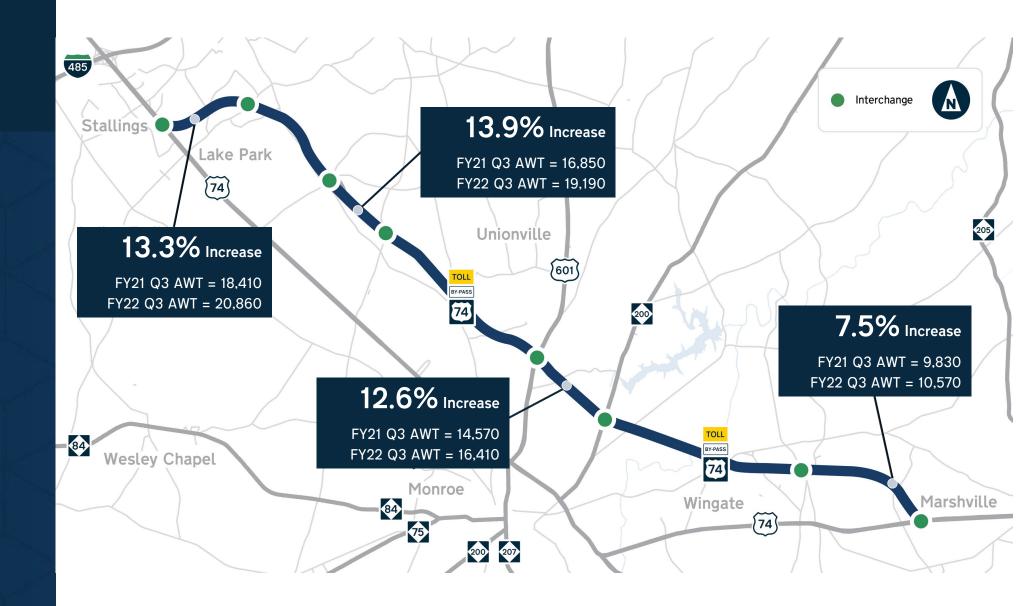
AWT: Average Weekday Traffic

Roadway Maintenance Statistics

Triangle Expressway

	FY 2021 Q4	FY 2022 Q1	FY 2022 Q2	FY 2022 Q3	Rolling Rate
Road Surface	96.8	100.0	98.4	95.7	97.7
Unpaved Shoulders and Ditches	99.3	96.8	98.9	98.7	98.4
Drainage Structures	94.0	92.5	91.7	92.0	92.6
Roadside	95.5	91.6	92.4	94.0	93.4
Traffic Control Devices	92.5	86.5	87.8	89.9	89.2
Overall	95.2	93.0	93.3	93.5	93.8

Mainline Traffic Statistics Monroe Expressway



Q3: January – March

AWT: Average Weekday Traffic

Roadway Maintenance Statistics

Monroe Expressway

	FY 2021 Q4	FY 2022 Q1	FY 2022 Q2	FY 2022 Q3	Rolling Rate
Road Surface	98.8	100.0	97.5	94.3	97.2
Unpaved Shoulders and Ditches	98.0	96.4	99.1	99.3	96.1
Drainage Structures	94.1	94.7	94.7	100.0	95.9
Roadside	91.4	96.8	96.0	95.0	95.8
Traffic Control Devices	91.6	94.9	93.7	96.7	95.9
Overall	90.7	96.7	95.9	96.6	96.3

Chief Engineer's Update

Dennis Jernigan, P.E. Interim Chief Engineer

Projects Under Development

Initial Draft 2024-2033 State Transportation Improvement Program (STIP)

Complete 540 Phase 2
R-2829

Mid-Currituck Bridge R-2576

U.S. 74 Express Lanes
U-6103 and U-2509

4 I-77 South Express Lanes

Fiscal Year that Funding Begins

2026 - ROW, Utilities

2028 - Construction

2024 - ROW, Utilities, Construction

2027 - ROW, Utilities 2030 - Construction

Funded for Preliminary Engineering Only

Center of Excellence – Theme 2

 Theme Title: Active Transportation Management and Integrated Corridor Management

Project Title: Smart Connected and Automated
 Vehicle Fleet Management: Developing Regional
 Dispatch Decision Support for Congestion Mitigation

Benefits of Collaboration

- Continuing to leveraging and extending the AV collaboration begun the completed NCDOT project "Impacts of Autonomous Vehicle Technology on Transportation Systems" led by Dr. Eleni Bardaka of NC State
- Deepening the research partnership with the NCDOT Transportation Mobility & Safety Unit and the NC Turnpike Authority
- Providing foundation for complementary research under the STRIDE regional UTC titled "Utilization of Connectivity and Automation in Support of Transportation Agencies' Decision Making"
- Developed a prototype decision support tool to allow transportation professionals the ability to determine the likely impact of autonomous vehicles on local traffic patterns as well as optimal placement of permanent and temporary variable message signs

I-485 Express Lanes Update

Rachel Ruiz
Implementation Manager

Brian Davis, P.E.
Resident Engineer

I-485 Express Lanes





General Construction Update

Brian Davis, P.E.

Resident Engineer







Tolls and ITS Update

Rachel Ruiz
Implementation Manager

Toll and ITS Progress

Toll Zones

- Gantry Foundation and Conduit
 5 sites Completed 2 sites In Progress 2 sites Pending
- Pull-Off Area
 2 sites Completed 1 site In Progress 5 sites Pending
- Power and Communication
 2 sites scheduled for delivery of power services
 Communication conduit in progress

Intelligent Transportation System (ITS)

- Electronic Message Signs
 Foundations 7 signs Completed 21 signs Pending
- Detectors, Cameras, Power and Communication Communication conduit In Progress

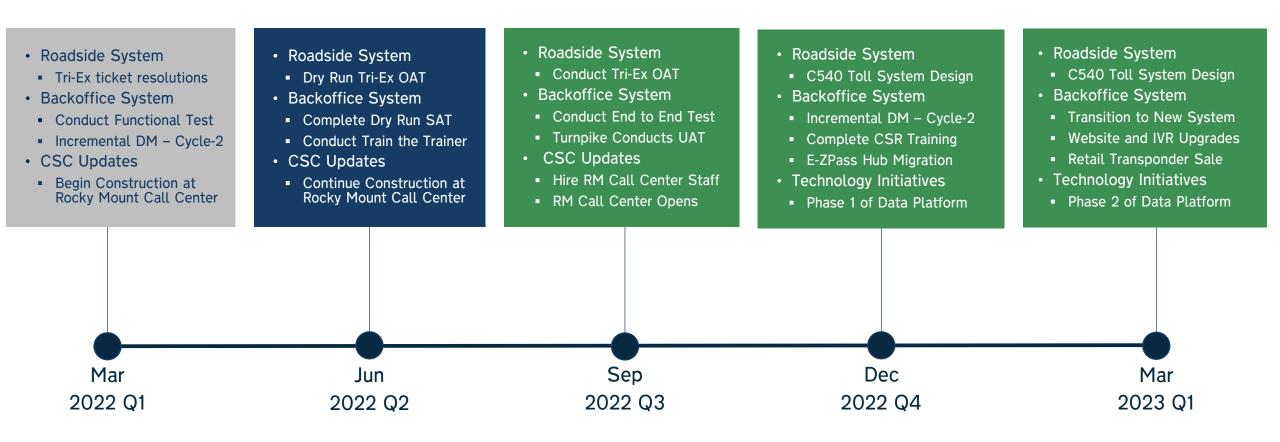




Toll Technology & Customer Service Center Update

Manish Chourey
Chief Technology Officer

Technology Project Timeline Projections



Timeline provides plan dates – subject to changes based on actual activities

Customer Service Update

CSC Operations

- Three walk-in locations serving customers
- Continue to maintain social distancing
- Few agents continue to work from home
- Few agents support from overflow call center

Rocky Mount Overflow Call Center

- Occupancy expected by Summer 2022
- Initial CSC staffing and training plan underway
- Staff training prior to occupancy will leverage the DMV multi-purpose room

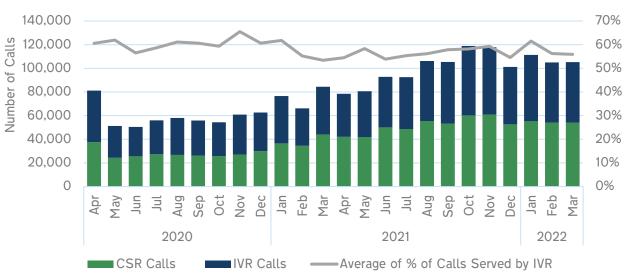
Operation Efficiencies - Review Excessive Paper

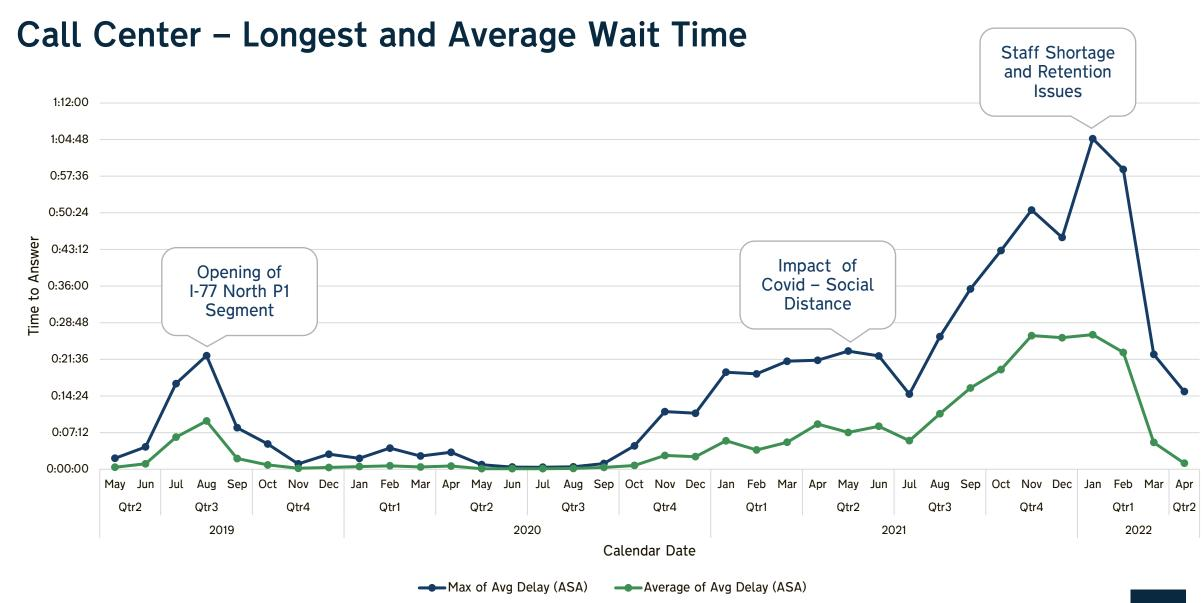
- Nixie (undeliverable letters)
- Incoming correspondences

CSC Walk-In Statistics

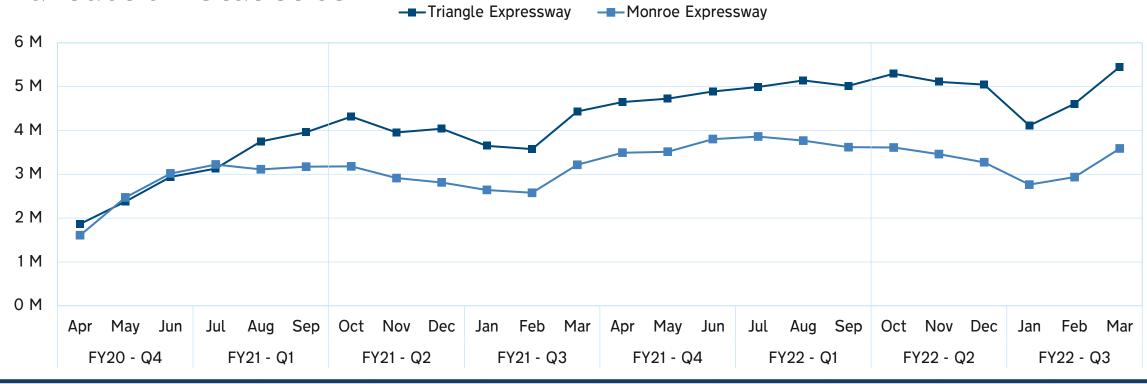


Call Center Statistics





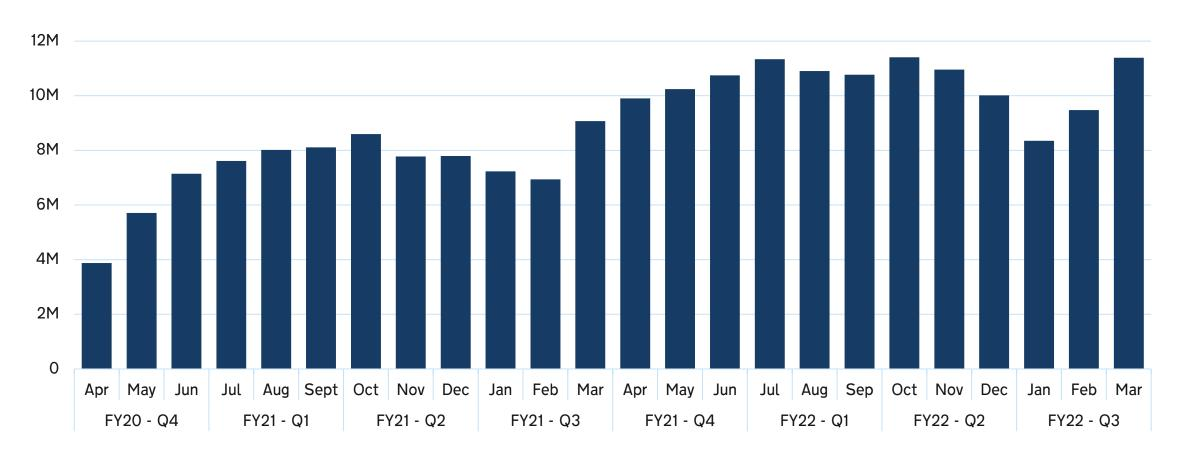
Transaction Statistics



	FY20 - Q4	FY21 - Q1	FY21 – Q2	FY21 – Q3	FY21 - Q4	FY22 - Q1	FY22 - Q2	FY22 - Q3
Triangle Expressway Transactions	7,181,798	10,839,235	12,310,656	11,656,459	14,262,318	15,149,699	15,451,870	14,173,152
YOY Percent Change	-51.5%	-26.8%	-16.4%	-9.1%	98.6%	39.8%	25.5%	21.6%
	FY20 - Q4	FY21 – Q1	FY21 - Q2	FY21 – Q3	FY21 – Q4	FY22 - Q1	FY22 - Q2	FY22 – Q3
Monroe Expressway Transactions	FY20 - Q4 7,097,242	FY21 - Q1 9,508,138	FY21 - Q2 8,907,741	FY21 - Q3 8,435,990	FY21 - Q4 10,809,987	FY22 - Q1 11,248,563	FY22 - Q2 10,342,254	FY22 - Q3 9,286,254

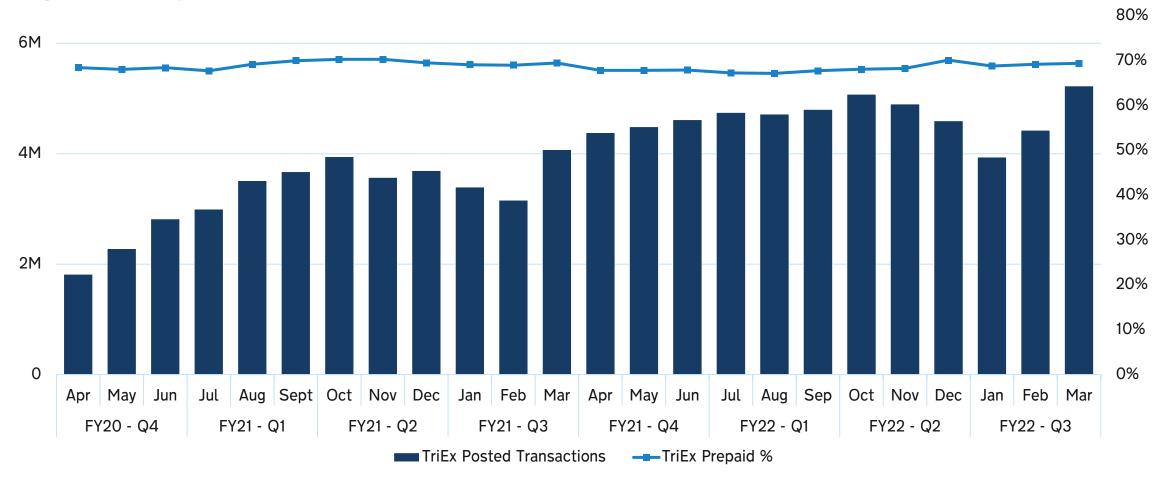
Total Posted Transactions

NC Quick Pass Program



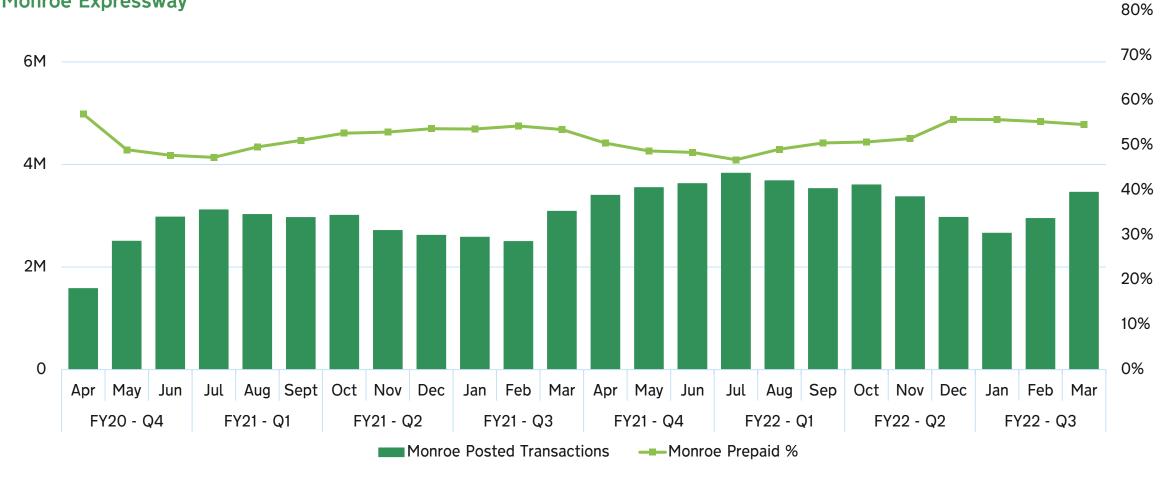
Total Posted Transactions

Triangle Expressway



Total Posted Transactions

Monroe Expressway

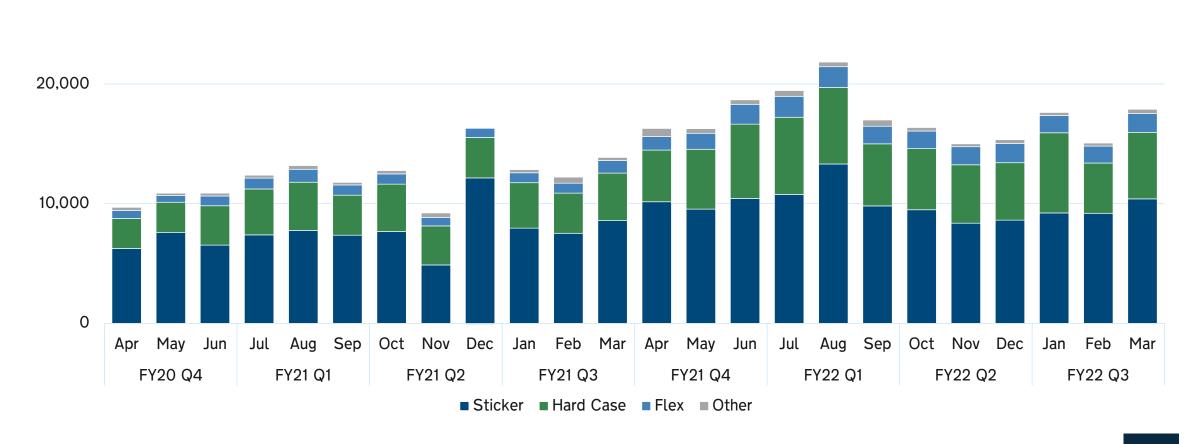


Monthly Transponders Distributed

NC Quick Pass Program

30,000

1,173,278
Transponders Distributed as of March 31, 2022



Communications & Marketing Update

Logen Hodges

Communications Director

Complete 540 Outreach



Virtual/In-Person Meetings

Resident Communications

Home Builders Association - Raleigh/Wake, Apex Chamber of Commerce, City of Raleigh -City Council, Cary Chamber - "Eye Opener Series", Knightdale Town Council, Triangle Commercial Realtors Association

162,795

Total Impressions

In the News.



Big crowd at Complete 540 open house to see the new 'gateway' to Holly Springs



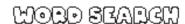
Nearly 140 Residents.

Global Youth Traffic Safety Awareness Month

- Raleigh & Charlotte Schools
- Increase brand awareness

TOBAL TOUTH TRAFFICE SAFETY MOUTH





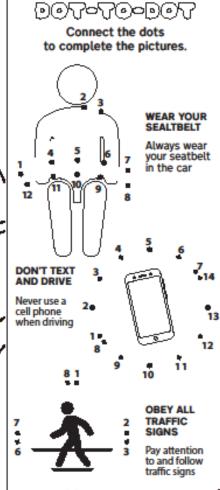
CAR DRIVE NCQUICKPASS

TURNPIKE SAFETY SEATBELT

U S F S N P M E I P F S E I C E L A T N R E C A S A F E T Y T A L E T I R N C U A E W I S B B E E D R I V E S A E U L N R N V D E L G L S A I A P I U N A I T D N M T I V M T O N C Q U I C K P A S S T E L E N L E R H E E



www.ncquickpass.com



2022 NC Quick Pass Sports Outreach











Staffing Table				
6/5, 6/12, 6/19, 7/31	8/5, 8/6, 9/3	9/24	6/1,8/13, 8/26, 9/8, 9/21	8/21, 10/1, 10/8, 10/9

2022 NC Quick Pass Community Outreach

Raleigh's International Food Festival	6/4/2022	Geofencing	
Wake County High School Graduations	6/10/22 - 6/16/22	Geofencing	
Pimento Cheese Festival	6/11/2022	Geofencing	
Peak City Pig Fest	7/22/22 - 7/23/22	Geofencing	
Lazy Daze Arts and Crafts Festival	8/27/22 - 8/28/22	Geofencing	
Capital City Bike Fest	10/8/22 - 10/9/22	Tabling/Geofencing	
NC State Fair	10/13/22 - 10/23/22	Tabling	
HollyFest	10/29/2022	Tabling	
Holly Springs Farmers Market	TBD	Geofencing	
Taste of Charlotte	9/30/22 - 10/1/22	Tabling	
Union County Heritage Festival	9/17/2022	Tabling	

Marketing Update

- Conduct focus groups
- Develop report
- Develop marketing



Focus groups & customer surveys



Thank you!

Contact Us

ncdot.gov/turnpike

@NCTurnpike

ncquickpass.com

@NC_QuickPass