
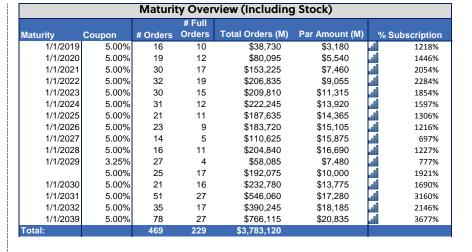
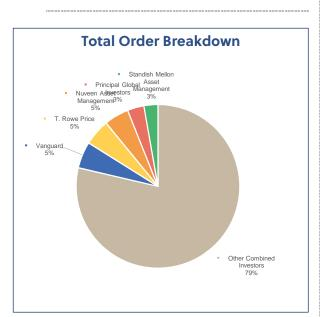
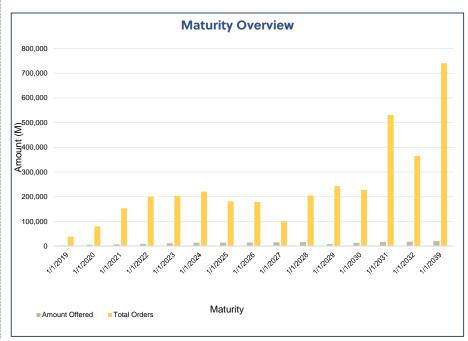
North Carolina Turnpike Authority Order Monitor Analytics



Top Ten Investors													
Accounts	# Orders	# Full Orders	Total Orders (M)	% Par									
Vanguard	15	15	\$192,580	95%									
T. Rowe Price	14	14	\$189,400	93%									
Nuveen Asset Management	14	13	\$179,295	88%									
Principal Global Investors	8	8	\$120,120	59%									
Standish Mellon Asset Management	7	7	\$101,290	50%									
MFS Investment Management	6	6	\$101,055	50%									
Wamco	7	7	\$97,905	48%									
Invesco VK Funds	6	6	\$92,820	46%									
Lord Abbett	6	5	\$89,265	44%									
Blackrock Group (Funds)	6	5	\$85,075	42%									









3/22/2017 11:05

	North Carolina Turnpike Authority Order Detail Analysis																
	1/1/2039	1/1/2019	1/1/2020	1/1/2021	1/1/2022	1/1/2023	1/1/2024	1/1/2025	1/1/2026	1/1/2027	1/1/2028	1/1/2029		1/1/2030	1/1/2031	1/1/2032	Grand Total
	5.00%	5.00%	5.00%	5.00%	5.00%	5.00%	5.00%	5.00%	5.00%	5.00%	5.00%	5.00%	3.25%	5.00%	5.00%	5.00%	
Account	20,835	3,180	5,540	7,460	9,055	11,315	13,920	14,365	15,105	15,875	16,690	10,000	7,480	13,775	17,280	18,185	
Vanguard	\$20,835	\$3,180	\$5,540	\$7,460	\$9,055	\$11,315	\$13,920	\$14,365	\$15,105	\$15,875	\$16,690	\$10,000		\$13,775	\$17,280	\$18,185	\$192,580
T. Rowe Price	\$20,835		\$5,540	\$7,460	\$9,055	\$11,315	\$13,920	\$14,365	\$15,105	\$15,875	\$16,690	\$10,000		\$13,775	\$17,280	\$18,185	\$189,400
Nuveen Asset Management	\$20,835		\$5,540	\$7,460	\$9,055	\$11,315	\$13,920	\$14,365	\$5,000	\$15,875	\$16,690	\$10,000		\$13,775	\$17,280	\$18,185	\$179,295
Principal Global Investors	\$20,835									\$15,875	\$16,690	\$10,000	\$7,480	\$13,775	\$17,280	\$18,185	\$120,120
Standish Mellon Asset Management	\$20,835			\$7,460			\$13,920		\$15,105		\$16,690	\$10,000			\$17,280		\$101,290
MFS Investment Management	\$20,835								\$15,105	\$15,875				\$13,775	\$17,280	\$18,185	\$101,055
Wamco	\$20,835			\$7,460	\$9,055	\$11,315								\$13,775	\$17,280	\$18,185	\$97,905
Invesco VK Funds	\$20,835					\$11,315	\$13,920	\$14,365	\$15,105						\$17,280		\$92,820
Lord Abbett	\$20,835						\$2,500				\$16,690			\$13,775	\$17,280	\$18,185	\$89,265
Blackrock Group (Funds)	\$20,835						\$5,000					\$10,000		\$13,775	\$17,280	\$18,185	\$85,075
Eaton Vance	\$20,835			\$7,460	\$9,055		\$2,000				\$16,690	\$10,000			\$17,280		\$83,320
bbni	\$20,835								\$15,105		\$16,690	\$10,000			\$17,280		\$79,910
Wells Capital Management (Evergreen)	\$20,835		\$5,540	\$7,460	\$9,055	\$11,315							\$7,480		\$17,280		\$78,965
Fidelity Management & Research				\$75	\$9,055	\$11,315		\$14,365				\$10,000		\$13,775	\$17,280		\$75,865
Aetna	\$20,835						\$13,920	\$14,365					\$7,480		\$17,280		\$73,880
J.P. Morgan Securities Inc.	\$20,835	\$3,180	\$35	\$50			\$10,000		\$10,000		\$16,690	\$10,000		\$355			\$71,145
Scudder Kemper Investments	\$20,835			\$7,460		\$5,000	\$5,000							\$13,775		\$18,185	\$70,255
Allstate Insurance Company	. ,	\$3,180	\$5,540	\$7,460	\$9,055	\$11,315	\$13,920	\$14,365									\$64,835
SANFORD BERNSTEIN					\$9,055	\$11,315	\$13,920	\$14,365	\$15,105								\$63,760
Seix Investment Advisors Inc.	\$11,000				\$9,055	\$11,315	. ,	. ,	. ,					\$13,775		\$18,185	\$63,330
Payden & Rygel	<u> </u>			\$1,000	\$1,000	\$1,200						\$10,000		\$13,775	\$17,280	\$18,185	\$62,440
Alliance Bernstein	\$10,000			, ,	, ,	1 /						, -,		\$13,775	\$17,280	\$18,185	\$59,240
Susquehanna Investments	7=0,000								\$15,105		\$16,690	\$10,000		7-27:15	\$17,280	+==,===	\$59,075
Institutional	\$8,500				\$7,000		\$8,000		\$8,000		\$8,000	\$6,000	\$400		+	\$13,000	\$58,900
Columbia Management Advisors	\$10,000	\$3,180	\$5,540	\$7,460	ψ,,σσσ		ψο,σσσ		ψο,σσσ		φορουσ	ψ 0,000	ψ.00	\$13,775	\$17,280	413,000	\$57,235
RNC Capital Management	Ψ10,000	\$4,180	\$6,540	\$8,460	\$10,055	\$12,315	\$14,920							Ψ10)0	Ψ17,200		\$56,470
Maritime Capital	\$20,835	\$ 1,100	ψο,5 το	φο, 100	ψ10,033	Ψ1 2 ,313	ψ11,3 2 0								\$17,280	\$18,185	\$56,300
CNA/Lowes	\$20,835													\$13,775	717,200	\$18,185	\$52,795
Liberty Mutual Insurance Co	720,033	\$3,180	\$5,540	\$7,460	\$9,055	\$11,315		\$14,365						Ş13,773		710,103	\$50,915
Goldman Asset Management		\$3,180	\$5,540	\$7,460	\$9,055	\$11,315	\$13,920	714,303									\$50,470
bhii	\$4,000	\$3,160	\$3,340	\$7,460	\$9,055	\$11,515	\$13,920		\$15,105								\$49,540
Boston Company	\$20,835			\$7,400	39,033		\$15,920		\$13,103			\$10,000			\$17,280		\$48,115
• •	\$20,835											\$10,000			\$17,280		\$48,115
Wellington Management Company LLP PNC Advisors	\$20,635		\$5,540	¢7.460	\$9,055	\$11,315		\$14,365				\$10,000			\$17,260		\$40,115
			\$5,540	\$7,460		· · ·	¢12.020	\$14,505									
Seattle Northwest Asset Management	¢20.925			\$7,460	\$9,055	\$11,315	\$13,920									¢10 10F	\$41,750
Delphi Capital Management	\$20,835			¢100											Ć17 200	\$18,185	\$39,020
Putnam	\$20,835			\$100											\$17,280	\$100	\$38,315
Franklin Fund	\$20,835									ć= 000				Ć42 775	\$17,280	Ć40.40F	\$38,115
BMO Harris		¢2.400	ĆE E 40	67.460	ć0.055	Ć44 245				\$5,000				\$13,775		\$18,185	\$36,960
Chevy Chase	ć20 825	\$3,180	\$5,540	\$7,460	\$9,055	\$11,315					¢40.000						\$36,550
Mackay Shields	\$20,835	\$3,180									\$10,000					440.45-	\$34,015
Fundamental Advisors	\$12,000											440.000			4.0.0	\$18,185	\$30,185
cfco	\$10,000											\$10,000			\$10,000		\$30,000
WR BERKLEY CORP							\$13,920	\$14,365									\$28,285
Old Orchard Capital Mgmt LP	\$10,000												\$7,480			\$10,000	\$27,480
Wilmington Trust Co.			\$5,540	\$7,460				\$14,365									\$27,365



Blue Fin Partners											\$16,690	\$10,000					\$26,690
Guardian Life Insurance Company	\$20,835															\$5,000	\$25,835
American Century		\$3,180	\$5,540	\$7,460	\$9,055												\$25,235
Citi Private Bank		\$3,180	\$5,540	\$7,460	\$9,055												\$25,235
rjfi	\$7,500									\$5,000		\$5,000			\$7,500		\$25,000
Spring Lake Asset Management	\$20,835																\$20,835
Good Hill Partners	\$20,835																\$20,835
Fiera Capital					\$9,055	\$11,315											\$20,370
Mariner Investments															\$17,280		\$17,280
Pioneer Investment Management, Inc.															\$17,280		\$17,280
USAA Investment Management															\$17,280		\$17,280
Troubadour Capital												\$10,000			\$7,000		\$17,000
Napier Park Global Capital	\$6,000						\$5,000		\$5,250						. ,		\$16,250
Piper Jaffray Investment Management	\$6,000						1 - 7		1-,			\$5,000				\$5,000	\$16,000
RSW Investments LLC	\$6,500											<u> </u>	\$5,000		\$4,000	. ,	\$15,500
OPCO/ROCHESTER	\$15,000												+-/		+ ./		\$15,000
Van Eck Investments	+							\$5,000		\$3,000						\$6,000	\$14,000
Sterling Capital Management Company		\$1,750			\$325	\$1,000	\$1,000	\$1,000		ψο,σσσ				\$7,000		φομουσ	\$12,075
Western Asset Management Funds		ψ1), σσ			Ψ020	ψ2,000		Ψ1,000	\$7,000					ψ.,σσσ	\$5,000		\$12,000
Wellworth Capital	\$4,000					\$2,000		\$2,000	<i>\$7,</i> 000	\$2,000			\$2,000		43,000		\$12,000
Watermill Asset Managment	\$5,000					72,000		Ψ2,000		72,000			\$3,000			\$3,000	\$11,000
Charles Schwab & Co., Inc.	\$10,000												75,000			73,000	\$10,000
AH Williams	\$3,000												\$1,000		\$6,000		\$10,000
First Investors	\$5,000												71,000		\$5,000		\$10,000
Longfellow Investment Management Corp.	\$3,000				\$9,055										\$3,000		\$9,055
hpwd					79,033				\$4,000						\$4,000		\$8,000
king	\$4,000								\$4,000						\$3,000		\$7,000
Ridgeworth /Trusco	34,000														33,000	\$6,500	\$6,500
Rembrandt Capital	\$3,000														\$3,000	\$0,300	\$6,000
Retail Account	\$2,750					\$500						\$575	\$750		\$750	\$250	\$5,575
	\$5,000					\$300						3 373	\$750		\$730	\$230	\$5,000
Susquehanna Bank INSIGHT INVESTMENT MANAGEMENT	\$5,000																\$5,000
Cincinnati Financial Life Insurance	\$5,000															¢E 000	\$5,000
										¢E 000						\$5,000	
Guggenheim Partners Asset Management LLC										\$5,000					¢= 000		\$5,000
UBS Financial Services Inc.	ć2 F00												ć2.000		\$5,000		\$5,000
ASA LLC	\$2,500								¢4.000				\$2,000		ć4 000		\$4,500
Westerliegh	\$1,000								\$1,000				\$1,000		\$1,000		\$4,000
HAVN	\$2,000		44 = 00	400					4				\$2,000				\$4,000
Delaware Management Company			\$1,500	\$1,500					\$15		40.000						\$3,015
First Trust Advisors											\$3,000		42.000				\$3,000
Spring Creek Capital	A. c==												\$3,000		A		\$3,000
Scotia Capital (USA) Inc.	\$1,250												\$750		\$750		\$2,750
Mesilla Valley Investments LLC	\$750												\$750		\$750		\$2,250
Asset Preservation Allocation	\$1,000								1		4	4	4		4	\$1,000	\$2,000
intl	\$500								\$250		\$250	\$250	\$500		\$250		\$2,000
Teachers Insurance & Annuity Association					\$2,000												\$2,000
Diversified Trust								\$1,000		\$1,000							\$2,000
Bess Investments													\$500			\$500	\$1,500
	\$500															,	
Southwest Bancorporation Inc. Davidson Fixed Income Management	\$500 \$500						\$100		\$1,000				\$500		\$500	,	\$1,500 \$1,100



Federated Group					\$5	\$5	\$5	\$5	\$1,000								\$1,020
RWB Private Asset Management		\$1,000															\$1,000
Mainline West Fund Manager LLC	\$1,000																\$1,000
Cypress Funds, L.L.C.	\$500												\$500				\$1,000
WORTHINGTON PARTNERS	\$500												\$250		\$250		\$1,000
Franklin Property of NJ	\$250												\$500			\$250	\$1,000
Gulfstream Capital													\$1,000				\$1,000
RBC Capital Markets	\$1,000																\$1,000
Joseph Capital - Penson PB													\$250		\$250		\$500
Blackrock Financial Management						\$500											\$500
EAGLE CAPITAL	\$500																\$500
Retail	\$45			\$300	\$50		\$50		\$10				\$15	\$25			\$495
Grand Total	\$739,590	\$38,730	\$80,095	\$153,225	\$201,535	\$203,560	\$220,615	\$181,385	\$178,470	\$100,375	\$204,840	\$186,825	\$55,585	\$227,780	\$530,560	\$364,745	\$3,667,915

