INDEX BOARD OF TRANSPORTATION MEETING March 6, 2025

			Page No
Call to Ord	der		3
Ethics Sta	iteme	ent	4
Pledge of	Alleg	jiance	4
Approval -	– Min	outes of the February 5-6, 2025, Board Meeting	4
Road, Brid	dge, a	and Ferry Naming Honorary Designations	5
Secretary	's Re	marks	5
<u>INFORM</u>	TIOI	N AND DELEGATED AUTHORITY ITEMS	
Delegated	d Aut	thority Items	
Approval	_	(Item C) Award of Highway Construction Contracts from February 2025 Letting	13
Approval	-	(Item D) Award of Contracts to Private Firms for Engineering Services	35
Approval	-	(Item E) Funds for Secondary Road Improvement Projects – Highway Find and Highway Trust Fund	42
Approval	-	(Item H) Funds for Division-wide Small Construction, Statewide Contingency, Public Access, and Economic Development	43
Approval	-	(Item L) Funds for Specific Spot Safety Improvement Projects	47
ACTION			
Project It	ems		
Approval	-	(Item G) Additions, Abandonments, and Road Name Changes to State Secondary Road System	54
Approval	_	(Item I-1) Public Transportation	57
Approval	_	(Item I-2) Rail Program	76
Approval	_	(Item I-3) Bicycle and Pedestrian	77
Approval	-	(Item I-4) Aviation	78
Approval	_	(Item K) North Carolina Highway Trust Funds	79

			<u>Page No</u> .
Approval	-	(Item M) Funds for Specific Federal-Aid Projects	105
Approval	-	(Item N) Revisions to the 2024-2033 STIP	126
Approval	-	(Item O) Municipal and Special Agreements	140
Approval	-	(Item R) Right of Way Resolutions and Ordinances	159
Approval	-	(Item S) Maintenance Allocations	176
Garbee Bond Issuance		189	
Other Business		189	
Adjournme	ent		190
Attachmer	nts		191

BOARD OF TRANSPORTATION MEETING

March 6, 2025

Committee Meetings

All Committee Reports are attached at the end of this document.

Full Board Work Session

Wednesday, March 5, 2025

Chairman Fox welcomed the members of the Board to the meeting located in the Board Room.

Roll Call

Chairman Fox conducted a roll call of members with the following members present in the meeting: Chairman Fox, Board Member Zimmer, Board Member Mitchell, Board Member Daughtry, Board Member Hunt, Board Member Mathis, Board Member Molamphy, Board Member Rosenburgh, Board Member Lathrop, Board Member Phillips, Board Member Lail, Board Member Clarke, Board Member Cody, and Board Member McGrady.

The following members were absent: Vice Chair Perkins, Board Member Moran, Board Member Alcoke, Board Member Jordan, and Board Member Harrington.

Declaration of Quorum

Following the roll call, Chairman Fox stated the members participating constituted a quorum of the Board and he declared the meeting open.

Call to Order

Chairman Fox called the full Board Work Session to order on Wednesday, March 5, 2025.

Ethics Statement

Chairman Fox read the Ethics Statement advising all members of the Board that may have any conflict of interest, or appearance of conflict, to refrain from participation in that item and to file the proper paperwork with the Secretary to the Board of Transportation.

Chairman Fox read, "In accordance with the State Government Ethics Act, Executive Order No. 2 issued on January 12, 2009, and N. C. G. S. §143B-350, it is the duty of every Board member to avoid both conflicts of interest and appearances of conflict. "To comply with this statement and the State Ethics Law, I ask whether any Board member has a known conflict of interest or appearance of conflict with respect to any matters coming before the Board today."

"If so, please identify the conflict or appearance of conflict when the item appears on the agenda for consideration, refrain from any undue participation in the particular matter involved and sign before our notary the Declaration that has been provided to you for such purpose."

Innovative Technology and Product Awareness

Chairman Fox noted that a copy of this month's Innovative Technology and Product Awareness update was provided to members of the Board for review and posted on the Board's website for review.

BOT P8 Workgroup Update

Chairman Fox welcomed Brian Wert, STIP Central Region Manager, to present the BOT P8 Workgroup Update.

Presentation is attached at the end of this document.

Maintenance Appropriations and How Far Does \$Billion Go

Chairman Fox welcomed Randy Finger, State Value Management Engineer, to present on Maintenance Appropriations. Next, Emily McGraw, Director of Highway Operations, presented on How Far Does \$Billion Go.

Presentations are attached at the end of this document.

Update on Tourism Impacts of Hurricane Helene North Carolina

Chairman Fox welcomed Marlise Taylor, Director of Tourism Research for Visit NC, to present an Update on Tourism Impacts of Hurricane Helene North Carolina.

Presentation is attached at the end of this document.

Update on Economic Impact and Recovery in Western North Carolina

Chairman Fox welcomed Dana Magnolia, Sr. Director of Infrastructure Competitiveness NC Chamber, to present an Update on Economic Impact and Recovery in Western North Carolina.

Presentation is attached at the end of this document.

Adjournment

Chairman Fox asked if there were any additional items for discussion. Hearing none, Chairman Fox adjourned the meeting.

Official Board Meeting

Thursday, March 6, 2025

Chairman Fox welcomed the members of the Board to the meeting located in the Board Room.

Roll Call

Chairman Fox conducted a roll call of members with the following members present in the meeting: Chairman Fox, Board Member Alcoke, Board Member Zimmer, Board Member Mitchell, Board Member Daughtry, Board Member Hunt, Board Member Mathis, Board Member Molamphy, Board Member Rosenburgh, Board Member Lathrop, Board Member Phillips, Board Member Lail, Board Member Clarke, Board Member Cody, and Board Member McGrady.

The following members were present via teams: Vice Chair Perkins and Board Member Jordan.

The following members were absent: Board Member Moran and Board Member Harrington.

Declaration of Quorum

Following the roll call, Chairman Fox stated the members participating constituted a quorum of the Board and he declared the meeting open.

Call to Order

Chairman Fox called the full board meeting to order on Thursday, March 6, 2025.

Ethics Statement

Chairman Fox read the Ethics Statement advising all members of the Board that may have any conflict of interest, or appearance of conflict, to refrain from participation in that item and to file the proper paperwork with the Secretary to the Board of Transportation.

Chairman Fox read, "In accordance with the State Government Ethics Act, Executive Order No. 2 issued on January 12, 2009, and N. C. G. S. §143B-350, it is the duty of every Board member to avoid both conflicts of interest and appearances of conflict. "To comply with this statement and the State Ethics Law, I ask whether any Board member has a known conflict of interest or appearance of conflict with respect to any matters coming before the Board today."

"If so, please identify the conflict or appearance of conflict when the item appears on the agenda for consideration, refrain from any undue participation in the particular matter involved and sign before our notary the Declaration that has been provided to you for such purpose."

Pledge of Allegiance

Chairman Fox invited Secretary Hopkins to lead the members of the Board and all other meeting attendees in the Pledge of Allegiance.

Approval – February 5-6, 2025, Meeting Minutes

Chairman Fox stated the meeting minutes from February 5-6, 2025, were distributed for review prior to the meeting. Chairman Fox stated if there are no additions or corrections, he would accept a motion to approve the February 5-6, 2025, meeting minutes of the Board of Transportation. A motion was made by Board Member Cody and a second by Board Member McGrady. The minutes were approved unanimously by members of the Board.

Chairman Fox stated the motion passed.

Attorney General Presentation

Chairman Fox welcomed Attorney General, Jeff Jackson, to give his remarks.

Road, Bridge, and Ferry Naming Honorary Designations

Board Member Meagan Phillips read the resolution for the Deputy Logan S. Fox Bridge naming located in Division 11. The reading was accepted as a motion by Board Member Phillips and a second by Board Member Mathis. The motion passed unanimously by the members of the Board.

Secretary's Remarks

Secretary Hopkins started off by welcoming everyone to the Board of Transportation meeting. He shared several updates on Hurricane Helene recovery efforts. There are currently about 151 road closures related to Helene, but this includes entries aimed specifically at keeping large trucks off certain routes. We expect to see that number go down with trucks being able to use I-40 again. The number of Helene closures for general traffic is closer to 100, and that includes areas that have been closed since the storm and those that have possibly reopened and closed again more recently for repair work. Of the nearly 9,400 total damage sites, about 1/3 have been permanently repaired and another 1/3 are at some stage of repair. It is truly amazing to be able to say that just five months after the hurricane hit. We can't thank our crews, our contractors and our many partners enough for their exceptional efforts in helping Western North Carolina recover. As a reminder, anyone interested can follow our efforts to reopen roads on a dashboard created for this, it's linked on DriveNC.gov.

Secretary Hopkins went on to explain that to date, the Department has spent about \$450 million on Helene recovery and has been reimbursed with about \$130 million in federal funding. A question we've received from media and others is that: Will Helene recovery potentially impact existing capital (STIP) projects statewide. Currently, we do not expect an impact to projects, because our ability to conduct recovery work along with our normal programs relies heavily on manpower and supply resources, as well as reimbursement for eligible repairs. That is why Governor Stein and I sent a letter to federal leadership on February 19, 2020, asking for their support expediting and maximizing Helene reimbursements. This is so that NCDOT can minimize our cash float and avoid disruption to non-Helene related operations.

• Secretary Hopkins shared that one of the biggest milestones of our recovery so far came over the weekend as we reopened I-40 through the Pigeon River Gorge, restoring the connection of people, goods and services between NC and TN. We were grateful to have USDOT Secretary Duffy visit us at the I-40 site on February 10, 2025 to help make the announcement of the opening date. Secretary Duffy also reaffirmed the administration's

commitment to helping expedite the reconstruction, and for that we are thankful. Seventeen media outlets joined our crews at the location last week and got to drive their vehicles through the gorge and into Tennessee to experience the recovery effort and temporary traffic pattern ahead of the reopening. He reminded drivers who plan to travel through the corridor that they should expect unusual conditions for interstate travel. This includes narrowed lanes with reduced shoulders, reduced speed limit of 35 mph, concrete curb separating traffic, and standard 18-wheelers are allowed but oversized loads are not. We are advising drivers to expect delays passing through the gorge due to these unique conditions – and even more so on weekends. Drivers should consider the alternate route of I-26 from Asheville to Kingsport, Tennessee, then I-81 South to I-40.

Secretary Hopkins highlighted that our state also saw another wave of winter weather in February. Our eastern counties got the brunt of the measurable snowfall and some of our northeastern areas saw double digit totals, while we had more in the range of 2-4 inches here locally. Our crews were put to the test and once again passed with flying colors in their preparation and response. He highlighted a drone video shot by our team in Division 1. He extended his thanks to everyone who worked countless hours to help clear our roadways during what has been an active winter weather season.

Secretary Hopkins announced that NCDOT is launching a new page program for high school students interested in learning about careers in state government and the transportation industry. The Garrett A. Morgan Page Program is running from March 24-28, 2025 and is designed for high school juniors and seniors attending Title I schools in the state. Title I is a federally funded program that provides financial assistance and support to schools with high numbers of students from low-income families. Participants in the program will engage with NCDOT professionals, enjoy hands-on activities, ride NC By Train, and learn more about transportation in our state. Garrett Morgan was an African American inventor who created the forerunner of the modern traffic signal in 1923. Students at NC Title 1 public high schools have until March 7, 2025 to apply. To learn more about the program and to apply, go to our website, NCDOT.gov and search "Garrett Morgan Page Program."

Secretary Hopkins also announced that the NCDOT's Division of Aviation winners of the 2025 North Carolina Aviation Art Contest have been announced. This annual competition is designed to inspire and engage young people in aviation through artistic expression. This year's contest, themed "Women With Wings," encouraged students to celebrate the contributions of women in aviation. The judges included local art teachers, aviation experts, NCDOT employees including Secretary Hopkins. Also, Governor Stein visited and got to view this artwork by talented NC

artists. For a full list of winners, visit our website and search "Aviation Art." Also, visit our Flickr site to view the winning art. Congratulations to all the contestants and winners.

Secretary Hopkins mentioned how NCDOT is always looking for ways to improve our roads and keep North Carolina travelers safe. One of our chemists has discovered a new way to test concrete that is expected to optimize the quality of the mix we use in the field. He then shared the video with those in attendance. He thanked Chip and all our staff who work hard each day to improve our processes and in turn the products we deliver. This is essential to our goal of connecting people, places and goods safely and efficiently.

Lastly, Secretary Hopkins shared a personnel update. Wesley Grindstaff has accepted the opportunity to serve as Division 14 Engineer. Wesley takes the reins from Wanda Payne, who is retiring. We wish Wanda the best in her future endeavors. Wesley earned a Bachelor of Science in Civil Engineering from North Carolina State University in 2000 and begin his NCDOT career in the summer of that year. Over the years, he has served in numerous capacities within Division 14, including Assistant District Engineer, County Maintenance Engineer, District Engineer, Staff Maintenance Engineer and Division Maintenance Engineer. Most recently, he's held the position of Deputy Division Engineer in Division 14. Please join me in congratulating Wesley on this promotion. We are fortunate to have someone with so much experience in Division 14 to take on this leadership role.

INFORMATION AND DELEGATED AUTHORITY ITEMS

Delegated Authority

Chairman Fox stated that items C, D, E, H, and L are delegated to the Secretary and require no formal action by the Board.

Item C:

Chairman Fox stated for the record for Item C that all projects were awarded by the Secretary to the low bidder.

ACTION

Action - Project Items

Chairman Fox asked members of the Board to announce any recusals to the action items within the presented project items. Recusals made by members of the Board on project items are noted below.

Chairman Fox reminded any member of the board that made a recusal to email the completed recusal form to Marilyn McHilse, Board Secretary. He also mentioned that board members sign and email or return the Ethics Declaration.

Chairman Fox invited a motion to approve the project items as presented. A motion was made by Board Member Rosenburgh and a second by Board Member Mitchell to approve all projects for G, I, K, M, N, O, R, and S. Chairman Fox conducted a roll call vote of participating members, and the project items were approved unanimously by members of the Board.

Chairman Fox stated the motion passed.

Recusals

Board Member Zimmer recused himself from voting on the following projects:

- Item K-9 Cumberland County, Project HE-0017, WBS 51679.1.1
 SR 1711 (Bethune Drive) at East of US 401intersection in Fayetteville. Part of route on new location. Install signal at US 401 (Ramsey Street) intersection and extend SR 1711. Initial funds are requested for preliminary engineering.
- Item M-3 New Hanover County, Project U-5704, WBS 50114.1, FS1, FEDERAL NO. NHPP-0076(012)
 - NC 132 (College Road) at US 76 (Oleander Drive) in Wilmington. \$1,700,000.00 has previously been approved for preliminary engineering. Additional funds are requested.
- Item O Cumberland County, Project BL-0138
 - This Project consists of construction of sidewalk on the east/south side of SR 1400 (Cliffdale Road) from US-401 (Raeford Road) to SR 1402 (Rim Road); construction of sidewalk on south side of SR 1400 (Cliffdale Road) from SR1402 (Rim Road) to SR 1403 (Reilly Road); and construction of sidewalk on the western side of NC 162 (Bunce Road/Bingham Drive) from US 401 (Raeford Road) to Lakeridge Drive. The Municipality is responsible for all phases of the Project. The Department will reimburse 80% of approved eligible costs from

the federal funds allocated, not to exceed \$1,960,000. The Municipality shall be responsible for providing the 20% non-federal match (\$490,000) and all costs that exceed the total available funding off \$2,450,000.SR 1711 (Bethune Drive) at East of US 401intersection in Fayetteville. Part of route on new location. Install signal at US 401 (Ramsey Street) intersection and extend SR 1711. Initial funds are requested for preliminary engineering.

Board Member Mathis recused herself from voting on the following projects:

Garvee Bond Issuance

Board Member Lathrop recused himself from voting on the following projects:

• Item I-1 – Anson County, 26-39-011

FY26 Capital Program 5339 & 5311, Capital Purchase: Replace vehicles, (1) 20' Light Transit Vehicle w/wheelchair lift - Replacement; (1) Minivan/Crossover - Replacement; (2) 20' Light Transit Vehicle - Replacement; (2) 25' Light Transit Vehicle w/wheelchair lift - Replacement; Other Capital: (10) Vehicle Lettering Logos Application Number: 1000022736

• Item I-1 - Harnett County, 26-TA-905

COMMUNITY LINK PROGRAMS OF TRAVELERS AID SOCIETY, FY26 Traveler's Aid State match program for relocation assistance for those in need provided by Community Link Programs of Travelers Aid Society. Application Number: 1000023423

Item I-2 – Harnett County, 80000.1.4.170

The Rail Division requests Freight Rail & Rail Crossing Safety Improvement (FRRCSI) funding to assist in the construction of rail improvements to the Raleigh & Fayetteville Railroad (RFCC). This project was originally presented to the November 2024 Board of Transportation agenda and is being resubmitted due to a change in scope for the project to address impacts related to Hurricane Helene. This project will provide bridge improvements on the VF line of the RFFC railroad corridor. RFCC will be responsible for the construction of the project. The total estimated cost to the Department is \$1,010,000. FRRCSI ID: F25102

Item O – Wake County, R-2829B

This Project consists of construction of the Eastern Wake Freeway to complete NC 540, from south of Rock Quarry Road to I-87/US 64/US 264 Bypass. The Department will prepare the environmental and/or planning document, Project plans and specifications, construct the Project, and acquire any needed right of way. At the request of the Developer, the Department will include in its contract the construction of turn lanes required for the east and

south legs of the SR 2516 (Poole Road)/ SR 1007 (Hodge Road) intersection. The Developer shall reimburse the Department 100% of the actual cost of the work. The estimated reimbursement from the Developer is \$1,801,763.87. This agenda item supersedes the item that was approved by the BOT on February 6, 2025.

• Item O – Harnett County, 8000.1.4.170

This project Addendum No. 3 to the Raleigh & Fayetteville Railroad (RFCC) Master Rail Freight Assistance Agreement covers construction improvements to the RFCC corridor. The project will provide corridor and bridge improvements to the FV line of the RFCC railroad corridor to address impacts related to Hurricane Helene. RFCC will be responsible for the construction of the project. The total estimated cost of the project is \$1,999,172 and the total estimated cost to the Department is \$999,586.

Item O – Cabarrus County, U-6032

This Project consists of widening of SR 2467 (Mallard Creek Road)/ SR 1445 (Derita Road) from I- 485 to Concord Mills Boulevard (SR 2894). At the request of the Developer, additional work will include traffic signal installation at the intersection of Mallard Creek Road and Kings Grant Drive. The Developer shall reimburse the Department a maximum amount of \$309,207.50 for the cost of the additional work. The Department will be responsible for all costs that exceed the estimated amount.

Item O – Durham County, 36249.4983

This Project consists of review and inspection of traffic signal upgrades at Doc Nichols Road/Leesville Road [05-1344] based on addition of southbound left-turn lane; and at Shady Grove Road/Leesville Road [05-1338] based on addition of southbound left-turn lane. The Developer shall reimburse the Department 100% of the cost of the Department's review and inspection of the signals. The estimated reimbursement is \$5,000.

• Item O – Alamance County, 36249.4982

This Project consists of a review and inspection of a traffic signal upgrade to existing Signal #07-1806 at the intersection of NC 87 (S. Main Street) and SR 2433 (Moore Street) in Graham. Upgrade will include signalized pedestrian crossing from the new ramp to the 2 existing ramps at the SW & NE corners. Software will be updated to MAXTIME. The Developer shall reimburse the Department 100% of the cost of the Department's review and inspection of the signals. The estimated reimbursement is \$5,000.

Item O – Alamance County, 36249.4991

This Project consists of review and inspection of a traffic signal installation at the intersection of SR 1996 (Stagecoach Road) and N. 5th Street (Non-System) in Mebane. A signalized pedestrian crossing will be added as part of the signal installation. The Developer

shall reimburse the Department 100% of the cost of the Department's review and inspection of the signals. The estimated reimbursement is \$5,000.

• Item O - Mecklenburg County, 36249.4994

This Project consists of a review and inspection of a traffic signal upgrade (or installation) at the intersection at SR 2459 (Eastfield Road) and Highland Creek Parkway at Eastfield Park. The County shall reimburse the Department 100% of the cost of the Department's review and inspection of the signals. The estimated reimbursement is \$6,000.

Board Member Phillips recused herself from voting on the following projects:

• Item K-18 – Watauga County, R-2615

WBS 38819.1.2, US 421/US 321, US 321/US 421 Junction near vilas to SR 1107 (105 Bypass) – Termini of proposed Daniel Boone Parkway (R-5915). Widen to multilanes. \$2,610,000.00 has previously been approved for preliminary engineering. Additional funds are requested.

• Item K-19 – Watauga County, R-5915

WBS 48526.1.1, US 421 (Daniel Boone Parkway) from US 421/321 West of Boone to US 421 East of Boone. Construct freeway on new location South of Boone. \$750,000.00 has previously been approved for preliminary engineering. Additional funds are requested.

PROJECTS LIST NORTH CAROLINA BOARD OF TRANSPORTATION RALEIGH, NORTH CAROLINA

March 6, 2025

Delegate	d Authority Secretary Hopkins
(Item C)	Award of Highway Construction Contracts from February 2025 Letting
(Item D)	Award of Contracts to Private Firms for Engineering Services
(Item E)	Funds for Secondary Road Improvement Projects – Highway Fund and Highway Trust Fund
(Item H)	Funds for Division-wide Small Construction, Statewide Contingency, Public Access, and Economic Development
(Item L)	Funds for Specific Spot Safety Improvement Projects
Action	
(Item G)	Additions, Abandonments, and Road Name Changes to State Secondary Road System
(Item I)	Public Transportation Program (Item I-1) Public Transportation (Item I-2) Rail Program (Item I-3) Bicycle and Pedestrian (Item I-4) Aviation
(Item K)	North Carolina Highway Trust Funds
(Item M)	Funds for Specific Federal-Aid Projects
(Item N)	Revisions to the 2024–2033 STIP
(Item O)	Municipal and Special Agreements
(Item P)	Municipal Street System Changes (No Item)
(Item R)	Right of Way Resolutions and Ordinances
(Item S)	Maintenance Allocations
(Item T)	Submission of Comprehensive Transportation Plans for Mutual Adoption by the Board of Transportation (No Item)
(Item V)	(No Item)

NORTH CAROLINA DEPARTMENT OF TRANSPORTATION

DIVISION OF HIGHWAYS

RALEIGH N.C.

FEBRUARY 2025

DIVISION 5

C205052

2025CPT.05.10.20921.1 STATE FUNDED WAKE

02/18/2025

PROPOSAL LENGTH 8.387 MILES

TYPE OF WORK MILLING, RESURFACING, AND SHOULDER RECONSTRUCTION.

LOCATION 6 SECTIONS OF SECONDARY ROADS.

EST CONST PROGRESS.... FY-2025...17% OF BID

FY-2026...71% OF BID

FY-2027...12% OF BID

RPN 001 4 BIDDER(S) DBE GOAL 6.00 %

ESTIMATE 4,618,229.00

DATE AVAILABLE APR 21 2025 FINAL COMPLETION OCT 20 2026

	\$ TOTALS	% DIFF
FSC II LLC DBA FRED SMITH COMPANY RALEIGH, NC	4,159,626.54	-9.9
SUNROCK INDUSTRIES LLC DBA CAROLINA SUNROCK LLC RALEIGH, NC	4,380,096.90	-5.2
S T WOOTEN CORPORATION WILSON, NC	4,491,710.37	-2.7
BLYTHE CONSTRUCTION INC CHARLOTTE, NC	4,558,331.80	-1.3



PAGE: 1 of 21

NORTH CAROLINA DEPARTMENT OF TRANSPORTATION

DIVISION OF HIGHWAYS

RALEIGH N.C.

FEBRUARY 2025

DIVISION 6

C204994

49989.3.1

0074(247)

COLUMBUS

HI-0018

02/18/2025

PROPOSAL LENGTH 17.863 MILES

TYPE OF WORK DRAINAGE, PAVEMENT REHABILITATION AND BRIDGE REHABILITATION.

LOCATION US-74 (FUTURE I-74) FROM 0.11 MILES EAST OF US-701 BUSINESS TO 0.17 MILES WEST OF

NC-214.

EST CONST PROGRESS.... FY-2025...20% OF BID

FY-2026...56% OF BID

FY-2027...24% OF BID

RPN 003 3 BIDDER(S) DBE GOAL 4.00 %

ESTIMATE 27,911,100.00

DATE AVAILABLE MAR 31 2025 FINAL COMPLETION JUN 01 2027

	\$ TOTALS	% DIFF
S T WOOTEN CORPORATION WILSON, NC	22,950,355.50	-17.8
BARNHILL CONTRACTING CO ROCKY MOUNT, NC	25,803,248.12	-7.6
HIGHLAND PAVING CO LLC FAYETTEVILLE, NC	28,451,000.47	+1.9



PAGE: 2 of 21

NORTH CAROLINA DEPARTMENT OF TRANSPORTATION

DIVISION OF HIGHWAYS

RALEIGH N.C.

FEBRUARY 2025

DIVISION 7

C205080

48689.3.1

STATE FUNDED

ALAMANCE

02/20/2025

PROPOSAL LENGTH 0.500 MILES

TYPE OF WORK ROADWAY AND BRIDGE CONSTRUCTION. (CMGC)

LOCATION INTERCHANGE OF I-40/I-85 AND SR-1981 (TOLLINGWOOD-HAWFIELDS RD) IN MEBANE.

EST CONST PROGRESS.... FY-2025...23% OF BID

FY-2026...57% OF BID

FY-2027...20% OF BID

RPN 001 1 BIDDER(S) DBE GOAL 0.00 %

ESTIMATE 388,000.00

DATE AVAILABLE MAR 01 2025

INTER COMPLETION FEB 01 2027 COMPLETE ALL WORK EXCEPT PLANTING, REFORESTATION, AND/OR

PERMANENT VEGETATION ESTABLISHMENT.

FINAL COMPLETION JUL 31 2027

\$ TOTALS % DIFF

PAGE: 3 of 21

ITEM C

APAC ATLANTIC INC SMITH ROWE LLC JV GREENSBORO, NC 376,087.37 -3.1

NORTH CAROLINA DEPARTMENT OF TRANSPORTATION

DIVISION OF HIGHWAYS

RALEIGH N.C.

FEBRUARY 2025

DIVISION 8

C205051

2025CPT.08.11.10621, 2025CPT.08.11.20621

STATE FUNDED MONTGOMERY 02/18/2025

PROPOSAL LENGTH 12.050 MILES

TYPE OF WORK MILLING, RESURFACING, AND SHOULDER RECONSTRUCTION.

LOCATION 1 SECTION OF NC-109, 1 SECTION OF NC-134, AND 3 SECTIONS OF SECONDARY ROADS.

EST CONST PROGRESS.... FY-2025...22% OF BID

FY-2026...69% OF BID

FY-2027...09% OF BID

RPN 004 4 BIDDER(S) DBE GOAL 6.00 %

ESTIMATE 2,244,262.50

DATE AVAILABLE MAR 31 2025 FINAL COMPLETION OCT 01 2026

	\$ TOTALS	% DIFF
FSC II LLC DBA FRED SMITH COMPANY RALEIGH, NC	2,143,031.55	-4.5
J T RUSSELL & SONS INC ALBEMARLE, NC	2,144,070.00	-4.5
NJR GROUP INC ALBEMARLE, NC	2,343,587.23	+4.4
BARNHILL CONTRACTING CO ROCKY MOUNT, NC	2,482,594.45	+10.6



PAGE: 4 of 21

NORTH CAROLINA DEPARTMENT OF TRANSPORTATION

DIVISION OF HIGHWAYS

RALEIGH N.C.

FEBRUARY 2025

DIVISION 8

C205055

2025CPT.08.12.10771, 2025CPT.08.12.20771

STATE FUNDED RICHMOND 02/18/2025

PROPOSAL LENGTH 18.260 MILES

TYPE OF WORK MILLING, RESURFACING, AND SHOULDER RECONSTRUCTION.

LOCATION 1 SECTION OF US-1, 1 SECTION OF NC-177, AND 6 SECTIONS OF SECONDARY ROADS.

EST CONST PROGRESS.... FY-2025...22% OF BID

FY-2026...69% OF BID

FY-2027...09% OF BID

RPN 005 2 BIDDER(S) DBE GOAL 6.00 %

ESTIMATE 3,379,498.00

DATE AVAILABLE APR 01 2025 FINAL COMPLETION OCT 01 2026

\$ TOTALS % DIFF

PAGE: 5 of 21

ITEM C

FSC II LLC DBA FRED SMITH COMPANY RALEIGH, NC 3,362,164.01 -0.5 BARNHILL CONTRACTING CO ROCKY MOUNT, NC 3,437,109.41 +1.7



NORTH CAROLINA DEPARTMENT OF TRANSPORTATION

DIVISION OF HIGHWAYS

RALEIGH N.C.

FEBRUARY 2025

DIVISION 8

C204940

46963.3.1

0074227

RICHMOND

I-5979

02/18/2025

PROPOSAL LENGTH 0.695 MILES

TYPE OF WORK GRADING, DRAINAGE, PAVING, AND BRIDGE PRESERVATION.

LOCATION US-74 (FUTURE I-74) AT INTERCHANGE WITH US-1 (EXIT 311).

EST CONST PROGRESS.... FY-2025...31% OF BID

FY-2026...68% OF BID

FY-2027...01% OF BID

RPN 006 3 BIDDER(S) **DBE GOAL 5.00 %**

ESTIMATE 7,909,500.00

DATE AVAILABLE MAR 31 2025

INTER COMPLETION JUL 15 2026 COMPLETE ALL WORK EXCEPT PLANTING, REFORESTATION OR

PERMANMENT VEGETATION ESTABLISHMENT

FINAL COMPLETION JAN 11 2027

\$ TOTALS % DIFF BARNHILL CONTRACTING CO ROCKY MOUNT, NC 8,453,440.09 +6.9 FSC II LLC DBA FRED SMITH COMPANY RALEIGH, NC 8,685,000.00 +9.8 J T RUSSELL & SONS INC ALBEMARLE, NC 10,437,593.85 +32.0



PAGE: 6 of 21

NORTH CAROLINA DEPARTMENT OF TRANSPORTATION

DIVISION OF HIGHWAYS

RALEIGH N.C.

FEBRUARY 2025

DIVISION 9

C205054

2025CPT.09.07.10801, 2025CPT.09.08.20801, 2025CPT.09.18.10301

STATE FUNDED ROWAN, DAVIE 02/18/2025

PROPOSAL LENGTH 45.552 MILES

TYPE OF WORK MILLING, RESURFACING, AND SHOULDER RECONSTRUCTION.

LOCATION 1 SECTION OF US-601, 1 SECTION OF NC-150, 5 SECTIONS OF NC-801, AND 12 SECTIONS

OF SECONDARY ROADS.

EST CONST PROGRESS.... FY-2025...21% OF BID

FY-2026...67% OF BID FY-2027...12% OF BID

RPN 007 3 BIDDER(S) DBE GOAL 5.00 %

ESTIMATE 12,357,324.00

DATE AVAILABLE MAR 31 2025

INTER COMPLETION AUG 02 2025 COMPLETE ALL WORK REQUIRED OF MAPS #2 & #3

AUG 03 2026 COMPLETE ALL WORK REQUIRED OF MAPS #10, #11, #12 & #18

FINAL COMPLETION NOV 01 2026

	\$ TOTALS	% DIFF
NJR GROUP INC ALBEMARLE, NC	11,502,013.43	-6.9
J T RUSSELL & SONS INC ALBEMARLE, NC	11,785,660.97	-4.6
BLYTHE CONSTRUCTION INC CHARLOTTE, NC	12,480,779.57	+1.0



PAGE: 7 of 21

NORTH CAROLINA DEPARTMENT OF TRANSPORTATION

DIVISION OF HIGHWAYS

RALEIGH N.C.

FEBRUARY 2025

DIVISION 9

C204980

44108.3.1

STATE FUNDED

FORSYTH

U-5536

02/18/2025

PROPOSAL LENGTH 1.130 MILES

TYPE OF WORK GRADING, DRAINAGE, PAVING, AND WALLS.

LOCATION GREAT WAGON ROAD FROM SR-1001 (SHALLOWFORD ROAD) TO SR-1308 (LEWISVILLE-

VIENNA ROAD).

EST CONST PROGRESS.... FY-2025...12% OF BID

FY-2026...33% OF BID

FY-2027...31% OF BID

FY-2028...21% OF BID

FY-2029...03% OF BID

RPN 008 7 BIDDER(S) DBE GOAL 6.00 %

ESTIMATE 22,343,585.00

DATE AVAILABLE MAR 31 2025

INTER COMPLETION SEP 15 2028 COMPLETE ALL WORK EXCEPT PLANTING, REFORESTATION OR

PERMANENT VEGETATION ESTABLISHMENT

FINAL COMPLETION MAR 14 2029

	\$ TOTALS	% DIFF	
BRANCH CIVIL INC ROANOKE, VA	19,785,000.00	-11.5	
SMITH-ROWE, LLC MOUNT AIRY, NC	21,177,561.82	-5.2	
TRIANGLE GRADING & PAVING INC BURLINGTON, NC	22,483,629.25	+0.6	
APAC ATLANTIC INC THOMPSON ARTHUR DIVISION GREENSBORO, NC	22,628,000.00	+1.3	
BLYTHE CONSTRUCTION INC CHARLOTTE, NC	24,206,916.18	+8.3	
CATON CONSTRUCTION GROUP INC CHARLOTTESVILLE, VA	25,369,933.89	+13.5	
CONTI CIVIL LLC EDISON, NJ	25,625,442.00	+14.7	



PAGE: 8 of 21

NORTH CAROLINA DEPARTMENT OF TRANSPORTATION

DIVISION OF HIGHWAYS

RALEIGH N.C.

FEBRUARY 2025

DIVISION 9

C204978

45722.3.1

STATE FUNDED

STOKES

B-5766

02/18/2025

PROPOSAL LENGTH 0.213 MILES

TYPE OF WORK GRADING, DRAINAGE, PAVING, AND STRUCTURE.

LOCATION BRIDGE #840082 OVER THE DAN RIVER ON SR-1674 (SHEPPARD MILL ROAD).

EST CONST PROGRESS.... FY-2025...14% OF BID

FY-2026...53% OF BID

FY-2027...31% OF BID

FY-2028...02% OF BID

RPN 009 8 BIDDER(S) DBE GOAL 3.00 %

ESTIMATE 6,970,670.00

DATE AVAILABLE MAR 31 2025

INTER COMPLETION AUG 01 2027 COMPLETE ALL WORK EXCEPT PLANTING, REFORESTATION OR

PERMANENT VEGETATION ESTBLISHMENT

FINAL COMPLETION JAN 28 2028

\$ TOTALS	% DIFF
6,592,205.52	-5.4
7,674,174.41	+10.1
7,846,409.15	+12.6
8,295,000.00	+19.0
9,049,442.00	+29.8
9,050,701.04	+29.8
9,650,574.29	+38.4
9,884,245.00	+41.8
	6,592,205.52 7,674,174.41 7,846,409.15 8,295,000.00 9,049,442.00 9,050,701.04 9,650,574.29



PAGE: 9 of 21

NORTH CAROLINA DEPARTMENT OF TRANSPORTATION

DIVISION OF HIGHWAYS

RALEIGH N.C.

FEBRUARY 2025

DIVISION 9

C204979

51600.3.1

5160001

DAVIE

BR-0152

02/18/2025

PROPOSAL LENGTH 0.189 MILES

TYPE OF WORK GRADING, DRAINAGE, PAVING, AND STRUCTURE.

LOCATION BRIDGE #290076 OVER I-40 ON SR-1436 (PINEBROOK SCHOOL RD).

EST CONST PROGRESS.... FY-2025...10% OF BID

FY-2026...87% OF BID

FY-2027...03% OF BID

RPN 010 10 BIDDER(S) DBE GOAL 2.00 %

ESTIMATE 4,803,567.90

DATE AVAILABLE JUN 01 2025

INTER COMPLETION AUG 01 2026 COMPLETE ALL WORK EXCEPT PLANTING, REFORESTATION OR

PERMANENT VEGETATION ESTABLISHMENT

FINAL COMPLETION JAN 28 2027

	\$ TOTALS	% DIFF	
SMITH-ROWE, LLC MOUNT AIRY, NC	4,230,585.11	-11.9	
APAC ATLANTIC INC THOMPSON ARTHUR DIVISION GREENSBORO, NC	4,462,484.65	-7.1	
W C ENGLISH INCORPORATED LYNCHBURG, VA	4,886,279.75	+1.7	
CONTI CIVIL LLC EDISON, NJ	4,896,442.00	+1.9	
DANE CONSTRUCTION LLC MOORESVILLE, NC	5,290,861.35	+10.1	
KEMP SIGMON CONSTRUCTION CO INC CLAREMONT, NC	5,442,911.15	+13.3	
ZACHRY CONSTRUCTION CORPORATION SAN ANTONIO, TX	5,476,074.00	+14.0	
BLYTHE CONSTRUCTION INC CHARLOTTE, NC	5,486,600.34	+14.2	
CATON CONSTRUCTION GROUP INC CHARLOTTESVILLE, VA	5,503,900.00	+14.6	
VECELLIO & GROGAN INC BECKLEY, WV	5,835,000.00	+21.5	



PAGE: 10 of 21

NORTH CAROLINA DEPARTMENT OF TRANSPORTATION

DIVISION OF HIGHWAYS

RALEIGH N.C.

FEBRUARY 2025

DIVISION 12

C205048

2025CPT.12.02.10181, 2025CPT.12.02.20181

STATE FUNDED CATAWBA

02/18/2025

PROPOSAL LENGTH 20.750 MILES

TYPE OF WORK MILLING, RESURFACING, AND SHOULDER RECONSTRUCTION.

LOCATION 1 SECTION OF NC-10, AND 53 SECTIONS OF SECONDARY ROADS.

EST CONST PROGRESS.... FY-2025...23% OF BID

FY-2026...69% OF BID

FY-2027...08% OF BID

RPN 011 2 BIDDER(S) DBE GOAL 3.00 %

ESTIMATE 4,493,000.00

DATE AVAILABLE MAR 31 2025 FINAL COMPLETION SEP 21 2026

\$ TOTALS % DIFF

PAGE: 11 of 21

ITEM C

 MAYMEAD INC MOUNTAIN CITY, TN
 4,777,967.00
 +6.3

 J T RUSSELL & SONS INC ALBEMARLE, NC
 5,574,877.91
 +24.1



NORTH CAROLINA DEPARTMENT OF TRANSPORTATION

DIVISION OF HIGHWAYS

RALEIGH N.C.

FEBRUARY 2025

DIVISION 12

C205053

2025CPT.12.05.10491, 2025CPT.12.05.20491

STATE FUNDED

IREDELL

02/18/2025

PROPOSAL LENGTH 25.958 MILES

TYPE OF WORK MILLING, RESURFACING, AND SHOULDER RECONSTRUCTION.

LOCATION 1 SECTION OF US-70, AND 31 SECTIONS OF SECONDARY ROADS.

EST CONST PROGRESS.... FY-2025...21% OF BID

FY-2026...66% OF BID

FY-2027...13% OF BID

RPN 012 2 BIDDER(S) DBE GOAL 3.00 %

ESTIMATE 6,335,161.00

DATE AVAILABLE APR 01 2025 FINAL COMPLETION NOV 13 2026

\$ TOTALS % DIFF

PAGE: 12 of 21

ITEM C

 MAYMEAD INC MOUNTAIN CITY, TN
 6,273,018.35
 -1.0

 J T RUSSELL & SONS INC ALBEMARLE, NC
 9,441,879.40
 +49.0



NORTH CAROLINA DEPARTMENT OF TRANSPORTATION

DIVISION OF HIGHWAYS

RALEIGH N.C.

FEBRUARY 2025

DIVISION 12

C204989

45926.3.1

4592601

IREDELL

I-5919

02/18/2025

PROPOSAL LENGTH 4.170 MILES

TYPE OF WORK PAVEMENT REHABILITATION.

LOCATION I-77 FROM MILEMARKER 52.6 TO MILEMARKER 56.77.

EST CONST PROGRESS.... FY-2025...25% OF BID

FY-2026...71% OF BID

FY-2027...04% OF BID

RPN 013 1 BIDDER(S) DBE GOAL 5.00 %

ESTIMATE 7,571,288.00

DATE AVAILABLE APR 15 2025 FINAL COMPLETION SEP 01 2026

\$ TOTALS % DIFF

PAGE: 13 of 21

ITEM C

MAYMEAD INC MOUNTAIN CITY, TN 7,563,219.10 -0.1

NORTH CAROLINA DEPARTMENT OF TRANSPORTATION

DIVISION OF HIGHWAYS

* RELET FROM NOV 19 2024

PAGE: 14 of 21

ITEM C

RALEIGH N.C. FEBRUARY 2025

DIVISION 13

*C205049

49467.3.1

0019064

BUNCOMBE

HL-0003

02/18/2025

PROPOSAL LENGTH 1.910 MILES

TYPE OF WORK DRAINAGE, PAVING, AND SIGNALS.

LOCATION US-19/US-23 BUS (HAYWOOD RD) FROM US-19/US-23/US-74 (PATTON AVE) TO RIDGELAWN

RD.

EST CONST PROGRESS.... FY-2025...21% OF BID

FY-2026...66% OF BID

FY-2027...13% OF BID

RPN 014 2 BIDDER(S) DBE GOAL 4.00 %

ESTIMATE 4,876,916.00

DATE AVAILABLE MAR 31 2025 FINAL COMPLETION NOV 01 2026

\$ TOTALS % DIFF

WATSON CONTRACTING INC FRANKLIN, NC 6,985,218.75 +43.2 NHM CONSTRUCTORS INC ASHEVILLE, NC 8,313,031.00 +70.5



PAGE: 14A OF 21 ITEM C

NOVEMBER 19 2024 LETTING

49467.3.1 0019064 BUNCOMBE HL-0003 RPN 001

DRAINAGE, PAVING, AND SIGNALS.

DATE AVAILABLE JAN 06 2025 FINAL COMPLETION NOV 01 2026

ENGINEER'S ESTIMATE

\$ TOTALS % DIFF

FEBRUARY 18 2025 LETTING

49467.3.1 0019064 BUNCOMBE HL-0003 RPN 014

DRAINAGE, PAVING, AND SIGNALS.

DATE AVAILABLE MAR 31 2025 FINAL COMPLETION NOV 01 2026

> ENGINEER'S ESTIMATE \$4,876,916.00

 WATSON CONTRACTING INC FRANKLIN, NC
 \$ TOTALS
 % DIFF

 WHM CONSTRUCTORS INC ASHVILLE, NC
 6,985,218.76
 +43.2

 ***8,313,031.00
 +70.5

NORTH CAROLINA DEPARTMENT OF TRANSPORTATION

DIVISION OF HIGHWAYS

RALEIGH N.C.

FEBRUARY 2025

DIVISION 13

C204883

67100.3.1

STATE FUNDED

RUTHERFORD

BR-0100

02/18/2025

PROPOSAL LENGTH 0.210 MILES

TYPE OF WORK GRADING, DRAINAGE, PAVING, AND STRUCTURES.

LOCATION BRIDGE #800040 OVER NORTH FORK FIRST BROAD CREEK ON NC-226.

EST CONST PROGRESS.... FY-2025...22% OF BID

FY-2026...70% OF BID

FY-2027...08% OF BID

RPN 015 6 BIDDER(S) DBE GOAL 3.00 %

ESTIMATE 6,074,497.40

DATE AVAILABLE MAR 31 2025

INTER COMPLETION OCT 01 2026 COMPLETE ALL WORK EXCEPT PLANTING, REFORESTATION OR

PERMANENT VEGETATION ESTABLISHMENT

FINAL COMPLETION MAR 30 2027

	\$ TOTALS	% DIFF	
KEMP SIGMON CONSTRUCTION CO INC CLAREMONT, NC	5,593,807.55	-7.9	
NHM CONSTRUCTORS INC ASHEVILLE, NC	6,688,028.33	+10.1	
IPC PAVING LLC DBA IPC STRUCTURES LLC ORLANDO, FL	7,358,244.43	+21.1	
REEVES CONSTRUCTION COMPANY DUNCAN, SC	7,618,294.35	+25.4	
CATON CONSTRUCTION GROUP INC CHARLOTTESVILLE, VA	7,793,804.47	+28.3	
MASTEC CIVIL, LLC MEDLEY, FL	7,950,111.32	+30.9	



PAGE: 15 of 21

NORTH CAROLINA DEPARTMENT OF TRANSPORTATION

DIVISION OF HIGHWAYS

RALEIGH N.C.

FEBRUARY 2025

DIVISION 13

C205062

18313.1059124, 18313.1059125, 18313.1059126, 18313.1059127

HELENE MCDOWELL 02/18/2025

PROPOSAL LENGTH 0.390 MILES

TYPE OF WORK ROCK EMBANKMENTS, PAVING, AND GUARDRAIL.

LOCATION NC-80 FROM MM 11.77 TO MM 12.16 (SITES 45, 46, 47, AND 48).

EST CONST PROGRESS.... FY-2025...57% OF BID

FY-2026...43% OF BID

RPN 016 3 BIDDER(S) DBE GOAL 0.00 %

ESTIMATE 16,814,675.00

DATE AVAILABLE MAR 31 2025 FINAL COMPLETION OCT 15 2025

\$ TOTALS % DIFF

PAGE: 16 of 21

ITEM C

 WATSON CONTRACTING INC FRANKLIN, NC
 14,798,700.00
 -12.0

 NHM CONSTRUCTORS INC ASHEVILLE, NC
 15,573,717.90
 -7.4

 BARNHILL CONTRACTING CO ROCKY MOUNT, NC
 19,754,030.16
 +17.5



NORTH CAROLINA DEPARTMENT OF TRANSPORTATION

DIVISION OF HIGHWAYS

RALEIGH N.C.

FEBRUARY 2025

DIVISION 13

C205027

18313.1011180.PR, 18313.1011181.PR, DF18313.2011195.PR, DF18313.2011356.PR

HELENE BUNCOMBE 02/18/2025

PROPOSAL LENGTH MILES

TYPE OF WORK ROADWAY AND BRIDGE CONSTRUCTION (EXPRESS DESIGN BUILD).

LOCATION BRG #100200 AND BRG #100175 BOTH ON NC-197, BRG #100147 ON SR-2173, AND BRG

#100139 ON SR-2171.

EST CONST PROGRESS.... FY-2025...08% OF BID

FY-2026...83% OF BID FY-2027...09% OF BID

RPN 017 2 BIDDER(S) DBE GOAL 4.00 %

ESTIMATE 9,469,000.00

DATE AVAILABLE MAR 31 2025 FINAL COMPLETION OCT 01 2026

\$ TOTALS % DIFF

PAGE: 17 of 21

ITEM C

LEE CONSTRUCTION CO OF THE CAROLINAS IN PINEVILLE, NC 7,477,000.00 -21.0 CROWDER CONSTRUCTION COMPANY CHARLOTTE, NC 8,629,560.00 -8.9



NORTH CAROLINA DEPARTMENT OF TRANSPORTATION

DIVISION OF HIGHWAYS

RALEIGH N.C.

FEBRUARY 2025

DIVISION 13

C205026

DF18313.2011071.PR, DF18313.2011234.PR, DF18313.2011272.PR, DF18313.2011444.PR

HFI FNF **BUNCOMBE** 02/18/2025

PROPOSAL LENGTH MILES

TYPE OF WORK ROADWAY AND BRIDGE CONSTRUCTION (EXPRESS DESIGN BUILD).

LOCATION BRG #100428 ON SR-2429, BRG #100203 ON SR-2416, BRG #100307 ON SR-2426, AND BRG

#100424 ON SR-2786.

EST CONST PROGRESS.... FY-2025...08% OF BID

FY-2026...83% OF BID

FY-2027...09% OF BID

RPN 018 3 BIDDER(S) DBE GOAL 4.00 %

ESTIMATE 10,830,950.00

DATE AVAILABLE MAR 31 2025 FINAL COMPLETION OCT 01 2026

> \$ TOTALS % DIFF -30.2 7,561,270.00 8,395,060.00 -22.5

> > -0.8

10,748,600.00

PAGE: 18 of 21

ITEM C

DANE CONSTRUCTION LLC MOORESVILLE, NC REEVES CONSTRUCTION COMPANY DUNCAN, SC

NHM CONSTRUCTORS INC ASHEVILLE, NC

NORTH CAROLINA DEPARTMENT OF TRANSPORTATION

DIVISION OF HIGHWAYS

RALEIGH N.C.

FEBRUARY 2025

DIVISION 13

C205028

DF18313.2011306.PR, DF18313.2011366.PR

HELENE

BUNCOMBE

02/18/2025

PROPOSAL LENGTH MILES

TYPE OF WORK ROADWAY AND BRIDGE CONSTRUCTION (EXPRESS DESIGN BUILD).

LOCATION BRG #100135 ON SR-2153, AND BRG #100132 ON SR-2150 BOTH OVER IVY CREEK.

EST CONST PROGRESS.... FY-2025...08% OF BID

FY-2026...83% OF BID

FY-2027...09% OF BID

RPN 019 1 BIDDER(S) DBE GOAL 4.00 %

ESTIMATE 5,743,200.00

DATE AVAILABLE MAR 31 2025 FINAL COMPLETION OCT 01 2026

\$ TOTALS % DIFF

PAGE: 19 of 21

ITEM C

REEVES CONSTRUCTION COMPANY DUNCAN, SC 5,515,353.00 -4.0

NORTH CAROLINA DEPARTMENT OF TRANSPORTATION

DIVISION OF HIGHWAYS

RALEIGH N.C.

FEBRUARY 2025

DIVISION 13

C205029

DF18313.2057026.PR, DF18313.2057035.PR

HELENE MADISON 02/18/2025

PROPOSAL LENGTH MILES

TYPE OF WORK ROADWAY AND BRIDGE CONSTRUCTION (EXPRESS DESIGN BUILD).

LOCATION BRIDGE #560042 OVER IVY CREEK ON SR-1576 (BEND OF IVY RD) AND BRIDGE #560304

OVER SR-1183 (UPPER SHUTIN RD.)

EST CONST PROGRESS.... FY-2025...08% OF BID

FY-2026...83% OF BID FY-2027...09% OF BID

RPN 020 2 BIDDER(S) DBE GOAL 4.00 %

ESTIMATE 6,321,700.00

DATE AVAILABLE MAR 31 2025 FINAL COMPLETION OCT 01 2026

\$ TOTALS % DIFF

PAGE: 20 of 21

ITEM C

KEMP SIGMON CONSTRUCTION CO INC CLAREMONT, NC 5,900,000.00 -6.7 WRIGHT BROTHERS CONSTRUCTION COMPANY INC CHARLESTON, TN 6,920,000.00 +9.5

NORTH CAROLINA DEPARTMENT OF TRANSPORTATION

DIVISION OF HIGHWAYS

RALEIGH N.C.

FEBRUARY 2025

DIVISION 14

C205077

18314.1044057.3.2

HFI FNF

HAYWOOD

02/14/2025

PROPOSAL LENGTH 4.810 MILES

TYPE OF WORK GRADING, DRAINAGE, PAVING, AND WALLS. (CMGC)

LOCATION I-40 FROM TENNESSEE STATE LINE TO WEST OF MM 5.

EST CONST PROGRESS.... FY-2025...27% OF BID

FY-2026...53% OF BID

FY-2027...20% OF BID

RPN 001 1 BIDDER(S) DBE GOAL 0.00 %

ESTIMATE 73,706,955.21

DATE AVAILABLE FEB 24 2025

INTER COMPLETION APR 16 2027 COMPLETE ALL WORK EXCEPT PLANTING, REFORESTATION, OR

PERMANENT VEGETATION ESTABLISHMENT

SEP 26 2025 COMPLETE ALL WORK REQUIRED OF WORK PACKAGE #1

FINAL COMPLETION OCT 15 2027

\$ TOTALS % DIFF

AMES CONSTRUCTION INC BURNSVILLE, MN 75,392,045.86 +2.3

ESTIMATE TOTAL 245,163,079.01

LETTING TOTAL 231,392,108.73 -5.6

AWARDED

PAGE: 21 of 21

NCDOT March 2025 Board of Transportation Agenda

According to Executive Order No. 2 and G. S. 143B-350 (g) the Board is requested to concur with staff recommendations and delegate authority to the Secretary to award contracts to private firms for engineering services.

Professional Services Management

Chief Operating Officer

Chief Engineer – Divisions 1-7

The following are supplemental contracts to previous contracts approved by the Board with the same engineering firms. These supplemental contracts were necessary due to approved additional work that was unknown at the inception and is required of the firms to complete the project. Our staff has completed the actions in accordance with the policies and procedures adopted by the Board on May 7, 2009. This is for information only.

DIVISIONS 1-7		
Description of work:	2022 Eastern Divisions (1-7) Planning and	
	Design Engineering Services Consultant	
	(PDSC) and General Engineering Services	
	Consultant (GESC) LSC	
Firm:	DRMP Inc, Orlando, FL	
Original Engineering Fee:	\$500,000.00	
Previous Supplemental Fee:	\$1,000,000.00	
Supplemental Fee:	\$1,000,000.00	
SPSF Utilization:	Hinde Engineering Inc	
	5% / \$50,000.00	
SPSF Utilization:	Patriot Transportation Engineering PLLC	
	5% / \$50,000.00	
Description of work:	2022 Eastern Divisions (1-7) Planning and	
	Design Engineering Services Consultant	
	(PDSC) and General Engineering Services	
	Consultant (GESC) LSC	
Firm:	Moffatt & Nichol Incorporated, Los Angeles, CA	
Original Engineering Fee:	\$1,500,000.00	
Previous Supplemental Fee:	\$2,000,000.00	
Supplemental Fee:	\$1,500,000.00	
DBE/MBE/SPSF Utilization:	Accelerate Engineering PLLC	
	1% / \$15,000.00	
SPSF Utilization:	Axiom Environmental Inc	
	1% / \$15,000.00	
DBE/WBE/SPSF Utilization:	CES Group Engineers LLP	
	1% / \$15,000.00	
SPSF Utilization:	Davis Martin Powell	
	1% / \$15,000.00	

SPSF Utilization:	Falcon Engineering Inc	
	1% / \$15,000.00	
SPSF Utilization:	Joyner Keeny PLLC	
	1% / \$15,000.00	
DBE/WBE/SPSF Utilization:	Planning Communities LLC	
	1% / \$15,000.00	
SPSF Utilization:	Right of Way Consultants LLC	
	1% / \$15,000.00	
DBE/WBE Utilization:	Triangle Aerial Surveys, LLP	
	1% / \$15,000.00	
Description of work:	2022 Eastern Divisions (1-7) Planning and	
	Design Engineering Services Consultant	
	(PDSC) and General Engineering Services	
	Consultant (GESC) LSC	
Firm:	Volkert Inc, Birmingham, AL	
Original Engineering Fee:	\$500,000.00	
Previous Supplemental Fee:	\$2,000,000.00	
Supplemental Fee:	\$1,000,000.00	
DBE/WBE/MBE/SPSF Utilization:	Carolina Land Acquisitions Inc	
	2% / \$20,000.00	
DBE/MBE/SPSF Utilization:	Davenport	
	4% / \$40,000.00	
DBE/WBE/SPSF Utilization:	Three Oaks Engineering Inc	
	7% / \$70,000.00	

Chief Engineer - Statewide

The following is a supplemental contract to a previous contract approved by the Board with the same engineering firm. This supplemental contract was necessary due to approved additional work that was unknown at the inception and is required of the firm to complete the project. Our staff has completed the actions in accordance with the policies and procedures adopted by the Board on May 7, 2009. This is for information only.

STATEWIDE	
Description of work:	2023 SPSF-Only PLANNING and DESIGN
	ENG SRVCS CONS (PDSC) LSC
Firm:	Vias Infrastructure PLLC, Wake Forest, NC
Original Engineering Fee:	\$500,000.00
Previous Supplemental Fee:	\$500,000.00
Supplemental Fee:	\$750,000.00
DBE/MBE/SPSF Utilization:	100%

Chief Engineer - Statewide

The following are supplemental contracts to previous contracts approved by the Board with the same engineering firms. These supplemental contracts were necessary due to approved additional work that was unknown at the inception and is required of the firms to complete the project. Our staff has completed the actions in accordance with the policies and procedures adopted by the Board on May 7, 2009. This is for information only.

STATEWIDE	
	2002 Statewide On Call Construction
Description of work:	2023 Statewide On-Call Construction
	Engineering and Inspection Services LSC
Firm:	JMT, Hunt Valley, MD
Original Engineering Fee:	\$15,000,000.00
Supplemental Fee:	\$8,000,000.00
DBE, MBE, SPSF Utilization:	A1 Consulting Group, Inc.
	5% / \$400,000.00
Description of work:	2023 Statewide On-Call Construction
	Engineering and Inspection Services LSC
Firm:	RK&K, Raleigh, NC
Original Engineering Fee:	\$30,000,000.00
Supplemental Fee:	\$10,000,000.00
SPSF Utilization:	F&ME Consultants Inc
	5% / \$500,000.00
Description of work:	2023 Statewide On-Call Construction
·	Engineering and Inspection Services LSC
Firm:	TGS Engineers, Shelby, NC
Original Engineering Fee:	\$10,000,000.00
Supplemental Fee:	\$6,000,000.00
SPSF Utilization:	0%
Description of work:	2023 Statewide On-Call Construction
'	Engineering and Inspection Services LSC
Firm:	WSP USA Inc, Dallas, TX
Original Engineering Fee:	\$5,000,000.00
Supplemental Fee:	\$5,000,000.00
SPSF Utilization:	0%
_ = = = = =============================	

Chief Engineer - Maintenance Operations and Fleet Management Unit

The following is a supplemental contract to a previous contract approved by the Board with the same engineering firm. This supplemental contract was necessary due to approved additional work that was unknown at the inception and is required of the firm to complete the project. Our staff has completed the actions in accordance with the policies and procedures adopted by the Board on May 7, 2009. This is for information only.

STATEWIDE		
Description of work:	2024 Training and Development Support LSC	
Firm:	AECOM Technical Services of North Carolina	
	Inc, Chicago IL	
Original Engineering Fee:	\$200,000.00	
Supplemental Fee:	\$60,000.00	
SPSF Utilization:	0%	

Chief Engineer – Location and Surveys Unit

The following are supplemental contracts to previous contracts approved by the Board with the same engineering firms. These supplemental contracts were necessary due to approved additional work that was unknown at the inception and is required of the firms to complete the project. Our staff has completed the actions in accordance with the policies and procedures adopted by the Board on May 7, 2009. This is for information only.

STATEWIDE	
Description of work:	2023 Location & Surveys and General
	Engineering Services Consultant (GESC) LSC
Firm:	Withersravenel Inc, Cary, NC
Original Engineering Fee:	\$5,000,000.00
Supplemental Fee:	\$2,000,000.00
SPSF Utilization:	0%

Deputy Secretary for Multi-Modal Transportation – Division of Aviation

After careful evaluation of the workload and schedules of the work that can be accomplished by our staff, it was determined necessary to employ private firms for Aviation Professional Services on an as needed basis for various federal-aid and state funded projects to support the Aviation Division. These contracts will expire Three (3) years with Two (2) possible One (1) year extensions after the date of execution or after the contract amount has been depleted, whichever occurs first. Our staff has completed the actions for employing private firms in accordance with the policies and procedures adopted by the Board on May 7, 2009. This is for information only.

STATEWIDE	
Description of Work:	2025 Aviation Professional Services LSC
Firm:	AECOM Technical Services of North Carolina Inc,
	Chicago, IL
Maximum Engineering Fee:	\$2,000,000.00
DBE/MBE/SPSF Utilization:	Walls Engineering PLLC
	3.5% / \$70,000.00
DBE/MBE Utilization:	Rovolus
	5% / \$100,000.00

Description of Work:	2025 Aviation Professional Services LSC	
Firm:	Benesch, Chicago, IL	
Maximum Engineering Fee:	\$1,000,000.00	
SPSF Utilization:	Carolina Land Acquisitions Inc	
	2% / \$20,000.00	
SPSF Utilization:	Trimat Materials Testing Inc	
	5% / \$50,000.00	
Description of World	2005 A dation Professional Continue LOC	
Description of Work:	2025 Aviation Professional Services LSC	
Firm:	Applied Pavement Technology Inc, Champaign, IL	
Maximum Engineering Fee:	\$1,000,000.00	
SPSF Utilization:	100%	
Description of Work:	2025 Aviation Professional Services LSC	
Firm:	Avcon Inc, Orlando, FL	
Maximum Engineering Fee:	\$2,000,000.00	
SPSF Utilization:	Carolina Land Acquisitions	
	5% / \$100,000.00	
SPSF Utilization:	JESM Consulting LLC	
	3% / \$60,000	
WBE/SPSF Utilization:	Marr Arnold Planning LLC	
	5% / \$100,000.00	
Description of Work:	2025 Aviation Professional Services LSC	
Firm:	Delta Airport Consultants Inc, Charlotte, NC	
Maximum Engineering Fee:	\$2,000,000.00	
WBE/SPSF Utilization:	Marr Arnold Planning LLC	
WBE/SF31 Otilization.	7% / \$140.000.00	
DBE/ MBE/SPSF Utilization:	Walls Engineering PLLC	
BBE/ WBE/OF OF CHIERRICH.	21% / \$420,000.00	
SPSF Utilization:	Wetherill Engineering Inc	
or or duization.	3% / \$60,000.00	
SPSF Utilization:	Applied Pavement Technology Inc	
or or duization.	14% / \$280,000.00	
DBE/MBE/SPSF Utilization:	Connico, LLC	
DDL/IVIDL/OF OF OUNIZAUOTI.	5% / \$100,000.00	
	070 7 \$100,000.00	
Description of Work:	2025 Aviation Professional Services LSC	
Firm:	HNTB North Carolina PC, Raleigh, NC	
Maximum Engineering Fee:	\$1,500,000.00	
SPSF Utilization:	Carolina Land Acquisitions Inc	
of of othization.	Carolina Land Acquisitions inc	
of of ounzation.	3% / \$45,000.00	
DBE/MBE/SPSF Utilization:		

Description of Work:	2025 Aviation Professional Services LSC
Firm:	Jacobs Engineering Group Inc, St Louis, MO
Maximum Engineering Fee:	\$2,000,000.00
SPSF Utilization:	Carolina Land Acquisitions Inc
	4% / \$80,000.00
DBE/WBE/SPSF Utilization:	CES Group Engineers LLP
	8% / \$160,000.00
SPSF Utilization:	Falcon Engineering Inc
	5% / \$100,000.00
SPSF Utilization:	KPR Engineering, PLLC
	15% / \$300,000.00
DBE/MBE/SPSF Utilization:	Walls Engineering PLLC
	9% / \$180,000.00
Description of Work:	2025 Aviation Professional Services LSC
Firm:	JESM Consulting LLC, Lillington, NC
Maximum Engineering Fee:	\$1,500,000.00
SPSF Utilization:	100%
Description of Work:	2025 Aviation Professional Services LSC
Firm:	Kimley Horn and Associates Inc, Atlanta, GA
Maximum Engineering Fee:	\$2,000,000.00
SPSF Utilization:	KPR Engineering, PLLC
Of Of Other Autorit.	5% / \$100,000.00
Description of Work:	2025 Aviation Professional Services LSC
Firm:	KPR Engineering, PLLC, Hubert, NC
Maximum Engineering Fee:	\$2,000,000.00
SPSF Utilization:	100%
OF OF UNINZAUUH.	100 /0
Description of Work:	2025 Aviation Professional Services LSC
Firm:	Marr Arnold Planning LLC, Ames, IA
Maximum Engineering Fee:	\$1,000,000.00
WBE/SPSF Utilization:	100%

Description of Work:	2025 Aviation Professional Services LSC	
Firm:	Mott MacDonald I & E LLC, Pittsburgh, PA	
Maximum Engineering Fee:	\$2,000,000.00	
SPSF Utilization:	Cheatham and Associates PA	
	1% / \$20,000.00	
SPSF Utilization:	Cignus Consulting LLC	
	1% / \$20,000.00	
DBE/WBE/SPSF Utilization:	Goins Sweitzer Engineers and Consultants PLLC	
	1% / \$20,000.00	
Description of Work:	2025 Aviation Professional Services LSC	
Firm:	Three Oaks Engineering Inc, Durham, NC	
Maximum Engineering Fee:	\$750,000.00	
DBE/WBE/SPSF Utilization:	100%	
Description of Work:	2025 Aviation Professional Services LSC	
Firm:	VHB Engineering NC PC, Boston, MA	
Maximum Engineering Fee:	\$1,000,000.00	
SPSF Utilization:	0%	
Description of Work:	2025 Aviation Professional Services LSC	
Firm:	WSP USA Inc, Dallas, TX	
Maximum Engineering Fee:	\$2,000,000.00	
WBE/SPSF Utilization:	Marr Arnold Planning LLC	
	20% / \$400,000.00	
DBE/MBE/SPSF Utilization:	Walls Engineering PLLC	
	8% / \$160,000.00	

Office of Strategic Planning and Programming - Division of Planning & Programming

The following is a supplemental contract to a previous contract approved by the Board with the same engineering firm. This supplemental contract was necessary due to approved additional work that was unknown at the inception and is required of the firm to complete the project. Our staff has completed the actions in accordance with the policies and procedures adopted by the Board on May 7, 2009. This is for information only.

STATEWIDE	
Description of work:	2023 Feasibility Studies and General
	Programming and Prioritization LSC
Firm:	VHB Engineering NC PC, Boston, MA
Original Engineering Fee:	\$4,000,000.00
Supplemental Fee:	\$1,000,000.00
SPSF Utilization:	0%

END of ITEM D.

NCDOT MARCH 2025 BOARD OF TRANSPORTATION AGENDA Secondary Road Improvement Projects (Highway and Trust Funds)

According to G.S. 143B-350(g), the Board is requested to concur with staff recommendations and delegate authority to the Secretary to approve funds for Secondary Road Improvement projects.

Projects to Increase Funds:

Division & County	Secondary Road Number & Name	Project Description	Amount
Division 10 Cabarrus	SR 2453 Banks Rd	WBS 10C.013071 Grade, drain, base, & pave Increase funds	\$444,484.17

Item E Summary:

0	Projects to Establish Funds	\$0.00
0	Projects to Reopen and Fund	\$0.00
1	Projects to Increase Funds	\$444,484.17
0	Projects to Increase and Close	\$0.00
0	Projects to Delete	\$0.00
0	Projects to Decrease	\$0.00
0	Projects to Decrease and Close	\$0.00

Division-wide Small Construction, Statewide Contingency, Public Access, Economic Development, High Impact/Low Cost

According to Executive Order No. 2 and G.S. 143B-350(g), the Board is requested to concur with staff recommendation and delegate authority to the Secretary to approve funds for specific Division-wide Small Construction / Statewide Contingency projects.

Division & County	Project Description	Fund Type	Amount
Div 1 Hertford	WBS 50973.3.17 Installation of RCIs at 3 intersections along US-158 (Murfreesboro Bypass) Establish funds	High Impact / Low Cost TOTAL	\$1,420,905.53 \$1,420,905.53
Div 4 Johnston	WBS 80122 Established (09/23) to construct roadway from SR 1179 (Keen Rd) to Four Oaks Parkway Increase funds	Contingency TOTAL	\$150,000.00 \$150,000.00
Div 4 Johnston	WBS 80132 Preliminary Engineering for construction of a roundabout at the intersection of SR 1003 (Buffalo Rd), SR 1908 (Fire Dept Rd), and SR 1938 (Little Divine Rd) Establish funds	High Impact / Low Cost TOTAL	\$250,000.00 \$250,000.00
Div 6 Cumberland	WBS 48906.3.1 was established (09/19) to install signal at NC 210 and SR 1600 (McCormick Bridge Rd) to include adding an exclusive right turn with thru left on SR 1600 Increase funds	High Impact / Low Cost TOTAL	\$40,000.00 \$40,000.00
Div 6 Cumberland	WBS 51631 was established (12/24) to install a signal at SR 1600 (McAuthor Rd) at Francam Dr and Oakmont Circle Increase funds	High Impact / Low Cost TOTAL	\$200,000.00 \$200,000.00
Div 6 Cumberland	WBS 51712 Redesign signal at NC-53 (Cedar Creek Rd) and SR 1006 (Clinton Rd) to include installing pedestrian signals, pavement markings, and concrete Establish funds	High Impact / Low Cost TOTAL	\$225,000.00 \$225,000.00

Division-wide Small Construction, Statewide Contingency, Public Access, Economic Development, High Impact/Low Cost

Division & County	Project Description	Fund Type	Amount
Div 6 Cumberland	WBS 51713 Redesign signal at SR 1141 (Cumberland Rd) and SR 1219 (Ireland Rd) to include installing pedestrian signals, pavement markings, and concrete Establish funds	High Impact / Low Cost TOTAL	\$75,000.00 \$75,000.00
Div 6 Cumberland	WBS 51714 Signal redesign at SR 1141 (Cumberland Rd) and SR 1136 (Wingate Rd) to include installing pedestrian signals, pavement markings, and concrete Establish funds	High Impact / Low Cost TOTAL	\$165,000.00 \$165,000.00
Div 6 Cumberland	WBS 51715 Redesign signal at SR 1141 (Cumberland Rd) and SR 1596 (Hope Mills Rd) to include installing pedestrian signals, pavement markings, and concrete Establish funds	High Impact / Low Cost TOTAL	\$150,000.00 \$150,000.00
Div 7 Guilford	WBS 51745 Road improvements on SR 2101 (Athens Rd), SR 5007 (Athens Rd Connector) and SR 2102 (Angel-Pardue Rd) to improve traffic flow to Stokesdale Elementary School; work consists of resurfacing, pavement marks, adding and additional lane on Athens Rd from Athens Rd Connector to EOM and installing two signals on Angel-Pardue Rd Establish funds	Contingency High Impact / Low Cost TOTAL	\$800,000.00 \$700,000.00 \$1,500,000.00
Div 7 Rockingham	WBS 51744 Addition of interchange lighting for US-29/158 at SR 2817 (Barnes St) Establish funds	Contingency TOTAL	\$575,000.00 \$575,000.00

Division-wide Small Construction, Statewide Contingency, Public Access, Economic Development, High Impact/Low Cost

Division & County	Project Description	Fund Type	Amount
Div 8 Moore	WBS 44817 Established (06/16) for median improvements including closure of median crossovers and construction of turn around lanes along NC-2 (Midland Rd) from the traffic circle in Pinehurst to US-1 in Southern Pines and along SR 2035 (Midland Rd) from US-1 to Clark St in Southern Pines Increase funds	Small Construction TOTAL	\$125,000.00 \$125,000.00
Div 8 Moore	WBS 51527 Established (08/24) for construction of a left turn lane at the Aberdeen Ransdell Sportsplex on US 15-501 in Moore County. To provide safe storage for turning movements off US 15-501 into the Aberdeen Ransdell Sportsplex Increase & close	Contingency TOTAL	\$17,400.00 \$17,400.00
Div 10 Union	WBS 51710 Construction of a full-movement traffic signal and mainline left turn lanes at US 601 at Brief Rd 0 Establish funds	High Impact / Low Cost TOTAL	\$765,000.00 \$765,000.00
Div 10 Union	WBS 51711 Extension of left turn lane along US-74 at Secrest Shortcut Rd Establish funds	High Impact / Low Cost TOTAL	\$439,500.00 \$439,500.00
Div 14 Jackson	WBS 47589.3.1 was established (12/21) for sidewalk construction along SR 1432 (Skyland Dr) from SR 1429 (Chipper Curve Rd) to US 23 Business Increase funds	High Impact / Low Cost TOTAL	\$803,384.16 \$803,384.16
Div 14 Swain	WBS 51492 Established (06/24) to remove and replace outdated guardrail along NC 28 between US 74 and the Macon County Line Increase funds	High Impact / Low Cost TOTAL	\$593,987.83 \$593,897.83

Division-wide Small Construction, Statewide Contingency, Public Access, Economic Development, High Impact/Low Cost

Division & County	Project Description	Fund Type	Amount
Div 14 Transylvania	WBS 47850 was established (02/18) to reconstruct and resurface SR 1116 (N Country Club Rd) from US 64 to Woodland Terrace Increase & close	High Impact / Low Cost TOTAL	\$23,533.54 \$23,533.54

Summary: 18 Projects

High Impact / Low Cost Commitment \$5,851,311.06
Small Construction Commitment \$125,000.00
Contingency Commitment \$1,542,400.00
Economic Development Commitment \$0.00
Public Access Commitment \$0.00

TOTAL: \$7,518,711.06

NCDOT MARCH 2025 BOARD OF TRANSPORTATION AGENDA APPROVAL OF FUNDS FOR SPECIFIC SPOT SAFETY IMPROVEMENT PROJECTS AND FOR SPECIFIC SPOT MOBILITY PROJECTS

TOWN / COUNTY DIVISION PROJ.	PROJECT DESCRIPTION	ESTIMATED COST
MARTIN CO. DIV. 1 SS-62010	WBS 51716 US 13/17 AT US 64 ALT. INITIAL SPOT SAFETY FUNDS ARE NEEDED FOR "BE PREPARED TO STOP" SIGN AND FLASHER ASSEMBLIES INSTALLATION, TRAFFIC SIGNAL REVISIONS, AND TRANSVERSE RUMBLE STRIPS INSTALLATION. FILE 01-24-007	\$208,000.00
DARE CO. DIV. 1 SS-6201P	WBS 51717 US 64 AT PIRATES WAY. INITIAL SPOT SAFETY FUNDS ARE NEEDED FOR TRAFFIC SIGNAL REVISIONS. FILE 01-24-009	\$28,000.00
PITT CO. DIV. 2 SS-6202AK	WBS 51718 NC 903 APPROXIMATELY 0.3 MILE NORTH OF SR 1113 (OLD SNOW HILL ROAD) AT BRIDGE #730001, WEST OF AYDEN. INITIAL SPOT SAFETY FUNDS ARE NEEDED FOR GUARDRAIL INSTALLATION. FILE 02-24-014	\$60,000.00
SAMPSON CO. DIV. 3 SS-6203BK	WBS 51719 SR 1002 (DUNN ROAD) AT SR 1432 (ERNEST WILLIAMS ROAD). INITIAL SPOT SAFETY FUNDS ARE NEEDED FOR ALL WAY STOP INSTALLATION. FILE 03-24-73493	\$18,000.00
NEW HANOVER CO. DIV. 3 SS-6203BL	WBS 51720 SR 1576 (RIVER ROAD) BETWEEN US 421 AND 0.15 MILE NORTH OF SR 2430 (BELLAMY). INITIAL SPOT SAFETY FUNDS ARE NEEDED FOR RUMBLE STRIPES INSTALLATION. FILE 03-24-74150	\$189,000.00

NCDOT MARCH 2025 BOARD OF TRANSPORTATION AGENDA APPROVAL OF FUNDS FOR SPECIFIC SPOT SAFETY IMPROVEMENT PROJECTS AND FOR SPECIFIC SPOT MOBILITY PROJECTS

TOWN / COUNTY DIVISION PROJ.	PROJECT DESCRIPTION	ESTIMATED COST
WILSON / WILSON CO. DIV. 4 SS-6204AS	WBS 51724 SR 1606 (BLACK CREEK ROAD) AT SR 1670 (PENDER STREET) AND CEMETERY STREET. INITIAL SPOT SAFETY FUNDS ARE NEEDED FOR INTERSECTION IMPROVEMENTS. FILE 04-24-011	\$105,000.00
JOHNSTON CO. DIV. 4 SS-6204AT	WBS 51721 SR 1543 (DIXON ROAD) 0.85 MILE WEST OF NC 50, AT THE DIXON ROAD ELEMENTARY SCHOOL EASTERN ENTRANCE. INITIAL SPOT SAFETY FUNDS ARE NEEDED FOR CURVE IMPROVEMENTS. FILE 04-22-67945	\$324,000.00
NASH CO. DIV. 4 SS-6204AU	WBS 51722 SR 1001 (OLD BAILEY HIGHWAY) AT SR 1941 (HORNES CHURCH ROAD). INITIAL SPOT SAFETY FUNDS ARE NEEDED FOR ALL WAY STOP INSTALLATION. FILE 04-24-005	\$37,000.00
EDGECOMBE CO. DIV. 4 SS-6204AV	WBS 51723 NC 111 AT CONETOE CREEK BRIDGE. INITIAL SPOT SAFETY FUNDS ARE NEEDED FOR GUARDRAIL INSTALLATION. FILE 04-24-009	\$115,000.00
HARNETT, JOHNSTON COS. DIVS. 4/6 SS-6206AZ	WBS 51727 SR 1313 (PLAIN VIEW CHURCH ROAD)/SR 1551 (JOHNSTON COUNTY ROAD) AT SR 1313 (MASSENGILL POND ROAD)/SR 1505 (PINEY GROVE ROAD). INITIAL SPOT SAFETY FUNDS ARE NEEDED FOR ALL WAY STOP INSTALLATION. FILE 06-23-72012	\$34,000.00

NCDOT MARCH 2025 BOARD OF TRANSPORTATION AGENDA APPROVAL OF FUNDS FOR SPECIFIC SPOT SAFETY IMPROVEMENT PROJECTS AND FOR SPECIFIC SPOT MOBILITY PROJECTS

TOWN / COUNTY DIVISION PROJ.	PROJECT DESCRIPTION	ESTIMATED COST
WAKE CO. DIV. 5 SM-6105O	WBS 51742 SR 1010 (TEN-TEN ROAD) AT SR 2723 (FANNY BROWN ROAD). INITIAL SPOT MOBILITY FUNDS ARE NEEDED FOR RIGHT TURN LANE CONSTRUCTION. FILE 05-24-00064	\$750,000.00
LOUISBURG / FRANKLIN CO. DIV. 5 SS-6205AG	WBS 51726 US 401/NC 39 (SOUTH BICKETT BOULEVARD) AT SANDALWOOD AVENUE. INITIAL SPOT SAFETY FUNDS ARE NEEDED FOR DIRECTIONAL CROSSOVER INSTALLATION. FILE 05-24-00059	\$85,000.00
DURHAM / DURHAM CO. DIV. 5 SS-6205AH	WBS 51725 SR 1709 (MIDLAND TERRACE) OVER ELLERBE CREEK. INITIAL SPOT SAFETY FUNDS ARE NEEDED FOR GUARDRAIL INSTALLATION. FILE 05-24-00058	\$100,000.00
GRANVILLE CO. DIV. 5 SS-6205U	WBS 51267 NC 56 AT NC 96. \$13,000 IN SPOT SAFETY FUNDS HAS PREVIOUSLY BEEN APPROVED FOR TRAFFIC SIGNAL IMPROVEMENTS. ADDITIONAL FUNDS ARE NEEDED DUE TO INCREASED CONSTRUCTION COSTS. FILE 05-23-72194-1	\$25,000.00
HARNETT CO. DIV. 6 SS-6206AY	WBS 51728 SR 1117 (NURSERY ROAD) AT SR 1121 (RAY ROAD) AND SUNFLOWER LANE; AND SR 1117 (NURSERY ROAD) AT SR 1125 (LEMUEL BLACK ROAD) AND MAGNOLIA DRIVE. INITIAL SPOT SAFETY FUNDS ARE NEEDED FOR TRAFFIC SIGNAL INSTALLATION. FILE 06-24-016	\$360,000.00

NCDOT MARCH 2025 BOARD OF TRANSPORTATION AGENDA APPROVAL OF FUNDS FOR SPECIFIC SPOT SAFETY IMPROVEMENT PROJECTS AND FOR SPECIFIC SPOT MOBILITY PROJECTS

TOWN / COUNTY DIVISION PROJ.	PROJECT DESCRIPTION	ESTIMATED COST
CUMBERLAND CO. DIV. 6 SS-6206BA	WBS 51730 SR 2252 (CHICKEN FOOT ROAD) FROM SR 3947 TO BLADEN COUNTY LINE. INITIAL SPOT SAFETY FUNDS ARE NEEDED FOR RUMBLE STRIPES INSTALLATION. FILE 06-24-022	\$140,000.00
HARNETT CO. DIV. 6 SS-6206BB	WBS 51729 US 421 FROM LILLINGTON TOWN LIMIT TO LEE COUNTY LINE. INITIAL SPOT SAFETY FUNDS ARE NEEDED FOR RUMBLE STRIPES INSTALLATION. FILE 06-24-020	\$230,000.00
STOKESDALE / GUILFORD CO. DIV. 7 SM-6107K	WBS 51748 US 158 AT STOKESDALE ELEMENTARY SCHOOL. INITIAL SPOT MOBILITY FUNDS ARE NEEDED FOR REVISIONS TO THE INTERNAL QUEUING CAPACITY OF THE SCHOOL TO ALLOW SCHOOL TRAFFIC TO BE CONTAINED WITHIN THE SCHOOL PROPERTY AND NOT QUEUED UP ON ADJACENT ROADS. FILE 07-24-023	\$750,000.00
GUILFORD CO. DIV. 7 SS-6207AT	WBS 51732 NC 61 AT SR 3111 (HOLTS STORE ROAD) SOUTH OF GIBSONVILLE. INITIAL SPOT SAFETY FUNDS ARE NEEDED FOR ALL WAY STOP INSTALLATION WITH OVERHEAD FLASHER. FILE 07-24-019	\$30,000.00

NCDOT MARCH 2025 BOARD OF TRANSPORTATION AGENDA APPROVAL OF FUNDS FOR SPECIFIC SPOT SAFETY IMPROVEMENT PROJECTS AND FOR SPECIFIC SPOT MOBILITY PROJECTS

TOWN / COUNTY DIVISION PROJ.	PROJECT DESCRIPTION	ESTIMATED COST
ORANGE CO. DIV. 7 SS-6207AU	WBS 51733 SR 1006 (ORANGE GROVE ROAD) AT SR 1115 (ARTHUR MINNUS ROAD/BRADSHAW QUARRY ROAD) SOUTHWEST OF HILLSBOROUGH. INITIAL SPOT SAFETY FUNDS ARE NEEDED FOR ALL WAY STOP INSTALLATION. FILE 07-24-022	\$30,000.00
CASWELL CO. DIV. 7 SS-6207AV	WBS 51731 NC 150 AT SR 1155 (ASHLAND ROAD)/SR 1146 (CAMP SPRINGS ROAD) EAST OF REIDSVILLE. INITIAL SPOT SAFETY FUNDS ARE NEEDED FOR ALL WAY STOP INSTALLATION WITH FLASHER REVISIONS. FILE 07-23-2968	\$33,000.00
CHATHAM CO. DIV. 8 SS-6208W	WBS 51734 SR 1107 (WEST 3RD STREET) BRIDGE ACROSS BLOOD RUN STREAM JUST WEST OF SILER CITY. INITIAL SPOT SAFETY FUNDS ARE NEEDED FOR GUARDRAIL INSTALLATION. FILE 08-24-00051	\$65,000.00
WINSTON- SALEM / FORSYTH CO. DIV. 9 SS-6209AJ	WBS 51735 SR 2207 (OLD RURAL HALL ROAD) AT MOTOR ROAD. INITIAL SPOT SAFETY FUNDS ARE NEEDED FOR TRAFFIC SIGNAL REVISIONS. FILE 09-23-0671	\$70,000.00
CHARLOTTE / MECKLENBURG CO. DIV. 10 SM-6110H	WBS 51743 NC 24 (WT HARRIS BLVD) AT US 29 (N TRYON STREET). INITIAL SPOT MOBILITY FUNDS ARE NEEDED FOR RIGHT TURN LANE CONSTRUCTION. FILE 10-24-231	\$642,000.00

NCDOT MARCH 2025 BOARD OF TRANSPORTATION AGENDA APPROVAL OF FUNDS FOR SPECIFIC SPOT SAFETY IMPROVEMENT PROJECTS AND FOR SPECIFIC SPOT MOBILITY PROJECTS

TOWN / COUNTY DIVISION PROJ.	PROJECT DESCRIPTION	ESTIMATED COST
OAKBORO / STANLY CO. DIV. 10 SS-6010AN	WBS 49726.3.1 NC 205 AND SR 1115 (BIG LICK ROAD/ LIBERTY HILL CHURCH ROAD). \$27,000 IN SPOT SAFETY CONSTRUCTION FUNDS HAS PREVIOUSLY BEEN APPROVED FOR ALL WAY STOP INSTALLATION. ADDITIONAL FUNDS ARE NEEDED DUE TO INCREASED CONSTRUCTION COSTS. INCREASE FUNDS AND CLOSE. FILE 10-21-204-1	\$1,355.77
UNION CO. DIV. 10 SS-6210AM	WBS 51737 SR 1627 (NEW SALEM ROAD) AT SR 1649 (SUGAR AND WINE ROAD/TARLTON MILL ROAD). INITIAL SPOT SAFETY FUNDS ARE NEEDED FOR ALL WAY STOP INSTALLATION. FILE 10-24-233	\$40,000.00
STANLY CO. DIV. 10 SS-6210AN	WBS 51736 NC 740 AND SR 1545/SR 1569 (BARNHARDT ROAD). INITIAL SPOT SAFETY FUNDS ARE NEEDED FOR ALL WAY STOP INSTALLATION. FILE 10-24-232	\$40,000.00
STANLY CO. DIV. 10 SS-6210AO	WBS 51738 SR 1109 (BUSTER ROAD) AND SR 1110 (SWIFT ROAD). INITIAL SPOT SAFETY FUNDS ARE NEEDED FOR ALL WAY STOP INSTALLATION. FILE 10-24-236	\$20,000.00
RUTHERFORD CO. DIV. 13 SS-6213AJ	WBS 51739 SR 2117 (FERRY ROAD) AT SR 2109 (ISLAND FORD ROAD). INITIAL SPOT SAFETY FUNDS ARE NEEDED FOR ALL WAY STOP INSTALLATION. FILE 13-24-208	\$16,000.00

NCDOT MARCH 2025 BOARD OF TRANSPORTATION AGENDA APPROVAL OF FUNDS FOR SPECIFIC SPOT SAFETY IMPROVEMENT PROJECTS AND FOR SPECIFIC SPOT MOBILITY PROJECTS

ACCORDING TO EXECUTIVE ORDER NO. 2 AND G.S. 143B-350(G) THE BOARD IS REQUESTED TO CONCUR WITH STAFF RECOMMENDATIONS AND DELEGATE AUTHORITY TO THE SECRETARY TO APPROVE FUNDS FOR SPECIFIC SPOT SAFETY AND SPOT MOBILITY IMPROVEMENT PROJECTS

TOWN / COUNTY DIVISION PROJ.	PROJECT DESCRIPTION	ESTIMATED COST
HAYWOOD CO. DIV. 14 SS-6214AD	WBS 51740 SR 1523 (OLD CLYDE ROAD) AND SR 1577 (GREENBERRY STREET)/SR 1568 (DEWEY AVENUE). INITIAL SPOT SAFETY FUNDS ARE NEEDED FOR ALL WAY STOP INSTALLATION. FILE 14-24-215	\$16,000.00
TRANSYLVANIA CO. DIV. 14 SS-6214AE	WBS 51741 SR 1528 (CRAB CREEK ROAD) AT SR 1533 (EVERETT ROAD). INITIAL SPOT SAFETY FUNDS ARE NEEDED FOR ALL WAY STOP INSTALLATION WITH FLASHERS. FILE 14-24-217	\$50,000.00
HENDERSON CO. DIV. 14 SS-6214V	WBS 51285 US 64 (BREVARD ROAD) AT SR 1171 (CUMMINGS ROAD) NEAR ETOWAH. \$79,000 IN SPOT SAFETY FUNDS HAS PREVIOUSLY BEEN APPROVED FOR TRAFFIC SIGNAL INSTALLATION. ADDITIONAL FUNDS ARE NEEDED DUE TO INCREASED CONSTRUCTION COSTS. FILE 14-23-211-1	\$20,000.00

ITEM L SUMMARY 32 PROJECTS \$4,631,355.77

NCDOT March 5 - 6, 2025 Board of Transportation Agenda

Additions to the State Highway System:

County	Petition Number	Length Added (Miles)	Description and/or Subdivision	Date of Report
Division 4 Johnston	53125	0.17 0.12 0.04	Avery Farm Haystack Lane Extend SR 1803, Huntsbridge Drive Silo Street	12/3/24
Johnston	53126	0.10 0.10	Barclay Farm Buckstone Place Woodbark Cove	12/17/24
Johnston	53127	0.10 0.17 0.13	Harvest Creek Weathervane Drive Henhouse Court Seedling Court	1/18/24
Wayne	53128	0.54	Highland Park Highland Park Drive	6/4/24
Division 5 Franklin	53129	0.09	Ridgemont Subdivision Naxos Way	12/4/24
Wake	53130	0.21	Amber Ridge Langport Drive	1/16/25
Wake	53131	0.07	Camberly Gentry Drive	1/16/25
Wake	53132	0.32	Extend SR 2217, Old Milburnie Road (See related petition of abandonment #53139)	2/25/22
Division 6 Cumberland	53133	0.03	Bridlewood Extend SR 3956, Thistle Gold Drive	7/22/24
Division 7 Caswell	53134	0.37	Caswell Pines Oak Tree Lane	9/23/24
Guilford	53135	0.13	Northwoods Extend SR 4785, Northcross Way	5/15/23
Division 8 Chatham	53136	0.03 0.32 0.08	Briar Chapel Catullo Run Deardom Way Balfour Run	1/29/25

NCDOT March 5 - 6, 2025 Board of Transportation Agenda

Additions to the State Highway System:

County	Petition Number	Length Added (Miles)	Description and/or Subdivision	Date of Report
Division 12 Catawba	53137	0.10	The Knolls Wind Bluff Court	12/13/24

NCDOT March 5 - 6, 2025 Board of Transportation Agenda

Abandonments from the State Highway System:

County	Petition Number	Length Abandoned (Miles)	Description and/or Subdivision	Date of Report
Division 5				
Wake	53138	0.03	Portion of SR 1350, Dover Farm Road Retain 0.57 Miles	9/30/24
Wake	53139	0.27	Portion of SR 2217, Old Milburnie Road Retain 8.30 Miles	2/28/25
			(See related petition of addition #53132)	
Division 7				
Guilford	53140	0.59	SR 3176, AT&T Drive Retain 0.00 Miles	12/4/24
Rockingham	53141	0.18	Portion of SR 2339, Friddle Road Retain 0.04 Miles	11/7/24
Division 8 Moore	53142	0.44	SR 1480, Apple Orchard Road Retain 0.00 Miles	9/26/24

Number of roads petitioned for addition – 20 Number of roads petitioned for abandonment - 5

Corrections to the State Highway System:

County	Requested Action
Catawba	Original correction language from January 7-8, 2025 Board minutes:
	Petition 10995 incorrectly abandoned SR 1842 for 0.10 miles. The correct distance of abandonment should have been 0.22 miles, which re-establishes the maintenance length of present-day SR 1842 to 1.58 miles. This correction is retroactive to February 3, 1967.
	Correct language to the following:
	Petition 6957 incorrectly abandoned SR 1842 for 0.10 miles. The correct distance of abandonment should have been 0.22 miles, which re-establishes the maintenance length of present-day SR 1842 to 1.58 miles. This correction is retroactive to December 5, 1963.

NCDOT March Board of Transportation Agenda

Public Transportation Program

Division	Project Number	CAPITAL	Estimated Project	ct Cost
01	26-CT-005	ALBEMARLE REGIONAL HEALTH SERVICES FY26 Capital Program 5339 & 5311	\$1,919,418.00 \$1,535,534.00	
		Capital purchase: G573 (1) (Replacement) Support Vehicle ,G 596 (1) Trip Master CTS Software camera system for all (29)	\$191,941.00	State
		Vehicles, G586 (1) John Brothers CCTV System G589 (1) Propane Fueling Infrastructure, G546 (4) 20" Light Transit Vehicle, (Replacement) (4) Bi-fuel Propane Conversion Kits, G547 (2) 25" Light Transit Vehicle w/wheelchair lift (Replacement), (2) Bi-fuel Propane Conversion Kits, G576 - (4) 22' Light Transit Vehicle w/wheelchair lift (Replacement), (4) Bi-fuel Propane Conversion Kits, G559- (10) Propane Conversion Kits, G591- (11) Vehicle Lettering & Logos	\$191,943.00	
		Application Number: 1000023330		
		CHOANOKE PUBLIC TRANSPORTATION AUTHORITY	\$445,911.00	Total
01	26-CT-023	26-CT-023 FY26 Capital Program 5339 & 5311 Capital purchase: Replace vehicles, (3) -20' Light Transit Vehicle w/wheelchair lift-Replacement; (3) -Vehicle Lettering Logos; Other	\$356,728.00	Federal
			\$44,591.00	State
		Capital: (1) -Office chair; (1)-Desktop printer; (2)-Vehicle batteries; (1)-Transmissions; (1)-Engines; (1)-Compressor assembly; (1)-Converter Assembly; (1)-Alternators; (1)-Fuel send-up pump; (1)-Brake booster assembly; (1)-Laptop-New; (3)- Personal Computer Systems- Replacement; (11) iPads; Facility Improvements: Front entrance and side window upgrade-Replacements. Application Number: 1000022703	\$44,592.00	Local
		HYDE COUNTY NON-PROFIT PRIVATE TRANSPORTATION	\$131,200.00	Total
01	26-CT-025	CORP FY26 Capital Program 5339 & 5311	\$104,960.00	Federal
		Capital Purchase: Replace vehicles, (1) 22' Light Transit Vehicle	\$13,120.00	State
		w/wheelchair-Replacement, (1) Vehicle Lettering and Logos. Application Number: 1000023342	\$13,120.00	Local
	00.07.000	MARTIN COUNTY	\$390,000.00	Total
01	26-CT-028	-028 FY26 Capital Program 5339 & 5311 Capital purchase: Replace vehicles, (3) -22' Light Transit Vehicle	\$312,000.00	Federal
		w/wheelchair lift-Replacement.	\$39,000.00	State
		Application Number: 1000023120	\$39,000.00	Local

Page 2 of 19

			Page	2 of 19
01	26-39-066	WASHINGTON COUNTY FY26 Capital Program 5339 & 5311	\$227,000.00	Total
UI	20-39-000	Capital purchase: Replace vehicles, (1) -Raised Roof Van-	\$181,600.00	Federal
		Replacement; (1) -22' Light Transit Vehicle w/wheelchair lift-	\$22,700.00	State
		Replacement; (2) -Vehicle Lettering Logos. Application Number: 1000022721	\$22,700.00	Local
		GATES COUNTY CLERK OF SUPERIOR COURT	\$155,470.00	Total
01	26-CT-067	FY26 Capital Program 5339 & 5311	\$124,376.00	
		Capital Purchase: Replace vehicles, (1)-22' Light Transit Vehicle w/wheelchair-Replacement; Other Capital, (1)-Trip master	\$15,547.00	
		Scheduling Software. Application Number: 1000023141	\$15,547.00	
		LENGIS COUNTY		
02		LENOIR COUNTY FY26 Capital Program 5339 & 5311	\$521,600.00	Total
02	26-CT-034	Capital purchase: Replace vehicles, (4) -22' Light Transit Vehicle	\$417,280.00	Federal
		w/wheelchair lift-Replacement; (4) -Vehicle Lettering Logos.	\$52,160.00	State
		Application Number: 1000022693	\$52,160.00	Local
	00.07.047	BEAUFORT COUNTY DEVELOPMENTAL CENTER INC FY26 Capital Program 5339 & 5311	\$111,520.00	Total
02	26-CT-017 FY26 Capital Program 5339 & 5311 Capital purchase: Replace vehicles, (1) -Raised Roof V		\$89,216.00	Federal
		Capital purchase: Replace vehicles, (1) -Raised Roof Van w/ wheelchair lift-Replacement; (1) -Vehicle Lettering Logos; Other	\$11,152.00	State
		Capital (4) -Digital Display signs for inside vehicles. Application Number: 1000023231	\$11,152.00	Local
		CRAVEN COUNTY DBA CARTS	\$265,310.00	Total
02	26-CT-029	FY26 Capital Program 5339 & 5311	\$212,248.00	
		Capital Purchase: Replace vehicles, (1)-20' Light Transit Vehicle w/ wheelchair lift-Replacement; (1)-Raised Roof Van w/	\$26,531.00	State
		wheelchair lift-Replacement; (2)-Vehicle Lettering Logos; Other Capital, (30) Tablets-Replacements (4) Vehicle Security Cameras- Replacements; (3) Personal Computers-Replacements. Application Number: 1000022697	\$26,532.00	Local
		CARTERET COUNTY FINANCE OFFICER	\$293,200.00	Total
02	26-CT-054	FY26 Capital Program 5339 & 5311 Capital purchase: Replace vehicles, (1) -22' Light Transit Vehicle	\$234,560.00	Federal
		w/wheelchair lift-Replacement; (1) -25' Light Transit Vehicle w/	\$29,320.00	State
		wheelchair lift-Replacement; (2) -Vehicle Lettering Logos; Other Capital (2) -Propane conversion kits. Application Number: 1000022713	\$29,320.00	Local
22	GREENE COUNTY		\$221,300.00	Total
02	26-CT-059	FY26 Capital Program 5339 & 5311 Capital purchase: Replace vehicles, (2) -Raised Roof Van w/	\$177,040.00	Federal
		wheelchair lift-Replacement; (2) -Vehicle Lettering Logos.	\$22,130.00	State
		Application Number: 1000022707	\$22,130.00	Local

Page 3 of 19

	I		raye	3 of 19
03	26-CT-015	SAMPSON COUNTY DBA SAMPSON AREA TRANSPORTATION	\$407,250.00 \$325,800.00	
		FY26 Capital Program 5339 & 5311	\$40,725.00	
		Capital purchase: Replace vehicles, (3) -20' Light Transit Vehicles w/wheelchair lift-Replacements; (3) -Vehicle Lettering Logos; Other Capital, (3) -Propane conversion kits. Application Number: 1000022698	\$40,725.00	
	26-CT-012	DUPLIN COUNTY TRANSPORTATION DEPARTMENT	\$420.000.00	Tatal
03		FY26 Capital Program 5339 & 5311 Capital purchase: Replace vehicle, (1) -22' Light Transit Vehicle	\$130,600.00	
		w/wheelchair lift-Replacement; (1) -Vehicle Lettering Logo.	\$104,480.00	
		Application Number: 1000023474	\$13,060.00	
			\$13,060.00	Local
		ONSLOW UNITED TRANSIT SYSTEM INC	#400.007.00	Tatel
03	03 26-CT-055 FY26 Capital Program 5339 & 53 Capital purchase: Replace vehic	FY26 Capital Program 5339 & 5311	\$433,687.00	
		Capital purchase: Replace vehicles, (3) -Raised Roof Vans w/	\$346,949.00	
		wheelchair lift propane bi-fuel conversion kits- Replacement; (3) - Vehicle Lettering Logos; Other Capital, (6) - Propane bi-fuel conversion kit for E350/E450; (5)- Propane bi-fuel conversion kit for Ford Transit (RRV); (3) Personal Computer Systems-Replacement. Application Number: 1000022709	\$43,368.00	
			\$43,370.00	Local
		SCOTLAND COUNTY	\$92,000.00	Total
03	26-CT-071	FY26 Capital Program 5339 & 5311	\$73,600.00	
		Capital Purchase: Replace vehicle, (1) Minivan/Crossover w/	\$9,200.00	
		wheelchair lift, (1)-Vehicle Lettering Logo; Other Capital, (1) - Vehicle surveillance camera system. Application Number: 1000023363	\$9,200.00	
		BRUNSWICK TRANSIT SYSTEM INC	40.40.700.00	
03	26-39-085	FY26 Capital Program 5339 & 5311	\$316,500.00	
		Capital purchase: (1)-Raised Roof Van-Replacement, (2)-	\$253,200.00	
		Raised Roof Van W/Lift-Replacement (3) Vehicle Lettering and	\$31,650.00	
		Logos. Application Number: 1000023467	\$31,650.00	Local
		CITY OF WILSON	#36 400 00	Total
04	26-CT-001	FY26 Capital Program 5339 & 5311	\$36,100.00	
		Facility Improvements – HVAC Units and installation-	\$28,880.00	
		Replacement. Application Number: 1000023397	\$3,610.00 \$3,610.00	

Page 4 of 19

			raye	4 of 19
		COMMUNITY AND SENIOR SERVICES OF JOHNSTON	\$549,825.00	Total
04	26-CT-039	COUNTY	\$439,860.00	
		FY26 Capital Program 5339 & 5311 Capital purchase: Replace vehicles, (1) -22' Light Transit Vehicle	\$54,982.00	State
		w/wheelchair lift-Replacement; (2) -25' Light Transit Vehicle w/ wheelchair lift-Replacement; (1) -Raised Roof Van w/ wheelchair lift-Replacement; (4) -Vehicle Lettering Logos; Other Capital (1) - Oil change reminder printer; (5)-Sticker rolls for oil change reminder printer; (2) -9000 lb. rolling bridge jack; (1)-18,000 lb. capacity lift; (1)-Rechargeable tire and wheel lifter. Application Number: 1000023214	\$54,983.00	Local
04	26-CT-043	CITY OF ROCKY MOUNT TAX COLLECTOR FY26 Capital Program 5339 & 5311	\$414,000.00 \$331,200.00	
	Capital purchase: Replace vehicles, (2)- Raised Roof Van - Side Entry-Replacement; (2) - Raised Roof Van w/wheelchair lift-	\$41,400.00		
		Replacement; (4) - Vehicle Lettering Logo. Application Number: 1000022716	\$41,400.00	
		COLDSBORO WAYNE TRANSPORTATION ALITHORITY		
04	GOLDSBORO WAYNE TRANSPORTATION AUTHORITY FY26 Capital Program 5339 & 5311 Capital Program 5339 & 5311	\$920,500.00		
		FY26 Capital Program 5339 & 5311 Capital purchase: Replace vehicles, (7) -22' Light Transit Vehicle w/wheelchair lift-Replacement; (7) -Vehicle Lettering Logos.	\$736,400.00	
			\$92,050.00	
		Application Number: 1000023325	\$92,050.00	Local
		WILSON COUNTY	\$110,950.00	Total
04	26-CT-400	FY26 Capital Program 5339 & 5311	\$88,760.00	
		Capital purchase: Replace vehicles, (1) - Raised Roof Van w/ wheelchair lift-Replacement; (1) -Vehicle Lettering Logo.	\$11,095.00	
		Application Number: 1000022862	\$11,095.00	
		WAKE COUNTY FINANCE OFFICE	\$580,000.00	Total
05	26-CT-400	FY26 Capital Program 5339 & 5311		0 Federal
	20 01 700	Capital purchase: Replace vehicles, (5) -Raised Roof Van w/ wheelchair lift-Replacement; (5) -Vehicle Lettering Logos; Other	\$522,000.0	
		Capital (5) -Vehicle security 4-camera systems.	\$58,000.00	
		Application Number: 1000022699	φου,σου.σο	2000.
		KERR AREA TRANSPORTATION AUTHORITY	\$1,250,000.00	Total
05	26-39-030	FY26 Capital Program 5339 & 5311	\$1,000,000.00	
		Capital purchase: Replace vehicles, (10) -20' Light Transit Vehicle w/wheelchair lift-Replacement.	\$1,000,000.00	
		Application Number: 1000022688	\$125,000.00	
			ψ123,000.00	Local

Page 5 of 19

			Page	5 of 19
05	26-CT-083	PERSON COUNTY FY26 Capital Program 5339 & 5311	\$353,000.00	Total
		Capital purchase: Replace vehicles, (2) -Raised Roof Van w/	\$282,400.00	
		wheelchair lift-Replacement; (1)- 22' Light Transit Vehicle w/	\$35,300.00	
		wheelchair lift-Replacement; (3) -Vehicle Lettering Logo. Application Number: 1000022728	\$35,300.00	Local
		ROBESON COUNTY	\$405,249.00	Total
06	25-CT-074	FY26 Capital Program 5339 & 5311	\$324,199.00	
		Capital purchase: Replace vehicles, (1) -20' Light Transit Vehicle w/wheelchair lift-Replacement; (2) -22' Light Transit Vehicle w/w	\$40,524.00	State
		wheelchair lift-Replacement; (3) -Vehicle Lettering Logos; Other Capital (5) -Mobile Radios-Replacements; (1)-FCC Radio License Renewal. Application Number: 1000022869	\$40,526.00	Local
		BLADEN COUNTY FINANCE OFFICE	\$190,443.00	Total
06	Capital purchase: Replace vehicle, (1) -22' Light Transit Vehicle w/wheelchair lift-Replacement; (1) -Vehicle Lettering Logos; Other		\$152,354.00	
		\$19,044.00		
		Capital (1) -Copier w/ 5 yr. maintenance plan; (1) Radio Base Station-Replacement; (8) -Mobile Radio Units-New; (2)-Hand-held Radio Units-New; (2)-Personal Computer Systems-Replacements; (2)- Personal Computer Systems -New; (6)-Personal Computer Systems- Replacement Application Number: 1000023551	\$19,045.00	
		COLUMBUS COUNTY DBA COLUMBUS COUNTY	\$250,980.00	Total
06	26-CT-076	TRANSPORTATION FY26 Capital Program 5339 & 5311	\$200,784.00	Federal
		Capital Purchase: Replace vehicles, (2)-20' Light Vehicle Transit	\$25,098.00	State
		Vehicle W/ Wheelchair-Replacements, (2)-Vehicle Lettering and Logos. Application Number: 1000022678	\$25,098.00	Local
		HARNETT COUNTY	\$288,158.00	Total
06	26-CT-040	FY26 Capital Program 5339 & 5311 Capitala Purahasa: Paplasa Vahialas (3) Paisad Roof Vana sida	\$230,526.00	Federal
		Capitals Purchase: Replace Vehicles, (3) Raised Roof Vans side entry, Facility Improvements, (1) Building Security Surveillance	\$28,815.00	State
		Camera System. Application Number: 1000023106	\$28,817.00	Local
		ALAMANCE COUNTY TRANSPORTATION AUTHORITY	\$769,529.00	Total
07	26-CT-041	FY26 Capital Program 5339 & 5311	\$615,623.00	
		Capital Purchase: Replace vehicles, (5) 20' Light Transit Vehicle	\$76,952.00	
		w/wheelchair lift - Replacement; (1) Minivan/Crossover - Replacement; (5) Propane Conversion Kits; Other Capital: (6) Vehicle Lettering Logos; (8) Personal Computer Systems - Replacement, (4) Expansion; (7) Printers; (1) Network Server Application Number: 1000023187	\$76,954.00	

Page 6 of 19

			raye	6 of 19
07	26-CT-058	AGING DISABILITY & TRANSIT SERVICES OF ROCKINGHAM FY26 Capital Program 5339 & 5311	\$220,000.00	Total
07	20-01-000	Capital Purchase: (2) Raised Roof Vans w/lift - Replacement	\$176,000.00	Federal
		Application Number: 1000022700	\$22,000.00	State
			\$22,000.00	Local
		CASWELL COUNTY	\$494,297.00	Total
07	26-CT-088	FY26 Capital Program 5339 & 5311	\$395,437.00	
		Capital Purchase: Replace vehicles, (2) 20' Light Transit Vehicle	\$49,429.00	
		w/wheelchair lift - Replacement; (1) 20' Light Transit Vehicle- Replacement; (1) Raised Roof Van w/lift - Replacement; Other	\$49,429.00	
		Capital: (4) Vehicle Lettering Logos; (2) Desk, (2) Drawer File, (2) Round Tables, (1) Bookcase, (1) Lounge Sofa, (10) Conference/ Training Room Chairs; (11) Mobile Data Devices (Tablets) - Expansion; (3) Personal Computer Systems - Replacement Application Number: 1000023184	943,43 1.00	Local
		CHATHAM TRANSIT NETWORK	\$206 200 00	Total
08	26-CT-050	FY26 Capital Program 5339 & 5311	\$386,200.00 \$308,960.00	
		Capital purchase: Replace vehicles, (1) -20' Light Transit Vehicle	\$38,620.00	
		w/wheelchair lift-Replacement; (2) -22' Light Transit Vehicle w/ wheelchair lift-Replacement; (3) -Vehicle Lettering Logos.	\$38,620.00	
		Application Number: 1000023443	\$30,020.00	Local
		COUNTY OF LEE	\$400.045.00	Tatal
08	08 26-CT-061 FY26 Capital Program 5339 & 5311 Capital purchase: Replace vehicles, (3) -20' Light Transit Vehicle		\$498,645.00	
		\$398,916.00		
		Capital purchase: Replace vehicles, (3) -20' Light Transit Vehicle w/wheelchair lift-Replacements; (3)-Vehicle Lettering Logos; Other Capital: (1) -Scheduling Software; (20)-Tablets-	\$49,864.00	
		Replacements; (4) Personal Computer Systems- Replacements. Application Number: 1000023144	\$49,865.00	Local
		MOORE COUNTY	\$1,149,110.00	Total
80	26-CT-062	FY26 Capital Program 5339 & 5311	\$919,288.00	
		Capital purchase: Replace vehicles, (3) -20' Light Transit Vehicle w/wheelchair lift-Replacement; (7) -Raised Roof Van w/wheelchair	\$114,911.00	
		lift-Replacement; (10) -Vehicle Lettering Logos. Application Number: 1000022882	\$114,911.00	
		RICHMOND INTERAGENCY TRANSPORTATION, INC.	\$29,084.00	Total
80	26-CT-075	FY26 Capital Program 5339 & 5311	\$23,267.00	
		Capital purchase: (14) -Vehicle Lettering Logos; Other Capital: (2)-Laptops-New; (6)-Desktop Computer Systems- Replacement.	\$2,908.00	
		Application Number: 1000023487	\$2,909.00	
		1, 25	Ψ2,000.00	
		HOKE COUNTY	\$356,899.00	Total
80	26-CT-078	FY26 Capital Program 5339 & 5311	\$285,519.00	
		Capital Purchase: Replace vehicles, (1) 25' Light Transit Vehicle	\$35,689.00	
		W/Wheelchair lift and Bike Rack-Replacement, (2) Raised Roof Vans w/ wheelchair lift-Replacement, (3)-Vehicle Lettering and Logos. Application Number: 1000023426	\$35,691.00	

Page 7 of 19

			Page	7 of 19
08	26-39-073	RANDOLPH SENIOR ADULTS ASSOCIATION INC FY26 Capital Program 5339 & 5311	\$507,800.00	Total
	20-39-073	Capital Purchase: Replace vehicles, (3) 20' Light Transit Vehicle	\$406,240.00	
		w/wheelchair lift - Replacement; (1) 22' Light Transit Vehicle w/	\$50,780.00	State
		wheelchair lift - Replacement; Other Capital: (4) Vehicle Lettering Logos Application Number: 1000022781	\$50,780.00	Local
		ROWAN COUNTY FINANCE DEPARTMENT	\$332,100.00	Total
09	26-CT-037	FY26 Capital Program 5339 & 5311	\$265,680.00	Federal
		Capital Purchase: Replace vehicles, (3) Raised Roof Vans w/lift - Replacement; Other Capital: (3) Vehicle Lettering Logos	\$33,210.00	State
		Application Number: 1000022730	\$33,210.00	Local
		DAVIDSON COUNTY	¢270,000,00	Total
09	26-CT-026	FY26 Capital Program 5339 & 5311	\$270,000.00	
		Capital Purchase: Replace vehicles, (2) 25' Light Transit Vehicle	\$216,000.00	
		w/wheelchair lift - Replacement; (2) Bike Racks Application Number: 1000023267	\$27,000.00	
		Application Number: 1000023267	\$27,000.00	Local
		\$705,800.00	Total	
10		FY26 Capital Program 5339 & 5311 Capital Purchase: Replace vehicles, (1) 20' Light Transit Vehicle w/wheelchair lift - Replacement; (1) Minivan/Crossover -	\$564,640.00	Federal
			\$70,580.00	State
		Replacement; (2) 20' Light Transit Vehicle - Replacement; (2) 25' Light Transit Vehicle w/wheelchair lift - Replacement; Other Capital: (10) Vehicle Lettering Logos Application Number: 1000022736	\$70,580.00	Local
		STANLY COUNTY	\$423,034.00	Total
10	26-CT-038	FY26 Capital Program 5339 & 5311	\$338,427.00	
		Capital Purchase: Replace vehicles, (2) 20' Light Transit Vehicle	\$42,303.00	
		w/wheelchair lift - Replacement; Other Capital: (2) Vehicle Lettering Logos; (20) Mobile Radio Unit; (5) Hand-held Radio Unit; Advanced Technology: Vehicle Security/Surveillance Equipment, (18) DVR Recording System; (54) HD 1080P Camera Application Number: 1000023802	\$42,304.00	
		UNION COUNTY FINANCE DEPARTMENT	\$688,205.00	Total
10	26-CT-089	FY26 Capital Program 5339 & 5311	\$550,564.00	
		Capital Purchase: Replace vehicles, (5) 20' Light Transit Vehicle	\$68,820.00	
		w/wheelchair lift - Replacement; Other Capital - (5) Vehicle Lettering Logos; (5) Propane Conversion kits	\$68,821.00	
		Application Number: 1000022696	φ00,0∠1.00	Local
		CABARRUS COUNTY	\$250,000.00	Total
10	26-CT-042	FY26 Capital Program 5339 & 5311	\$200,000.00	
		Capital Purchase: Replace vehicles, (2) 20' Light Transit Vehicle w/wheelchair lift - Replacement	\$25,000.00	
		Application Number: 1000022951	\$25,000.00	

Page 8 of 19

			гаус	e 8 of 19
11	26-CT-086	ALLEGHANY COUNTY FY26 Capital Program 5339 & 5311 Capital purchase: Replace vehicles, G545 (1) -Raised Roof Van (Replacement); Other Vehicle Expenses, G591 (1)- Vehicle Lettering Logos; Baseline Technology, G521 (1) Personal Computer System (PC) (Expansion) Application Number: 1000023447	\$97,036.00 \$77,628.00 \$9,703.00 \$9,705.00	Federal State
11	26-CT-006	WILKES TRANSPORTATION AUTHORITY FY26 Capital Program 5339 & 5311 Capital purchase: Replace vehicles, G548- (7) Raised Roof Van w/lift (Replacement); Other Vehicle Expenses, G591 (7) Vehicle lettering Logos Application Number: 1000024029	\$786,499.00 \$629,199.00 \$78,649.00 \$78,651.00	Federal State
11	26-CT-014	ASHE COUNTY TRANSPORTATION AUTHORITY INC FY26 Capital Program 5339 & 5311 Capital purchase: Replace vehicles, G545 (1) -Raised Roof Van (Replacement), G548 (2)- Raised Roof Van w/lift (Replacement); Other Vehicle Expenses, G552- Shop Equipment, (2) Tire Rack, (2) 3 Ton Floor Jack, (1) PLATINUM S10 PRO - Professional Vehicle Diagnostic Scanner Tool; Baseline Technology, G521 (3) Personal Computer System (PC) (Replacement) Application Number: 1000022853	\$327,779.00 \$262,223.00 \$32,777.00 \$32,779.00	Federal State
11	26-CT-016	AVERY COUNTY TRANSPORTATION AUTHORITY FY26 Capital Program 5339 & 5311 Capital purchase: Replace vehicles, G571 (2) Minivan / Crossover (Replacement)- (1) Option: Accessible Minivan compliant with ADA; Other Vehicle Expenses, G511- Office Furniture (2) Office Desk Chair, G513 Audio-Visual Equipment (1) Camera for Advertising and Marketing and Training photos, G559 Other Equipment (2) Vehicle Rustproof and undercoating, G591 (2) Vehicle Lettering Logos; Advanced Technology, G524 Scheduling Software for Advance Technology- (3) Computer Monitors for extending program views and maneuverability, G596 Vehicle Security / Surveillance Equipment - (1) 3- and 4-unit camera System for 12 vehicles with live stream and usage fees for 1 year. Application Number: 1000022753	\$175,160.00 \$140,128.00 \$17,516.00 \$17,516.00	Federal State
11	26-CT-031	YADKIN VALLEY ECONOMIC DEVELOPMENT DISTRICT INC FY26 Capital Program 5339 & 5311 Capital Purchase: Replace vehicles, (10) Raised Roof Vans w/lift - Replacement; Other Capital: (10) Vehicle Lettering Logos; G526 (10) Mobile Data Devices (Tablets) - Replacement Application Number: 1000022712	\$1,110,290.00 \$888,232.00 \$111,029.00 \$111,029.00	Federal State

Page 9 of 19

Γ	I		ı ago	9 of 19
40	0.4.07.6.1-	TRANSPORTATION ADMINISTRATION OF CLEVELAND	\$645,173.00	Total
12	24-CT-045	COUNTY FY26 Capital Program 5339 & 5311	\$516,138.00	Federal
		Capital Purchase: Replace vehicles, (1) 20' Light Transit Vehicle	\$64,517.00	State
		w/wheelchair lift - Replacement; (3) Raised Roof Van w/lift – Replacement; Other Capital: (4) Vehicle Lettering Logos; (4) Radio Base Station - (2) New, (2) Replacement; (26) Mobile Radio Unit - Replacement, (2) Hand-held Radio Unit - Replacement; Other Facility Improvement: (1) HVAC/IPC Carrier, Paint Office Building Interior, Carpet through entire building Application Number: 1000023145	\$64,518.00	Local
40	00.07.004	IREDELL COUNTY	\$1,303,282.00	Total
12	26-CT-024	FY26 Capital Program 5339 & 5311 Capital Purchase: Replace vehicles (3) 22' Light Transit Vehicle	\$1,042,625.00	Federal
		w/wheelchair lift - Replacement, (3) Bi-fuel Propane Conversion	\$130,328.00	State
		Capital Purchase: Replace vehicles, (3) 22' Light Transit Vehicle w/wheelchair lift - Replacement, (3) Bi-fuel Propane Conversion kits (3) Bike Racks; (5) 25' Light Transit Vehicle w/ wheelchair lift - Replacement, (5) Bi-fuel Propane Conversion kits (5) Bike Racks; Other Capital: Vehicle Spare Parts - (1) Catalytic Converter LTV, (1) Rear A/C System for LTV, (1) Ford V10 Motor, (1) Ford E450 transmission, (1) Ford E450 Rear end, (1) Ford Transit Motor, (1) Ford Transit A/C System, (1) Catalytic Converter for Transit, (1) Ford Transit Transmission, (1) Ford Transit Rear End; (8) Propane Conversion kits; G591 - (8) Vehicle Lettering Logos; Advanced Technology: (35) Mobile Data Devices (Tablets) Replacement; (1) Personal Computer System Replacement Application Number: 1000023157	\$130,329.00	Local
40	00.07.007	LINCOLN COUNTY FINANCE OFFICER	\$636,394.00	Total
12	26-CT-087	FY26 Capital Program 5339 & 5311 Capital Purchase: Replace vehicles, (5) 20' Light Transit Vehicle	\$509,115.00	Federal
		w/wheelchair lift - Replacement; Other Capital: (5) Vehicle	\$63,639.00	State
		Lettering Logos; Facility Improvements - (1) Park Bench Application Number: 1000022755	\$63,640.00	Local
		GASTON COUNTY	\$495,700.00	Total
12	26-CT-008	FY26 Capital Program 5339 & 5311	\$396,560.00	
		Capital Purchase: Replace vehicles, (2) 20' Light Transit Vehicle w/wheelchair lift - Replacement; (1) 25' Light Transit Vehicle w/	\$49,570.00	
		wheelchair lift - Replacement; (1) Raised Roof Van w/lift - Replacement; Other Capital: (4) Vehicle Lettering Logos Application Number: 1000022704	\$49,570.00	
		RUTHERFORD COUNTY	\$664,675.00	Total
13		FY26 Capital Program 5339 & 5311	\$531,740.00	
	00.07.000	Capital purchase: Replace vehicles, G-545 (1) -Raised Roof Van-	\$66,467.00	
	26-CT-068	Replacement; G-548 (5) -Raised Roof Van w/lift- Replacement; G-591 (6) -Vehicle Lettering Logos; Facility Improvements - G-539		
		(1) Signage Application Number: 1000022691	\$66,468.00	LUCAI
		MADISON COUNTY TRANSPORTATION AUTHORITY	\$664,500.00	Total
13		FY26 Capital Program 5339 & 5311	\$531,600.00	
	26-CT-018	Capital purchase: Replace vehicles, G548 (6) Raised Roof Van	\$66,450.00	
	_3 3. 3.3	w/lift (Replacement); Other Vehicle Expenses, G591 (6) Vehicle Lettering Logos Application Number: 1000022794	\$66,450.00	

Page 10 of 19

			. age	10 01 19
13		MITCHELL COUNTY MITCHELL COUNTY TRANSPORTATION FY26 Capital Program 5339 & 5311	\$383,000.00 \$306,400.00	
		Capital purchase: Replace vehicles, G548 (1) -Raised Roof Van	\$38,300.00	
		w/lift (Replacement), G571 (2)- Minivan / Crossover (Replacement), G-576 (1) 22' Light Transit Vehicle w/wheelchair	\$38,300.00	
	26-CT-010	lift (Replacement) w/ (1) Brake Retarder; Other Vehicle Expenses, G591 (4) Vehicle Lettering Logos; Baseline Technology, G514 (1) Micro Portable Projector/Laptop (Replacement), G521 (1) Personal Computer System (PC) -Replacement; Facility Budget, G583 (1) Bus Shelter, (2) Benches Application Number: 1000023149	\$3 6 ,300.00	Local
		BUNCOMBE COUNTY PLANNING AND DEVELOPMENT	\$637,617.00	Total
13	26-CT-002	FY26 Capital Program 5339 & 5311 Capital purchase: Replace vehicles, G548 (2) -Raised Roof Van	\$510,093.00	Federal
		w/lift (Replacement) w/ (2) Bi-fuel Propane Conversion Kits, G576	\$63,761.00	State
		(1) 22' Light Transit Vehicle w/wheelchair lift (Replacement) w/ Bifuel Propane Conversion Kits; Other Vehicle Expenses, G559 (3) Propane conversion kits; Advanced Technology, G524 (1) Scheduling and Reservations Software, G526 (43) Mobile Data Devices (Tablets) - Replacement Application Number: 1000022701	\$63,763.00	Local
		APPALCART	\$168,765.00	Total
13	26-CT-007	FY26 Capital Program 5339 & 5311	\$135,012.00	Federal
		Capital purchase: Replace vehicles, G546 (1)- 20' Light Transit Vehicle w/wheelchair lift (Replacement); Other Vehicle Expenses,	\$16,876.00	State
		G551 Vehicle Spare Parts, (2) Bus Alternator, (5) Bus Regulator, (5) Bus Draglink, (1) Bus Transmission, (1) Bus Radiator, G552 Shop Equipment, (1) Tire Balancer and Changer Application Number: 1000022714	\$16,877.00	Local
		YANCEY COUNTY TRANSPORTATION AUTHORITY		
13	26-CT-009	FY26 Capital Program 5339 & 5311	\$104,866.00	
		Capital purchase: Replace vehicles, G545 (1) -Raised Roof Van	\$83,892.00	
		(Replacement); Other Vehicle Expenses, G559- Other Equipment (1) Trans fer radio from old to new van, (1) Propane Bi-fuel Conversion Kit, (1) Vehicle Lettering <(>&<)> Logos Application Number: 1000023128	\$10,486.00 \$10,488.00	
		WESTERN CAROLINA COMMUNITY ACTION INC DBA	¢3E0 000 00	Total
14		WNCSOURC	\$350,000.00 \$280,000.00	
	05 45 666	FY26 Capital Program 5339 & 5311	\$35,000.00	
	25-AD-022	Capital purchase: Replace vehicles, G-548 (2) -Raised Roof Van w/lift- (Replacement, G-576 (1) 22' Light Transit Vehicle w/	\$35,000.00	
		wheelchair lift- Replacement, Application Number: 1000023418	φου,σσσ.σσ	

Page 11 of 19

			Page	11 of 19
		LACKCON COUNTY DRA LACKCON COUNTY TRANSIT		
14	26-CT-060	JACKSON COUNTY DBA JACKSON COUNTY TRANSIT FY26 Capital Program 5339 & 5311	\$241,200.00	Total
14	20-01-000	Capital purchase: Replace vehicles, G548 (2) Raised Roof Van	\$192,960.00	Federal
		w/lift (Replacement); Other Vehicle Expenses, G553 (1) Repeater	\$24,120.00	State
		Station- (Replacement), Other Equipment, G559 (2) Propane Conversion- Low Emission, G591 (2) Vehicle Lettering <(>&<)> Logos Application Number: 1000022710	\$24,120.00	Local
	00.07.040	CHEROKEE COUNTY DBA CHEROKEE CO SENOIR SERVICE	\$301,200.00	Total
14	26-CT-019	FY26 Capital Program 5339 & 5311	\$240,960.00	Federal
		Capital purchase: Replace vehicles, G545- (2) Raised Roof Van (Replacement), G548 (1) Raised Roof Van w/lift (Replacement);	\$30,120.00	State
		Other Vehicle Expenses, G591- (3) Vehicle Lettering Logos Application Number: 1000022868	\$30,120.00	Local
		CLAY COUNTY		
14	26-CT-020	FY26 Capital Program 5339 & 5311	\$310,000.00	
17	20 01 020	Capital purchase: Replace vehicles, G-546 (1) -20' Light Transit		
		Vehicle w/wheelchair lift-Replacement; G-548 (1) -Raised Roof		
		Van w /lift-Replacement, G-571 (1) -Minivan / Crossover- Replacement, (1) Option: Accessible Minivan compliant with ADA Application Number: 1000022727	\$31,000.00	Local
		MACON COUNTY	\$74.139.00	Total
14	26-CT-027	FY26 Capital Program 5339 & 5311		
		Capital purchase: Advance Technology, G596 (15) Vehicle Security/ Surveillance Equipment- 4 camera system for 15		
		vehicles; Baseline Technology, G521 (1) Personal Computer System (PC) (Replacement), (1) Personal Computer System (PC) (Expansion). Application Number: 1000022940		
		POLK COUNTY TRANSPORTATION AUTHORITY	\$310,000.00 \$248,000.00 \$31,000.00 \$31,000.00 \$31,000.00 \$31,000.00 \$31,000.00 \$59,311.00 \$7,413.00 \$7,415.00 \$7,415.00 \$209,200.00 \$167,360.00 \$	Total
14	26-AD-033	FY26 Capital Program 5339 & 5311		
		Capital purchase: Replace vehicles, G545 (1) Raised Roof Van	\$20,920.00	
		(Replacement), G548 (1) Raised Roof Van w/lift (Replacement); Other Vehicle Expenses, G591 (2) Vehicle Lettering <(>&<)>	\$20,920.00	
	Logos; Advanced Technology, G526 (1) Mobile Data Devices (Tablets) - Replacement Application Number: 1000022735	Ψ20,920.00	Local	

Page 12 of 19

			Page '	12 of 19
14	26-CT-057	TRANSYLVANIA COUNTY TRANSPORTATION FY26 Capital Program 5339 & 5311 Capital purchase: Replace vehicles, G546- (2) 20' Light Transit Vehicle w/wheelchair lift-(Replacement); G548- (1) Raised Roof Van w/lift (Replacement); (3) -Vehicle Lettering Logos; Other Capital: G555- (3) Mobile Radio Units (Replacement), G556- Telephone Equipment, (3) Mobile phones for drivers, G559- Other Equipment, (1) Bike Rack; Advanced Technology: G526- (3) Mobile Data Devices (Tablets) - Replacement, G596- (3) Vehicle Security / Surveillance Equipment - Replacement Application Number: 1000023725	\$384,905.00 \$307,924.00 \$38,490.00 \$38,491.00	Federal State
14	26-CT-079	GRAHAM COUNTY FINANCE OFFICER FY26 Capital Program 5339 & 5311 Capital purchase: Replace vehicles, (1) Minivan/Crossover- Replacement Application Number: 1000022880	\$56,347.00 \$45,077.00 \$5,634.00 \$5,636.00	Federal State
14	26-AD-080	WESTERN PIEDMONT REGIONAL TRANSIT AUTHORITY FY26 Capital Program 5339 & 5311 Capital purchase: Replace vehicles, G-547 (1) -25' Light Transit Vehicle w/wheelchair lift (Replacement), G-548 (1) -Raised Roof Van w/lift- Replacement; Other Vehicle Request, G-591 (2) - Vehicle Lettering Logos; Advanced Technology, G596- (2) Seon Security System Application Number: 1000023207	\$258,600.00 \$206,880.00 \$25,860.00 \$25,860.00	Federal State

Page 13 of 19

Division	Project Number	INTERN/APPRENTICE	Estimated Project	13 of 19 at Cost
Dividion	1 Tojout Humbon	THE CONTROL OF THE CO	Lotimatou i rojot	
07	26-DG-117	TOWN OF CHAPEL HILL FY26 Internship/Apprenticeship	\$21,102.00	
		State funds to provide intern/apprentice opportunities in transit.	\$0.00	Federal
		Application Number: 1000024286	\$18,991.00	State
		\$2,111.00	Local	
10	26-DG-102	CITY OF CHARLOTTE	\$55,978.00	Total
		FY26 Internship/Apprenticeship	' '	Federal
		State funds to provide intern/apprentice opportunities in transit. Application Number: 1000024181	\$50,380.00	State
			\$5,598.00	Local
10	26-DG-102	CITY OF CHARLOTTE	\$57,178.00	Total
		FY26 Internship/Apprenticeship State funds to provide intern/apprentice opportunities in transit.	\$0.00	Federal
		Application Number: 1000024182	\$51,460.00	State
			\$5,718.00	Local
14	26-DG-007	APPALCART	\$57,178.00	Total
		FY26 Internship/Apprenticeship State funds to provide intern/apprentice opportunities in transit for AppalCart/Henderson County.	\$0.00	Federal
			\$51,460.00	State
		Application Number: 1000024332	\$5,718.00	Local

Division	Project Number	ADV TECH	Estimated Project	ct Cost
05	26-AT-118	RESEARCH TRIANGLE REGIONAL PUBLIC TRANSPORTATION A FY26 Advanced Technology Urban Advanced Technology implementation of software for the Statewide ride matching database called Share the Ride NC for Go Triangle Transit System. Application Number: 1000023520	\$68,500.00 \$0.00 \$61,650.00 \$6,850.00	Federal State
07	26-AT-107	CITY OF BURLINGTON FY26 Advanced Technology Urban Advanced Technology implementation of a Link Transit Enhanced Paratransit and Micro transit Scheduling software and App for Burlington Link Transit. Application Number: 1000023561	\$100,000.00 \$0.00 \$90,000.00 \$10,000.00	Federal State
07	26-AT-117	TOWN OF CHAPEL HILL FY26 Advanced Technology Urban Advanced Technology implementation of an AVL upgrade and to install Bike Rack Availability Sensors for Chapel Hill Transit System. Application Number: 1000023215	\$250,000.00 \$0.00 \$225,000.00 \$25,000.00	Federal State

Page 14 of 19

Division	Project Number	NON-RURAL STI	Estimated Project	ct Cost
13	26-CT-010	MITCHELL COUNTY MITCHELL COUNTY TRANSPORTATION FY26 CAPITAL NON-STI	, ,,,,,,,,,	
		Capital Purchase Expansion- G568 (1) Raised Roof Van w/Lift;	\$96,000.00	
		Other Vehicle Expenses, G559- (1) 2-way Radio with install,	\$0.00	State
		G591- (1) Vehicle Lettering Logos, G596- (1) Safe Fleet T4 System. Application Number: 1000023244	\$24,000.00	Local
014	26-CT-060	JACKSON COUNTY DBA JACKSON COUNTY TRANSIT FY26 CAPITAL NON-STI	\$117,956.00	Total
014	26-C1-000	Capital Purchase Expansion- G568 (1) Raised Roof Van w/Lift;	\$94,364.00	Federa
		Other Vehicle Expenses, G559- (1) Propane Conversion, G591-	\$0.00	State
		(1) Vehicle Lettering Logos Application Number: 1000022705	\$23,592.00	Local

Division	Project Number	5311 Capital Cost of Contracting	Estimated Project	ct Cost
04	04 26-CT-035 WILSON COUNTY Service Contract – Maint & Service only Service Contract (Contractor provides maintenance and transit service; recipient provides vehicles) for Wilson County Application Number: 1000023837	\$400,000.00 \$128,000.00		
		\$40,000.00 \$232,000.00	State	
04	26-CT-001	CITY OF WILSON Full Turnkey Contract	\$2,576,175.00 \$1,030,470.00	
		Turnkey Contract (Contractor provides vehicles, maintenance, and transit services) Application Number: 1000023833	\$257,617.00	State

Division	Project Number	TRAVELERS AID	Estimated Project	ct Cost
02	26-TA-054	CARTERET COUNTY FINANCE OFFICER FY26 Traveler's Aid State match program for relocation assistance for those in need provided by Carteret Transit System. Application Number: 1000023531	\$5,000.00 \$0.00 \$2,500.00 \$2,500.00	Federal State
03	26-TA-055	ONSLOW UNITED TRANSIT SYSTEM INC FY26 Traveler's Aid State match program for relocation assistance for those in need provided by Onslow Transit System. Application Number: 1000022597	\$6,500.00 \$0.00 \$3,250.00 \$3,250.00	Federal State
05	26-TA-303	OAK CITY CARES INC FY26 Traveler's Aid State match program for relocation assistance for those in need provided by Oak City Cares. Application Number: 1000023803	\$16,000.00 \$0.00 \$8,000.00 \$8,000.00	Federal State

Page 15 of 19

10	26-TA-905	COMMUNITY LINK PROGRAMS OF TRAVELERS AID SOCIETY FY26 Traveler's Aid State match program for relocation assistance for those in need	\$39,000.00	Total Federal
		provided by Community Link Programs of Travelers Aid Society. Application Number: 1000023423	\$19,500.00 \$19,500.00	

Division	Project Number	URBAN STATE MATCH	Estimated Project	ct Cost
07	26-UM-117	TOWN OF CHAPEL HILL FY26 URBAN STATE MATCH CAPITAL State match for Urban Capital to purchase replacements for (3) 30ft bus for Chapel Hill Transit System. Application Number: 1000023217	\$623,820.00 \$0.00 \$62,382.00 \$62,382.00	Federal State
07	26-UM-107	CITY OF BURLINGTON FY26 URBAN STATE MATCH CAPITAL State match for Urban Capital to purchase replacements for (2) Electric Vans and Chargers for Burlington Link Transit. Application Number: 1000023542	\$596,888.00 \$0.00 \$59,688.00 \$59,690.00	Federal State
10	26-UM-102	CITY OF CHARLOTTE FY26 URBAN STATE MATCH CAPITAL State match for Urban Capital to purchase replacements for (8) 40ft. buses for Charlotte Area Transit (CATS). Application Number: 1000023437	\$9,445,031.00 \$0.00 \$944,503.00 \$944,504.00	Federal State
10	26-UM-102	CITY OF CHARLOTTE FY26 URBAN STATE MATCH CAPITAL State match for Urban Capital to purchase replacements for (18) 40ft buses for Charlotte Area Transit (CATS). Application Number: 1000023450	\$19,594,964.00 \$0.00 \$1,959,496.00 \$1,959,497.00	Federal State

Division	Project Number	5303	Estimated Project	ct Cost
02	26-08-121	CITY OF GREENVILLE FY26 Metropolitan Planning Organization The City of Greenville, operating as the Greenville MPO, is requesting funds for transit planning in the MPO area. Application Number: 1000024634	\$67,047.00 \$53,637.00 \$6,704.00 \$6,706.00	Federal State
02	26-08-117	CITY OF NEW BERN FY26 Metropolitan Planning Organization The City of New Bern operating as the New Bern MPO, is requesting funds for transit planning in the MPO area. Application Number: 1000024519	\$67,047.00 \$53,637.00 \$6,704.00 \$6,706.00	State

Page 16 of 19

			Page	16 of 19
		_	\$26,819.00	Total
03	26-08-124	WACCAMAW REGIONAL COUNCIL OF GOVERNMENTS	\$21,455.00	Federal
		FY26 Metropolitan Planning Organization Regional Council of Waccamaw is requesting funds for transit	\$2,681.00	State
		planning in the MPO area. Application Number: 1000023839	\$2,683.00	Local
22			\$114,648.00	Total
03	26-08-016	CITY OF WILMINGTON FY26 Metropolitan Planning Organization	\$91,718.00	Federal
		The City of Wilmington operating as the Wilmington MPO, is	\$11,464.00	State
		requesting funds for transit planning in the MPO area. Application Number: 1000024516	\$11,466.00	Local
		_	\$67,047.00	Total
03	26-08-114	CITY OF JACKSONVILLE TRANSIT DEPARTMENT	\$53,637.00	
		FY26 Metropolitan Planning Organization	\$6,704.00	
		The City of Jacksonville, operating as the City of Jacksonville Area MPO, is requesting funds for transit planning in the MPO	\$6,706.00	
		area. Application Number: 1000024679	φ0,700.00	Local
		_	\$67,047.00	Total
04	26-08-039	COMMUNITY AND SENIOR SERVICES OF JOHNSTON	\$53,637.00	
	COUNTY I FY26 Metropolitan Planning Organization	\$6,704.00		
		The Community and Senior Services of Johnston County for the benefit of Capital Area MPO in the Clayton UZA, is requesting funds for transit planning in the MPO area. Application Number: 1000024524	\$6,706.00	
04		-	\$67,047.00	Total
	26-08-043	CITY OF ROCKY MOUNT TAX COLLECTOR	\$53,637.00	Federal
		FY26 Metropolitan Planning Organization The City of Rocky Mount, operating as the Rocky Mount Urban	\$6,704.00	State
		Area MPO, is requesting funds for transit planning in the MPO area. Application Number: 1000024609	\$6,706.00	Local
		<u> </u>	\$67,047.00	Total
04	26-08-110	CITY OF GOLDSBORO	\$53,637.00	
		FY26 Metropolitan Planning Organization The City of Goldsboro, operating as the Goldsboro MPO, is	\$6,704.00	
		requesting funds for transit planning in the MPO area. Application Number: 1000024587	\$6,706.00	
			¢042.024.00	Total
05	26-08-101	CITY OF RALEIGH	\$912,021.00	
		FY26 Metropolitan Planning Organization	\$729,616.00 \$91,202.00	
		The City of Raleigh, operating as the Capital Area MPO, is requesting funds for transit planning in the MPO area. Application Number: 1000024316		Local
			\$469,371.00	Total
05	26-08-901	CENTRAL PINES REGIONAL COUNCIL	\$375,496.00	
		FY26 Metropolitan Planning Organization The DCHC MRO energing on the Control Pines Regional	\$46,937.00	
		The DCHC MPO operating as the Central Pines Regional Council, is requesting funds for transit planning in the MPO area. Application Number: 1000024770	\$46,938.00	
	NSBOT Poord of Transpor	1 1 1 1	70	

Page 17 of 19

			Page	17 of 19
			\$250,710.00	Total
07	26-08-105	CITY OF GREENSBORO FY26 Metropolitan Planning Organization	\$200,568.00	Federal
		The City of Greensboro operating as the Greensboro MPO, is	\$25,071.00	State
		requesting funds for transit planning in the MPO area. Application Number: 1000024719	\$25,071.00	Local
		-	\$67,047.00	Total
07	26-08-107	CITY OF BURLINGTON	\$53,637.00	
		FY26 Metropolitan Planning Organization The City of Burlington, operating as the Burlington-Graham	\$6,704.00	
		Urbanized Area MPO, is requesting funds for transit planning in the MPO area. Application Number: 1000024895	\$6,706.00	
		-	\$74.770.00	Total
07	26-08-113	CITY OF HIGH POINT	\$74,779.00	
		FY26 Metropolitan Planning Organization	\$59,823.00	
		The City of High Point operating as the High Point MPO, is requesting funds for transit planning in the MPO area.	\$7,477.00	
		Application Number: 1000024630	\$7,479.00	Local
		-	\$67,047.00	Total
08			\$53,637.00	
		FY26 Metropolitan Planning Organization Moore County operating as the Sandhills MPO, is requesting	\$6,704.00	
		funds for transit planning in the MPO area. Application Number: 1000024620		Local
00	00.00.400	CITY OF WINICTON CALEMA	\$235,127.00	Total
09	26-08-106	CITY OF WINSTON SALEM FY26 Metropolitan Planning Organization	\$188,101.00	Federal
		The City of Winston-Salem operating as the Winston-Salem	\$23,512.00	State
		MPO, is requesting funds for transit planning in the MPO area. Application Number: 1000024708	\$23,514.00	Local
		-	\$1,278,184.00	Total
10	26-08-102	CITY OF CHARLOTTE	\$1,022,547.00	
		FY26 Metropolitan Planning Organization The City of Charlotte, operating as the Charlotte Regional	\$127,818.00	
		Transportation Planning Organization, is requesting funds for transit planning in the MPO area. Application Number: 1000024647	\$127,819.00	
			M407.440.00	Table
10	26-08-108	CITY OF CONCORD FINANCE DEPT	\$107,143.00	
		FY26 Metropolitan Planning Organization	\$85,714.00	
		The City of Concord, operating as the Cabarrus-Rowan Urbanized Area MPO, is requesting funds for transit planning in	\$10,714.00	
		the MPO area. Application Number: 1000024615	\$10,715.00	Local
			\$67,047.00	Total
12	26-08-109	CITY OF GASTONIA FINANCE DIRECTOR EV26 Metropolitan Planning Organization	\$53,637.00	
		FY26 Metropolitan Planning Organization The City of Gastonia operating as the Gaston-Cleveland-Lincoln	\$6,704.00	
		MPO, is requesting funds for transit planning in the MPO area. Application Number: 1000024627	\$6,706.00	Local

Page 18 of 19

13	26-08-100	CITY OF ASHEVILLE ATTENTION ACCOUNTING DIVISION FY26 Metropolitan Planning Organization The city of Asheville, operating as the French Broad River MPO;	\$159,051.00 \$127,240.00 \$15,905.00	Federal
		is requesting funding for transit planning in the MPO area for a total of \$159,051.00 Application Number: 1000024585	\$15,906.00	Local

Division	Project Number	5304	Estimated Project	ct Cost
Statewide	n/a	Grant Identification and Matching Tool Project involves the development of a web application designed to identify potential funding opportunities for NC municipalities and match projects with the most applicable grant programs. The goal of the tool is to streamline the grant application process for municipalities in NC exploring potential grant funding	\$118,450.74 \$23,690.14	Federal
		opportunities.		

Division	Project Number	Planning and Research	Estimated Project	ct Cost
Statewide	n/a	The Integrated Mobility Division will contract with NCSU (ITRE) to provide technical assistance to the Division and subrecipients. The contract is for FY26 and FY27.	\$1,974,325.00 \$1,579,460.00 \$394,865.00 \$0.00	Federal State

Item I-I: Total Projects 107: Total Federal and State Funds \$37,169,661

No of Projects	Program ID	Federal Amount	State Amount	Local Amount	Total Amount
67	P2026_CAPITAL, FY26 CAPI	\$23,102,552	\$2,887,804	\$2,887,846	\$28,878,202
4	P2026_ INTERN/APPRENTICE	\$0	\$172,291	\$19,145	\$191,436
3	P2026_ADVANCE TECHNOLOGY	\$0	\$376,650	\$41,850	\$418,500
2	P2026_NON-STI RUR EXP VE	\$190,364	\$0	\$47,592	\$237,956
1	P2026_SERVICECONTRACT_1	\$128,000	\$40,000	\$232,000	\$400,000
1	P2026_SERVICECONTRACT_6	\$1,030,470	\$257,617	\$1,288,088	\$2,576,175
4	P2026_TRAVELERS AID	\$0	\$33,250	\$33,250	\$66,500
4	P2026_URBAN STATE MATCH	\$0	\$3,026,069	\$3,026,073	\$6,052,142
19	P2026_5303_PLANNING FY26	\$3,385,011	\$423,117	\$423,148	\$4,231,276
1	5304	\$118,451	\$23,690	\$0	\$142,141
1	PLANNING & RESEARCH	\$1,579,460	\$394,865	\$0	\$1,974,325
107	TOTAL	\$29,534,308	\$7,635,353	\$7,998,992	\$45,168,653

NCDOT March 2025 Board of Transportation Agenda

Rail Program

Town/County Division	Project Description	Estimated Cost
Division 6 Harnett County 80000.1.4.170	The Rail Division requests Freight Rail & Rail Crossing Safety Improvement (FRRCSI) funding to assist in the construction of rail improvements to the Raleigh & Fayetteville Railroad (RFCC). This project was originally presented to the November 2024 Board of Transportation agenda and is being resubmitted due to a change in scope for the project to address impacts related to Hurricane Helene. This project will provide bridge improvements on the VF line of the RFFC railroad corridor. RFCC will be responsible for the construction of the project. The total estimated cost to the Department is \$1,010,000. FRRCSI ID: F25102	\$1,010,000
Divisions 13,14 Buncombe, Haywood, Henderson, Jackson, Counties 80000.1.4.181	The Rail Division requests Freight Rail & Rail Crossing Safety Improvement (FRRCSI) funding to assist in the construction of rail improvements to the Blue Ridge Southern Railroad (BLU) related to impacts from Hurricane Helene. This project will provide ballast, crossties, as well as surfacing and tamping along the BLU corridor. BLU will be responsible for the construction of the project. The total estimated cost to the Department is \$4,020,000. FRRCSI ID: F25113	\$4,020,000

ITEM I - 2 SUMMARY - 2 PROJECTS - (TOTAL STATE) \$5,030,000

NCDOT March Board of Transportation Agenda

Bicycle and Pedestrian Transportation Program

Town/County Division	Safe Routes to School Non-Infrastructure Program	Estim Co	
Divisions 13 and 14 Buncombe, Henderson, Madison and Transylvania Counties	Land of Sky Regional Council SRTS Non-Infrastructure Program Note: This is an update from the February 2025 Board item which indicated \$30,842 local funds – now revised to state funds.	\$154,209 \$123,367 \$30,842 \$0	Federal State

NCDOT March 2025 Board of Transportation Agenda Aviation Program

Airport Name, ID, & Location	Project Description	Cost Estimates
Division 03 Brunswick County Cape Fear Regional Jetport - SUT	East General Aviation Ramp Rehabilitation (CON/CA/RPR) (PR# 5075) - (WBS TBD) This request will fund construction to replace failed pavement that has reached the end of its useful life. Contract administration and inspection services are included in this estimate.	State Aid (SA) = \$1,755,000 Local Match = \$195,000 Total Cost = \$1,950,000
Division 03 Sampson County Clinton- Sampson County Airport - CTZ	Airfield Lighting and Signage Improvements (CON/CA/RPR) (PR# 4973) - (WBS TBD) This request will fund construction for replacement of PAPIs, REILs, runway and taxiway lighting/signage circuits and equipment that have reached the end of their useful life. Contract administration and inspection services are included in this estimate. Safety Enhancement Funds will be used as matching funds.	State Aid (SA) = \$2,970,000 Safety Enhancement (SA) = \$330,000 Total Cost = \$3,300,000
Division 11 Ashe County Ashe County Airport - GEV	Apron Expansion (Phase 2) (PR # 3983) - (WBS 36237.21.23.1) amendment This request will provide additional federal funding for apron expansion to accommodate safety areas around new taxi lanes. CARES and ARPA funds are designated for matching funds.	Fed Apportionment (APP) = \$118,268 Federal Match = \$13,142 Total Cost = \$131,410

ITEM I-4 SUMMARY -3 REQUESTS:

Total Project Costs: \$ 5,381,410
State Aid Cost: \$ 4,725,000
State Aid – Safety Enhancement cost: \$ 330,000
Federal Apportionment Cost: \$ 118,268
Local Investment Cost: \$ 195,000
Federal Match Cost: \$ 13,142

^{*}Costs are estimated. Only eligible costs within the project scope of work will be reimbursed.

TOWN / COUNTY DIVISION PROJ. CATEGORY	PROJECT DESCRIPTION	ESTIMATED COST
WASHINGTON DIV. 1 R-5937 DIVISION	WBS 48552.1.2 SR 1106 (MORATTOCK ROAD) FROM SR 1100 (LONG RIDGE ROAD) TO NC 32 SOUTH. MODERNIZE ROADWAY. \$300,000.00 HAS PREVIOUSLY BEEN APPROVED FOR PRELIMINARY ENGINEERING. ADDITIONAL FUNDS ARE REQUESTED.	\$260,000.00
PENDER DIV. 3 AV-5744 DIVISION	WBS 46338.2.1 HENDERSON FIELD AIRPORT (ACZ), LAND ACQUISITION PHASE IV FOR ROADWAY RELOCATION AND RUNWAY EXTENSION - PHASE 1 (850LF). \$2,113,000.00 HAS PREVIOUSLY BEEN APPROVED FOR RIGHT OF WAY. ADDITIONAL FUNDS ARE REQUESTED.	\$30,000.00
BRUNSWICK DIV. 3 HE-0016 ECON DEV	WBS 51325.2.2 NEW ROUTE ALONG NORTH SIDE OF US 74 FROM 0.5 MILES EAST OF BRUNSWICK COUNTY LINE TO 1.5 MILES EAST OF BRUNSWICK COUNTY LINE. CONSTRUCT ROAD ON NEW LOCATION AND CONSTRUCT INTERSECTIONS WITH US 74 ON EAST AND WEST TERMINI. INITIAL FUNDS ARE REQUESTED FOR UTILITY RELOCATION.	\$40,000.00
DUPLIN DIV. 3 HS-2403L REGIONAL	WBS 50975.1.13 US 117 AT SR 1150 (LODGE / HIGH SCHOOL ROAD). INSTALL TRAFFIC SIGNAL. INITIAL FUNDS ARE REQUESTED FOR PRELIMINARY ENGINEERING.	\$20,000.00
PENDER DIV. 3 HS-2403M REGIONAL	WBS 50975.1.14 NC 50 (ROLAND AVENUE) AT NC 210 / SR 1534 (BELT ROAD). UPGRADE TRAFFIC SIGNAL AND PAVEMENT MARKINGS. INITIAL FUNDS ARE REQUESTED FOR PRELIMINARY ENGINEERING.	\$5,000.00

TOWN / COUNTY DIVISION PROJ. CATEGORY	PROJECT DESCRIPTION	ESTIMATED COST
NEW HANOVER DIV. 3 HS-2403N REGIONAL	WBS 50975.1.15 US 117 / NC 132 AT SR 2206 (WEST NORTHCHASE PARKWAY) / SR 2257 (SOUTHEAST NORTHCHASE PARKWAY). UPGRADE TRAFFIC SIGNAL. INITIAL FUNDS ARE REQUESTED FOR PRELIMINARY ENGINEERING.	\$6,000.00
NEW HANOVER DIV. 3 HS-2403O REGIONAL	WBS 50975.1.16 US 17 BUSINESS (MARKET STREET) AT 10TH STREET. UPGRADE TRAFFIC SIGNAL AND INSTALL PEDESTRIAN SIGNALS. INITIAL FUNDS ARE REQUESTED FOR PRELIMINARY ENGINEERING.	\$5,000.00
NEW HANOVER DIV. 3 HS-2403P REGIONAL	WBS 50975.1.17 US 17 BUSINESS (MARKET STREET) AT 5TH AVENUE. UPGRADE TRAFFIC SIGNAL WITH PEDESTRIAN ACCOMMODATIONS. INITIAL FUNDS ARE REQUESTED FOR PRELIMINARY ENGINEERING.	\$5,000.00
NEW HANOVER DIV. 3 HS-2403Q REGIONAL	WBS 50975.1.18 US 17 BUSINESS (MARKET STREET) AT LULLWATER DRIVE. UPGRADE SIGNING AND TRAFFIC SIGNAL WITH PEDESTRIAN ACCOMMODATIONS. INITIAL FUNDS ARE REQUESTED FOR PRELIMINARY ENGINEERING.	\$5,000.00
ONSLOW DIV. 3 HS-2403R DIVISION	WBS 50975.1.19 SR 1308 (GUM BRANCH ROAD) AT SR 1903 (RAMSEY DRIVE) / SR 1944 (HUNTING GREEN DRIVE) AT SR 1920 (RAINTREE ROAD). INSTALL TRAFFIC SIGNALS. INITIAL FUNDS ARE REQUESTED FOR PRELIMINARY ENGINEERING.	\$65,000.00
DUPLIN DIV. 3 HS-2403S DIVISION	WBS 50975.1.20 SR 1501 (GARNER CHAPEL ROAD) FROM NC 403 TO SR 1306 (RED HILL ROAD) / SR 1522 (WASHBOARD ROAD). INSTALL RUMBLE STRIPES. INITIAL FUNDS ARE REQUESTED FOR PRELIMINARY ENGINEERING.	\$55,000.00

TOWN / COUNTY DIVISION PROJ. CATEGORY	PROJECT DESCRIPTION	ESTIMATED COST
ONSLOW DIV. 3 HS-2403T REGIONAL	WBS 50975.1.21 US 258 / NC 24 FROM SR 1320 (WELLS ROAD) TO SR 1238 (KOONCE FORK ROAD). INSTALL RUMBLE STRIPES. INITIAL FUNDS ARE REQUESTED FOR PRELIMINARY ENGINEERING.	\$44,000.00
PENDER DIV. 3 HS-2403U DIVISION	WBS 50975.1.22 SR 1216 (PINEY WOODS ROAD) FROM US 421 TO SR 1336 (HORSE BRANCH ROAD); SR 1002 (ISLAND CREEK ROAD) FROM NEW HANOVER COUNTY LINE TO NC 210; US 421 FROM SR 1114 (BLUEBERRY ROAD) TO NEW HANOVER COUNTY LINE. INSTALL RUMBLE STRIPES. INITIAL FUNDS ARE REQUESTED FOR PRELIMINARY ENGINEERING.	\$10,000.00
PENDER DIV. 3 HS-2403V DIVISION	WBS 50975.1.23 SR 1114 (BLUEBERRY ROAD) FROM SR 1113 (MONTAGUE ROAD) TO NC 210. INSTALL RUMBLE STRIPES. INITIAL FUNDS ARE REQUESTED FOR PRELIMINARY ENGINEERING.	\$5,000.00
BRUNSWICK DIV. 3 HS-2403W REGIONAL	WBS 50975.1.24 NC 133 FROM SR 1100 (COUNTRY CLUB DRIVE) AND 0.15 MILE NORTH OF PORT LOOP ROAD, AND NC 87 FROM 0.059 MILES SOUTH OF NC 133 TO 0.255 NORTH OF SR 1729 (VAN GALLOWAY TRAIL). INSTALL RUMBLE STRIPES. INITIAL FUNDS ARE REQUESTED FOR PRELIMINARY ENGINEERING.	\$10,000.00
BRUNSWICK DIV. 3 HS-2403X DIVISION	WBS 50975.1.25 SR 1300 (ASH LITTLE RIVER ROAD) FROM NC 130 TO SR 1303 (HICKMAN ROAD). INSTALL RUMBLE STRIPES. INITIAL FUNDS ARE REQUESTED FOR PRELIMINARY ENGINEERING.	\$5,000.00

TOWN / COUNTY DIVISION PROJ. CATEGORY	PROJECT DESCRIPTION	ESTIMATED COST
SAMPSON DIV. 3 HS-2403Y REGIONAL	WBS 50975.1.26 NC 41 FROM BLADEN COUNTY LINE TO 0.55 MILES WEST OF SR 1155 (WARD ROAD) AND NC 55 FROM 0.05 MILES EAST OF NC 242 TO 0.06 MILES EAST OF HARNETT COUNTY LINE. INSTALL RUMBLE STRIPES. INITIAL FUNDS ARE REQUESTED FOR PRELIMINARY ENGINEERING.	\$5,000.00
SAMPSON DIV. 3 HS-2403Z REGIONAL	WBS 50975.1.27 NC 24 FROM CUMBERLAND COUNTY LINE TO EAST OF SR 1292 (DIXIE ROAD). INSTALL RUMBLE STRIPES. INITIAL FUNDS ARE REQUESTED FOR PRELIMINARY ENGINEERING.	\$66,000.00
NEW HANOVER DIV. 3 M-0488H STATEWIDE	WBS 46404.1.8 MILITARY CUTOFF MAP ACT LAWSUIT. \$250,000.00 HAS PREVIOUSLY BEEN APPROVED FOR PRELIMINARY ENGINEERING. FUNDS NEED TO BE DECREASED (\$237,520.61) AND WBS CLOSED.	(\$237,520.61)
PENDER DIV. 3 R-3300B REGIONAL	WBS 40237.3.3 US 17 (HAMPSTEAD BYPASS) FROM NC 210 TO US 17 NORTH HAMPSTEAD. \$213,600,780.00 HAS PREVIOUSLY BEEN APPROVED FOR CONSTRUCTION. CONSTRUCTION SPENDING HAS NOT OCCURRED AS QUICKLY AS ORIGINALLY ANTICIPATED. THEREFORE, THE CURRENT FUNDING AVAILABLE IN SFY 25 WILL BE DECREASED BY \$7,000,000.00 AND MADE AVAILABLE TO OTHER PROJECTS. \$7,000,000.00 WILL BE CASHFLOWED FROM SFY 27 TO BETTER ALIGN FUNDING AND EXPENDITURES. THIS IS A BUILD NC BOND PROJECT	\$0.00

TOWN / COUNTY DIVISION PROJ. CATEGORY	PROJECT DESCRIPTION	ESTIMATED COST
BRUNSWICK DIV. 3 R-5857 STATEWIDE	WBS 47545.1.1 US 17 AT US 17 BUSINESS SOUTH OF SHALLOTTE AT US 17 BUSINESS NORTH OF SHALLOTTE. CONVERT INTERSECTIONS TO REDUCED CONFLICT INTERSECTIONS. \$2,749,250.18 HAS PREVIOUSLY BEEN APPROVED FOR PRELIMINARY ENGINEERING. ADDITIONAL FUNDS ARE REQUESTED.	\$250,000.00
ONSLOW DIV. 3 U-5789 REGIONAL	WBS 44361.1.2 NC 53 (WESTERN BOULEVARD) AT SR 2714 (JACKSONVILLE PARKWAY). IMPROVE INTERSECTION. \$475,000.00 HAS PREVIOUSLY BEEN APPROVED FOR PRELIMINARY ENGINEERING. ADDITIONAL FUNDS ARE REQUESTED.	\$200,000.00
NEW HANOVER DIV. 3 U-6128 REGIONAL	WBS 48351.1.1 US 76 (OLEANDER DRIVE) AT GREENVILLE LOOP ROAD AND GREENVILLE AVENUE. UPGRADE INTERSECTION. \$293,894.29 HAS PREVIOUSLY BEEN APPROVED FOR PRELIMINARY ENGINEERING. ADDITIONAL FUNDS ARE REQUESTED.	\$200,000.00
JOHNSTON DIV. 4 R-5718WM DIVISION	WBS 50472.4.1 SR 1003 (BUFFALO ROAD) FROM US 70 TO SR 1934 (OLD BEULAH ROAD). WIDEN TO THREE LANES. INITIAL FUNDS ARE REQUESTED FOR WETLAND MITIGATION.	\$409,247.00
JOHNSTON DIV. 4 R-5795 REGIONAL	WBS 44995.1.1 US 70 FROM US 301 TO I-95. ACCESS MANAGEMENT. \$639,274.63 HAS PREVIOUSLY BEEN APPROVED FOR PRELIMINARY ENGINEERING. ADDITIONAL FUNDS ARE REQUESTED.	\$500,000.00

TOWN / COUNTY DIVISION PROJ. CATEGORY	PROJECT DESCRIPTION	ESTIMATED COST
EDGECOMBE DIV. 4 R-5868 ECON DEV	WBS 47802.2.1 NEW ROUTE. SR 1252 (DUNBAR ROAD) TO SR 1225 (KINGSBORO ROAD). CONSTRUCT TWO-LANE ROAD ON NEW LOCATION AND IMPROVEMENTS TO SR 1225 TO SERVE KINGSBORO MEGASITE. \$1,409,148.57 HAS PREVIOUSLY BEEN APPROVED FOR RIGHT OF WAY. \$1,409,148.57 OF DIVISION FUNDS WILL BE REPLACED WITH STI ECONOMIC DEVELOPMENT FUNDS. WBS WILL BE OPENED, FUNDS REPLACED AND THEN CLOSED.	\$0.00
WAYNE DIV. 4 U-3609WM REGIONAL	WBS 39026.4.1 US 13 (BERKELEY BOULEVARD) FROM SR 1003 (NEW HOPE ROAD) TO US 70 BYPASS WITH INTERSECTION IMPROVEMENTS AT SR 1572 (SAULSTON ROAD).WIDEN TO FOUR LANES. INITIAL FUNDS ARE REQUESTED FOR WETLAND MITIGATION.	\$328,628.00
JOHNSTON DIV. 4 U-6203 DIVISION	WBS 48663.1.1 NC 210 FROM NC 50 TO SR 1330 (RALEIGH ROAD). UPGRADE TO REDUCED CONFLICT INTERSECTIONS. \$2,880,500.00 HAS PREVIOUSLY BEEN APPROVED FOR PRELIMINARY ENGINEERING. ADDITIONAL FUNDS ARE REQUESTED.	\$800,000.00
WAYNE DIV. 4 U-6207 DIVISION	WBS 48667.1.1 NC 581 (BILL LANE BOULEVARD/ARLINGTON BRIDGE ROAD) FROM NEUSE RIVER SOUTH OF SR 1919 (WESTBROOK ROAD) TO NC 111. MODERNIZE ROADWAY. \$446,026.78 HAS PREVIOUSLY BEEN APPROVED FOR PRELIMINARY ENGINEERING. ADDITIONAL FUNDS ARE REQUESTED.	\$250,000.00

TOWN / COUNTY DIVISION PROJ. CATEGORY	PROJECT DESCRIPTION	ESTIMATED COST
JOHNSTON, HARNETT DIVS. 4/6 I-5986B STATEWIDE	WBS 47532.1.3 I-95 FROM SR 1001 (HODGES CHAPEL ROAD - EXIT 71) TO I-40 (EXIT 81). WIDEN TO EIGHT LANES IN HARNETT AND JOHNSTON COUNTIES. \$15,486,223.99 HAS PREVIOUSLY BEEN APPROVED FOR PRELIMINARY ENGINEERING. ADDITIONAL FUNDS ARE REQUESTED.	\$325,000.00
WAKE DIV. 5 AV-5700 STATEWIDE	WBS 46315.1.1 RALEIGH-DURHAM INTERNATIONAL AIRPORT (RDU). RECONSTRUCT RUNWAY 5L-23R. \$1,013,050.00 HAS PREVIOUSLY BEEN APPROVED FOR PRELIMINARY ENGINEERING. ADDITIONAL FUNDS ARE REQUESTED. THIS WBS WILL BE CLOSED.	\$21,550.00
DURHAM DIV. 5 B-5674 SW/REG	WBS 45629.1.2 REPLACE BRIDGE NO. 310080 AND BRIDGE NO. 310083 OVER SR 1308 (CORNWALLIS ROAD) ON US 15/US 501 NORTHBOUND IN DURHAM. \$310,000.00 HAS PREVIOUSLY BEEN APPROVED FOR PRELIMINARY ENGINEERING. ADDITIONAL FUNDS ARE REQUESTED. USING STATEWIDE TIER FUNDING.	\$190,000.00
WAKE DIV. 5 HL-0008C BONUSALLOC	WBS 49367.3.16 NC 50 (BENSON ROAD) AT SR 2812 (TIMBER DRIVE) IN GARNER. INTERSECTION IMPROVEMENTS. INITIAL FUNDS ARE REQUESTED FOR CONSTRUCTION. THIS IS A CASH FLOW PROJECT WITH \$50,000.00 IN SFY 25 AND \$950,000.00 IN SFY 26.	\$1,000,000.00
WAKE DIV. 5 HL-0008H BONUSALLOC	WBS 49367.3.4 SR 1371/SR 1375 (LAKE WHEELER ROAD) AND SR 1375 (SIMPKINS ROAD)/NON-SYSTEM (SIMPKINS FARM LANE). INTERSECTION IMPROVEMENTS. INITIAL FUNDS ARE REQUESTED FOR CONSTRUCTION. THIS IS A CASH FLOW PROJECT WITH \$15,500.00 IN SFY 25 AND \$1,534,500.00 IN SFY 26.	\$1,550,000.00

TOWN / COUNTY DIVISION PROJ. CATEGORY	PROJECT DESCRIPTION	ESTIMATED COST
WAKE DIV. 5 HL-0008I BONUSALLOC	WBS 49367.2.10 SR 1006 (OLD STAGE ROAD) AND SR 2736 (ROCK SERVICE STATION ROAD). INTERSECTION IMPROVEMENTS. \$4,000,000.00 HAS PREVIOUSLY BEEN APPROVED FOR FULL RIGHT OF WAY. ADDITIONAL FUNDS ARE REQUESTED.	\$200,000.00
WAKE DIV. 5 HL-0008L BONUSALLOC	WBS 49367.2.16 SR 1010 (TEN-TEN ROAD) AND SR 1386 (BELLS LAKE ROAD), SR 1386 (GRAHAM NEWTON ROAD). INTERSECTION IMPROVEMENTS. INITIAL FUNDS ARE REQUESTED FOR UTILITY RELOCATION.	\$225,000.00
WAKE DIV. 5 HL-0008OWM BONUSALLOC	WBS 49367.4.1 NC 42 AT SR 2735 (JOHNSON ROAD). INTERSECTION IMPROVEMENTS. INITIAL FUNDS ARE REQUESTED FOR WETLAND MITIGATION.	\$175,759.00
WAKE DIV. 5 R-2829BWM STATEWIDE	WBS 35517.4.2 NEW ROUTE (FUTURE NC 540) - SOUTH OF ROCK QUARRY ROAD TO I-87/US 64/US 264 BYPASS. CONSTRUCT FREEWAY ON NEW LOCATION. INITIAL FUNDS ARE REQUESTED FOR WETLAND MITIGATION.	\$61,568.00
WAKE DIV. 5 U-5827WM DIVISION	WBS 44400.4.1 SR 1632 (LOUIS STEPHENS DRIVE) FROM POPLAR PIKE LANE IN MORRISVILLE TO SR 2153 (LITTLE DRIVE) IN RESEARCH TRIANGLE PARK. CONSTRUCT ROADWAY ON NEW LOCATION. INITIAL FUNDS ARE REQUESTED FOR WETLAND MITIGATION.	\$43,977.00

TOWN / COUNTY DIVISION PROJ. CATEGORY	PROJECT DESCRIPTION	ESTIMATED COST
VANCE DIV. 5 U-5890 DIVISION	WBS 44658.1.1 SR 1162 (DABNEY DRIVE) FROM COBLE BOULEVARD TO US 158 BUSINESS IN HENDERSON. CORRIDOR UPGRADE. \$4,482,590.90 HAS PREVIOUSLY BEEN APPROVED FOR PRELIMINARY ENGINEERING. ADDITIONAL FUNDS ARE REQUESTED.	\$200,000.00
WAKE DIV 5 U-6099 ECON DEV	WBS 48365.3.1 SR 5220 (JONES SAUSAGE ROAD) FROM SR 1004 (EAST GARNER ROAD) TO I-40 IN GARNER. WIDEN ROADWAY FROM SOUTH OF SR 2585 (WILMINGTON ROAD) TO I-40. \$3,925,000.83 HAS PREVIOUSLY BEEN APPROVED FOR CONSTRUCTION. \$3,925,000.83 OF DIVISION FUNDS WILL BE REPLACED WITH STI ECONOMIC DEVELOPMENT FUNDS. WBS WILL BE OPENED, FUNDS REPLACED THEN CLOSED.	\$0.00
WAKE DIV. 5 U-6217 DIVISION	WBS 48677.1.1 SR 1152 (HOLLY SPRINGS ROAD) AT SR 1010 (TEN-TEN ROAD) TO SR 3977 (CARY PARKWAY). INTERSECTION IMPROVEMENTS. \$1,310,378.42 HAS PREVIOUSLY BEEN APPROVED FOR PRELIMINARY ENGINEERING. ADDITIONAL FUNDS ARE REQUESTED.	\$200,000.00
CUMBERLAND DIV. 6 HE-0017 ECON DEV	WBS 51679.1.1 SR 1711 (BETHUNE DRIVE) AT EAST OF US 401 INTERSECTION IN FAYETTEVILLE. PART OF ROUTE ON NEW LOCATION. INSTALL SIGNAL AT US 401 (RAMSEY STREET) INTERSECTION AND EXTEND SR 1711. INITIAL FUNDS ARE REQUESTED FOR PRELIMINARY ENGINEERING.	\$800,000.00

TOWN / COUNTY DIVISION PROJ. CATEGORY	PROJECT DESCRIPTION	ESTIMATED COST
BLADEN DIV. 6 R-5866 ECON DEV	WBS 47745.1.1 NC 87. IMPROVE ROADWAY FOR SMITHFIELD FOODS PROCESSING CENTER. \$70,319.43 HAS PREVIOUSLY BEEN APPROVED FOR PRELIMINARY ENGINEERING. \$70,319.43 OF REGIONAL FUNDS WILL BE REPLACED WITH STI ECONOMIC DEVELOPMENT FUNDS. WBS WILL BE OPENED, FUNDS REPLACED AND THEN CLOSED.	\$0.00
BLADEN DIV. 6 R-5866 ECON DEV	WBS 47745.3.1 NC 87. IMPROVE ROADWAY FOR SMITHFIELD FOODS PROCESSING CENTER. \$1,716,717.85 HAS PREVIOUSLY BEEN APPROVED FOR CONSTRUCTION. \$1,716,717.85 OF REGIONAL FUNDS WILL BE REPLACED WITH STI ECONOMIC DEVELOPMENT FUNDS. WBS WILL BE OPENED, FUNDS REPLACED AND THEN CLOSED.	\$0.00
CUMBERLAND DIV. 6 U-6097 ECON DEV	WBS 47895.1.1 EXTEND SR 2217 (CLARK WEST ROAD) TO ACCESS PROPOSED CAMPBELL SOUP COMPANY. \$34,159.76 HAS PREVIOUSLY BEEN APPROVED FOR PRELIMINARY ENGINEERING. \$34,159.76 OF DIVISION FUNDS WILL BE REPLACED WITH STI ECONOMIC DEVELOPMENT FUNDS. WBS WILL BE OPENED, FUNDS REPLACED AND THEN CLOSED.	\$0.00
CUMBERLAND DIV. 6 U-6097 ECON DEV	WBS 47895.3.1 EXTEND SR 2217 (CLARK WEST ROAD) TO ACCESS PROPOSED CAMPBELL SOUP COMPANY. \$2,866,722.89 HAS PREVIOUSLY BEEN APPROVED FOR CONSTRUCTION. \$2,866,722.89 OF DIVISION FUNDS WILL BE REPLACED WITH STI ECONOMIC DEVELOPMENT FUNDS. WBS WILL BE OPENED, FUNDS REPLACED AND THEN CLOSED.	\$0.00

TOWN / COUNTY DIVISION PROJ. CATEGORY	PROJECT DESCRIPTION	ESTIMATED COST
GUILFORD DIV. 7 R-5725 REGIONAL	WBS 50474.2.2 NC 68 AND NC 150 IN OAK RIDGE. INTERSECTION IMPROVEMENTS. \$750,000.00 HAS PREVIOUSLY BEEN APPROVED FOR UTILITY RELOCATION. ADDITIONAL FUNDS ARE REQUESTED.	\$200,000.00
ORANGE DIV. 7 TD-5284 REGIONAL	WBS 47397.3.1 GO TRIANGLE-UNC HOSPITAL AREAS IN CHAPEL HILL. CONSTRUCT NEIGHBORHOOD TRANSIT CENTER TRANSFER STATION. REOPEN WBS. ADDITIONAL FUNDS ARE REQUESTED.	\$1,000.00
ALAMANCE DIV. 7 U-6014 DIVISION	WBS 47159.1.1 SR 1716 (GRAHAM-HOPEDALE ROAD) FROM SR 1720 (WEST HANOVER ROAD) TO MORNINGSIDE DRIVE IN BURLINGTON. WIDEN TO A THREE-LANE FACILITY WITH BICYCLE/PEDESTRIAN ACCOMMODATIONS. \$2,660,000.00 HAS PREVIOUSLY BEEN APPROVED FOR PRELIMINARY ENGINEERING. ADDITIONAL FUNDS ARE REQUESTED.	\$350,000.00
GUILFORD DIV. 7 U-6045 DIVISION	WBS 46991.1.2 SR 1850 (SANDY RIDGE ROAD) FROM I-40 TO SR 1008 (WEST MARKET STREET) IN GREENSBORO. WIDEN TO MULTILANES. \$250,000.00 HAS PREVIOUSLY BEEN APPROVED FOR PRELIMINARY ENGINEERING. ADDITIONAL FUNDS ARE REQUESTED.	\$750,000.00
CHATHAM DIV. 8 HE-0011 ECON DEV	WBS 50623.2.1 VARIOUS, WOLFSPEED - CONSTRUCT ROADWAY IMPROVEMENTS ALONG US 64 JUST WEST OF SILER CITY AND CONSTRUCTION OF AN INDUSTRIAL ACCESS ROAD. \$50,000.00 HAS PREVIOUSLY BEEN APPROVED FOR RIGHT OF WAY. \$50,000.00 OF DIVISION FUNDS WILL BE REPLACED WITH STI ECONOMIC DEVELOPMENT FUNDS.	\$0.00

TOWN / COUNTY DIVISION PROJ. CATEGORY	PROJECT DESCRIPTION	ESTIMATED COST
CHATHAM DIV. 8 HE-0011 ECON DEV	WBS 50623.2.2 VARIOUS, WOLFSPEED - CONSTRUCT ROADWAY IMPROVEMENTS ALONG US 64 JUST WEST OF SILER CITY AND CONSTRUCTION OF AN INDUSTRIAL ACCESS ROAD. \$65,000.00 HAS PREVIOUSLY BEEN APPROVED FOR UTILITY RELOCATION. \$65,000.00 OF DIVISION FUNDS WILL BE REPLACED WITH STI ECONOMIC DEVELOPMENT FUNDS.	\$0.00
CHATHAM DIV. 8 HE-0011 ECON DEV	WBS 50623.3.1 VARIOUS, WOLFSPEED - CONSTRUCT ROADWAY IMPROVEMENTS ALONG US 64 JUST WEST OF SILER CITY AND CONSTRUCTION OF AN INDUSTRIAL ACCESS ROAD. \$6,300,000.00 HAS PREVIOUSLY BEEN APPROVED FOR CONSTRUCTION. \$6,300,000.00 OF DIVISION FUNDS WILL BE REPLACED WITH STI ECONOMIC DEVELOPMENT FUNDS.	\$0.00
SCOTLAND DIV. 8 HE-0013 ECON DEV	WBS 50700.1.1 US 15/US 501 (ABERDEEN ROAD) AT THE LAURINBURG- SCOTLAND INDUSTRIAL SITE. CONSTRUCT AN INDUSTRIAL ACCESS ROAD AND ROADWAY IMPROVEMENTS. \$750,000.00 HAS PREVIOUSLY BEEN APPROVED FOR PRELIMINARY ENGINEERING. \$265,000.00 OF DIVISION FUNDS WILL BE REPLACED WITH STI ECONOMIC DEVELOPMENT FUNDS.	\$0.00
MOORE DIV. 8 HS-2408B STATEWIDE	WBS 50980.1.3 US 1 AT SR 2026 (YOUNGS ROAD). INSTALL REDUCED CONFLICT INTERSECTION. \$120,000.00 HAS PREVIOUSLY BEEN APPROVED FOR PRELIMINARY ENGINEERING. ADDITIONAL FUNDS ARE REQUESTED.	\$50,000.00

TOWN / COUNTY PROJECT ESTIMATED DIVISION DESCRIPTION COST PROJ.

CATEGORY

\$0.00

LEE DIV. 8 R-3830 DIVISION

NC 42/SR 1579 (BROADWAY ROAD) FROM US 421 (HORNER BOULEVARD) IN SANFORD TO SR 1579 (BROADWAY ROAD) AND SR 1579 (BROADWAY ROAD/ NORTH MAIN STREET) FROM NC 42 (AVENTS FERRY ROAD) TO SR 1538 (EAST HARRINGTON AVENUE) IN BROADWAY. WIDEN TO FOUR-LANE DIVIDED FACILITY FROM US 421 TO NC 42 AND WIDEN TO THREE LANES FROM NC 42 TO SR 1538. \$72,691,825.25 HAS PREVIOUSLY BEEN APPROVED FOR CONSTRUCTION. CONSTRUCTION SPENDING HAS NOT OCCURRED AS QUICKLY AS ORIGINALLY ANTICIPATED. THEREFORE, THE CURRENT FUNDING AVAILABLE IN SFY 25 WILL BE DECREASED BY \$5,000,000.00 AND MADE AVAILABLE TO OTHER PROJECTS. \$5,000,000.00 WILL BE CASHFLOWED FROM SFY 27 TO BETTER ALIGN FUNDING AND EXPENDITURES. THIS IS A BUILD NC **BOND PROJECT.**

HOKE DIV. 8 R-5709C REGIONAL WBS 50205.3.4

WBS 38887.3.2

NC 211 FROM 0.40 MILES NORTH OF SR 1225 (ASHEMONT ROAD) TO EAST OF SR 1244 (WEST PALMER STREET)/SR 1311 (MOCKINGBIRD HILL ROAD) IN RAEFORD. WIDEN TO MULTI-LANES. \$139.802.921.00 PREVIOUSLY BEEN APPROVED HAS CONSTRUCTION. FUNDS NEED TO BE DECREASED (\$35,125,000.00) TO REFLECT THE LOW BID RECEIVED. CASH FLOW FUNDS ARE BEING DECREASED (\$14,764,000.00) IN SFY 25, (\$11,575,000.00) IN SFY 26, (\$8,079,000.00) IN SFY 27 AND (\$3,185,000.00) IN SFY 28 AND INCREASED \$2,478,000.00 IN SFY 29. AFTER THIS ENTRY HAS BEEN COMPLETED, AMOUNTS WILL EQUAL \$2,000,000.00 IN SFY 25, \$26,144,000.00 IN SFY 26, \$24,052,000.00 IN SFY 27, \$21,961,000.00 IN SFY 28, AND

\$30,418,000.00 IN SFY 29 FOR A TOTAL OF

\$104,575,000.00 ON THE WBS.

(\$35,125,000.00)

TOWN / COUNTY DIVISION PROJ. CATEGORY	PROJECT DESCRIPTION	ESTIMATED COST
RANDOLPH DIV. 8 R-5958 DIVISION	WBS 48592.1.1 NC 159 (ZOO PARKWAY) AT RIDGE STREET IN ASHEBORO. IMPROVE INTERSECTION. \$336,564.55 HAS PREVIOUSLY BEEN APPROVED FOR PRELIMINARY ENGINEERING. ADDITIONAL FUNDS ARE REQUESTED.	\$75,000.00
CHATHAM DIV. 8 R-5963WM DIVISION	WBS 48599.4.1 NEW ROUTE (CHATHAM PARK WAY). US 15/US 501/ NC 87 TO US 64 BUSINESS. CONSTRUCT TWO LANE ROADWAY ON NEW LOCATION. INITIAL FUNDS ARE REQUESTED FOR WETLAND MITIGATION.	\$36,781.00
HOKE DIV. 8 U-5753WM DIVISION	WBS 51078.4.1 SR 1305 (WAYSIDE ROAD), US 401 TO PLANK ROAD; AND SR 1418 (LINDSAY ROAD), US 401 TO SR 1406 (ROCKFISH ROAD). WIDEN TO MULTI-LANES. INITIAL FUNDS ARE REQUESTED FOR WETLAND MITIGATION.	\$293,007.00
MOORE DIV. 8 U-5976 REG/DIV	WBS 45964.1.1 US 15/US 501 FROM SR 1905 (VOIT GILMORE LANE) IN SOUTHERN PINES TO SR 1208 (PAGE ROAD) IN PINEHURST. UPGRADE SR 1208 INTERSECTION AND CONSTRUCT IMPROVEMENTS TO PINEHURST TRAFFIC CIRCLE AND APPROACHES. \$1,250,000.00 HAS PREVIOUSLY BEEN APPROVED FOR PRELIMINARY ENGINEERING. ADDITIONAL FUNDS ARE REQUESTED.	\$500,000.00
DAVIDSON DIV. 9 HE-0014 ECON DEV	WBS 50802.1.1 SR 1104 (OLD LINWOOD ROAD). CONSTRUCT NEW ACCESS ROAD NORTH OF SR 1254 (BROWN STREET) AND IMPROVEMENTS TO SR 1104. \$400,000.00 HAS PREVIOUSLY BEEN APPROVED FOR PRELIMINARY ENGINEERING. \$400,000.00 OF DIVISION FUNDS WILL BE REPLACED WITH STI ECONOMIC DEVELOPMENT FUNDS.	\$0.00

TOWN / COUNTY DIVISION PROJ. CATEGORY	PROJECT DESCRIPTION	ESTIMATED COST
DAVIDSON DIV. 9 HE-0014 ECON DEV	WBS 50802.3.1 SR 1104 (OLD LINWOOD ROAD). CONSTRUCT NEW ACCESS ROAD NORTH OF SR 1254 (BROWN STREET) AND IMPROVEMENTS TO SR 1104. \$8,200,000.00 HAS PREVIOUSLY BEEN APPROVED FOR CONSTRUCTION. \$8,200,000.00 OF DIVISION FUNDS WILL BE REPLACED WITH STI ECONOMIC DEVELOPMENT FUNDS. THE REPLACEMENT UPDATES THE CASHFLOW AMOUNT WITH ECONOMIC DEVELOPMENT FUNDS OF \$3,000,000.00 IN SFY 26.	\$0.00
ROWAN DIV. 9 U-5738 DIVISION	WBS 50163.3.1 SR 2528 (JULIAN ROAD) FROM US 601 (JAKE ALEXANDER BOULEVARD) TO SR 2667 (SUMMIT PARK DRIVE) IN SALISBURY. WIDEN TO FOUR-LANE DIVIDED FACILITY WITH BICYCLE PEDESTRIAN ACCOMMODATIONS. \$15,539,353.25 HAS PREVIOUSLY BEEN APPROVED FOR CONSTRUCTION. ADDITIONAL FUNDS ARE REQUESTED.	\$650,000.00
FORSYTH DIV. 9 U-5760 DIVISION	WBS 46381.1.1 KERNERSVILLE SOUTHERN LOOP (PHASE I): US 421/ BUSINESS 40 TO NC 66 (WEST MOUNTAIN STREET) IN KERNERSVILLE. WIDEN BIG MILL FARM ROAD AND SR 2649 (HOPKINS ROAD) TO A TWO LANE DIVIDED FACILITY AND CONSTRUCT INTERCHANGE AT US 421/ NC 150. \$5,051,000.00 HAS PREVIOUSLY BEEN APPROVED FOR PRELIMINARY ENGINEERING. ADDITIONAL FUNDS ARE REQUESTED.	\$200,000.00
FORSYTH DIV. 9 U-5899 DIVISION	WBS 44689.1.1 NEW ROUTE. FORUM PARKWAY CONNECTOR, SR 3955 (FORUM PARKWAY) TO NC 66 (UNIVERSITY PARKWAY) IN RURAL HALL. CONSTRUCT TWO LANE ROADWAY ON NEW LOCATION. \$1,655,024.74 AS PREVIOUSLY BEEN APPROVED FOR PRELIMINARY ENGINEERING. ADDITIONAL FUNDS ARE REQUESTED.	\$175,000.00

TOWN / COUNTY DIVISION PROJ. CATEGORY	PROJECT DESCRIPTION	ESTIMATED COST
FORSYTH DIV. 9 U-6004 DIVISION	WBS 47139.1.1 SR 1103 (LEWISVILLE-CLEMMONS ROAD) FROM US 158 TO SR 1891 (PEACE HAVEN ROAD) IN CLEMMONS. ACCESS MANAGEMENT AND OPERATIONAL IMPROVEMENTS. \$3,705,000.00 HAS PREVIOUSLY BEEN APPROVED FOR PRELIMINARY ENGINEERING. ADDITIONAL FUNDS ARE REQUESTED.	\$325,000.00
DAVIE DIV. 9 U-6187 DIVISION	WBS 48647.1.1 NEW ROUTE. SR 1630 (BALTIMORE ROAD) TO I-40. CONSTRUCT TWO-LANE EXTENSION OF BALTIMORE ROAD AND INTERCHANGE AT I-40. \$3,647,229.70 HAS PREVIOUSLY BEEN APPROVED FOR PRELIMINARY ENGINEERING. ADDITIONAL FUNDS ARE REQUESTED.	\$450,000.00
ROWAN DIV. 9 U-6237 ECON DEV	WBS 49069.3.1 SR 2120 (LONG FERRY ROAD) AND SR 2182 (I-85 SERVICE ROAD) NEAR SPENCER. CONSTRUCT RIGHT-TURN LANE ON SR 2120, AND CONSTRUCT CUL-DE-SAC, REMOVE RESIDUAL PAVEMENT AND STRENGTHEN REMAINING PAVEMENT ON SR 2182. \$205,617.04 HAS PREVIOUSLY BEEN APPROVED FOR CONSTRUCTION. \$205,617.04 OF DIVISION FUNDS WILL BE REPLACED WITH STI ECONOMIC DEVELOPMENT FUNDS. WBS WILL BE OPENED, FUNDS REPLACED THEN CLOSED.	\$0.00
CABARRUS DIV. 10 HE-0015 ECON DEV	WBS 50803.3.1 NC 49 AT PRINCE CIRCLE TO WEST OF GENERAL SERVICES DRIVE SW. CONVERT EXISTING FULL ACCESS CROSSOVER TO REDUCED CONFLICT INTERSECTION WITH LEFTOVERS AND SIGNALIZED U- TURN LEFTOVERS. \$2,000,000.00 HAS PREVIOUSLY BEEN APPROVED FOR CONSTRUCTION. \$2,000,000.00 OF DIVISION FUNDS WILL BE REPLACED WITH STI ECONOMIC DEVELOPMENT FUNDS.	\$0.00

TOWN / COUNTY DIVISION PROJ. CATEGORY	PROJECT DESCRIPTION	ESTIMATED COST
MECKLENBURG DIV. 10 R-2632AB REGIONAL	WBS 38824.1.2 NC 73 FROM NC 115 TO SR 2693 (DAVIDSON-CONCORD ROAD). WIDEN TO FOUR LANES. \$3,775,059.18 HAS PREVIOUSLY BEEN APPROVED FOR PRELIMINARY ENGINEERING. ADDITIONAL FUNDS ARE REQUESTED.	\$250,000.00
STANLY DIV. 10 R-5965 ECON DEV	WBS 49190.1.1 VARIOUS ROADWAY IMPROVEMENTS AROUND TOWN OF OAKBORO. \$200,006.86 HAS PREVIOUSLY BEEN APPROVED FOR PRELIMINARY ENGINEERING. \$200,006.86 OF DIVISION FUNDS WILL BE REPLACED WITH STI ECONOMIC DEVELOPMENT FUNDS. WBS WILL BE OPENED, FUNDS REPLACED AND THEN CLOSED.	\$0.00
UNION DIV. 10 U-5723 STATEWIDE	WBS 46300.2.2 US 74/US 601 INTERCHANGE. CONSTRUCT IMPROVEMENTS. INITIAL FUNDS ARE REQUESTED FOR UTILITY RELOCATION.	\$500,000.00
CABARRUS DIV. 10 U-5761 REGIONAL	WBS 50174.2.2 NC 3 (DALE EARNHARDT BOULEVARD) AT THE INTERSECTION OF NC 3 AND US 29/601 (CANNON BOULEVARD). INTERSECTION IMPROVEMENTS. INITIAL FUNDS ARE REQUESTED FOR UTILITY RELOCATION. THIS IS A CASH FLOW PROJECT WITH \$10,000.00 IN SFY 25 AND \$1,790,000.00 IN SFY 26.	\$1,800,000.00
MECKLENBURG DIV. 10 U-5765 REGIONAL	WBS 50178.1.1 NC 73 (SAM FURR ROAD) FROM SR 5544 (WEST CATAWBA AVENUE) TO SR 2316 (NORTHCROSS DRIVE). WIDEN TO SIX LANES. \$3,160,000.00 HAS PREVIOUSLY BEEN APPROVED FOR PRELIMINARY ENGINEERING. ADDITIONAL FUNDS ARE REQUESTED.	\$350,000.00

TOWN / COUNTY DIVISION PROJ. CATEGORY	PROJECT DESCRIPTION	ESTIMATED COST
MECKLENBURG DIV. 10 U-6084 ECON DEV	WBS 47618.3.1 NC 16 (BROOKSHIRE BOULEVARD) AT SR 2004 (MOUNT HOLLY HUNTERSVILLE ROAD). CONSTRUCT INTERSECTION IMPROVEMENTS. \$8,810,506.83 HAS PREVIOUSLY BEEN APPROVED FOR CONSTRUCTION. \$8,740,993.49 OF REGIONAL FUNDS WILL BE REPLACED WITH STI ECONOMIC DEVELOPMENT FUNDS. WBS WILL BE OPENED, FUNDS REPLACED AND THEN CLOSED.	\$0.00
AVERY DIV. 11 B-5835 DIVISION	WBS 45788.1.2 REPLACE BRIDGE NO. 050125 OVER THE ELK RIVER ON SR 1306 (HICKS HOLLOW ROAD). \$369,999.69 HAS PREVIOUSLY BEEN APPROVED FOR PRELIMINARY ENGINEERING. ADDITIONAL FUNDS ARE REQUESTED.	\$50,000.00
WATAUGA DIV. 11 R-2615 REGIONAL	WBS 38819.1.2 US 421/US 321, US 321/US 421 JUNCTION NEAR VILAS TO SR 1107 (105 BYPASS) - TERMINI OF PROPOSED DANIEL BOONE PARKWAY (R-5915). WIDEN TO MULTI- LANES. \$2,610,000.00 HAS PREVIOUSLY BEEN APPROVED FOR PRELIMINARY ENGINEERING. ADDITIONAL FUNDS ARE REQUESTED.	\$250,000.00
SURRY DIV. 11 R-5714 REGIONAL	WBS 50210.1.1 US 601 FROM US 52 TO SR 1365 (FORREST DRIVE). UPGRADE ROADWAY. \$2,935,466.41 HAS PREVIOUSLY BEEN APPROVED FOR PRELIMINARY ENGINEERING. ADDITIONAL FUNDS ARE REQUESTED.	\$100,000.00
WILKES DIV. 11 R-5772 DIVISION	WBS 44692.1.1 SR 1001 (OAKWOODS ROAD) FROM US 421 TO FOREST HILL DRIVE. UPGRADE ROADWAY. \$1,600,000.00 HAS PREVIOUSLY BEEN APPROVED FOR PRELIMINARY ENGINEERING. ADDITIONAL FUNDS ARE REQUESTED.	\$900,000.00

TOWN / COUNTY DIVISION PROJ. CATEGORY	PROJECT DESCRIPTION	ESTIMATED COST
SURRY DIV. 11 R-5901 REGIONAL	WBS 48416.1.1 NC 89 (WEST PINE STREET) AT SR 1397 (ROUND PEAK CHURCH ROAD). INTERSECTION IMPROVEMENTS. \$960,000.00 HAS PREVIOUSLY BEEN APPROVED FOR PRELIMINARY ENGINEERING. ADDITIONAL FUNDS ARE REQUESTED.	\$55,000.00
WILKES DIV. 11 R-5906 DIVISION	WBS 48518.1.1 NC 268 FROM SR 1966 (AIRPORT ROAD) TO FOUR LANES WEST OF SR 2026 (AUSTIN TRAPHILL ROAD). MODERNIZE ROADWAY. \$1,350,000.00 HAS PREVIOUSLY BEEN APPROVED FOR PRELIMINARY ENGINEERING. ADDITIONAL FUNDS ARE REQUESTED.	\$450,000.00
YADKIN DIV. 11 R-5913 DIVISION	WBS 48468.1.1 NC 67 (ELM STREET) AT US 21 BUSINESS AND COMMERCE STREET IN ELKIN TO NORTH BRIDGE STREET IN JONESVILLE. WIDEN EXISTING TWO LANE ROADWAY, CONSTRUCT ROUNDABOUTS AT WEST MAIN STREET AND ELM STREET; ELM STREET AND NORTH BRIDGE STREET; AND IMPROVE BICYCLE AND PEDESTRIAN CONNECTIONS; REHABILITATE BRIDGE NO. 850021 OVER THE YADKIN RIVER AND WIDEN SIDEWALKS. \$1,233,650.86 HAS PREVIOUSLY BEEN APPROVED FOR PRELIMINARY ENGINEERING. ADDITIONAL FUNDS ARE REQUESTED.	\$250,000.00
WATAUGA DIV. 11 R-5915 DIVISION	WBS 48526.1.1 US 421 (DANIEL BOONE PARKWAY) FROM US 421/ 321 WEST OF BOONE TO US 421 EAST OF BOONE. CONSTRUCT FREEWAY ON NEW LOCATION SOUTH OF BOONE. \$750,000.00 HAS PREVIOUSLY BEEN APPROVED FOR PRELIMINARY ENGINEERING. ADDITIONAL FUNDS ARE REQUESTED.	\$100,000.00

TOWN / COUNTY DIVISION PROJ. CATEGORY	PROJECT DESCRIPTION	ESTIMATED COST
GASTON DIV. 12 I-5719C STATEWIDE	WBS 50135.1.3 I-85-RECONSTRUCTION OF THE PIEDMONT NORTHERN RAILROAD BRIDGE, TWO NORFOLK SOUTHERN RAILROAD BRIDGES, AND SR 2213 (GROVE STREET) BRIDGE WITHIN THE LIMITS OF I-5719A. INITIAL FUNDS ARE REQUESTED FOR PRELIMINARY ENGINEERING. THIS IS A CASHFLOW PROJECT WITH \$2,000,000.00 IN SFY 25 AND \$2,000,000.00 in SFY 26.	\$4,000,000.00
CLEVELAND DIV. 12 R-2707D REGIONAL	WBS 34497.3.12 US 74 SHELBY BYPASS FROM EAST OF NC 150 TO EXISTING US 74 WEST OF SR 2238 (LONG BRANCH ROAD). GRADING, STRUCTURE AND PAVING. \$195,342,655.00 HAS PREVIOUSLY BEEN APPROVED FOR CONSTRUCTION. CONSTRUCTION SPENDING HAS NOT OCCURRED AS QUICKLY AS ORIGINALLY ANTICIPATED. THEREFORE, THE CURRENT FUNDING AVAILABLE IN SFY 2025 WILL BE DECREASED BY \$20,000,000.00 AND MADE AVAILABLE TO OTHER PROJECTS. \$10,000,000.00 WILL BE CASH FLOWED FROM SFY 2028 AND \$10,000,000.00 WILL BE CASH FLOWED FROM SFY 2029 TO BETTER ALIGN FUNDING AND EXPENDITURES.	\$0.00
ALEXANDER, CATAWBA DIV. 12 R-3603A DIVISION	WBS 38870.1.2 NC 127 FROM SR 1400 (CLONINGER MILL ROAD) TO SR 1156 (RICHEY ROAD). \$5,663,430.53 HAS PREVIOUSLY BEEN APPROVED FOR PRELIMINARY ENGINEERING. ADDITIONAL FUNDS ARE REQUESTED.	\$165,000.00
IREDELL DIV. 12 R-3833C DIVISION	WBS 34554.2.5 SR 1100 (BRAWLEY SCHOOL ROAD) FROM I-77 TO US 21. WIDEN TO MULTI-LANES WITH INTERCHANGE AT I-77. \$4,855,928.40 HAS PREVIOUSLY BEEN APPROVED FOR UTILITY RELOCATION. ADDITIONAL FUNDS ARE REQUESTED.	\$500,000.00

TOWN / COUNTY DIVISION PROJ. CATEGORY	PROJECT DESCRIPTION	ESTIMATED COST
IREDELL DIV. 12 U-5780 REGIONAL	WBS 50191.2.2 NC 150 AT SR 2399 (WIGGINS ROAD). REALIGN INTERSECTION. \$750,000.00 HAS PREVIOUSLY BEEN APPROVED FOR UTILITY RELOCATION. ADDITIONAL FUNDS ARE REQUESTED.	\$115,000.00
MITCHELL DIV. 13 B-6013WM DIVISION	WBS 48208.4.1 REPLACE BRIDGE NO. 600207 OVER GRASSY CREEK ON SR 1106 (LYNN GAP ROAD). INITIAL FUNDS ARE REQUESTED FOR WETLAND MITIGATION	\$124,965.00
BUNCOMBE DIV. 13 HE-0001 ECON DEV	WBS 49742.1.1 I-26, CONSTRUCT NEW INTERCHANGE NEAR AN ACCESS ROAD NEAR MILEMARKER 35, CONNECTING TO FREDERICK LAW OLMSTEAD WAY EAST. \$1,742.72 HAS PREVIOUSLY BEEN APPROVED FOR PRELIMINARY ENGINEERING. \$1,742.72 OF DIVISION FUNDS WILL BE REPLACED WITH STI ECONOMIC DEVELOPMENT FUNDS. WBS WILL BE OPENED, FUNDS REPLACED AND THEN CLOSED.	\$0.00
BUNCOMBE DIV. 13 I-2513B STATEWIDE	WBS 34165.1.9 I-40, I-26 FROM SR 3548 (HAYWOOD ROAD) TO US 19/23 AT SR 1781 (BROADWAY STREET). \$1,060,228.28 HAS PREVIOUSLY BEEN APPROVED FOR PRELIMINARY ENGINEERING. ADDITIONAL FUNDS ARE REQUESTED.	\$200,000.00

TOWN / COUNTY DIVISION PROJ. CATEGORY	PROJECT DESCRIPTION	ESTIMATED COST
BUNCOMBE DIV. 13 I-2513D DIVISION	WBS 34165.1.10 SR 1477 (RIVERSIDE DRIVE) FROM SR 1517 (HILL STREET) TO SR 1781 (BROADWAY STREET). ROAD WIDENING AND IMPROVEMENTS (PART OF THE I-26 CONNECTOR PROJECT). \$335,011.34 HAS PREVIOUSLY BEEN APPROVED FOR PRELIMINARY ENGINEERING. ADDITIONAL FUNDS ARE REQUESTED.	\$100,000.00
YANCEY, MADISON DIV. 13 R-2518WM STATEWIDE	WBS 34445.3.1 US 19 FROM I-26 TO SR 1336 (JACKS CREEK ROAD). WIDEN ROADWAY TO MULTI-LANES. \$3,192,141.16 HAS PREVIOUSLY BEEN APPROVED FOR WETLAND MITIGATION. ADDITIONAL FUNDS ARE REQUESTED.	\$240,900.00
BUNCOMBE DIV. 13 U-2801A REGIONAL	WBS 34859.1.4 US 25A (SWEETEN CREEK ROAD) FROM US 25 (HENDERSONVILLE ROAD) TO SR 3081 (ROCK HILL ROAD). \$695,210.00 HAS PREVIOUSLY BEEN APPROVED FOR PRELIMINARY ENGINEERING. ADDITIONAL FUNDS ARE REQUESTED.	\$75,000.00
SWAIN, JACKSON DIV. 14 HS-2414J REGIONAL	WBS 50986.1.11 US 441 AND US 19. UPGRADE GUARDRAIL END UNITS. INITIAL FUNDS ARE REQUESTED FOR PRELIMINARY ENGINEERING.	\$17,000.00
MACON DIV. 14 HS-2414K REGIONAL	WBS 50986.1.12 US 19/US 23/US 64. UPGRADE GUARDRAIL END UNITS. INITIAL FUNDS ARE REQUESTED FOR PRELIMINARY ENGINEERING.	\$125,000.00
CHEROKEE DIV. 14 HS-2414L STATEWIDE	WBS 50986.1.13 US 19. UPGRADE GUARDRAIL END UNITS. INITIAL FUNDS ARE REQUESTED FOR PRELIMINARY ENGINEERING.	\$20,000.00

TOWN / COUNTY DIVISION PROJ. CATEGORY	PROJECT DESCRIPTION	ESTIMATED COST
CLAY DIV. 14 HS-2414M REGIONAL	WBS 50986.1.14 US 64. UPGRADE GUARDRAIL END UNITS. INITIAL FUNDS ARE REQUESTED FOR PRELIMINARY ENGINEERING.	\$113,000.00
JACKSON DIV. 14 HS-2414N STATEWIDE	WBS 50986.1.15 US 23/US 441 AT SR 1320 (GREENS CREEK ROAD). INSTALL A DIRECTIONAL LEFTOVER WITH ONE BULBOUT (RCI). INITIAL FUNDS ARE REQUESTED FOR PRELIMINARY ENGINEERING.	\$83,000.00
TRANSYLVANIA DIV. 14 HS-2414O REGIONAL	WBS 50986.1.16 US 64 (ROSMAN HIGHWAY) AT THE ESTATOE TRAIL GREENWAY CROSSING NEAR SR 1347 (CAROLINA AVENUE). INSTALL A PEDESTRIAN HYBRID BEACON. INITIAL FUNDS ARE REQUESTED FOR PRELIMINARY ENGINEERING.	\$30,000.00
JACKSON DIV. 14 R-5600WM REGIONAL	WBS 45818.4.1 NC 107 (US 23 BUSINESS) FROM NC 116 TO US 23 BUSINESS. US 23 BUSINESS, SR 1432 (SKYLAND DRIVE) TO WEST OF MUNICIPAL DRIVE. CONSTRUCT ACCESS MANAGEMENT IMPROVEMENTS. INITIAL FUNDS ARE REQUESTED FOR WETLAND MITIGATION.	\$1,081,716.00
POLK DIV. 14 R-5840WM DIVISION	WBS 47083.4.1 NC 9 FROM US 74 TO NC 108. ADD PAVED SHOULDERS. INITIAL FUNDS ARE REQUESTED FOR WETLAND MITIGATION.	\$474,028.00
CHEROKEE DIV. 14 R-5861 DIVISION	WBS 47427.2.2 US 19/129 FROM GEORGIA STATE LINE TO US 64. MODERNIZE ROADWAY TO INCLUDE ADDITIONAL PAVED SHOULDERS AND REALIGNMENT TO IMPROVE ROADWAY GEOMETRY. \$1,850,000.00 HAS PREVIOUSLY BEEN APPROVED FOR UTILITY RELOCATION. ADDITIONAL FUNDS ARE REQUESTED.	\$250,000.00

TOWN / COUNTY DIVISION PROJ. CATEGORY	PROJECT DESCRIPTION	ESTIMATED COST
POLK DIV. 14 R-5867 ECON DEV	WBS 47847.3.1 US 74, CONSTRUCT TWO BRIDGES ON US 74 FROM THE NORTHWEST QUADRANT OF EXIT 270 TO JOHN SHEHAN ROAD. \$4,590,865.16 HAS PREVIOUSLY BEEN APPROVED FOR CONSTRUCTION. \$4,590,865.16 OF DIVISION FUNDS WILL BE REPLACED WITH STI ECONOMIC DEVELOPMENT FUNDS. WBS WILL BE OPENED, FUNDS REPLACED AND THEN CLOSED.	\$0.00
HENDERSON DIV. 14 U-5887 DIVISION	WBS 44634.3.1 SR 1783 (HIGHLAND LAKE ROAD) FROM NC 225 TO US 176. UPGRADE ROADWAY. \$7,675,080.27 HAS PREVIOUSLY BEEN APPROVED FOR CONSTRUCTION. ADDITIONAL FUNDS ARE REQUESTED.	\$750,000.00
CHEROKEE DIV. 14 W-5714EWM REGIONAL	WBS 44862.4.1 US 64 FROM SR 1119 (SAPPHIRE POST OFFICE ROAD) AT CHRYSLER CURVE NEAR SAPPHIRE. SAFETY IMPROVEMENTS. INITIAL FUNDS ARE REQUESTED FOR WETLAND MITIGATION.	\$121,227.00
STATEWIDE HB-0099A SW/REG/DIV	WBS 51587.1.1 STATEWIDE BRIDGE INSPECTION PROGRAM. \$26,000,000.00 HAS PREVIOUSLY BEEN APPROVED FOR PRELIMINARY ENGINEERING. PRELIMINARY ENGINEERING SPENDING HAS NOT OCCURRED AS QUICKLY AS ORIGINALLY ANTICIPATED. THEREFORE, THE CURRENT FUNDING AVAILABLE IN SFY 25 WILL BE DECREASED BY \$21,000,000.00 (\$8,400,000.00 STATEWIDE), (\$6,300,000.00 REGIONAL), (\$6,300,000.00 DIVISION) AND MADE AVAILABLE TO OTHER PROJECTS. THIS IS A CASH FLOW PROJECT WITH \$21,000,000.00 IN SFY 26 WITH 40% STATEWIDE (\$8,400,000.00), 30% REGIONAL (\$6,300,000.00), AND 30% DIVISION (\$6,300,000.00) TIER FUNDING.	\$0.00

K-25

TOWN / COUNTY DIVISION PROJ. CATEGORY	PROJECT DESCRIPTION	ESTIMATED COST
STATEWIDE M-0376 SW/REG/DIV	WBS 39406.1.3 STATEWIDE GEOTECHNICAL STUDIES AND INVESTIGATIONS TO COVER NON-PROJECT SPECIFIC WORK. \$8,399,561.19 HAS PREVIOUSLY BEEN APPROVED FOR PRELIMINARY ENGINEERING. ADDITIONAL FUNDS ARE REQUESTED USING 40% STATEWIDE (\$200,000.00), 30% REGIONAL (\$150,000.00) REGIONAL AND 30% DIVISION (\$150,000.00) TIER FUNDING.	\$500,000.00
STATEWIDE M-0539 SW/REG/DIV	WBS 49082.4.3 MITIGATION FOR YADKIN RIVER BASIN 01. \$14,550,000.00 HAS PREVIOUSLY BEEN APPROVED FOR WETLAND MITIGATION. ADDITIONAL FUNDS ARE REQUESTED USING 40% STATEWIDE (\$346,800.00), 30% REGIONAL (\$260,100.00), AND 30% DIVISION (\$260,100.00) TIER FUNDING.	\$867,000.00

K-26

BONUSALLOC STRATEGIC TRANSPORTATION INVESTMENTS	5 PROJECTS	\$3,150,759.00
DIVISION STRATEGIC TRANSPORTATION INVESTMENTS	36 PROJECTS	\$9,752,005.00
ECON DEV STRATEGIC TRANSPORTATION INVESTMENTS	20 PROJECTS	\$840,000.00
REG/DIV STRATEGIC TRANSPORTATION INVESTMENTS	1 PROJECTS	\$500,000.00
REGIONAL STRATEGIC TRANSPORTATION INVESTMENTS	33 PROJECTS	(\$28,469,140.00)
STATEWIDE STRATEGIC TRANSPORTATION INVESTMENTS	12 PROJECTS	\$5,514,497.39
SW/REG STRATEGIC TRANSPORTATION INVESTMENTS	1 PROJECTS	\$190,000.00
SW/REG/DIV STRATEGIC TRANSPORTATION INVESTMENTS	3 PROJECTS	\$1,367,000.00
STRATEGIC TRANSPORTATION INVESTMENTS	111 PROJECTS	(\$7,727,167.61)

NCDOT MARCH 2025 BOARD OF TRANSPORTATION AGENDA APPROVAL OF FUNDS FOR SPECIFIC FEDERAL - AID PROJECTS

TOWN/COUNTY PROJ. CATEGORY	PROJECT DESCRIPTION	ESTIMATED COST		
Division 1				
PASQUOTANK CO. BO-2420 EXEMPT	WBS 51134.1.1, FEDERAL NO. 5113401 WEEKSVILLE ROAD ACCESSIBILITY AND CONNECTIVITY PLAN IN ELIZABETH CITY. ENGINEERING AND DESIGN FOR MULTI-USE PATH AND SIDEWALKS / PATH ON WEEKSVILLE ROAD (NC 344). FUNDS ARE NEEDED FOR PRELIMINARY ENGINEERING. THIS IS A FEDERAL RAISE GRANT PROJECT.	\$2,000,000.00 Cost \$2,000,000.00 Fed.		
DARE CO. HS-2401I STATEWIDE	WBS 50973.3.10, FEDERAL NO. 5097311 US 158 AT SR 1206 (THE WOODS ROAD) / DOGWOOD TRAIL INTERSECTION IN KITTY HAWK. INSTALL CURB, GUTTER, RAMPS, AND CROSSWALKS. FUNDS ARE NEEDED FOR CONSTRUCTION.	\$113,000.00 Cost \$101,700.00 Fed. \$11,300.00 State		
CURRITUCK CO. HS-2401J STATEWIDE	WBS 50973.3.11, FEDERAL NO. 5097312 US 158 FROM SR 1186 (WALNUT ISLAND BOULEVARD) AND SR 1131 (POPLAR BRANCH ROAD). INSTALL PEDESTRIAN SIGNAL HEADS, CROSSWALKS, AND SIDEWALKS. FUNDS ARE NEEDED FOR CONSTRUCTION.	\$185,000.00 Cost \$166,500.00 Fed. \$18,500.00 State		
PASQUOTANK CO. HS-2401M EXEMPT	WBS 50973.3.14, FEDERAL NO. 5097313 NC 344 FROM TANGLEWOOD PARKWAY TO MOUNT EVEREST DRIVE IN ELIZABETH CITY. REMOVE PORTION OF MEDIAN ISLAND AND INSTALL PEDESTRIAN ACCOMMODATIONS. FUNDS ARE NEEDED FOR CONSTRUCTION.	\$90,000.00 Cost \$81,000.00 Fed. \$9,000.00 State		

NCDOT MARCH 2025 BOARD OF TRANSPORTATION AGENDA APPROVAL OF FUNDS FOR SPECIFIC FEDERAL - AID PROJECTS

TOWN/COUNTY PROJ. CATEGORY	PROJECT DESCRIPTION	ESTIMATED COST		
Division 2				
CARTERET CO. HS-2002AF REGIONAL	WBS 49300.3.35, FEDERAL NO. 4930007 US 70 FROM GLADYS TEASLEY LANE AND SR 1753 (ARTHUR FARM ROAD). CONSTRUCT REDUCED CONFLICT INTERSECTION INCLUDING MODIFICATION OF FIVE FULL-MOVEMENT MEDIAN OPENINGS. FUNDS ARE NEEDED FOR CONSTRUCTION.	\$940,000.00 Cost \$846,000.00 Fed. \$94,000.00 State		
LENOIR CO. HS-2002K REGIONAL	WBS 49300.3.14, FEDERAL NO. 0011046 NC 11 AT SR 1716 (HARVEY ROUSE ROAD); NC 11 AT NC 118 / SR 1091 (GRIFTON-HUGO ROAD); AND NC 11 AT SR 1714 (CREEK ROAD). \$1,235,000.00 HAS PREVIOUSLY BEEN APPROVED FOR CONSTRUCTION. ADDITIONAL FUNDS ARE REQUESTED.	\$70,000.00 Cost \$63,000.00 Fed. \$7,000.00 State		
BEAUFORT CO. W-5702I REGIONAL	WBS 44848.3.9, FEDERAL NO. HSIP-0264(065) US 264 AT NC 32. CONSTRUCT A ROUNDABOUT. \$4,863,708.00 HAS PREVIOUSLY BEEN APPROVED FOR CONSTRUCTION. ADDITIONAL FUNDS ARE REQUESTED.	\$25,000.00 Cost \$22,500.00 Fed. \$2,500.00 State		

TOWN/COUNTY PROJ. CATEGORY	PROJECT DESCRIPTION	ESTIMATED COST
	Division 3	
NEW HANOVER CO. HS-2003AK DIVISION	WBS 49303.2.38, FEDERAL NO. 4930338 SR 1301 (PRINCESS PLACE DRIVE) AT NORTH 30TH STREET IN WILMINGTON. UPGRADE TRAFFIC SIGNAL AND PAVEMENT MARKINGS AND INSTALL PEDESTRIAN SIGNALS. \$15,000.00 HAS PREVIOUSLY BEEN APPROVED FOR RIGHT OF WAY. ADDITIONAL FUNDS ARE REQUESTED.	\$73,000.00 Cost \$65,700.00 Fed. \$7,300.00 State
ONSLOW CO. R-5885A REGIONAL	WBS 48353.2.2, FEDERAL NO. 4835301 NC 24 (WEST CORBETT AVENUE). REPLACE CULVERT EAST OF WEST SHORE DRIVE. FUNDS ARE NEEDED FOR FULL RIGHT OF WAY.	\$345,000.00 Cost \$276,000.00 Fed. \$69,000.00 State
ONSLOW CO. R-5885A REGIONAL	WBS 48353.2.3, FEDERAL NO. 4835301 NC 24 (WEST CORBETT AVENUE). REPLACE CULVERT EAST OF WEST SHORE DRIVE. FUNDS ARE NEEDED FOR UTILITY RELOCATION.	\$84,000.00 Cost \$67,200.00 Fed. \$16,800.00 State
NEW HANOVER CO. U-5704 STATEWIDE	WBS 50114.1.FS1, FEDERAL NO. NHPP-0076(012) NC 132 (COLLEGE ROAD) AT US 76 (OLEANDER DRIVE) IN WILMINGTON. \$1,700,000.00 HAS PREVIOUSLY BEEN APPROVED FOR PRELIMINARY ENGINEERING. ADDITIONAL FUNDS ARE REQUESTED.	\$100,000.00 Cost \$80,000.00 Fed. \$20,000.00 State

M-4

TOWN/COUNTY PROJ. CATEGORY	PROJECT DESCRIPTION	ESTIMATED COST
	Division 4	
JOHNSTON CO. U-5726 DIVISION	WBS 54017.1.1, NHP-0301(36) US 301 / NC 39 / NC 96 FROM SR 1623 (BOOKER DAIRY ROAD) TO SR 2302 (RICKS ROAD). CONSTRUCT ACCESS MANAGEMENT IMPROVEMENTS. \$1,650,000.00 HAS PREVIOUSLY BEEN APPROVED FOR PRELIMINARY ENGINEERING. ADDITIONAL FUNDS ARE REQUESTED.	\$300,000.00 Cost \$240,000.00 Fed. \$60,000.00 State
JOHNSTON CO. W-5704E DIVISION	WBS 44850.1.5, FEDERAL NO. HSIP-1700(22) SR 1700 (COVERED BRIDGE ROAD) BETWEEN 0.1 MILE EAST OF SR 1003 (BUFFALO ROAD) AND 0.1 MILE WEST OF SR 2685 (HELENA LANE). \$1,018,000.00 HAS PREVIOUSLY BEEN APPROVED FOR PRELIMINARY ENGINEERING. ADDITIONAL FUNDS ARE REQUESTED.	\$150,000.00 Cost \$150,000.00 State

TOWN/COUNTY PROJ. CATEGORY	PROJECT DESCRIPTION	ESTIMATED COST
	Division 5	
WAKE CO. BL-0052 EXEMPT	WBS 50275.2.1, FEDERAL NO. 6107001 SR 6107 (NORTH MAIN STREET) FROM TRELLIS POINTE DRIVE TO ARBOR CREEK DRIVE IN HOLLY SPRINGS. COMPLETE SIDEWALK GAPS. FUNDS ARE NEEDED FOR FULL RIGHT OF WAY.	\$250,000.00 Cost \$200,000.00 Fed. \$50,000.00 Local
WAKE CO. BL-0091 EXEMPT	WBS 50780.3.1, FEDERAL NO. 5078011 HIGGINS GREENWAY - SHIRLEY DRIVE TO NORTH OF THE INTERSECTION OF WALNUT STREET AND SR1300 (KILDAIRE FARM ROAD) IN CARY. COMPLETE GAP OF GREENWAY TRAIL. FUNDS ARE NEEDED FOR CONSTRUCTION.	\$2,420,000.00 Cost \$1,936,000.00 Fed. \$484,000.00 Local
DURHAM CO. EB-6033AC DIVISION	WBS 48778.4.16, FEDERAL NO. 4877(416) SAFE ROUTE TO SCHOOL NON-INFRASTRUCTURE PROGRAM - DURHAM PUBLIC SCHOOLS. \$386,441.00 HAS BEEN PREVIOUSLY APPROVED. ADDITIONAL FUNDS ARE REQUESTED.	\$234,028.00 Cost \$187,222.00 Fed. \$46,806.00 Local
WAKE CO. EB-6048 DIVISION	WBS 49178.3.1, FEDERAL NO. 2346001 US 64 BUSINESS (WENDELL BOULEVARD) FROM NORTH OF SR 2346 (HANOR LANE) TO EAST OF SR 2353 (OLD WILSON ROAD) IN WENDELL. CONSTRUCT GEOMETRIC IMPROVEMENTS, SIDEWALK EXTENSION AND INSTALL PEDESTRIAN CROSSING AT SR 2329 (MARSHBURN ROAD). \$759,275.00 HAS PREVIOUSLY BEEN APPROVED FOR CONSTRUCTION. ADDITIONAL FUNDS ARE REQUESTED.	\$616,438.00 Cost \$493,150.00 Fed. \$123,288.00 Local

TOWN/COUNTY PROJ. CATEGORY	PROJECT DESCRIPTION	ESTIMATED COST
	Division 5	
WAKE CO. HL-0006 EXEMPT	WBS 49365.2.1, FEDERAL NO. 4936501 US 401, SR 1393 (HILLTOP-NEEDMORE ROAD) / SR 2751 (HILLTOP ROAD) / SR 2752 (AIR PARK ROAD) INTERSECTION AND SR 1375 (LAKE WHEELER ROAD) INTERSECTION IN FUQUAY-VARINA. CONVERT TO REDUCED-CONFLICT INTERSECTIONS AND REALIGN SR 2751 TO INTERSECTION OPPOSITE SR 1375. \$1,750,000.00 HAS PREVIOUSLY BEEN APPROVED FOR FULL RIGHT OF WAY. ADDITIONAL FUNDS ARE NEEDED TO COVER EXPENDITURES THAT HAVE OR WILL EXCEED THE PREVIOUSLY AUTHORIZED BUDGET. THIS IS A BONUS ALLOCATION PROJECT.	\$800,000.00 Cost \$640,000.00 Fed. \$160,000.00 State
WAKE CO. HL-0007 EXEMPT	WBS 49366.2.2, FEDERAL NO. 4936601 NC 55 AT SR 1191 (TECHNOLOGY DRIVE) / SR 6107 (EAST WILLIAMS STREET) IN APEX. CONVERT INTERSECTION TO INTERCHANGE OR ALTERNATIVE INTERSECTION. FUNDS ARE NEEDED FOR UTILITY RELOCATION. THIS IS A BONUS ALLOCATION PROJECT.	\$620,000.00 Cost \$496,000.00 Fed. \$124,000.00 State
WAKE CO. HL-0008Q EXEMPT	WBS 49367.2.12, FEDERAL NO. 4936712 SR 1390 (OPTIMIST FARM ROAD) AT SR 1386 (BELLS LAKE ROAD) INTERSECTION IN APEX. INTERSECTION IMPROVEMENTS. \$360,000.00 HAS PREVIOUSLY BEEN APPROVED FOR FULL RIGHT OF WAY. ADDITIONAL FUNDS ARE REQUESTED. THIS IS A BONUS ALLOCATION PROJECT.	\$620,000.00 Cost \$496,000.00 Fed. \$124,000.00 State
WAKE CO. HL-0140 DIVISION	WBS 51369.1.1, FEDERAL NO. 5136901 SR 5220 (JONES SAUSAGE ROAD) FROM SR 1004 (EAST GARNER ROAD) TO THE SOUTHERN BOUNDARY OF THE AMAZON FULFILLMENT CENTER IN GARNER. WIDEN ROADWAY TO 4-LANE DIVIDED FACILITY. FUNDS ARE NEEDED FOR PRELIMINARY ENGINEERING.	\$12,500.00 Cost \$10,000.00 Fed. \$2,500.00 Local

TOWN/COUNTY PROJ. CATEGORY	PROJECT DESCRIPTION	ESTIMATED COST
	Division 5	
WARREN CO. HS-2005O REGIONAL	WBS 49309.2.16, FEDERAL NO. 4930901 US 1 / US 158 AT SR 1237 (MASON DREWRY ROAD). INTERSECTION REALIGNMENT. FUNDS ARE NEEDED FOR FULL RIGHT OF WAY.	\$35,000.00 Cost \$31,500.00 Fed. \$3,500.00 State
DURHAM CO. U-4724 DIVISION	WBS 39083.2.1, FEDERAL NO. STP-0505(024) SR 1158 (CORNWALLIS ROAD) FROM SR 2295 (SOUTH ROXBORO STREET) TO SR 1127 (CHAPEL HILL ROAD) IN DURHAM. BICYCLE AND PEDESTRIAN FEATURES. \$1,008,000.00 HAS PREVIOUSLY BEEN APPROVED FOR RIGHT OF WAY. THIS IS A STRATEGIC TRANSPORTATION INVESTMENTS (STI) TRANSITION PROJECT.	\$1,040,000.00 Cost \$832,000.00 Fed. \$208,000.00 Local

TOWN/COUNTY PROJ. CATEGORY	PROJECT DESCRIPTION	ESTIMATED COST
	Division 6	
HOKE CO. EB-6033AF DIVISION	WBS 48778.4.19, FEDERAL NO. 4877(419) SAFE ROUTE TO SCHOOL NON-INFRASTRUCTURE PROGRAM - HOKE COUNTY HEALTH DEPARTMENT. 160,000.00 HAS PREVIOUSLY BEEN APPROVED. ADDITIONAL FUNDS ARE REQUESTED.	\$100,000.00 Cost \$80,000.00 Fed. \$20,000.00 Local
HARNETT CO. HB-0008 DIVISION	WBS 50348.1.1, FEDERAL NO. 1214(009) SR 1214 (MOUNT PISGAH CHURCH ROAD). REPLACE BRIDGE 420034 OVER UPPER LITTLE RIVER. \$305,000.00 HAS PREVIOUSLY BEEN APPROVED FOR PRELIMINARY ENGINEERING. ADDITIONAL FUNDS ARE REQUESTED.	\$30,000.00 Cost \$24,000.00 Fed. \$6,000.00 State
ROBESON CO. HN-0021 EXEMPT/REG.	WBS 51171.2.1, FEDERAL NO. 5117101 NC 71 AT SR 1001 (SHANNON ROAD). CONSTRUCT ROUNDABOUT. FUNDS ARE NEEDED FOR FULL RIGHT OF WAY.	\$250,000.00 Cost \$200,000.00 Fed. \$50,000.00 State
HARNETT, CUMBERLAND CO. HS-2406K REGIONAL	WBS 50978.3.12, FEDERAL NO. 5097811 US 301 FROM MILEPOST 0.00 TO 1.674 IN CUMBERLAND COUNTY AND FROM MILEPOST 6.171 TO 9.703 IN HARNETT COUNTY. INSTALL RUMBLE STRIPS AND PAVEMENT MARKINGS. FUNDS ARE NEEDED FOR CONSTRUCTION.	\$280,000.00 Cost \$252,000.00 Fed. \$28,000.00 State
ROBESON CO. HS-2406M REGIONAL	WBS 50978.3.14, FEDERAL NO. 5097813 NC 130 FROM MILEPOST 10.14 TO 22.23, AND SR 1003 FROM MILEPOST 5.785 TO 19.004. INSTALL RUMBLE STRIPS AND PAVEMENT MARKINGS. FUNDS ARE NEEDED FOR CONSTRUCTION.	\$1,110,000.00 Cost \$999,000.00 Fed. \$111,000.00 State

TOWN/COUNTY PROJ. CATEGORY	PROJECT DESCRIPTION	ESTIMATED COST
	Division 7	
GUILFORD CO. BL-0116 DIVISION	WBS 51193.1.1, FEDERAL NO. 5119301 ATLANTIC & YADKIN (A&Y) GREENWAY - HILL STREET TO ROLLINS ROAD. EXTEND GREENWAY. \$600,000.00 HAS PREVIOUSLY BEEN APPROVED FOR PRELIMINARY ENGINEERING. ADDITIONAL FUNDS ARE REQUESTED.	\$301,669.00 Cost \$241,335.00 Fed. \$60,334.00 Local
ORANGE CO. C-5179 EXEMPT	WBS 46240.3.1, FEDERAL NO. CMS-0703(25) SR 1750 (NORTH ESTES DRIVE) FROM NC 86 (MARTIN LUTHER KING, JR. BOULEVARD) TO CASWELL DRIVE, AND NC 86 TO ELLIOT ROAD IN CHAPEL HILL. CONSTRUCT SIDEWALKS, BIKE LANES AND MULTI-USE PATH. \$4,848,898.00 HAS PREVIOUSLY BEEN APPROVED FOR CONSTRUCTION. ADDITIONAL FUNDS ARE REQUESTED.	\$1,360,194.00 Cost \$1,088,155.00 Fed. \$272,039.00 Local
GUILFORD CO. C-5609F EXEMPT	WBS 43731.1.3, FEDERAL NO. CMAQ-0712(008) OAKDALE PEDESTRIAN IMPROVEMENTS. CONSTRUCT SIDEWALK BETWEEN CHIMNEY COURT AND JAMESTOWN OAKS DRIVE IN JAMESTOWN. \$105,261.00 HAS PREVIOUSLY BEEN APPROVED FOR PRELIMINARY ENGINEERING. ADDITIONAL FUNDS ARE NEEDED TO COVER EXPENDITURES THAT HAVE OR WILL EXCEED THE PREVIOUSLY AUTHORIZED BUDGET.	\$20,267.00 Cost \$16,213.00 Fed. \$4,054.00 Local
GUILFORD CO. C-5700 EXEMPT	WBS 46416.1.1, FEDERAL NO. CMS-0712(007) OAKDALE ROAD FROM EXISTING SIDEWALK EAST OF EAST MAIN STREET TO CHIMNEY COURT IN JAMESTOWN. EXTEND SIDEWALK. \$50,000.00 HAS PREVIOUSLY BEEN APPROVED FOR PRELIMINARY ENGINEERING. ADDITIONAL FUNDS ARE NEEDED TO COVER EXPENDITURES THAT HAVE OR WILL EXCEED THE PREVIOUSLY AUTHORIZED BUDGET.	\$3,491.00 Cost \$2,792.00 Fed. \$699.00 Local

TOWN/COUNTY PROJ. CATEGORY	PROJECT DESCRIPTION	ESTIMATED COST
	Division 7	
ORANGE CO. EB-6033AH DIVISION	WBS 48778.4.21, FEDERAL NO. 4877(421) SAFE ROUTE TO SCHOOL NON-INFRASTRUCTURE PROGRAM - TOWN OF CHAPEL HILL. \$264,160.00 HAS PREVIOUSLY BEEN APPROVED. ADDITIONAL FUNDS ARE REQUESTED.	\$141,600.00 Cost \$113,280.00 Fed. \$28,320.00 Local
GUILFORD CO. EB-6033AI DIVISION	WBS 48778.4.22, FEDERAL NO. 4877(422) SAFE ROUTE TO SCHOOL NON-INFRASTRUCTURE PROGRAM - CITY OF GREENSBORO. \$274,405.00 HAS PREVIOUSLY BEEN APPROVED. ADDITIONAL FUNDS ARE REQUESTED.	\$156,994.00 Cost \$125,595.00 Fed. \$31,399.00 Local

M-11

TOWN/COUNTY PROJ. CATEGORY	PROJECT DESCRIPTION	ESTIMATED COST
	Division 8	
CHATHAM CO. HS-2408A REGIONAL	WBS 50980.3.2, FEDERAL NO. 5098003 NC 751 FROM US 64 TO THE DURHAM COUNTY LINE, AND SR 1008 (FARRINGTON POINT ROAD) FROM SR 1972 (PEA RIDGE ROAD) TO THE ORANGE COUNTY LINE. INSTALL RUMBLE STRIPS. FUNDS ARE NEEDED FOR CONSTRUCTION.	\$750,000.00 Cost \$675,000.00 Fed. \$75,000.00 State

TOWN/COUNTY PROJ. CATEGORY	PROJECT DESCRIPTION	ESTIMATED COST
	Division 10	
MECKLENBURG CO. EB-6052 DIVISION	WBS 49221.2.1, FEDERAL NO. 1003191 W.T. HARRIS BOULEVARD, FROM NORTH TRYON STREET TO J.W. CLAY BOULEVARD. CONSTRUCT SHARED-USE PATH. FUNDS ARE NEEDED FOR FULL RIGHT OF WAY.	\$400,000.00 Cost \$240,000.00 Fed. \$160,000.00 Local
MECKLENBURG CO. I-6052 STATEWIDE	WBS 48234.3.1, FEDERAL NO. 0277022 I-277 (BROOKSHIRE FREEWAY) FROM WEST OF I-77 TO EAST OF I-77. (COMBINED WITH 15BPR.35). \$14,800,000.00 HAS PREVIOUSLY BEEN APPROVED FOR CONSTRUCTION. ADDITIONAL FUNDS ARE NEEDED TO COVER EXPENDITURES THAT HAVE OR WILL EXCEED THE PREVIOUSLY AUTHORIZED BUDGET.	\$1,500,000.00 Cost \$1,200,000.00 Fed. \$300,000.00 State
MECKLENBURG CO. W-5710S DIVISION	WBS 44856.3.19, FEDERAL NO. HSIP-2108(002) SR 2108 (SUNSET AVENUE) AT SR 2019 (PEACHTREE ROAD) IN CHARLOTTE. \$800,000.00 HAS PREVIOUSLY BEEN APPROVED FOR CONSTRUCTION. ADDITIONAL FUNDS ARE REQUESTED.	\$75,000.00 Cost \$67,500.00 Fed. \$7,500.00 State

TOWN/COUNTY PROJ. CATEGORY	PROJECT DESCRIPTION	ESTIMATED COST
	Division 11	
WATAUGA CO. B-5979 DIVISION	WBS 47431.3.1, FEDERAL NO. STP-1104(020) REPLACE BRIDGE 940346 OVER SOUTH FORK NEW RIVER ON HUNTING HILLS LANE. FUNDS ARE NEEDED FOR CONSTRUCTION.	\$4,300,000.00 Cost \$3,440,000.00 Fed. \$860,000.00 Local
SURRY CO. EB-6033AJ DIVISION	WBS 48778.4.23, FEDERAL NO. 4877(423) SAFE ROUTE TO SCHOOL NON-INFRASTRUCTURE PROGRAM - MOUNT AIRY CITY SCHOOLS. \$176,120.00 HAS PREVIOUSLY BEEN APPROVED. ADDITIONAL FUNDS ARE REQUESTED.	\$84,075.00 Cost \$67,260.00 Fed. \$16,815.00 Local
ASHE CO. HB-0044 DIV/EX	WBS 50714.1.1, FEDERAL NO. FBRG111 REPLACE BRIDGE 040093 OVER NORTH FORK NEW RIVER ON SR 1644. \$208,530.00 HAS PREVIOUSLY BEEN APPROVED FOR PRELIMINARY ENGINEERING. ADDITIONAL FUNDS ARE REQUESTED. THIS IS A FEDERAL RAISE GRANT PROJECT.	\$260,000.00 Cost \$260,000.00 Fed.
ASHE CO. HB-0045 DIV/EX	WBS 50715.1.1, FEDERAL NO. FBRG111 REPLACE BRIDGE 040183 OVER CRANBERRY CREEK ON SR 1609. \$139,020.00 HAS PREVIOUSLY BEEN APPROVED FOR PRELIMINARY ENGINEERING. ADDITIONAL FUNDS ARE REQUESTED. THIS IS A FEDERAL RAISE GRANT PROJECT.	\$240,000.00 Cost \$240,000.00 Fed.
ASHE CO. HB-0046 DIV/EX	WBS 50716.1.1, FEDERAL NO. FBRG111 SR 1105, REPLACE BRIDGE 040226 OVER SOUTH FORK NEW RIVER. \$180,730.00 HAS PREVIOUSLY BEEN APPROVED FOR PRELIMINARY ENGINEERING. ADDITIONAL FUNDS ARE REQUESTED. THIS IS A FEDERAL RAISE GRANT PROJECT.	\$225,000.00 Cost \$225,000.00 Fed.
ASHE CO. HB-0047 DIV-EX	WBS 50717.2.1, FEDERAL NO. FBRG111 SR 1528, REPLACE BRIDGE 040304 OVER HELTON CREEK. FUNDS ARE NEEDED FOR FULL RIGHT OF WAY. THIS IS A FEDERAL RAISE GRANT PROJECT.	\$210,000.00 Cost \$210,000.00 Fed.

TOWN/COUNTY PROJ. CATEGORY	PROJECT DESCRIPTION	ESTIMATED COST
	Division 11	
ASHE CO. HB-0048 DIV/EX	WBS 50718.1.1, FEDERAL NO. FBRG111 SR 1606, REPLACE BRIDGE 040343 OVER CRANBERRY CREEK. \$139,020.00 HAS PREVIOUSLY BEEN APPROVED FOR PRELIMINARY ENGINEERING. ADDITIONAL FUNDS ARE REQUESTED. THIS IS A FEDERAL RAISE GRANT PROJECT.	\$225,000.00 Cost \$225,000.00 Fed.
ASHE CO. HB-0049 DIV/EX	WBS 50719.1.1, FEDERAL NO. FBRG111 SR 1602, REPLACE BRIDGE 040351 OVER SOUTH FORK NEW RIVER. \$278,045.00 HAS PREVIOUSLY BEEN APPROVED FOR PRELIMINARY ENGINEERING. ADDITIONAL FUNDS ARE REQUESTED. THIS IS A FEDERAL RAISE GRANT PROJECT.	\$130,000.00 Cost \$130,000.00 Fed.
ASHE CO. HB-0050 DIV/EX	WBS 50720.1.1, FEDERAL NO. FBRG111 SR 1563, REPLACE BRIDGE 040463 OVER NORTH FORK NEW RIVER. \$278,045.00 HAS PREVIOUSLY BEEN APPROVED FOR PRELIMINARY ENGINEERING. ADDITIONAL FUNDS ARE REQUESTED. THIS IS A FEDERAL RAISE GRANT PROJECT.	\$125,000.00 Cost \$125,000.00 Fed.
ASHE CO. HB-0051 DIV/EX	WBS 50721.1.1, FEDERAL NO. FBRG111 REPLACE BRIDGE 040466 OVER THE SOUTH FORK NEW RIVER ON SR 1159. \$208,530.00 HAS PREVIOUSLY BEEN APPROVED FOR PRELIMINARY ENGINEERING. ADDITIONAL FUNDS ARE REQUESTED. THIS IS A FEDERAL RAISE GRANT PROJECT.	\$85,000.00 Cost \$85,000.00 Fed.
ASHE CO. HB-0052 DIV/EX	WBS 50722.1.1, FEDERAL NO. FBRG111 SR 1104, REPLACE BRIDGE 040477 OVER SOUTH FORK NEW RIVER. \$180,730.00 HAS PREVIOUSLY BEEN APPROVED FOR PRELIMINARY ENGINEERING. ADDITIONAL FUNDS ARE REQUESTED. THIS IS A FEDERAL RAISE GRANT PROJECT.	\$200,000.00 Cost \$200,000.00 Fed.

TOWN/COUNTY PROJ. CATEGORY	PROJECT DESCRIPTION	ESTIMATED COST
	Division 11	
ASHE CO. HB-0053 DIV/EX	WBS 50723.1.1, FEDERAL NO. FBRG111 REPLACE BRIDGE 040480 OVER THE NORTH FORK NEW RIVER ON SR 1126. \$125,120.00 HAS PREVIOUSLY BEEN APPROVED FOR PRELIMINARY ENGINEERING. ADDITIONAL FUNDS ARE REQUESTED. THIS IS A FEDERAL RAISE GRANT PROJECT.	\$300,000.00 Cost \$300,000.00 Fed.
ASHE CO. HB-0054 DIV/EX	WBS 50724.1.1, FEDERAL NO. FBRG111 SR 1222, REPLACE BRIDGE 040509 OVER SOUTH FORK NEW RIVER. \$278,045.00 HAS PREVIOUSLY BEEN APPROVED FOR PRELIMINARY ENGINEERING. ADDITIONAL FUNDS ARE REQUESTED. THIS IS A FEDERAL RAISE GRANT PROJECT.	\$115,000.00 Cost \$115,000.00 Fed.
AVERY CO. HB-0055 DIV/EX	WBS 50725.1.1, FEDERAL NO. FBRG111 SR 1326, REPLACE BRIDGE 050091 OVER ELK RIVER. \$139,020.00 HAS PREVIOUSLY BEEN APPROVED FOR PRELIMINARY ENGINEERING. ADDITIONAL FUNDS ARE REQUESTED. THIS IS A FEDERAL RAISE GRANT PROJECT.	\$265,000.00 Cost \$265,000.00 Fed.
CALDWELL CO. HB-0057 DIV/EX	WBS 50727.1.1, FEDERAL NO. FBRG111 REPLACE BRIDGE 130185 OVER JOHNS RIVER ON SR 1356. \$139,020.00 HAS PREVIOUSLY BEEN APPROVED FOR PRELIMINARY ENGINEERING. ADDITIONAL FUNDS ARE REQUESTED. THIS IS A FEDERAL RAISE GRANT PROJECT.	\$320,000.00 Cost \$320,000.00 Fed.
CALDWELL CO. HB-0058 DIV/EX	WBS 50728.1.1, FEDERAL NO. FBRG111 REPLACE BRIDGE 130186 OVER JOHNS RIVER ON SR 1356. \$139,020.00 HAS PREVIOUSLY BEEN APPROVED FOR PRELIMINARY ENGINEERING. ADDITIONAL FUNDS ARE REQUESTED. THIS IS A FEDERAL RAISE GRANT PROJECT.	\$320,000.00 Cost \$320,000.00 Fed.

TOWN/COUNTY PROJ. CATEGORY	PROJECT DESCRIPTION	ESTIMATED COST
	Division 11	
CALDWELL CO. HB-0059 DIV/EX	WBS 50729.1.1, FEDERAL NO. FBRG111 REPLACE BRIDGE 130275 OVER JOHNS RIVER ON SR 1356. \$139,020.00 HAS PREVIOUSLY BEEN APPROVED FOR PRELIMINARY ENGINEERING. ADDITIONAL FUNDS ARE REQUESTED. THIS IS A FEDERAL RAISE GRANT PROJECT.	\$310,000.00 Cost \$310,000.00 Fed.
CALDWELL CO. HB-0060 DIV/EX	WBS 50730.1.1, FEDERAL NO. FBRG111 SR 1356, REPLACE BRIDGE 130317 OVER JOHNS RIVER. \$180,730.00 HAS PREVIOUSLY BEEN APPROVED FOR PRELIMINARY ENGINEERING. ADDITIONAL FUNDS ARE REQUESTED. THIS IS A FEDERAL RAISE GRANT PROJECT.	\$280,000.00 Cost \$280,000.00 Fed.
WATAUGA CO. HB-0062 DIV/EX	WBS 50732.1.1, FEDERAL NO. FBRG111 REPLACE BRIDGE 940319 OVER THE WATAUGA RIVER ON SR 1594. \$139,020.00 HAS PREVIOUSLY BEEN APPROVED FOR PRELIMINARY ENGINEERING. ADDITIONAL FUNDS ARE REQUESTED. THIS IS A FEDERAL RAISE GRANT PROJECT.	\$275,000.00 Cost \$275,000.00 Fed.
WILKES CO. HB-0063 DIV/EX	WBS 50733.1.1, FEDERAL NO. FBRG111 SR 1559, REPLACE BRIDGE 960341 OVER MID FORK REDDIES RIVER. \$139,020.00 HAS PREVIOUSLY BEEN APPROVED FOR PRELIMINARY ENGINEERING. ADDITIONAL FUNDS ARE REQUESTED. THIS IS A FEDERAL RAISE GRANT PROJECT.	\$315,000.00 Cost \$315,000.00 Fed.
WILKES CO. HB-0064 DIV/EX	WBS 50734.1.1, FEDERAL NO. FBRG111 REPLACE BRIDGE 960655 OVER WINGLER CREEK ON SR 1567. \$111,220.00 HAS PREVIOUSLY BEEN APPROVED FOR PRELIMINARY ENGINEERING. ADDITIONAL FUNDS ARE REQUESTED. THIS IS A FEDERAL RAISE GRANT PROJECT.	\$310,000.00 Cost \$310,000.00 Fed.

TOWN/COUNTY PROJ. CATEGORY	PROJECT DESCRIPTION	ESTIMATED COST
	Division 11	
WILKES CO. HB-0066 DIV/EX	WBS 50736.1.1, FEDERAL NO. FBRG111 SR 1355, REPLACE BRIDGE 960340 OVER SOUTH FORK REDDIES RIVER. \$139,020.00 HAS PREVIOUSLY BEEN APPROVED FOR PRELIMINARY ENGINEERING. ADDITIONAL FUNDS ARE REQUESTED. THIS IS A FEDERAL RAISE GRANT PROJECT.	\$300,000.00 Cost \$300,000.00 Fed.
ALLEGHANY CO. HB-0067 DIV/EX	WBS 50737.1.1, FEDERAL NO. FBRG111 REPLACE BRIDGE 020082 OVER BRUSH CREEK ON SR 1433. \$139,020.00 HAS PREVIOUSLY BEEN APPROVED FOR PRELIMINARY ENGINEERING. ADDITIONAL FUNDS ARE REQUESTED. THIS IS A FEDERAL RAISE GRANT PROJECT.	\$260,000.00 Cost \$260,000.00 Fed.
WILKES CO. HS-2411A DIVISION	WBS 50983.3.2, FEDERAL NO. 5098301 SR 1143 (NEW BROWNS FORD ROAD), BRIDGE 960093 OVER YADKIN RIVER. INSTALL GUARDRAIL. FUNDS ARE NEEDED FOR CONSTRUCTION.	\$36,000.00 Cost \$32,400.00 Fed. \$3,600.00 State
DIVISIONWIDE HS-2411B STATEWIDE	WBS 50983.3.3, FEDERAL NO. 5098302 I-77, VARIOUS LOCATIONS IN YADKIN AND SURRY COUNTIES. UPGRADE GUARDRAIL END UNITS. FUNDS ARE NEEDED FOR CONSTRUCTION.	\$152,000.00 Cost \$136,800.00 Fed. \$15,200.00 State

TOWN/COUNTY PROJ. CATEGORY	PROJECT DESCRIPTION	ESTIMATED COST
	Division 12	
IREDELL, CATAWBA CO. R-2307B REGIONAL	WBS 37944.2.4, FEDERAL NO. STP-0150(036) NC 150 FROM SR 1840 (GREENWOOD ROAD) IN CATAWBA COUNTY TO US 21 IN IREDELL COUNTY. WIDEN ROADWAY. NC 150 FROM SR 1840 TO SR 1303 (PERTH ROAD) / SR 1180 (DOOLIE ROAD) WILL BE WIDENED TO FOUR LANES. NC 150 FROM SR 1303 / SR 1180 TO US 21 WILL BE WIDENED TO SIX LANES. (INCLUDES I-5717). \$112,075,888.00 HAS PREVIOUSLY BEEN APPROVED FOR RIGHT OF WAY. ADDITIONAL FUNDS ARE REQUESTED.	\$1,000,000.00 Cost \$800,000.00 Fed. \$200,000.00 State
IREDELL, CATAWBA CO. R-2307B REGIONAL	WBS 37944.1.FR5, FEDERAL NO. STP-0150(036) NC 150 FROM SR 1840 (GREENWOOD ROAD) IN CATAWBA COUNTY TO US 21 IN IREDELL COUNTY. WIDEN ROADWAY. NC 150 FROM SR 1840 TO SR 1303 (PERTH ROAD) / SR 1180 (DOOLIE ROAD) WILL BE WIDENED TO FOUR LANES. NC 150 FROM SR 1303 / SR 1180 TO US 21 WILL BE WIDENED TO SIX LANES. (INCLUDES I-5717). \$9,655,494.46 HAS PREVIOUSLY BEEN APPROVED FOR PRELIMINARY ENGINEERING. ADDITIONAL FUNDS ARE REQUESTED.	\$250,000.00 Cost \$200,000.00 Fed. \$50,000.00 State
MULTIPLE COUNTIES U-4700A STATEWIDE	WBS 35993.1.7, FEDERAL NO. NHP-0321(039) US 321 FROM US 70 IN HICKORY TO US 321A IN CATAWBA, BURKE, AND CALDWELL COUNTIES. \$13,888,263.00 HAS PREVIOUSLY BEEN APPROVED FOR PRELIMINARY ENGINEERING. ADDITIONAL FUNDS ARE REQUESTED.	\$1,650,000.00 Cost \$1,320,000.00 Fed. \$330,000.00 State

M-19

TOWN/COUNTY PROJ. CATEGORY	PROJECT DESCRIPTION	ESTIMATED COST
	Division 13	
BUNCOMBE, MADISON CO. A-0010A REGIONAL	WBS 32573.1.9, FEDERAL NO. NHF-026-1(87)30 I-26 (US 19/ US 23) FROM I-240 IN ASHEVILLE TO TENNESSEE STATE LINE AT SAMS GAP. \$5,427,029.00 HAS PREVIOUSLY BEEN APPROVED FOR PRELIMINARY ENGINEERING. ADDITIONAL FUNDS ARE NEEDED TO COVER EXPENDITURES THAT HAVE OR WILL EXCEED THE PREVIOUSLY AUTHORIZED BUDGET.	\$400,000.00 Cost \$320,000.00 Fed. \$80,000.00 State

TOWN/COUNTY PROJ. CATEGORY	PROJECT DESCRIPTION	ESTIMATED COST
	Division 14	
HAYWOOD CO. HB-0023 DIVISION	WBS 50345.2.2, FEDERAL NO. 5034501 REPLACE BRIDGE 430169 OVER WEST FORK PIGEON RIVER AND BRIDGE 430170 OVER EAST FORK PIGEON RIVER ON SR 1876 (SONOMA ROAD / MAX THOMPSON ROAD). FUNDS ARE NEEDED FOR UTILITY RELOCATION.	\$300,000.00 Cost \$240,000.00 Fed. \$60,000.00 State
HAYWOOD CO. HS-2014K REGIONAL	WBS 49336.1.12, FEDERAL NO. 0019069 US 19 AT HOLSTON VILLAGE ROAD AND US 19 AT SR 1197 (GOLF COURSE ROAD). UPGRADE INTERSECTIONS. \$13,200.00 HAS PREVIOUSLY BEEN APPROVED FOR PRELIMINARY ENGINEERING. ADDITIONAL FUNDS ARE NEEDED TO COVER EXPENDITURES THAT HAVE OR WILL EXCEED THE PREVIOUSLY AUTHORIZED BUDGET.	\$15,000.00 Cost \$13,500.00 Fed. \$1,500.00 State
HAYWOOD CO. HS-2014Y REGIONAL	WBS 49336.1.26, FEDERAL NO. 4933603 US 19 (DELLWOOD ROAD) AT NORTH LAKESHORE DRIVE. INSTALL TRAFFIC SIGNAL WITH PEDESTRIAN SIGNALS, CROSSWALKS, SIDEWALK, AND CURB RAMPS. \$20,000.00 HAS PREVIOUSLY BEEN APPROVED FOR PRELIMINARY ENGINEERING. ADDITIONAL FUNDS ARE NEEDED TO COVER EXPENDITURES THAT HAVE OR WILL EXCEED THE PREVIOUSLY AUTHORIZED BUDGET.	\$10,000.00 Cost \$9,000.00 Fed. \$1,000.00 State

M-21

NCDOT MARCH 2025 BOARD OF TRANSPORTATION AGENDA APPROVAL OF FUNDS FOR SPECIFIC FEDERAL - AID PROJECTS

TOWN/COUNTY PROJ. CATEGORY	PROJECT DESCRIPTION	ESTIMATED COST
	Statewide	
DIVISIONWIDE EB-6033AE DIVISION	WBS 48778.4.18, FEDERAL NO. 4877(418) SAFE ROUTE TO SCHOOL NON-INFRASTRUCTURE PROGRAM - KERR-TAR REGIONAL COUNCIL OF GOVERNMENTS. \$160,000.00 HAS PREVIOUSLY BEEN APPROVED. ADDITIONAL FUNDS ARE REQUESTED.	\$100,000.00 Cost \$80,000.00 Fed. \$20,000.00 Local
MULTIPLE COUNTIES P-2918 EXEMPT	WBS 42801.3.F2, FEDERAL NO. CMS-000S(781) CAROLINIAN / PIEDMONT BETWEEN CHARLOTTE AND RALEIGH CONTINUED OPERATION OF 3RD DAILY FREQUENCY RUN IN MECKLENBURG, ALAMANCE, DURHAM, ORANGE, GUILFORD, CABARRUS, ROWAN, AND DAVIDSON COUNTIES . \$63,295,968.00 HAS PREVIOUSLY BEEN APPROVED FOR CONSTRUCTION. ADDITIONAL FUNDS ARE REQUESTED.	\$9,038,627.00 Cost \$7,230,901.00 Fed. \$1,807,726.00 State
STATEWIDE SR-5001 DIVISION	WBS 40924.1.42, FEDERAL NO. SRS-000S(490) SAFE ROUTES TO SCHOOL PROGRAM. PROJECTS TO IMPROVE SAFETY AND REDUCE TRAFFIC, FUEL COMSUMPTION AND AIR POLLUTION IN THE VICINITY OF SCHOOLS. ADDITIONAL FUNDS ARE REQUESTED FOR THE ON-GOING BICYCLE HELMET INITIATIVE / BICYCLE HELMETS PROGRAM.	\$140,334.00 Cost \$112,267.00 Fed. \$28,067.00 State

ITEM M SUMMARY - 73 PROJECTS - (TOTAL FEDERAL AND STATE) \$37,759,963.00

STIP ADDITIONS

DIVISION 2 * BL-0155 PITT PROJ.CATEGORY EXEMPT	GREENVILLE COMMUNITY CENTER PATHWAY, 4TH STREET TO 3RD STREET; ALONG SOUTH SIDE OF 3RD STREET TO MEMORIAL DRIVE. CONSTRUCT MULTI-USE PATH, SIDEWALK, AND INSTALL ROADWAY LIGHTING. ADD PROJECT AT THE REQUEST OF THE MPO.	ENGINEERING RIGHT-OF-WAY UTILITIES CONSTRUCTION	FY 2026	\$65,000 \$16,000 \$16,000 \$4,000 \$2,000 \$1,000 \$181,000 \$45,000 \$330,000	(CRPDA) (L(M)) (CRPDA) (L(M)) (CRPDA) (L(M)) (CRPDA) (L(M)) (CRPDA) (L(M))
* BL-0156 PITT PROJ.CATEGORY EXEMPT	ARLINGTON BOULEVARD, HOOKER ROAD TO EVANS PARK IN GREENVILLE. CONSTRUCT SIDEWALK. ADD PROJECT AT THE REQUEST OF THE MPO.	ENGINEERING RIGHT-OF-WAY UTILITIES CONSTRUCTION	FY 2026	\$54,000 \$14,000 \$56,000 \$14,000 \$32,000 \$8,000 \$108,000 \$27,000 \$313,000	(CRPDA) (L(M)) (CRPDA) (L(M)) (CRPDA) (L(M)) (CRPDA) (L(M))
DIVISION 5 * HN-0038 WAKE PROJ.CATEGORY EXEMPT	NCSU CLEAN ENERGY TECHNOLOGY CENTER, CLEAN FUELS AND ADVANCED TECHNOLOGIES (CFAT). ADD PROJECT AT THE REQUEST OF THE OFFICE OF STRATEGIC INITIATIVES.	IMPLEMENTATION	FY 2025 - \$1	4,744,000 1,186,000 5,930,000	(CMAQ) (L(M))
DIVISION 9 * BN-0030 FORSYTH PROJ.CATEGORY EXEMPT	VARIOUS, GREENWAYS IN WINSTON-SALEM. INSTALL WAYFINDING SIGNS. ADD PROJECT AT THE REQUEST OF THE OFFICE OF STRATEGIC INITIATIVES.	ENGINEERING CONSTRUCTION	FY 2026	\$8,000 \$2,000 \$504,000 <u>\$126,000</u> \$640,000	(CMAQ) (L(M)) (CMAQ) (L(M))
DIVISION 10 TM-0064 MECKLENBURG PROJ.CATEGORY PUBLIC TRANS	CHARLOTTE AREA TRANSIT SYSTEM, IMPROVE BUS STOPS FOR ENHANCED MOBILITY OF SENIORS AND INDIVIDUALS LIVING WITH DISABILITIES. ADD PROJECT AT THE REQUEST OF THE MPO.	CAPITAL	FY 2026 - FY 2026	\$58,000 \$232,000 \$40,000 \$160,000 \$490,000	(L) (5310) (L) (5310)

^{*} INDICATES FEDERAL AMENDMENT

STIP ADDITIONS

DIV	/IS	M	I 10

TM-0065	CHARLOTTE AREA TRANSIT SYSTEM, ACQUIRE NEW	CAPITAL	FY 2027 -	\$2,000,000	(DP)
MECKLENBURG	LIGHT RAIL VEHICLES.		FY 2027 -	\$290,000	(L)
PROJ.CATEGORY	ADD PROJECT AT THE REQUEST OF THE MPO.		FY 2027 -	\$1,160,000	(5307)
PUBLIC TRANS			FY 2028 -	\$9,900,000	(L)
. 022.0			FY 2028	\$38,000,000	(5307)
				\$51,350,000	

STIP MODIFICATIONS

ח	IV	IS	വ	N	1

HO-0023	SR 1202 (HICKORY FORK ROAD), OVER PEMBROKE	ENGINEERING	FY 2025 -	\$79,000	(DP)
CHOWAN	CREEK IN CHOWAN COUNTY. REPLACE CULVERT BP-		FY 2025 -	\$21,000	(HF(M))
PROJ.CATEGORY	021-2074.	RIGHT-OF-WAY	FY 2026 -	\$118,000	(DP)
EXEMPT	RENAME CURRENT STIP ID BO-0023 TO HO-0023. DP		FY 2026 -	\$32,000	(HF(M))
	FUNDS REPRESENT CULVERT AQUATIC ORGANISM	CONSTRUCTION	FY 2026 -	\$275,000	(DP)
	PASSAGE GRANT FUNDS - FFY22.		FY 2026	\$75,000	(HF(M))
				\$600,000	

DIVISION 2

* R-5943	US 13, SR 1104 (HULL ROAD). UPGRADE	RIGHT-OF-WAY	FY 2026 -	\$94,000	(BGLT5)
GREENE	INTERSECTION.		FY 2027 -	\$1,316,000	(BGLT5)
PROJ.CATEGORY	TO ALLOW ADDITIONAL TIME FOR PLANNING AND		FY 2028 -	\$1,316,000	(BGLT5)
DIVISION	DESIGN, DELAY RIGHT-OF-WAY AND UTILITIES FROM		FY 2029 -	\$987,000	(BGLT5)
2	FY 25 TO FY 26. COST INCREASE EXCEEDING \$2		FY 2030 -	\$987,000	(BGLT5)
	MILLION AND 25% THRESHOLDS.	UTILITIES	FY 2026 -	\$600,000	(BGLT5)
		CONSTRUCTION	FY 2028 -	\$5,145,000	(BGLT5)
			FY 2029	\$5,355,000	(BGLT5)
				\$15,800,000	

DIVISION 3

PROJ.CATEGORY	COST INCREASE EXCEEDING \$2 MILLION AND 25%			\$4,400,000	
SAMPSON	REHABILITATE RUNWAY.		FY 2026 -	\$3,400,000	(T)
AV-5823	CLINTON SAMPSON COUNTY AIRPORT (CTZ),	CONSTRUCTION	FY 2025 -	\$1,000,000	(T)

DIVISION THRESHOLDS.

* EB-5982	NC 211 (NORTH HOWE STREET), EAST OWEN STREET	CONSTRUCTION	FY 2025 -	\$140,000	(TA5T50)
BRUNSWICK	TO DOSHER HOSPITAL IN SOUTHPORT. CONSTRUCT		FY 2025 -	\$35,000	(L)
PROJ.CATEGORY	SIDEWALK.			\$175,000	

DIVISION REMOVE RIGHT-OF-WAY PHASE AT THE REQUEST OF

DIVISION.

^{*} INDICATES FEDERAL AMENDMENT

DIVISION 3 U-5950 ONSLOW PROJ.CATEGORY REGIONAL	US 17 BUSINESS (MARINE BOULEVARD), SR 1336 (HENDERSON DRIVE). IMPROVE INTERSECTION. TO COORDINATE WITH HS-2003AJ, ACCELERATE CONSTRUCTION FROM FY 27 TO FY 26.	RIGHT-OF-WAY UTILITIES CONSTRUCTION	FY 2025 - FY 2025 - FY 2026 - FY 2027 -	\$100,000 \$200,000 \$315,000 \$1,185,000 \$1,800,000	(BG50200) (BG50200) (BG50200) (BG50200)
DIVISION 4 * B-6050 JOHNSTON PROJ.CATEGORY DIVISION	SR 2137 (PITTMAN ROAD), SR 2130 (EAST MAIN STREET), SR 2339 (BAGLEY ROAD), REPLACE BRIDGE 500109 ON SR 2137 (PITTMAN ROAD) OVER I-95, BRIDGE 500110 ON SR 2130 (EAST MAIN STREET) OVER I-95, AND BRIDGE 500112 ON SR 2339 (BAGLEY ROAD) OVER I-95. COST INCREASE EXCEEDING \$2 MILLION AND 25% THRESHOLDS.	RIGHT-OF-WAY UTILITIES CONSTRUCTION	FY 2028 - FY 2029 -	\$43,000 \$517,000 \$517,000 \$517,000 \$506,000 \$3,050,000 \$3,050,000 \$26,282,000 \$31,533,000 \$22,300,000 \$11,484,000 \$99,799,000	(BFP) (BFP) (BFP) (BFP) (BFP) (BFP) (BFP) (BFP) (BFP) (BFP) (BFP)
* EB-5763 EDGECOMBE NASH PROJ.CATEGORY DIVISION	ROCKY MOUNT, US 301 BUSINESS, RIVER DRIVE TO MONK STREET IN ROCKY MOUNT. CONVERT ABANDONED RAILROAD TO MULTI-USE PATH. TO REFLECT THE LATEST DELIVERY SCHEDULE, DELAY RIGHT-OF-WAY FROM FY 25 TO FY 27 AND CONSTRUCTION FROM FY 26 TO FY 28.	RIGHT-OF-WAY CONSTRUCTION	FY 2027 - FY 2027 - FY 2028 - FY 2028 -	\$240,000 \$60,000 \$1,200,000 \$300,000 \$1,800,000	(TA50200) (L(M)) (TA50200) (L(M))
EB-5850 WAYNE PROJ.CATEGORY DIVISION	GOLDSBORO, BERKELEY BOULEVARD, US 70 BUSINESS (EAST ASH STREET) TO SR 1900 (ELM STREET) IN GOLDSBORO. CONSTRUCT SIDEWALK ON EAST SIDE. TO REFLECT THE LATEST DELIVERY SCHEDULE, DELAY PRELIMINARY ENGINEERING FROM FY 24 TO FY 25 AND UTILITIES FROM FY 25 TO FY 26.	ENGINEERING UTILITIES CONSTRUCTION	FY 2025 - FY 2025 - FY 2026 - FY 2026 - FY 2026 -	\$15,000 \$4,000 \$160,000 \$40,000 \$960,000 \$240,000 \$1,419,000	(TA50200) (L(M)) (TA50200) (L(M)) (TA50200) (L(M))

^{*} INDICATES FEDERAL AMENDMENT

DIVISION 5 HL-0008I WAKE PROJ.CATEGORY EXEMPT	SR 1006 (OLD STAGE ROAD), SR 1006 (OLD STAGE ROAD) AND SR 2736 (ROCK SERVICE STATION ROAD) INTERSECTION IMPROVEMENTS TO ALLOW ADDITIONAL TIME FOR UTILITIES RELOCATION, DELAY CONSTRUCTION FROM FY 25 TO FY 26.	RIGHT-OF-WAY UTILITIES CONSTRUCTION	FY 2025 - \$1,526,000 FY 2026 - \$310,000 FY 2027 - \$350,000 FY 2026 - \$93,000 FY 2027 - \$5,385,000 FY 2028 - \$3,822,000 \$11,796,000	(BA) (BA) (BA) (BA) (BA) (BA) (BA)
HL-0008J WAKE PROJ.CATEGORY EXEMPT	NC 50, NC 50 (BENSON ROAD) AT SR 2728 (RAND ROAD) AND SR 2711 (BUFFALOE ROAD). INTERSECTION IMPROVEMENTS, INCLUDING WIDENING OF BENSON ROAD BETWEEN RAND ROAD AND BUFFALOE ROAD. TO REFLECT LATEST DELIVERY SCHEDULE. ACCELERATE UTILITIES FROM FY 26 TO FY 25.	RIGHT-OF-WAY UTILITIES CONSTRUCTION	FY 2025 - \$1,500,000 FY 2025 - \$100,000 FY 2026 - \$3,838,000 FY 2027 - \$6,521,000 FY 2028 - \$3,942,000 \$15,901,000	(BGBA) (BGBA) (BGBA) (BGBA) (BGBA)
HL-0042 WAKE PROJ.CATEGORY EXEMPT	SR 1110 / SR 5056 (JUDD PARKWAY), NC 55 (BROAD STREET) INTERSECTION IN FUQUAY-VARINA. CONSTRUCT DEDICATED TURN LANES ON SR 5056 LEG OF JUDD PARKWAY. TO REFLECT LATEST DELIVERY SCHEDULE, DELAY CONSTRUCTION FROM FY 24 AND FY 25.	CONSTRUCTION	FY 2025 - \$975,000 FY 2025 - \$244,000 \$1,219,000	(CMAQ) (L(M))
HL-0050 WAKE PROJ.CATEGORY DIVISION	SR 1349 (DILLARD DRIVE), VILLAGE TAVERN ROAD TO SR 1319 (JONES FRANKLIN ROAD) IN RALEIGH. INSTALL TWO WAY LEFT TURN LANE. TO ALLOW ADDITIONAL TIME FOR UTILITIES RELOCATION, DELAY CONSTRUCTION FROM FY 25 TO FY 26.	RIGHT-OF-WAY CONSTRUCTION	FY 2025 - \$221,000 FY 2025 - \$130,000 FY 2026 - \$393,000 FY 2026 - \$230,000 \$974,000	(BGDA) (HF) (BGDA) (HF)
HN-0024 GRANVILLE PROJ.CATEGORY EXEMPT	SR 1120 (VEAZEY ROAD), SR 1239 (CENTRAL AVENUE), AND SR 1174 (WESTBROOK DRIVE) INTERSECTION. INSTALL ROUNDABOUT. TO REFLECT LATEST DELIVERY SCHEDULE, DELAY CONSTRUCTION FROM FY 24 AND FY 25.	CONSTRUCTION	FY 2025 - \$1,607,000 FY 2025 - \$402,000 \$2,009,000	(CRPLT5) (HF(M))
HS-2405D WAKE PROJ.CATEGORY DIVISION	SR 1656 (TRINITY ROAD), SR 1656 (TRINITY ROAD) AT SR 3009 (EDWARDS MILL ROAD). UPGRADE TRAFFIC SIGNAL TO PROVIDE PEDESTRIAN ACCOMMODATIONS AND CROSSWALKS. TO ALLOW ADDITIONAL TIME FOR PLANNING AND DESIGN, DELAY CONSTRUCTION FROM FY 25 TO FY 26.	UTILITIES CONSTRUCTION	FY 2025 - \$16,000 FY 2026 - \$125,000 \$141,000	(HSIP) (HSIP)

^{*} INDICATES FEDERAL AMENDMENT

STIP MODIFICATIONS

DIVISION 6 * BL-0133 CUMBERLAND PROJ.CATEGORY DIVISION	CAPE FEAR RIVER TRAIL, ALONG MILAN ROAD AND EUFAULA ROAD IN FAYETTEVILLE. CONSTRUCT EXTENSION TO CAPE FEAR RIVER TRAIL. REMOVE RIGHT-OF-WAY IN FY 26 AT THE REQUEST OF THE MPO.	ENGINEERING CONSTRUCTION	FY 2025 - \$116,000 (BGDA) FY 2025 - \$29,000 (L(M)) FY 2027 - \$1,641,000 (BGDA) FY 2027 - \$410,000 (L(M)) \$2,196,000
DIVISION 7 EB-5986 GUILFORD PROJ.CATEGORY DIVISION	BENJAMIN PARKWAY, ELAM AVENUE TO BATTLEGROUND AVENUE IN GREENSBORO. CONSTRUCT BENJAMIN PARKWAY SIDEPATH INCLUDING ROADWAY IMPROVEMENTS, SIGNAL MODIFICATIONS, AND CROSSING IMPROVEMENTS. TO REFLECT LATEST DELIVERY SCHEDULE, DELAY CONSTRUCTION FROM FY 25 TO FY 26.	RIGHT-OF-WAY UTILITIES CONSTRUCTION	FY 2025 - \$1,360,000 (TAANY) FY 2025 - \$340,000 (L(M)) FY 2025 - \$576,000 (TAANY) FY 2025 - \$144,000 (L(M)) FY 2026 - \$4,160,000 (TAANY) FY 2026 - \$1,040,000 (L(M)) \$7,620,000
HS-2007D GUILFORD PROJ.CATEGORY STATEWIDE	I-74 AND US 29/70, I-74 AND US 29/70 (I-85 BUSINESS INTERCHANGE). UPGRADE SIGNALS, PAVEMENT MARKINGS, AND SIGNING. TO REFLECT LATEST DELIVERY SCHEDULE, DELAY CONSTRUCTION FROM FY 24 AND FY 25.	CONSTRUCTION	FY 2025 - \$4,000 (HSIP) FY 2026 - \$396,000 (HSIP) \$400,000
* P-2918 DAVIDSON MECKLENBURG DURHAM GUILFORD ORANGE ROWAN WAKE CABARRUS ALAMANCE	PIEDMONT CORRIDOR, TRAIN 74 / 75 OPERATIONS BETWEEN CHARLOTTE AND RALEIGH, EQUIPMENT AND CAPITAL YARD MAINTENANCE FACILITY. ADD OPERATING FUNDS IN FY 25, FY 26, AND FY 27 NOT PREVIOUSLY PROGRAMMED.	OPERATIONS	FY 2025 - \$7,231,000 (CMAQ) FY 2025 - \$1,808,000 (HF(M)) FY 2026 - \$10,037,000 (CMAQ) FY 2026 - \$2,509,000 (HF(M)) FY 2027 - \$10,552,000 (CMAQ) FY 2027 - \$2,638,000 (HF(M)) \$34,775,000

RANDOLPH

EXEMPT

PROJ.CATEGORY

^{*} INDICATES FEDERAL AMENDMENT

	STIF WODIFICA	IIONS		
DIVISION 8 BN-0028 CHATHAM PROJ.CATEGORY EXEMPT	SALISBURY STREET, FAYETTEVILLE STREET TO JA FARRELL STREET IN PITTSBORO. CONSTRUCT SIDEWALK. TO ALLOW ADDITIONAL TIME FOR PLANNING AND DESIGN, DELAY RIGHT-OF-WAY AND CONSTRUCTION FROM FY 25 TO FY 26.	ENGINEERING RIGHT-OF-WAY CONSTRUCTION	FY 2025 - \$95,000 FY 2025 - \$24,000 FY 2026 - \$22,000 FY 2026 - \$6,000 FY 2026 - \$203,000 FY 2026 - \$51,000 \$401,000	(CRPANY) (L(M)) (CRPANY) (L(M)) (CRPANY) (L(M))
U-5743 RANDOLPH PROJ.CATEGORY REGIONAL	NC 42, SR 2237 (EAST SALISBURY STREET) TO NORTH OF US 64 / NC 49 (DIXIE DRIVE) IN ASHEBORO. WIDEN TO THREE LANES. TO ALLOW ADDITIONAL TIME FOR PLANNING AND DESIGN, DELAY CONSTRUCTION FROM FY 25 TO FY 26.	CONSTRUCTION	FY 2026 - \$1,496,000 FY 2027 - \$6,392,000 FY 2028 - \$4,352,000 FY 2029 - \$1,360,000 \$13,600,000	(T) (T) (T) (T)
DIVISION 9 * BL-0018 FORSYTH PROJ.CATEGORY DIVISION	BREWER ROAD, BUCHANAN STREET TO CLEMMONSVILLE ROAD IN WINSTON-SALEM. CONSTRUCT FIVE-FOOT SIDEWALK. TO REFLECT LATEST DELIVERY SCHEDULE, DELAY PRELIMINARY ENGINEERING FROM FY 23 TO FY 25, RIGHT-OF-WAY FROM FY 25 TO FY 26, AND CONSTRUCTION FROM FY 26 TO FY 28. THIS ACTION ADDS PRELIMINARY ENGINEERING TO THE	ENGINEERING RIGHT-OF-WAY CONSTRUCTION	FY 2025 - \$164,000 FY 2025 - \$41,000 FY 2026 - \$410,000 FY 2026 - \$103,000 FY 2028 - \$1,861,000 FY 2028 - \$465,000 \$3,044,000	(BGDA) (L) (BGDA) (L) (BGANY) (L)
U-5760 FORSYTH PROJ.CATEGORY DIVISION	KERNERSVILLE SOUTHERN LOOP (PHASE I), US 421 / BUSINESS 40 TO NC 66 (WEST MOUNTAIN STREET) IN KERNERSVILLE. WIDEN BIG MILL FARM ROAD AND SR 2649 (HOPKINS ROAD) TO A TWO LANE DIVIDED FACILITY AND CONSTRUCT INTERCHANGE AT US 421 / NC 150. TO REFLECT LATEST DELIVERY SCHEDULE, DELAY CONSTRUCTION FROM FY 25 TO FY 26.	BUILD NC CON CONSTRUCTION	FY 2026 - \$2,574,000 FY 2027 - \$3,117,000 FY 2028 - \$3,117,000 FY 2030 - \$3,117,000 FY 2031 - \$3,117,000 FY 2032 - \$3,117,000 FY 2033 - \$3,117,000 FY 2033 - \$3,117,000 FY 2027 - \$13,600,000 FY 2028 - \$2,735,000 FY 2029 - \$14,300,000 FY 2030 - \$7,865,000 \$85,255,000	(T) (T) (T) (T) (T) (T) (T) (T) (T) (T)

^{*} INDICATES FEDERAL AMENDMENT

DIVISION 10 * EB-5973 STANLY PROJ.CATEGORY DIVISION	SALISBURY AVENUE, US 52 TO NORTH SECOND STREET. CONSTRUCT BIKE LANES. COST INCREASE EXCEEDING \$2 MILLION AND 25% THRESHOLDS.	RIGHT-OF-WAY UTILITIES CONSTRUCTION	FY 2025 - \$364,000 (TA5T50) FY 2025 - \$76,000 (L(M)) FY 2025 - \$48,000 (TA5T50) FY 2025 - \$12,000 (L(M)) FY 2025 - \$2,730,000 (TA5T50) FY 2025 - \$670,000 (L)
R-2555B MECKLENBURG PROJ.CATEGORY DIVISION	SR 5544 (WEST CATAWBA AVENUE), NC 73 (SAM FURR ROAD) TO SR 2151 (JETTON ROAD). WIDEN TO FOURLANES DIVIDED. ADD UTILITIES IN FY 25 NOT PREVIOUSLY PROGRAMMED.	RIGHT-OF-WAY UTILITIES BUILD NC CON CONSTRUCTION	FY 2026 - \$5,000,000 (T) FY 2025 - \$10,000 (T) FY 2026 - \$590,000 (T) FY 2027 - \$3,400,000 (T) FY 2027 - \$1,017,000 (T) FY 2028 - \$1,017,000 (T) FY 2030 - \$1,017,000 (T) FY 2031 - \$1,017,000 (T) FY 2032 - \$1,017,000 (T) FY 2033 - \$1,017,000 (T) FY 2033 - \$1,017,000 (T) FY 2033 - \$1,017,000 (T) FY 2027 - \$2,000,000 (T) FY 2028 - \$7,945,000 (T)
TA-4710 MECKLENBURG	CHARLOTTE AREA TRANSIT SYSTEM, REPLACEMENT BUS	CAPITAL	FY 2028 - \$447,000 (L) FY 2029 - \$9,802,000 (T) FY 2029 - \$548,000 (L) FY 2030 - \$3,653,000 (T) FY 2030 - \$205,000 (L) FY 2026 - \$2,200,000 (S) FY 2026 - \$2,200,000 (L)
PROJ.CATEGORY PUBLIC TRANS	MODIFY FUNDS IN FY 26, FY 27 AND FY 28 AT THE REQUEST OF THE MPO.		FY 2026 - \$2,000,000 (5307) FY 2026 - \$15,600,000 (5339) FY 2027 - \$2,200,000 (L) FY 2027 - \$2,000,000 (5307) FY 2027 - \$15,600,000 (5339) FY 2027 - \$15,600,000 (5339) FY 2028 - \$3,621,000 (S) FY 2028 - \$3,624,000 (L) FY 2028 - \$2,000,000 (5307) FY 2028 - \$26,970,000 (5339) \$80,215,000

^{*} INDICATES FEDERAL AMENDMENT

DIVISION 10 TA-4711 MECKLENBURG PROJ.CATEGORY PUBLIC TRANS	CHARLOTTE AREA TRANSIT SYSTEM, REPLACEMENT - PARATRANSIT VEHICLE MODIFY FUNDS IN FY 25, FY 26, FY 27 AND FY 28 AT THE REQUEST OF THE MPO.	CAPITAL	FY 2025 - \$211,000 FY 2025 - \$211,000 FY 2025 - \$1,686,000 FY 2026 - \$328,000 FY 2026 - \$2,611,000 FY 2027 - \$344,000 FY 2027 - \$344,000 FY 2027 - \$2,752,000 FY 2028 - \$361,000 FY 2028 - \$2,890,000 \$12,417,000	(S) (L) (5307) (S) (L) (5307) (S) (L) (5307) (S) (L) (5307)
TC-0035 MECKLENBURG PROJ.CATEGORY PUBLIC TRANS	CHARLOTTE AREA TRANSIT SYSTEM, ACQUIRE BATTERY-ELECTRIC BUSES, HYBRID BUSES, BUS CHARGERS, MANAGEMENT SYSTEMS, TRAINING, AND EQUIPMENT. MODIFY FUNDS IN FY 25 AND FY 26 AT THE REQUEST OF THE MPO.	OPERATIONS	FY 2025 - \$1,637,000 FY 2025 - \$6,546,000 FY 2026 - \$852,000 FY 2026 - \$3,407,000 \$12,442,000	(L) (5339(b)) (L) (5339(b))
TD-4701 MECKLENBURG PROJ.CATEGORY PUBLIC TRANS	CHARLOTTE AREA TRANSIT SYSTEM, FACILITY - SOUTH TRYON STREET GARAGE -DEBT SERVICE ADD FUNDS IN FY 26, FY 27 AND FY 28 AT THE REQUEST OF THE MPO.	CONSTRUCTION	FY 2025 - \$366,000 FY 2025 - \$366,000 FY 2025 - \$2,926,000 FY 2026 - \$600,000 FY 2027 - \$600,000 FY 2027 - \$2,400,000 FY 2028 - \$2,400,000 FY 2028 - \$2,400,000 \$12,658,000	(S) (L) (5307) (L) (5307) (L) (5307) (L) (5307)
TG-4726 MECKLENBURG PROJ.CATEGORY PUBLIC TRANS	CHARLOTTE AREA TRANSIT SYSTEM, ROUTINE CAPITAL - BUS STOP SHELTERS, BENCHES, SHOP EQUIPMENT, SPARE PARTS, ENGINES, FAREBOX, ETC ADD FUNDS IN FY 25, FY 26 AND FY 28 AT THE REQUEST OF THE MPO.	CAPITAL	FY 2025 - \$256,000 FY 2025 - \$1,025,000 FY 2026 - \$735,000 FY 2026 - \$1,142,000 FY 2026 - \$1,800,000 FY 2028 - \$234,000 FY 2028 - \$436,000 FY 2028 - \$500,000 \$6,128,000	(L) (5307) (L) (5307) (5337) (L) (5307) (5337)

^{*} INDICATES FEDERAL AMENDMENT

DIVISION 10 TG-4827 MECKLENBURG PROJ.CATEGORY PUBLIC TRANS	CHARLOTTE AREA TRANSIT SYSTEM, ROUTINE CAPITAL - SERVICE VEHICLE ADD FUNDS IN FY 25, FY 26, FY 27 AND FY 28 AT THE REQUEST OF THE MPO.	CAPITAL	FY 2025 - \$67,000 (L) FY 2025 - \$269,000 (5307) FY 2026 - \$305,000 (L) FY 2026 - \$1,219,000 (5307) FY 2027 - \$315,000 (L) FY 2027 - \$1,261,000 (5307) FY 2028 - \$466,000 (L) FY 2028 - \$1,863,000 (5307)
TG-5118A MECKLENBURG PROJ.CATEGORY PUBLIC TRANS	CHARLOTTE AREA TRANSIT SYSTEM, STATE OF GOOD REPAIR - RAIL MODIFY FUNDS IN FY 25, FY 26, FY 27 AND FY 28 AT THE REQUEST OF THE MPO.	CAPITAL	FY 2025 - \$371,000 (S) FY 2025 - \$1,732,000 (L) FY 2026 - \$6,926,000 (5337) FY 2026 - \$702,000 (L) FY 2026 - \$727,000 (L) FY 2027 - \$2,908,000 (5337) FY 2027 - \$200,000 (L) FY 2027 - \$800,000 (5337) FY 2028 - \$210,000 (L) FY 2028 - \$510,000 (5337) AFTER FY 2033 - \$1,697,000 (S) AFTER FY 2033 - \$7,194,000 (5337) AFTER FY 2033 - \$7,194,000 (5337)
TG-5118B MECKLENBURG PROJ.CATEGORY PUBLIC TRANS	CHARLOTTE AREA TRANSIT SYSTEM, LIGHT RAIL VEHICLE OVERHAUL MODIFY FUNDS IN FY 25, FY 26, FY 27 AND FY 28 AT THE REQUEST OF THE MPO.	CAPITAL	FY 2025 - \$2,936,000 (L) FY 2025 - \$11,742,000 (5307) FY 2026 - \$2,000,000 (L) FY 2026 - \$14,104,000 (5307) FY 2026 - \$2,000,000 (5337) FY 2027 - \$2,714,000 (L) FY 2027 - \$10,857,000 (5307) FY 2028 - \$2,114,000 (L) FY 2028 - \$8,493,000 (5307) \$56,960,000
TG-5119 MECKLENBURG PROJ.CATEGORY PUBLIC TRANS	CHARLOTTE AREA TRANSIT SYSTEM, PREVENTIVE MAINTENANCE - RAIL, BUS AND FACILITIES MODIFY FUNDS IN FY 25, FY 26 AND FY 27 AT THE REQUEST OF THE MPO.	CAPITAL	FY 2025 - \$240,000 (L) FY 2025 - \$960,000 (5307) FY 2026 - \$932,000 (L) FY 2026 - \$3,726,000 (5307) FY 2027 - \$871,000 (L) FY 2027 - \$3,482,000 (5307) \$10,211,000

^{*} INDICATES FEDERAL AMENDMENT

REVISIONS TO THE 2024-2033 STIP HIGHWAY PROGRAM STIP MODIFICATIONS

D	W	ISI	0	N	1	U

TL-0032 MECKLENBURG PROJ.CATEGORY EXEMPT	CHARLOTTE AREA TRANSIT SYSTEM, INSTALL ELECTRIC BUS CHARGERS AT NORTH DAVIDSON AND SOUTH TRYON BUS GARAGES. MODIFY FUNDS IN FY 25 AT THE REQUEST OF THE MPO.	CONSTRUCTION	FY 2025 - FY 2025	\$40,000 \$1,600,000 \$1,640,000	(L) (FEDT)
TQ-6957 MECKLENBURG PROJ.CATEGORY PUBLIC TRANS	CHARLOTTE AREA TRANSIT SYSTEM, OPERATING PROJECT FOR ENHANCED MOBILITY OF SENIORS AND INDIVIDUALS WITH DISABILITIES MODIFY FUNDS IN FY 26 AND FY 27 AT THE REQUEST OF THE MPO.	OPERATIONS	FY 2026 - FY 2026 - FY 2027 - FY 2027 -	\$257,000 \$257,000 \$232,000 \$232,000 \$978,000	(L) (5310) (L) (5310)
TQ-7009 MECKLENBURG PROJ.CATEGORY PUBLIC TRANS	CHARLOTTE AREA TRANSIT SYSTEM, ADMINISTRATIVE OVERSIGHT FOR 5310 ADD FUNDS IN FY 26 AND FY 27 AT THE REQUEST OF THE MPO.	ADMINISTRATIVE	FY 2026 - FY 2027	\$147,000 \$132,000 \$279,000	(5310) (5310)
TQ-9033 MECKLENBURG PROJ.CATEGORY PUBLIC TRANS	CHARLOTTE AREA TRANSIT SYSTEM, ENHANCED MOBILITY TO SENIORS AND INDIVIDUALS WITH DISABILITIES ADD FUNDS IN FY 26 AND FY 27 AT THE REQUEST OF THE MPO.	CAPITAL	FY 2025 - FY 2025 - FY 2026 - FY 2026 - FY 2027 - FY 2027 -	\$104,000 \$834,000 \$162,000 \$647,000 \$146,000 \$583,000 \$2,476,000	(L) (5310) (L) (5310) (S) (5310)
TS-5107 MECKLENBURG PROJ.CATEGORY PUBLIC TRANS	CHARLOTTE AREA TRANSIT SYSTEM, SAFETY & SECURITY - MIN. 1% SET ASIDE MODIFY FUNDS IN FY 25, FY 26, FY 27 AND FY 28 AT THE REQUEST OF THE MPO.	CAPITAL		\$446,000 \$1,783,000 \$229,000 \$917,000 \$184,000 \$737,000 \$374,000 \$1,495,000 \$6,165,000	(L) (5307) (L) (5307) (L) (5307) (L) (5307)
TU-0001 MECKLENBURG PROJ.CATEGORY PUBLIC TRANS	CHARLOTTE AREA TRANSIT SYSTEM, LYNX SILVER LINE LIGHT RAIL PROJECT MODIFY FUNDS IN FY 25 AT THE REQUEST OF THE MPO.	PLANNING	FY 2025 - FY 2025	\$1,000,000 \$4,000,000 \$5,000,000	(L) (5307)

March 6, 2025

^{*} INDICATES FEDERAL AMENDMENT

REVISIONS TO THE 2024-2033 STIP HIGHWAY PROGRAM STIP MODIFICATIONS

DIVISION 10

DIVISION 10 TW-5102A MECKLENBURG PROJ.CATEGORY PUBLIC TRANS	CHARLOTTE AREA TRANSIT SYSTEM, BRIDGE INSPECTIONS AND REPAIRS MODIFY FUNDS IN FY 25, FY 26, FY 27 AND FY 28 AT THE REQUEST OF THE MPO.	CONSTRUCTION	FY 2025 - FY 2025 - FY 2026 - FY 2026 - FY 2027 - FY 2028 - FY 2028 -	\$30,000 \$100,000 \$400,000 \$100,000 \$400,000 \$400,000 \$100,000 \$400,000 \$2,030,000	(S) (L) (5307) (L) (5307) (L) (5307) (L) (5307)
U-5723 UNION PROJ.CATEGORY STATEWIDE	US 74, US 601 INTERCHANGE. CONSTRUCT IMPROVEMENTS. ADD UTILITIES IN FY 25 NOT PREVIOUSLY PROGRAMMED.	UTILITIES CONSTRUCTION	FY 2025 - FY 2026 - FY 2028 - FY 2029 - FY 2030 - FY 2031 -	\$10,000 \$490,000 \$4,158,000 \$10,857,000 \$5,775,000 \$2,310,000 \$23,600,000	(T) (T) (T) (T) (T)
U-6032 CABARRUS MECKLENBURG PROJ.CATEGORY DIVISION	SR 2467 (MALLARD CREEK ROAD)/ SR 1445 (DERITA ROAD), I-485 TO SR 2894 (CONCORD MILLS BOULEVARD). WIDEN TO SIX LANES. ADD UTILITIES IN FY 25 NOT PREVIOUSLY PROGRAMMED.	RIGHT-OF-WAY UTILITIES BUILD NC CON CONSTRUCTION	FY 2025 - FY 2026 - FY 2025 - FY 2026 - FY 2027 - FY 2027 - FY 2028 - FY 2030 - FY 2031 - FY 2032 - FY 2033 - AFTER FY 2033 - FY 2028 - FY 2029 - FY 2020 -	\$4,000,000 \$4,800,000 \$64,000 \$1,255,000 \$1,255,000 \$515,000 \$515,000 \$515,000 \$515,000 \$515,000 \$515,000 \$515,000 \$515,000 \$515,000 \$515,000 \$515,000 \$4,120,000 \$9,996,000 \$6,708,000 \$3,096,000	(T) (T) (T) (T) (T) (T) (T) (T) (T) (T)
DIVISION 11 * HS-2411A WILKES PROJ.CATEGORY DIVISION	SR 1143 (NEW BROWNS FORD ROAD), BRIDGE 960093 OVER YADKIN RIVER. INSTALL GUARDRAIL. ADD PROJECT AT THE REQUEST OF THE TRANSPORTATION MOBILITY AND SAFETY DIVISION.	CONSTRUCTION	FY 2025	\$36,000 \$36,000	(HSIP)

^{*} INDICATES FEDERAL AMENDMENT

STIP MODIFICATIONS

DIVISION 11

* HS-2411B I-77. VARIOUS LOCATIONS, UPGRADE GUARDRAIL END CONSTRUCTION FY 2025 -\$152,000 (HSIP)

YADKIN UNITS. \$152,000

SURRY ADD PROJECT AT THE REQUEST OF THE

PROJ.CATEGORY TRANSPORTATION MOBILITY AND SAFETY DIVISION.

STATEWIDE

DIVISION 14

* A-0009CD NC 28, WEST OF SR 1228 (STECOAH ROAD) TO WEST CONSTRUCTION FY 2025 - \$16,000,000 (ADHS)

GRAHAM OF SR 1235 (GUNTERS GAP ROAD). UPGRADE FY 2025 - \$20,000,000 (DP) \$36,000,000

PROJ.CATEGORY ROADWAY.

ADD PROJECT AT THE REQUEST OF THE DIVISION. DP **EXEMPT**

REPRESENTS FEDERAL NATIONALLY SIGNIFICANT FEDERAL LANDS AND TRIBAL PROJECTS (NSFLTP)

GRANT.

* HS-2414I I-26. US 74. AND US 25. VARIOUS LOCATIONS. CONSTRUCTION FY 2025 -\$350.000 (HSIP) \$350,000

POLK UPGRADE GUARDRAIL END UNITS.

HENDERSON ADD PROJECT BREAK AT THE REQUEST OF THE

PROJ.CATEGORY TRAFFIC MOBILITY AND SAFETY DIVISION.

REGIONAL

FY 2025 -* HS-2414J US 441 AND US 19. VARIOUS LOCATIONS, UPGRADE CONSTRUCTION \$110,000 (HSIP)

JACKSON GUARDRAIL END UNITS.

SWAIN ADD PROJECT BREAK AT THE REQUEST OF THE

PROJ.CATEGORY TRAFFIC MOBILITY AND SAFETY DIVISION.

REGIONAL

* HS-2414K US 19, US 23, AND US 64, VARIOUS LOCATIONS. CONSTRUCTION FY 2025 -\$850,000 (HSIP) UPGRADE GUARDRAIL END UNITS. \$850,000

MACON

PROJ.CATEGORY ADD PROJECT BREAK AT THE REQUEST OF THE TRAFFIC MOBILITY AND SAFETY DIVISION. **REGIONAL**

\$110,000

STIP MODIFICATIONS

DIVISION 14

* HS-2414L US 19, VARIOUS LOCATIONS. UPGRADE GUARDRAIL CONSTRUCTION FY 2025 -\$130,000 (HSIP) **CHEROKEE** END UNITS.

\$130,000

\$750,000

PROJ.CATEGORY ADD PROJECT BREAK AT THE REQUEST OF THE

TRAFFIC MOBILITY AND SAFETY DIVISION. **STATEWIDE**

* HS-2414M FY 2025 - \$750,000 (HSIP) US 64, VARIOUS LOCATIONS. UPGRADE GUARDRAIL CONSTRUCTION

CLAY END UNITS.

PROJ.CATEGORY ADD PROJECT BREAK AT THE REQUEST OF THE

TRAFFIC MOBILITY AND SAFETY DIVISION. **REGIONAL**

* HS-2414N US 23 / US 441. SR 1320 (GREENS CREEK ROAD). CONSTRUCTION FY 2026 -\$830.000 (HSIP) \$830,000

INSTALL A DIRECTIONAL LEFTOVER WITH ONE BULB-**JACKSON**

PROJ.CATEGORY OUT (RCI).

ADD PROJECT BREAK AT THE REQUEST OF THE **STATEWIDE**

TRAFFIC MOBILITY AND SAFETY DIVISION.

* HS-24140 US 64 (ROSMAN HIGHWAY), ESTATOE TRAIL CONSTRUCTION FY 2025 - \$170,000 (HSIP) \$170,000

GREENWAY CROSSING NEAR SR 1347 (CAROLINA **TRANSYLVANIA** PROJ.CATEGORY AVENUE). INSTALL A PEDESTRIAN HYBRID BEACON.

ADD PROJECT BREAK AT THE REQUEST OF THE **REGIONAL**

TRAFFIC MOBILITY AND SAFETY DIVISION.

ITEM N SUMMARY

ADDITION PROJECTS \$59.053.000

MODIFICATION 52 **PROJECTS**

> **PROJECTS** \$59,053,000 58

REVISIONS TO THE 2024-2033 STIP

TRANSPORTATION PROGRAM STIP MODIFICATIONS

DIVISION 14

* HS-24140 TRANSYLVANIA PROJ.CATEGORY REGIONAL US 64 (ROSMAN HIGHWAY), ESTATOE TRAIL GREENWAY CROSSING NEAR SR 1347 (CAROLINA AVENUE). INSTALL A PEDESTRIAN HYBRID BEACON. ADD PROJECT BREAK AT THE REQUEST OF THE TRAFFIC MOBILITY AND SAFETY DIVISION. CONSTRUCTION

FY 2025 - \$170,000 (HSIP)

\$170,000

ITEM N SUMMARY

ADDITIONS 6 PROJECTS \$59,053,000

MODIFICATIONS 54 PROJECTS

60 PROJECTS \$59,053,000

March 6, 2025 Board of Transportation Agenda – Special and Municipal Agreements

SUMMARY: There are a total of <u>39</u> agreements for approval by the Board of Transportation

Division 2

Town of Pollocksville Jones County BN-0005 51136.3.1 1000024142 This project consists of the construction of pedestrian improvements on US 17 Business (Main Street) from NC 58 to SR 1366 (East Street) in Pollocksville. At the request of the Municipality, the Department will perform the work. The Municipality shall be responsible for providing 20% of actual costs. The estimated cost of the Project is \$455,000. The estimated participation from the Municipality is \$91,000.

City of Havelock Craven County BN-0021 51504.1.1 51504.2.1 51504.3.1 13172 This Project consists of the construction of a sidewalk on the west side of SR 1763 (Church Street) south of US 70 intersection. The Municipality is responsible for all phases of the Project. The Department will reimburse 80% of approved eligible costs from the federal funds allocated, not to exceed \$204,000. The Municipality shall be responsible for providing the 20% non-federal match (\$51,000) and all costs that exceed the total available funding of \$255,000.

City of Havelock Craven County BN-0020 51503.1.1 51503.2.1 51503.3.1 13173 This Project consists of construction of a sidewalk on Webb Boulevard north of Methodist Drive. The Municipality is responsible for all phases of the Project. The Department will reimburse 80% of approved eligible costs from the federal funds allocated, not to exceed \$380,640. The Municipality shall be responsible for providing the 20% nonfederal match (\$95,160) and all costs that exceed the total available funding of \$475,800.

Greenville Utility Commission Pitt County U-5875 44677.3.1 1000024750 This Project consists of widening SR 1203 (Allen Street) to multi-lanes from SR 1467 (Stantonsburg Road) to US 13 (Dickinson Avenue Extension). At the request of the Commission, the Department will include provisions in the construction contract for the contractor to relocate municipally-owned water lines. The Commission shall reimburse the Department the entire cost of said utility work. The estimated reimbursement from the Commission is \$133,878.50.

March 6, 2025 Board of Transportation Agenda – Special and Municipal Agreements

Division 2, cont.

Greenville Utility Commission Pitt County U-5875 44677.3.1 1000024739

City of Greenville Pitt County U-5875 44677.3.1 1000024752

North Carolina State Ports Authority (NCSPA) Carteret County 80000.1.4.153 RAIL This Project consists of widening SR 1203 (Allen Street) to multi-lanes from SR 1467 (Stantonsburg Road) to US 13 (Dickinson Avenue Extension). At the request of the Commission, the Department will include provisions in the construction contract for the contractor to relocate municipally-owned gas lines. The Commission shall reimburse the Department the entire cost of said utility work. The estimated reimbursement from the Commission is \$2,195,418.50.

This Project consists of widening SR 1203 (Allen Street) to multi-lanes from SR 1467 (Stantonsburg Road) to US 13 (Dickinson Avenue Extension). At the request of the Municipality, the Department will install protective coating on signal poles and illuminated signs on signal poles. The Municipality shall reimburse the Department 100% of the actual cost of the work. The estimated reimbursement to the Department is \$47,800.

This amendment to Project Addendum No. 4 to the NCSPA Master Rail Freight Assistance Agreement covers construction improvements to the Morehead City port and makes technical changes to the addendum per the recent execution of the Amended and Restated NCSPA Master Rail Freight Assistance Agreement. This Agreement will update the original addendum to (i) increase the Department's participation by approximately \$197,000 to accommodate material and labor cost escalations and (ii) remove the "fishmeal" track construction portion of the project scope. The NCSPA will be responsible for the construction of the project. The original Item O for this project was approved by the Board of Transportation on January 4, 2024. The total estimated cost of the project is \$2,416,762.80, and the total estimated cost to the Department is \$1,208,381.40.

March 6, 2025 Board of Transportation Agenda – Special and Municipal Agreements

Division 3

Town of Belville Brunswick County EB-6025 48527.1.1 48527.3.1 2000032254

Town of Belville Brunswick County EB-6026 48528.1.1 48528.3.1 200032263

Brunswick County Public Utilities Brunswick County R-5021 41582.3.1 1000024404

City of Jacksonville Onslow County U-5789 44361.3.2 1000024737 This Project consists of the construction Rice Hope Multi – Use Path. The Municipality is responsible for all phases of the Project. This Supplemental Agreement is to increase funding and extend the completion date. The Department will participate in an additional amount not to exceed \$151,839 (80%) in STBGDA funds. The Municipality shall be responsible for providing \$37,960 (20%) as their local match. The Municipality shall complete the Project by December 31, 2026, in lieu of May 17, 2024.

This Project consists of construction of the Belville Elementary Multi – Use Path. The Municipality is responsible for all phases of the Project. This Supplemental Agreement is to increase funding and extend the completion date. The Department will participate in an additional amount not to exceed \$394,920 (80%) in TAPDA funds. The Municipality shall be responsible for providing \$98,730 (20%) as their local match. The Municipality shall complete the Project by December 31, 2026, in lieu of August 1, 2024.

This Project consists of widening NC 211 from SR 1500 (Midway Road) to NC 87. At the request of the County, the Department will include provisions in the construction contract for the contractor to adjust county-owned waterlines. The County shall reimburse the Department the entire cost of said utility work. The estimated reimbursement from the County is \$713,472.80.

This Project consists of road and pedestrian improvements at the intersection of NC 53 (Western Boulevard) and SR 2714 (Jacksonville Parkway). The Department will prepare the environmental and/or planning document, Project plans and specifications, construct the Project, and acquire any needed right of way. At the request of the Municipality, the Department will include in its contract black powder coating on the signal poles. The Municipality shall reimburse the Department 100% of the actual cost of the work. The estimated reimbursement from the Municipality is \$18,758.

Division 3, cont.

New Hanover County BL-0040 49659.3.1 13188

Publix and on Market Street from Mendenhall to Porter's Neck Walmart. This Supplemental Agreement is to increase funding for the Project. The Department's original participation was \$553,472. The Department agrees to reimburse an additional \$705,512 (80%) for a total of \$1,258,984 in STBG-DA funds. The County's original participation was \$138,368. The County shall provide an additional \$176,378 (20%) for a total of \$314,746 as their non-federal match, and all costs that exceed the new total available funding of \$1,573,730.

This Project consists of construction of a multi-use

path on Middle Sound Loop from Red Cedar to

Kure Beach New Hanover County BL-0059 50399.1.2 50399.1.1 2000063736 This Project consists of Ft. Fisher Boulevard and K Avenue Intersection Improvements. The Municipality is responsible for all phases of the Project. This Supplemental Agreement is to increase funding. The Department will participate in an additional amount not to exceed \$250,000 (80%) in TADA funds. The Municipality shall be responsible for providing \$62,500 (20%) as the non-federal match and all costs that exceed the total available funding of \$610,000.

Division 4

City of Wilson Wilson County U-5945 45863.1.1 12774 The Project consists of the modernization/rehabilitation and expansion of the Municipality's computerized traffic signal system with new state-of-the-art equipment. The Department will participate in 80% of project costs for eligible signals and will provide the 20% non-federal match for state signals. The Municipality shall provide the non-federal match for Municipal signals and all costs for ineligible signals. The Department will also reimburse the Municipality for eligible work on eligible signals. The total estimated cost of the Project is \$5,100,000.

Division 5

Town of Apex Wake County BO-2422 51536.2.1 51536.3.1 13165

Town of Fuquay-Varina Wake County BL-0022 49606.1.1 49606.2.1 49606.2.2 49606.3.1 13179

Mungo Homes of NC Inc Wake County R-2829B 35517.3.2 1000024113 This Project consists of constructing bicycle lanes and installing shared lane markings on South Salem Street from Pleasant Plains Road to Chatham Street in Apex. The Municipality is responsible for all phases of the Project. The Department will reimburse 80% of approved eligible costs from the High Priority (HP) federal funds allocated, not to exceed \$850,000. The Municipality shall provide the 20% non-federal match (\$212,500) and has agreed to include an additional local participation in the amount of \$3,537,500. The Municipality shall provide all costs that exceed the total available funding of \$4,600,000.

This Project consists of constructing approximately 2500lf of sidewalk and more than 3500lf of curb and gutter along North Street and Ransdell Road in downtown Fuquay-Varina. This Supplemental Agreement is to increase the funding. The Department's original participation was \$1,165,992. The Department will participate in an additional amount not to exceed \$900,000 (80%) for a total of \$2,065,992 in BGDA funds. The Municipality shall provide an additional \$225,000 (20%) for a total of \$516,498 as the non-federal match, and all costs that exceed the new total available funding of \$2,582,490.

This Project consists of construction of the Eastern Wake Freeway to complete NC 540, from south of Rock Quarry Road to I-87/US 64/US 264 Bypass. The Department will prepare the environmental and/or planning document, Project plans and specifications, construct the Project, and acquire any needed right of way. At the request of the Developer, the Department will include in its contract the construction of turn lanes required for the east and south legs of the SR 2516 (Poole Road)/ SR 1007 (Hodge Road) intersection. The Developer shall reimburse the Department 100% of the actual cost of the work. The estimated reimbursement from the Developer is \$1,801,763.87. This agenda item supersedes the item that was approved by the BOT on February 6, 2025.

Division 5, cont.

US Department of Transportation (USDOT) Wake County HO-0011 13178 This Project consists of developing a pilot program that will implement the Automated Actionable Road Anomalies (AARA) project to provide hands freeeyes free alerts to motorists about the imminent need to slow down or change lanes on freeways. USDOT has awarded a SMART Grant to the Department in the amount of \$1,534,500. This amendment will extend the period of performance end date to October 15, 2025 and reduce the amount of State funds towards the project to \$0 (zero).

US Department of Transportation (USDOT) Wake County AO-0002 13159 This Project consists of implementing innovative aviation technology (uncrewed aircraft systems) to create a drone disaster response and delivery network that will address surface transportation and access challenges following natural disaster events in Lumberton, North Carolina. USDOT has awarded a SMART Grant to the Department in the amount of \$1,100,000. The Department will provide funding for any costs that exceed the \$1,100,000 estimated project cost.

Division 6

City of Fayetteville Cumberland County BL-0137 51543.1.1 51543.2.1 51543.3.1 13182 This Project consists of phase 1 of a pedestrian plan on Bonanza Drive Sidewalk, Bragg Blvd. Sidewalk; Morganton Road Sidewalk Phase II, Country Club Drive Sidewalk; Santa Fe Drive Sidewalk and Stacy Weaver Drive to construct sidewalks, wheelchair ramps, retaining walls and bus pad upgrades. The Municipality is responsible for all phases of the Project. The Department will reimburse 80% of approved eligible costs from the federal funds allocated, not to exceed \$2,160,000. The Municipality shall provide the 20% non-federal match (\$540,000) and all costs that exceed the total available funding off \$2,700,000.

Division 6, cont.

Raleigh & Fayetteville Railroad (RFCC), Harnett County 80000.1.4.170 RAIL This project Addendum No. 3 to the Raleigh & Fayetteville Railroad (RFCC) Master Rail Freight Assistance Agreement covers construction improvements to the RFCC corridor. The project will provide corridor and bridge improvements to the FV line of the RFCC railroad corridor to address impacts related to Hurricane Helene. RFCC will be responsible for the construction of the project. The total estimated cost of the project is \$1,999,172 and the total estimated cost to the Department is \$999,586.

City of Fayetteville Cumberland County BL-0138 51544.1.1 51544.2.1 51544.3.1 13183 This Project consists of construction of sidewalk on the east/south side of SR 1400 (Cliffdale Road) from US-401 (Raeford Road) to SR 1402 (Rim Road); construction of sidewalk on south side of SR 1400 (Cliffdale Road) from SR1402 (Rim Road) to SR 1403 (Reilly Road); and construction of sidewalk on the western side of NC 162 (Bunce Road/Bingham Drive) from US 401 (Raeford Road) to Lakeridge Drive. The Municipality is responsible for all phases of the Project. The Department will reimburse 80% of approved eligible costs from the federal funds allocated, not to exceed \$1,960,000. The Municipality shall be responsible for providing the 20% non-federal match (\$490,000) and all costs that exceed the total available funding off \$2,450,000.

City of Fayetteville Cumberland County BL-0134 51542.1.1 51542.2.1 51542.3.1 13186 This Project consists of design and construction of Glenville Lake Crossing and East Shore Trail. The Municipality is responsible for all phases of the Project. The Department will reimburse 80% of approved eligible costs from the federal funds allocated, not to exceed \$1,680,000. The Municipality shall be responsible for providing the 20% non-federal match (\$420,000) and all costs that exceed the total available funding off \$2,100,000.

Division 7

City of High Point Guilford County U-4758 40251.1.1 40251.3.1 1000022215 1000022216

City of High Point Guilford County U-4758 40251.3.1 1000024527 This Project consists of widening SR 1818 (Johnson Street)/SR 1850 (Sandy Ridge Road) to multi-lanes from SR 1820 (Skeet Club Road) to I-40 in High Point. At the request of the Municipality, the Department will include provisions in the preliminary engineering and construction contract for the contractor to adjust and relocate municipally-owned water and sewer lines. The Municipality shall reimburse the Department the entire cost of said utility work. The estimated reimbursement from the Municipality is \$3,939,465.46. This agenda item supersedes the item that was approved by the BOT on July 10, 2024.

This Project consists of widening SR 1818 (Johnson Street)/SR 1850 (Sandy Ridge Road) to multi-lanes from SR 1820 (Skeet Club Road) to I-40 in High Point. The Department will prepare the environmental and/or planning document, Project plans and specifications, construct the Project, and acquire any needed right of way. The Municipality shall relocate and adjust any municipally-owned utilities. At the request of the Municipality, the Department will include in its contract the construction of a multi-use path/sidewalk and traffic signals will be upgraded to black powder coating of signal strain poles. The Municipality shall reimburse the Department 100% of the actual cost of the sidewalk betterment to become a multi-use path and signal pole coating and 10% of actual costs of installing the sidewalk. The estimated reimbursement from the Municipality is 1,916,217.98.

Division 8

City of Sanford Chatham County R-5963A 48599.1.2 48599.3.2 1000024616 1000024617 This Project consists of constructing a new roadway location for Chatham Parkway from US 15/501 south of Pittsboro to US 64 Business. At the request of the Municipality, the Department will include provisions in the construction contract for the contractor to adjust and/or relocate municipally-owned water and sewer lines as well as betterments. The Municipality shall reimburse the Department 25% of the actual costs of the water and sewer relocation and 100% of the actual costs of utility betterments. The estimated reimbursement from the Municipality is \$163,093.94.

Division 9

City of Salisbury Rowan County C-5603H 43713.1.8 43173.2.8 43173.3.8 13164 This Project consists of the construction of sidewalk along Brenner Avenue from Statesville Blvd to W. Horah Street and the addition of left turn lanes at the intersection of Brenner Avenue and Link Avenue in Salisbury. This Supplemental Agreement is to increase the funding. The Department's original participation was \$608,000. The Department will participate in an additional amount not to exceed \$981,000 (80%) for a total of \$1,589,000 in CMAQ/CRPANY funds. The Municipality shall provide an additional \$245,250 for a total of \$397,250 as the non-federal match, and all costs that exceed the new total available funding of \$1,986,250.

City of Winston-Salem Forsyth County U-5899 44689.3.1 1000024423 This Project consists of constructing Forum Parkway Connector from SR 3955 (Forum Parkway) to NC 66 (University Parkway) in Rural Hall. At the request of the Municipality, the Department will include provisions in the construction contract for the contractor to relocate municipally-owned water and sewer lines. The Municipality shall reimburse the Department the entire cost of said utility work. The estimated reimbursement from the Municipality is \$687,205.20.

Division 9, cont.

City of Thomasville **Davidson County** B-5777 45733.3.1 1000024344

Town of Mocksville Davie County BN-0014 51497.3.1 13168

City of Lexington

Davidson County BR-0015 67015.1.1 67015.3.1 1000024536 1000024539

Division 10

Childress Klein Properties Cabarrus County U-6032 46965.3.1 1000024671

This Project consists of replacing Bridge 58 over US 64 on NC 109. At the request of the Municipality, the Department will include provisions in the construction contract for the contractor to relocate municipallyowned sewer lines. The Municipality shall reimburse the Department the entire cost of said utility work. The estimated reimbursement from the Municipality is \$94,297.80.

This Project consists of the construction of a sidewalk on Duke Street from SR 1147 (Hardison Street) to SR 1853 (Avgol Drive) in Mocksville. The Municipality is responsible for all phases of the Project. The Department will reimburse 80% of approved eligible costs from the Carbon Reduction Program (CRP) federal funds allocated, not to exceed \$572,000. The Municipality shall provide the 20% non-federal match (\$143,000) and all costs that exceed the total available funding of \$715,000.

This Project consists of replacing Bridges 280067 and 280068 on I-85 Business over SR 1192. At the request of the Municipality, the Department will include provisions in the construction contract for the contractor to adjust and/or relocate municipallyowned water and sewer lines. The Municipality shall reimburse the Department the entire cost of said utility work. The estimated reimbursement from the Municipality is \$317,300.93.

This Project consists of widening of SR 2467 (Mallard Creek Road)/ SR 1445 (Derita Road) from I-485 to Concord Mills Boulevard (SR 2894). At the request of the Developer, additional work will include traffic signal installation at the intersection of Mallard Creek Road and Kings Grant Drive. The Developer shall reimburse the Department a maximum amount of \$309,207.50 for the cost of the additional work. The Department will be responsible for all costs that exceed the estimated amount.

Division 10, cont.

Town of Huntersville Mecklenburg County BL-0119 51704.3.1 1000024673

City of Charlotte Mecklenburg County B-5931 50152.1.F1 50152.2.F1 50152.3.F1 12843

Town of Matthews Mecklenburg County I-5507 43609.3.2 1000023821

Charlotte Water Mecklenburg County I-6016 47968.3.1 1000023392 This Project consists of the construction of the McDowell Creek Greenway pedestrian bridge over NC 73 near Lindholm Drive. The Department will construct the project. The Department will use STBG-DA funds allocated by the Charlotte Regional Transportation Planning Organization (CRTPO) up to \$3,095,400 for 60% of the cost of the work. The Municipality shall provide \$2,063,600 (40% nonfederal match) and all costs that exceed the total available funding of \$5,159,000 for the project.

This Project consists of the replacement of Bridge #443 on Morris Field Drive over Norfolk Southern Railroad in Charlotte. This Supplemental Agreement allocates additional STBG-DA funding. The Department will reimburse an additional \$857,325 in STBG funds for a total of \$3,337,352. The Municipality shall provide an additional \$214,338 for a total of \$834,338 for the 20% non-federal match and all costs that exceed the total available funding of \$4,171,690.

This Project consists of improvements of the interchange at I-485 and SR 1009 (John Street – Old Monroe Road). At the request of the Municipality, the Department will construct a ten-foot multi-use path on the west side of East John Street; construct a five-foot sidewalk on the east side of East John Street with a thirteen-foot berm; and remove the super-elevation from East John Street. The Municipality shall reimburse the Department 100% of the actual cost of the work. The estimated reimbursement from the Municipality is \$101,664.32. This agenda item supersedes the item that was approved by the BOT on February 6, 2025.

This Project consists of interchange improvements at the I-85 and I-485 interchange. At the request of the Municipality, the Department will include provisions in the construction contract for the contractor to relocate municipally-owned water and sewer lines. The Municipality shall reimburse the Department the entire cost of said utility work. The estimated reimbursement from the Municipality is \$293,496.

Division 12

City of Hickory Catawba County EB-5937 48178.1.1 48178.2.1 48178.3.1 13180 This Project consists of construction of a multi-use path from City Walk to the Ridgeview Library. The Municipality is responsible for all phases of the Project. This Supplemental Agreement is to increase funding. The Department will participate in an additional amount not to exceed \$1,290,000 (80%) in STBG-DA funds. The Municipality shall be responsible for providing \$322,500 (20%) as their local match and all costs that exceed the new total available funding of \$4,112,500.

City of Hickory Catawba County HL-0002 49347.2.1 49347.3.2 13181 This Project consists of construction of a high visibility signalized pedestrian crossing and safety improvements at US 70 and 4th Street Drive SW. The Municipality is responsible for all phases of the Project. This Supplemental Agreement is to increase funding. The Department will participate in an additional amount not to exceed \$400,000 (80%) in STBG-DA funds. The Municipality shall be responsible for providing \$100,000 (20%) as their local match and all costs that exceed the new total available funding of \$1,000.000.

Division 13 &14

Blue Ridge Southern Railroad (BLU), Buncombe, Haywood, Henderson and Jackson Counties 80000.1.4.181 RAIL This project Addendum 11 to the Blue Ridge Southern Railroad (BLU) Master Rail Freight Assistance Agreement covers construction improvements to the BLU corridor. The project will provide ballast, crossties, surfacing and tamping along the BLU railroad corridor to address impacts related to Hurricane Helene. BLU will be responsible for the construction of the project. The total estimated cost of the project is \$8,000,000 and the total estimated cost to the Department is \$4,000,000.

SUMMARY: There are a total of <u>25</u> agreements for informational purposes only.

Division 1

Hyde County 1SP.20481.4 13152 This Project consists of sediment removal and disposal along Swamp Road in Hyde County for 3,200 linear feet and the replacement of at least three (3) residential driveway culverts. The County shall be responsible for all phases of the Project. The Department will participate in actual costs in an amount not to exceed \$13,000. Costs that exceed this amount shall be borne by the County.

Division 3

City of Wilmington Brunswick County BL-0045 49921.1.1 13167 This Project consists of the design of the downtown Rail Trail. This Supplemental Agreement is to extend the completion date for the Project to 06/08/2030, in lieu of 06/08/2025.

Town of Beulaville Duplin County 3.103111 13176 This Agreement is to provide sweeping along NC 24 and NC 41. The Department will reimburse the Municipality for the actual cost of labor and equipment not to exceed a maximum amount of \$21,600 per year.

Snoring Kangaroo, Inc Onslow County 36249.5003 1000024864 This Project consists of review and inspection of a traffic signal installation at the intersection of SR 1406 (Piney Green Road) and Site Access #1 related to the Patriot Park Development. The Developer shall reimburse the Department 100% of the cost of the Department's review and inspection of the signals. The estimated reimbursement is \$5,000.

Division 4

RBV Fireside LLC Wilson County 36249.4955 1000024605 This Project consists of review and inspection of a traffic signal upgrade at the intersection at NC 42 and SR 1158 (Airport Boulevard). The Developer shall reimburse the Department 100% of the cost of the Department's review and inspection of the signals. The estimated reimbursement is \$5,000.

Division 4, cont.

Town of Weldon Halifax County 36249.4996 1000024712 This Project consists of the development and production of a site location feasibility study for a mobility hub, which will include a potential future passenger rail station. The Municipality has requested the Department to perform the work. The Municipality shall be responsible for 100% of actual costs for the Project. The estimated cost of the Project is \$200,000.

Division 5

Clayton Properties Group, Inc. d/b/a Mungo Homes
Durham County
36249.4983
1000024415

This Project consists of review and inspection of traffic signal upgrades at Doc Nichols Road/Leesville Road [05-1344] based on addition of southbound left-turn lane; and at Shady Grove Road/Leesville Road [05-1338] based on addition of southbound left-turn lane. The Developer shall reimburse the Department 100% of the cost of the Department's review and inspection of the signals. The estimated reimbursement is \$5,000.

Raleigh-Durham Airport Authority Wake County 13039 This Project consists of replacing Runway 5L-23R which will be in conflict with SR 1645 (Lumley Road), necessitating relocating a portion of SR 1645 (Lumley Road) and constructing a new intersection with SR 3099 (Mt. Herman Road). This Memorandum of Understanding identifies the responsibilities of each party to design, construct, maintain, and operate the Project and will suffice for an encroachment agreement for those portions of the project that impact the Department's Right of Way.

Franklin Charter, LLC Franklin County 36249.4989 1000024535 This Project consists of review and inspection of a traffic signal upgrade at the intersection of US 1 at Rolling Acres Road to accommodate an additional northbound left-turn lane. Existing cabinet, controller, software and metal strain poles are to be retained. The Developer shall reimburse the Department 100% of the cost of the Department's review and inspection of the signals. The estimated reimbursement is \$7,000.

Division 5, cont.

Horton Park Investments, LLC Wake County 36249.4988 1000024507 This Project consists of a review and inspection of a traffic signal upgrade at the intersection of Ten-Ten Road and Lufkin Road/US 1 Northbound Ramps intersection [05-2332] based on the addition of a second left-turn lane on the US 1 Northbound Ramp approach. The Developer shall reimburse the Department 100% of the cost of the Department's review and inspection of the signals. The estimated reimbursement is \$7,000.

Town of Apex Wake County 36249.4987 1000024508 This Project consists of a review and inspection of a traffic signal installation at the intersection of Old US 1 and Holland Road/Friendship Road intersection in Apex, NC consisting of wood poles and wireless connectivity to the Old US 1 and Humie Olive Road intersection. The Developer shall reimburse the Department 100% of the cost of the Department's review and inspection of the signals. The estimated reimbursement is \$7,000.

Murphy Oil USA, Inc Wake County 36249.4986 1000024509 This Project consists of a review and inspection of modifications to the westbound left turn lane at the intersection of SR 1007 (Poole Road) at SR 2697 (South New Hope Road) to include a four-foot wide concrete monolithic island to extend along the storage length to beyond the site driveway. This includes modification of the existing grass median and curb and gutter to accommodate the addition of this island. The Developer shall reimburse the Department 100% of the cost of the Department's review and inspection of the signals. The estimated reimbursement is \$3,000.

Division 7

Track West Partners Alamance County 36249.4982 1000024410 This Project consists of a review and inspection of a traffic signal upgrade to existing Signal #07-1806 at the intersection of NC 87 (S. Main Street) and SR 2433 (Moore Street) in Graham. Upgrade will include signalized pedestrian crossing from the new ramp to the 2 existing ramps at the SW & NE corners. Software will be updated to MAXTIME. The Developer shall reimburse the Department 100% of the cost of the Department's review and inspection of the signals. The estimated reimbursement is \$5,000.

Division 7, cont.

Impeccable GSO, LLC **Guilford County** 36249.4984 1000024439

This Project consists of a review and inspection of a traffic signal modification to an existing signal [07-2213] at the intersection of SR 3300 (S. Elm-Eugene Street) and SR 3322 (Wolfetrail Road) in Greensboro. The work consists of signal modifications to accommodate the construction of a fourth (4th) leg at the intersection. The Developer shall reimburse the Department 100% of the cost of the Department's review and inspection of the signals. The estimated reimbursement is \$5,000.

Lennar Carolinas LLC Alamance County 36249.4991 1000024551

This Project consists of review and inspection of a traffic signal installation at the intersection of SR 1996 (Stagecoach Road) and N. 5th Street (Non-System) in Mebane. A signalized pedestrian crossing will be added as part of the signal installation. The Developer shall reimburse the Department 100% of the cost of the Department's review and inspection of the signals. The estimated reimbursement is \$5,000.

City of Mebane Alamance County 7.200119 13171

This Agreement is to provide snow removal along "Subject Roads and Rights of Way Snow and Ice Routes" on the State Highway System that are located within the Municipality. The Department will pay the Municipality for the actual cost for labor and equipment not to exceed a maximum amount of \$140,000 per year.

City of Reidsville Rockingham County BR-0041 36249.4997 13163

This Project consists of replacing Bridge #1 on SR 2817 (Barnes Street) over US 29 in Rockingham County. The Department will prepare the planning document, Project plans and specifications, acquire any needed right of way, relocate, and adjust utilities and construct the Project at no cost to the Municipality. The Municipality shall be responsible for the electrical costs of the lighting upon completion of the Project and for the costs of maintaining the bridge lighting.

Division 8

Randolph County 36249.4985 1000024511

NCDOT Board of Transportation Meeting Minutes

This Agreement is to provide de-icing salt or salt brine to the County for the safe and efficient utilization of transportation systems in Randolph County. The County shall reimburse the Department 100% of the actual cost of the de-icing salt brine. The estimated reimbursement to the Department is \$128.71 / ton for deicing salt and \$0.31 / gallon for salt brine, plus labor and handling.

March 6, 2025

155

Division 10

Mecklenburg County 36249.4994 1000024643

This Project consists of a review and inspection of a traffic signal upgrade (or installation) at the intersection at SR 2459 (Eastfield Road) and Highland Creek Parkway at Eastfield Park. The County shall reimburse the Department 100% of the cost of the Department's review and inspection of the signals. The estimated reimbursement is \$6,000.

Town of Pineville Mecklenburg County EB-5949 48422.3.1 13177 This Project consists of the realignment of Johnston Drive with Church Street at NC 51 (Main Street). This Supplemental Agreement is to extend the completion date for the Project to December 31, 2026, in lieu of April 4, 2025.

Division 12

VOD, LLC Lincoln County 36249.4993 1000024640 This Project consists of a review and inspection of a traffic signal installation at the intersection at BUS NC 16 at Hagers Hollow Drive. The Developer shall reimburse the Department 100% of the cost of the Department's review and inspection of the signals. The estimated reimbursement is \$5,000.

Blume Road, LLC Iredell County 36249.4992 1000024619 This Project consists of a review and inspection of a traffic signal upgrade at the intersection at SR 1112 (Stutts Road) and Mayhew Drive (Town Road). The Developer shall reimburse the Department 100% of the cost of the Department's review and inspection of the signals. The estimated reimbursement is \$5,000.

Division 13

Sheetz, Inc. Buncombe County 36249.4990 1000024542 This Project consists of a review and inspection of a traffic signal upgrade at the intersection of NC 280 (Airport Road) and Spruce Drive (Walmart entrance). The Developer shall reimburse the Department 100% of the cost of the Department's review and inspection of the signals. The estimated reimbursement is \$7,500.

Division 13, cont.

Buncombe County HE-0001B 49742.1.3 13170 This Project consists of the construction of a new connector road from existing roundabout on E. Frederick Law Olmsted Way to proposed new interchange on I-26 in Buncombe County to include a sidewalk. The County will be responsible for maintaining the sidewalk on the new road and along E. Frederick Law Olmsted Way upon completion of the project.

Division 14

Jackson County 36249.4995 1000024648 This Agreement is to provide de-icing salt or salt brine to the County for the safe and efficient utilization of transportation systems in Jackson County. The County shall reimburse the Department 100% of the actual cost of the de-icing salt brine. The estimated reimbursement to the Department is \$142.27 per ton.

NCDOT March 2025 Board of Transportation Agenda Municipal Street System Changes for the Powell Bill Program

There will be no municipal street system changes presented for approval at the March 2025 Board meeting.

<u>No.</u>		Page No.
1	Preliminary Right of Way Plans	R-1 – R-3
3	Final Right of Way Plans	R-4 – R-9
6	Approval of Conveyance of Highway Right of Way Residues by Division	R-10
7	Approval of Conveyance of Surplus Highway Right of Way	R-11
6	Approval of Revision in Control of Access	R-12
8	Approval of Conversion of Residual Area to Highway Right of Way	R-13
7	Approval of Release of Permanent Drainage Easement	R-14
7	Approval of Release of Slope Easement	R-15
9	Approval of Advanced Acquisition of Highway Right of Way – Approval of Settlement	R-16

Preliminary Right of Way Plans

The Preliminary Right of Way Plans for the below projects, including Secondary Roads and Industrial Access Roads, provide for the construction, design, drainage, and control of access as shown on the respective plans.

Based upon the recommendations of the Manager of the Right of Way Unit, the Board finds that such rights of way as shown on these preliminary plans and drawings, including existing public dedicated right of way, are for a public use and are necessary for the construction of said projects.

The rights of way for the location, construction, relocation, and control of access of highways embraced in the below projects shall be as shown in detail on the preliminary right of ways plans and drawings for said projects on file in the Right of Way Unit in the Department of Transportation in Raleigh.

The Board finds such right of way acquisition to be necessary and hereby authorizes the Right of Way Unit to acquire right of way on the below projects either by negotiation or by condemnation through the Attorney General's Office.

(Division 2)

Lenoir County; I.D. No. 045SR1708; Project No. 2C.0544068: SR-1708 (Hugo Church Rd.). Grade, drainage, base & pave.

(Division 3)

Onslow County; I.D. No. R-5885A; Project No. 48353.2.2: NC-24 (West Corbert St.). Replace culvert east of West Shore Dr.

(Division 4)

Nash County; I.D. No. U-5911; Project No. 44642.2.1: NC-48 at NC-4 intersection. Construct roundabout.

(Division 5)

Wake County; I.D. No. BL-0052; Project No. 50275.2.1: SR-6107 (North Main St.) from Trellis Point Dr. to Arbor Creek Dr.

Wake County; I.D. No. BO-2405B; Project No. 50934.2.1: Complex design ADA TAP less than 5,000 population curb ramps.

Warren County; I.D. No. HS-2005O; Project No. 49309.2.16: US-1/US-158 at SR-1237 (Mason Drewry Rd.). Intersection realignment.

(Division 6)

Robeson County; I.D. No. HN-0021; Project No. 51171.2.1: NC-71 at SR-1001 (Shannon Rd.) Construct roundabout.

(Division 7)

Alamance County; I.D. No. I-6059; Project No. 48689.2.1: I-40/I-85 FROM SR-1981 (Trollingwood-Hawfields Rd.) in Mebane.

Preliminary Right of Way Plans-continued (Division 7)-continued

Caswell County; I.D. No. BR-0165; Project No. 67165.2.1:

Replace bridge # 160013 on NC-119 over Hyco River/Hyco Lake.

Guilford County; I.D. No. BR-007; Project No. 67077.2.1:

Replace bridge # 400131 on SR-2770 over US-70.

Rockingham County; I.D. No. B-5729; Project No. 45685.2.1:

Replace bridge # 134 on NC-700 over Dan River.

Rockingham County; I.D. No. BR-0155; Project No. 67155:

Replace bridge # 7801636 on US-158 over Hogan's Creek.

(Division 8)

Randolph County; I.D. No. BP8-R025; Project No. BP8.R025.2:

Replace bridge # 151 in Randolph County.

(Division 9)

Davidson County; I.D. No. P-5731; Project No. 47610.2.1:

East 5th Ave. Construct A grade separation of the rail line and East 7th Ave.

(Division 10)

Mecklenburg County; I.D. No. EB-6052; Project No. 49221.2.1:

W.T. Harris Blvd. from North Tyson St. to JW Clay Blvd. Construct shared-use path.

Union County; I.D. No. U-5769B; Project No. 50182.2.3:

NC-16 (Providence Rd. South) from SR-1321 (Cuthbertson Rd.) in Weddington to SR-3530 (Waxhaw Parkway) in Waxhaw. Widen to multi-lanes.

(Division 11)

Ashe County; I.D. No. 005SR1317; Project No. DF18311.2005102.PR:

This is for the Helene Emergency Ashe 262 bridge replacement on SR-1317 (Rich Hill Rd.)

Ashe County; I.D. No. 005SR1552; Project No. DF18311.2055137.PR:

This is for the Helene Emergency Ashe 121 bridge replacement on SR-1552 (Willie Brown Rd.)

Ashe County; I.D. No. 005SR1577; Project No. DF18311.2005593.PR:

This is for the Helene Emergency Ashe BP-005-2831 structure replacement on SR-1577 (Jack Blackburn Rd.)

Avery County; I.D. No. 006NC184; Project No. DF18311.1006072.PR:

This is for the Helene Emergency Avery BP-006-2064 structure replacement on NC-184.

Avery County; I.D. No. 006SR1305; Project No. DF18311.2006305.PR:

This is for the Helene Emergency Avery 101 bridge replacement on SR-1305 (Elk River Rd.)

Preliminary Right of Way Plans-continued (Division 11)-continued

Avery County; I.D. No. 006SR1321; Project No. DF18311.2006186.PR:

This is for the Helene Emergency Avery 30 bridge replacement on SR-1321 (Curtis Creek Rd.)

Caldwell County; I.D. No. BP11-R008; Project No. BP11.R008.2:

Replace bridge # 130011 on SR-1545 over Zachs Fork Creek.

Watauga County; I.D. No. 095NC105; Project No. DF18311.1095024.PR:

This is for the Helene Emergency Watauga 378 structure replacement on NC-105.

Watauga County; I.D. No. 095SR1211; Project No. DF18311.2095756:

This is for the Helene Emergency Watauga 23 bridge replacement on SR-1211 (Phillips Branch Rd.).

Watauga County; I.D. No. 095SR1214; Project No. DF18311.2095276.PR:

This is for the Helene Emergency Watauga 95 bridge replacement on SR-1214 (Dale Adams Rd.).

Watauga County; I.D. No. 095SR1215; Project No. DF18311.2095737.PR:

This is for the Helene Emergency Watauga 178 bridge replacement on SR-1215 (Isaacs Branch Rd.).

Watauga County; I.D. No. 095SR1321; Project No. DF18311.2095208.PR:

This is for the Helene Emergency Watauga 258 bridge replacement on SR-1321 (Doe Ridge Rd.)

Watauga County; I.D. No. 095SR1339; Project No. DF18311.2095071:

This is for the Helene Emergency Watauga 187 bridge replacement on SR-1339 (Hopewell Church Rd.).

Wilkes County; I.D. No. 097SR1348; Project No. 36249.4801:

Project consists of the construction of SR-1348 (Rendezvous Mountain Rd.) from SR-1346 (Shingle Gap Rd.) to the end of the State Maintenance.

(Division 13)

Buncombe County; I.D. No. HL-0013; Project No. 49469.2.1:

9TH St. replace bridge 522 over Tomahawk Branch in Black Mountain.

Madison County; I.D. No. BR-0251; Project No. 50844.2.1:

Replace 5 timber bridges in Madison County: Bridges # 72 and 74 over Foster Creek on SR-1341 (Foster Creek Rd.); Bridge # 381 over Big Laurel Creek on SR-1339 (Jarrett Cover Rd.); Bridge #500 over Big Laurel Creek on SR-1336 (Buckner Branch Rd.); and, Bridge # 515 over Buckner Branch on SR-1366 (Buckner Branch Rd.).

PRELIMINARY RIGHT OF WAY PLANS

32 PROJECT(S)

\$ 0.00

Final Right of Way Plans

Right of way acquisition in accordance with the preliminary right of way plans on file in the Right of Way Unit has been determined to be necessary for public use and was authorized by the Board. Certain changes in the right of way have necessitated alteration of the preliminary right of way plans. Final plans have been prepared and provided for the construction, design, drainage, and control of access for these projects. The Board finds that such rights of way and control of access as shown on the final plans are for public use and are necessary for construction. The sections of roads which were shown on the preliminary plans as sections of roads to be abandoned are hereby abandoned and removed from the State Highway System for Maintenance upon the completion and acceptance of the project.

The rights of way for the location, design and construction of highways embraced in the following projects shall be as shown in detail on the final plans for said projects as follows:

(Division 1)

Project No. 8.111229; Camden/Pasquotank County; I.D. No. R-0071EB US-17 from SR-1226 to existing US-17/US-158 near Morgan's Corner. Grading, paving, drainage & structure.

Project No. 42300.2.1; Pasquotank County; I.D. No. B-5139

Bridge # 21 over Knobbs Creek on SR-1332 (Creek Rd.). Grading, paving, drainage & structure.

Project No. 8.1112210; Pasquotank County; I.D. No. R-071EC

US-17 from existing US-17/US-158 near Morgan's Corner to SR-1338 near Berea Church.

Grading, paving, guardrail, drainage & structure.

(Division 5)

Project No. 51050.1.1; Durham County; I.D. No. EB-5704

Raynor Street between Miami Blvd. and Hardee St.

Grading, paving, guardrail, drainage & structure.

Project No. 50411.2.1; Durham County; I.D. No. EB-5715

From West Murray Ave. to SR-2316 (North Roxboro St.).

Grading, paving, guardrail, drainage & structure.

Project No. 36268.2.31; Durham County; I.D. No. U-4726HN

Hillandale Rd. from I-85 to NC-147.

Grading, paving, guardrail, drainage & structure.

Project No. 50400.2.1; Durham County; I.D. No. U-5717

U-15/501 (Durham Chapel Hill Blvd.) and SR-1116 (Garrett Rd.) converging the at-grade intersection to an interchange.

Grading, paving, guardrail, drainage & structure.

(Division 5)-continued

Project No. BP5.R100.2; Granville County; I.D. No. BP5-R100

Bridge # 12 over Tabbs Creek on SR-1609 (Ed Harris Rd.).

Grading, paving, guardrail, drainage & structure.

Project No. 42237.2.1; Person County; I.D. No. B-5102

Bridge # 11 over South Hyco Creek on US-158.

Grading, paving, guardrail, drainage & structure.

Project No. 17BP.5.R.63; Vance County; I.D. N/A

Bridge # 52 over Weaver Creek on SR-1518 (Stewart Farm Rd.).

Grading, paving, guardrail, drainage & structure.

Project No. 41065.31; Vance County; I.D. No. U-4916

SR-1165 (Beckford Dr.) from Harrison Street to North Park Drive.

Grading, paving, guardrail, drainage & structure.

Project No. 17BP.5.R.79-216; Wake County; I.D. No. N/A

Bridge # 216 over Buffalo Creek on SR-2366 (Old Battle Bridge Rd.).

Grading, paving, guardrail, drainage & structure.

Project No. 46927.2.1; Wake County; I.D. No. P-5715

New Hope Church Rd. grade separation over CSX Railroad (crossing #630607N at milepost S 152.32)

Drainage, grading, paving, retaining walls, signals, structure & widening.

Project No. 46932.2.1; Wake County; I.D. No. P-5720

Proposed grad separation of SR-2006 (Durant Rd.) over CSX S-Line in Raleigh. Grading, paving, guardrail, drainage & structure.

Project No. 48950.2.6; Wake/Franklin County; I.D. No. W-5805E

NC-98 and SR-2057/SR-4465/SR-1106 (Moore's Pond Rd.)

Grading, paving, guardrail, drainage & structure.

Project No. 43998; Wake County; I.D. No. N/A

Extension of Grandmark St. from end of existing Grandmark St. to Capcom Ave.

Curb and gutter, drainage, grading & paving.

Project No. BRSTP-0520(053); Wake County; I.D. No. B-5556

Bridge # 490 over Walnut Creek Lake Dam Rd.

Grading, paving, guardrail, drainage & structure.

Project No. 49606.2.1; Wake County; I.D. No. BL-0022

Ransdell Rd. and North St. pedestrian improvements in downtown Fuguay-Varina.

Curb and gutter, drainage, sidewalk & paving.

Project No. 43714.2.2; Wake County; I.D. No. C-5604OA

New Bern Ave. sidewalk & transit improvement project.

Curb and gutter, drainage, grading & paving.

(Division 5)-continued

Project No. 49178.2.1; Wake County; I.D. No. EB-6048

Bus.-64 (Wendell Blvd.) from Hanor Lane to W. Academy St.

Sidewalk, grading, paving & drainage.

Project No. 41821.3.13; Wake County; I.D. No. EL-5100AB

NC-98 Bypass to Quatrefoil Rd. Crenshaw Multi-use page.

Grading, paving, erosion control, pavement marking, traffic control & signing.

Project No. 41821.2.\2; Wake County; I.D. No. EL-5100CD

Northbound side of Smithfield Rd. from Steeple Square Court to Edenburghs Keep Dr. Grading, paving, drainage & erosion control.

Project No. 49367.2.3; Wake County; I.D. No. HL-0008G

SR-1375 (Lake Wheeler Rd.) & SR-1393 (Hilltop Needmore Rd.).

Grading, paving, drainage & signals.

Project No. 49367.2.15; Wake County; I.D. No. HL-00081

SR-1010 (Ten Ten Rd.) at SR-1386 (Graham Newton Rd./Bells Lake Rd.) widen for left-turn lane on each approach.

Grading, paving, widening, drainage & signals.

Project No. 012329062; Wake County; I.D. No. N/A

Town of Holly Springs, NC-55 (Main St.) right turn lane from 420' south of SR-1152 (Holly Springs Rd.) to SR-1152 (Holly Springs Rd.).

Grading, paving, drainage & structures.

Project No. 49616.2.1; Wake County; I.D. No. HL-0031

Construct left turn lanes at SR-1007 (Poole Rd.) and SR-2233 (Smithfield Rd.) intersection.

Grading, paving, drainage & signals.

Project No. 48263.2.1; Wake County; I.D. No. SM-5705S/HL-0041

US-401 (Main St.) at SR-2768 (Judd Parkway).

Grading, paving, drainage & signals.

Project No. 50278.2.1; Wake County; I.D. No. HL-0050

SR-1349 (Dillard Dr.) from SR-1319 (Jones Franklin Rd.) to Village Tavern Way. Grading, paving & drainage.

Project No. PW 2000-20; Wake County; I.D. No. N/A

Durant Rd. widening from Falls of Neuse Rd. to Capital Blvd.

Grading, paving, drainage & signals.

Project No. 48267.2.1; Wake County; I.D. No. SM-5705R

SR-1006 (Old Stage Rd.) at SR-2711 (Vandora Springs Rd.)

Grading, paving, drainage & signals.

(Division 5)-continued

Project No. TOC 99-040; Wake County; I.D. No. N/A

SR-1613 (Davis Dr.) in Cary from south of Park Village Dr. to north of SR-3014 (Morrisville Carpenter Rd.).

Grading, drainage, paving, curb and gutter, traffic signals & R.C. box culverts.

Project No. 34449.2.2; Wake County; I.D. No. U-4901A

SR-2000 Falls of Neuse Rd. between SR-2002 (Raven Ridge Rd.) and SR-4454 (Waterwood Court).

Widening, paving, grading, drainage, signals, signing, retaining walls & curb and gutter.

Project No. 42379.1.3; Wake County; I.D. No. U-5118BA

Roadway improvements on US-1A (Ligon Mill Rd./Main St.) to Walmart Driveway. Grading, paving, drainage, erosion control & signals.

Project No. 45430.2.1; Wake County; I.D. No. U-5317

SR-5056 (Judd Parkway) from NC-42 (Academy St.) to NC-55 (Broad St.), NC-42 (Academy St.), SR-1105 (Coley Farm Rd.), SR-1179 (S. Bridge St.), and NC-55 (Broad St.).

Grading, paving, drainage & signals.

Project No. 55056.2.F1; Wake County; I.D. No. U-5515

SR-1930 (Stadium Dr.) from Glenco Dr. to US-1A (North Main St.) Grading, paving, drainage, utilities & signals.

Project No. 44107.2.1; Wake County; I.D. No. U-5529

SR-1115 (Avent Ferry Rd.) near SR-1114 (Ralph Stephens Rd.).

Grading, paving, curb and gutter, sidewalk, drainage, pavement markings, signing, signal & traffic control.

Project No. 44111.1F8; Wake County; I.D. No. U-5530GA

Park Depot Greenway: approximately 0.33-miles of new location greenway approximately 0.07-miles boardwalk; NC-55: approximately 0.05-miles of median and ditch improvements.

Grading, boardwalk, drainage, paving, signing & markings.

Project No. 44111.2.16; Wake County; I.D. No. U-5530OB

Leesville Rd. safe routes to school.

Grading, paving, drainage & signals.

Project No. 44112.2.1; Wake County; I.D. No. U-5537

Improvements to SR-1521 (Lake Pine Dr.) from east of Pine Plaza Dr./MacGregor Pines Dr. to Apex Town Limits (northeast of Versailles Dr.). Grading, paving, drainage & culvert.

Project No. 47167.3.1; Wake County; I.D. No. U-5618

SR-3014 (Morrisville Carpenter) roadway improvements.

Grading, paving, drainage & signals.

(Division 5)-continued

Project No. 54032.2.1; Wake County; I.D. No. U-5746

US-401 (Fayetteville Rd.) from SR-1467/SR-2839 (Allen St.) to north of SR-1010 (Ten Ten Rd.)

Grading, paving, drainage & signals.

Project No. 47916.2.1; Wake County; I.D. No. U-6096

SR-1301 (Purfoy Rd.) at SR-2765/SR-3736 (Old Honeycutt Rd.) intersection. Grading, paving, drainage & signals.

Project No. 36249.4025; Wake County; I.D. No. U-6241

US-401 Bus. (Main St.) form Jonesville Rd. to north of Young St. Grading, paving, drainage & signals.

Project No. 49186.2.1; Wake County; I.D. No. U-6244

US-64 Bus. (Wendell Blvd.) at SR-1007 (Wendell Falls Pkwy.) intersection. Grading, paving, drainage & signals.

Project No. 50138.2.FD9; Wake County; I.D. No. W-5601G

SR-1007 (Poole Rd.) at SR-2697 (New Hope Rd.) Grading, paving, drainage & signals.

Project No. 50138.2.225; Wake County; I.D. No. W-5061HP

SR-1375 (Lake Wheeler Rd.) at SR-1390 (Optimist Farm Rd.). Grading, paving, drainage & signals.

Project No. 4851.2.37; Wake County; I.D. No. W-5705AK

SR-25115 (Old Faison Rd.) at SR-2516 (Hodge Rd.) and I-87 southbound ramp. Grading, paving, drainage & signals.

Project No. 44851.2.5; Wake County; I.D. No. W-5705E/SM-5705F

SR-2049 (Forestville Rd.) at SR-2215 (Buffaloe Rd.).

Grading, paving, drainage & signals.

Project No. 44851.2.9; Wake County; I.D. No. W-5705H

SR-2509 (Mail Plantation Rd.) at SR-2506 (Major Slade Rd.), SR-2506 (Major Slade Rd.) at SR-2233 (Smithfield Rd.)

Grading, paving, drainage & signals.

Project No. 80000.2.3.4; Wake County; I.D. No. Y-4805F

Proposed crossing closure at SR-2513 (Favetteville St.) and the Carolina Coastal Railway Tracks; crossing # 465 681P. Grading, paving, drainage & signals.

Project No. BP5.R112.2; Warren County; I.D. No. BP5-R112

Bridge # 126 over Phoebes Creek on SR-1116 (Perry Town Rd.). Grading, paving, drainage & signals.

(Division 7)

Project No. 45337.2.7; Rockingham County; I.D. No. W-2807G

SR-1914 (Oregon Hill Rd.) at SR-2023 (Guerrant Springs Rd.).

Grading, paving, drainage, traffic control, pavement marking, erosion control, signing & utilities.

(Division 10)

Project No. 47866; Cabarrus County; I.D. No. N/A

Intersection of SR-13947 (Poplar Tent Rd.), SR-1414 (Rock Hill Church Rd.) and Eva Dr.

Grading, drainage, milling, concrete curb and gutter, concrete monolithic island, paving, traffic signals & thermoplastic pavement marking.

Project No. 44856.2.19; Mecklenburg County; I.D. No. W-5710S

Intersection of SR-2108 (Sunset Rd.) and SR-2019 (Peachtree Rd.).

Grading, drainage, milling, paving, traffic signals & thermoplastic pavement marking.

(Division 14)

Project No. BP14.R007.2; Haywood County; I.D. No. BP14-R007

Bridge # 3 over Pigeon River on SR-18887 (Chinquapin Rd.) from US-276 (Cruso Rd.) to north of Campers Lane.

Grading, paving, drainage & structures.

FINAL RIGHT OF WAY PLANS

57 PROJECT(S)

\$ 0.00

Approval of Conveyance of Highway Right of Way Residues

It is hereby resolved, based upon the recommendation of the Manager of the Right of

Way Unit, that the following highway right of way conveyances are approved:

(Division 7)

Project U-2525B, Parcels 030, 031, 032 & 035, Greensboro Eastern Loop From North of US-70 Relocation to US-29 Guilford County

Conveyance of approximately 11.120-acre area comprised of three (3) A-class residues, one (1) B-class residue, and one (1) C-class residue to **The City of Greensboro** for public use for Sanitary Sewer System upgrades to serve the North Carolina National Guard, to be added to the County's inventory. A reverter clause will be included in the instrument so if this 11.120-acre area is no longer needed for public purposes, the County will convey the area back to the Department at no expense to the Department. The Department acquired theses residue for \$299,568.25 between 1995 and 2013.

(Division 8)

Project R-5726, Parcel 133, NC-211 from NC-73 in West End to SR-1241 (Holly Grove Church Road) Widen to Multi-Lanes Moore County

Conveyance of approximately 2.789-acre area comprised of one (1) B-class residue to **Moore County** for public use for Sanitary Sewer System upgrades for Seven Lakes and West End, to be added to the County's inventory. A reverter clause will be included in the instrument so if this 2.789-acre area is no longer needed for public purposes, the County will convey the area back to the Department at no expense to the Department. The Department acquired this residue for \$9,425.00 in 2022.

(Division 13)

Project B-4258, Parcel 000, Replace Bridge #7 Over Broad River and Approaches on US-64

Rutherford County

Conveyance of the Original Bridge # 7 (US-64/74A) to **The Town of Lake Lure** as outlined in the Transfer of Ownership Agreement entered by the Town and the Department on September 1, 2010. This is for approval for the Manager of Right of Way to sign the proper document as prepared by the Attorney General's office.

CONVEYANCE OF HIGHWAY RIGHT OF WAY RESIDUES BY DIVISION 3 PROJECT(S) \$-0-

Approval of Conveyance of Surplus Highway Right of Way

It is hereby resolved, based upon the recommendation of the Manager of the Right of Way Unit that the following highway right of way conveyances are approved:

(Division 09)

Project U-2827B, Parcels 130, 182, 217 & 900, Replace Bridges # 178, 269, 278, 286, 288, 291, 293, 305, 312, 313 & 336, US-421/NC-150/Business-40, West of 4th Street to East of Church Street Forsyth County

Disposal of approximately 2.054-acre surplus right of way to **The City of Winston-Salem**. for no consideration. This surplus area was acquired as Highway Right of Way for \$450,085.00 between 2015 and 2021.

CONVEYANCE OF HIGHWAY SURPLUS RIGHT OF WAY BY DIVISION 1 PROJECT(S) \$-0-

Approval of Revision in Control of Access

It is hereby resolved, based upon the recommendation of the Manager of the Right of Way Unit that the following highway right of way conveyances are approved:

(Division 3)

Project R-0097B, Parcel 016, US-17 from SC Line to 0.86 Miles West of NC-904 at Grissettown

Brunswick County

Revision in the control of access along US-17 to **HEPCAL**, **LLC** for no consideration.

Project R-0097C, Parcel 017, US-17 from 0.86 Mile West of NC-904 at Grissettown to 0.44 Mile West of SR-1316

Brunswick County

Revision in the control of access along US-17 to **Hardee Timber Tract**, **LLC** for no consideration.

(Division 9)

Project 6.6010019, Parcel 068, Relocation of NC-109 Beginning at Station 7+65.5 a Point at the Intersection of NC-109 & SR-2509 in Denton, Thence in a Northerly Direction to Station 18+00, a Point in NC-109 470'+/- North of the NC-109 Bridge over US-64

Davidson County

Revision in the control of access along NC-109 to **Davidson County** for no consideration. If the County ceases to use this revision for Public Use in the future the Control of Access with revert as originally acquired by the Department.

CONVEYANCE OF REVISION IN CONTROL OF ACCESS BY DIVISION 3 PROJECT(S) \$-0-

Approval of Conversion of Residual Area to Highway Right of Way

It is hereby resolved, based upon the recommendation of the Manager of the Right of Way Unit that the following highway right of way conveyances are approved:

(Division 2)

Project R-5777C, Parcel 618, US-70 Road Improvements From the Havelock Bypass to East of SR-1116 (Thurman Road) Craven County

The Department was conveyed an 0.185-acre area from Hilda H. Petifer, Unmarried during the construction of project R-5777C for \$40,000.00 in 2023. The department needs to convert 0.060 acre to Highway Right of Way. The remaining 0.125 acres will remain available for sale or further use by the Department.

Project R-5777C, Parcel 619, US-70 Road Improvements From the Havelock Bypass to East of SR-1116 (Thurman Road) Craven County

The Department was conveyed an 0.183-acre area from Tarlton Walker during the construction of project R-5777C for \$40,000.00 in 2022. The department needs to convert 0.065 acre to Highway Right of Way. The remaining 0.118 acres will remain available for sale or further use by the Department.

Project R-5777C, Parcel 620, US-70 Road Improvements From the Havelock Bypass to East of SR-1116 (Thurman Road) Craven County

The Department was conveyed an 0.385-acre area from Effie J. Sharp-Fair during the construction of project R-5777C for \$45,000.00 in 2022. The department needs to convert 0.288 acre to Highway Right of Way. The remaining 0.097 acres will remain available for sale or further use by the Department.

APPROVAL OF CONVERSION OF RESIDUAL AREA TO HIGHWAY RIGHT OF WAY

3 PROJECT(S) \$-0-

Approval of Release of Permanent Drainage Easement

It is hereby resolved, based upon the recommendation of the Manager of the Right of Way Unit that the following highway right of way conveyances are approved:

(Division 8)

Project 063SR1203, Parcel 000, SR-1203 Johnson Street Moore County

The Department acquired a 20-Foot Drainage Easement from Seymour Trust in 1970. The department no longer requires an easement due to onsite drainage improvements. The requestor, Quattlebaum Properties H, LLC, has requested the department to release the 20-Foot Drainage Easement. This is to request authority for the Manager of Right of Way to sign the appropriate instrument.

APPROVAL OF RELEASE OF PERMANENT DRAINAGE EASEMENT 1 PROJECT(S) \$-0-

Approval of Release of Slope Easement

It is hereby resolved, based upon the recommendation of the Manager of the Right of Way Unit that the following highway right of way conveyances are approved:

(Division 5)

Project U-0083A, Parcel 013, Extension of McDowell & Dawson Streets to South Saunders Street and improvements to South Saunders Street in Raleigh Wake County

The Department acquired a 0.020-Acre Slope Easement from Frank R. Anderson Realty & Investment Company in 1981. The department no longer requires an easement due to onsite improvements. The requestor, **The City of Raleigh**, has requested the department to release the 0.020-Acre Slope Easement. This is to request authority for the Manager of Right of Way to sign the appropriate instrument.

APPROVAL OF RELEASE OF SLOPE EASEMENT 1 PROJECT(S) \$-0-

Advanced Acquisition of Highway Right of Way

Upon recommendation of the Manager of the Right of Way Unit, the Board has been requested to authorize the acquisition of the following properties through negotiation or condemnation for purposes of highway construction in order to prevent undue hardship on property owners or to protect the right of way corridor from development prior to regular project approval. The Board finds such acquisitions to be necessary, and hereby authorizes the Right of Way Branch to acquire said properties either by negotiation or by condemnation through the Office of the Attorney General.

APPROVAL OF SETTLEMENT

(Division 9)

Property of Katherine Loafman I.D. No. R-2247D, Parcel 966 WBS 34409.2.27 Forsyth County Protective Purchase Settlement for \$1,400,000.00

Property of SECU*RE, Inc. I.D. No. R-2247D, Parcel 1034 WBS 34409.2.27 Forsyth County Protective Purchase Settlement for \$326,440.00

APPROVAL OF ADVANCE ACQUISTION OF HIGHWAY RIGHT OF WAY SETTLEMENTS 2 PROJECT(S) \$1,726,440.00

NORTH CAROLINA BOARD OF TRANSPORTATION RECOMMENDED ALLOCATION OF HIGHWAY MAINTENANCE APPROPRIATIONS FISCAL YEAR 2024-2025

Thus far in Fiscal Year 2025 the Board has approved \$2,655,394,928 in highway maintenance allocations. An initial maintenance allocation totaling \$2,215,993,362 was approved on July 10, 2024. Supplemental allocations were approved September 5, 2024, in the amount \$50,000,000, October 3, 2024, in the amount of \$122,000,000, and February 6, 2025, in the amount of \$267,401,566.

At this time, staff recommend allocating \$50,000,000 from previous years' credit reserves which will be utilized as State Match for the additional \$250M Quick Release received from FHWA.

The allocation summary is detailed in Table 1, beginning on page S-2. Recommended allocations for each program are detailed in Tables 2 through 8, beginning on page S-5.

NORTH CAROLINA BOARD OF TRANSPORTATION RECOMMENDED ALLOCATION OF HIGHWAY MAINTENANCE APPROPRIATIONS FISCAL YEAR 2024-2025

Table 1 - MAINTENANCE ALLOCATION SUMMARY

SCHEDULE I – GENERAL MAINTENANCE RESERVE (GMR)							
SCHEDULE I (a) -	- TRADITIONAL GMR	INITIAL ALLOCATION	SUPPLEMENTAL ALLOCATION	TOTAL ALLOCATION			
Asset Maintenance Research and Dev State and Federal Emergency	relopment Obligation	67,030,000 17,081,625 19,127,000 75,969,751	0 0 0 50,000,000	67,030,000 17,081,625 19,127,000 125,969,751			
Division Distributio	Enterprise Programs Subtotal	\$179,208,376 947,269,298	\$50,000,000 0	\$229,208,376 947,269,298			
	Traditional GMR Total	\$1,126,477,674	\$50,000,000	\$1,176,477,674			
SCHEDULE 1(b) – EMERGENCY GMR							
Statewide Emerge Division Snow and		33,731,212 60,000,000	0 0	33,731,212 60,000,000			
	Emergency GMR Total	\$93,731,212	0	\$93,731,212			
G	eneral Maintenance Reserve Total	\$1,220,208,886	\$50,000,000	\$1,270,208,886			
SCHEDULE II – R	OADSIDE ENVIRONMENTAL	INITIAL ALLOCATION	SUPPLEMENTAL ALLOCATION	TOTAL ALLOCATION			
Asset Maintenance	e and Operations	5,150,000	0	5,150,000			
Division Distributio	n	113,743,756	0	113,743,756			
	Roadside Environmental Total	\$118,893,756	\$0	\$118,893,756			

NORTH CAROLINA BOARD OF TRANSPORTATION RECOMMENDED ALLOCATION OF HIGHWAY MAINTENANCE APPROPRIATIONS FISCAL YEAR 2024-2025

Table 1 – MAINTENANCE ALLOCATION SUMMARY CONTINUED

SCHEDULE III – CONTRACT RESURFACING	INITIAL ALLOCATION	SUPPLEMENTAL ALLOCATION	TOTAL ALLOCATION
Cashflow Repayment	308,080,120	0	308,080,120
Cashflow from Future Years	(315,000,000)	0	(315,000,000)
Cashflow Repayment Subtotal	(6,919,880)	0	(6,919,880)
Asset Maintenance and Operations	8,644,432	0	8,644,432
Division Distribution	628,275,448	0	628,275,448
Contract Resurfacing Total	\$630,000,000	\$0	\$630,000,000
SCHEDULE IV – PAVEMENT PRESERVATION	INITIAL ALLOCATION	SUPPLEMENTAL ALLOCATION	TOTAL ALLOCATION
Cashflow Repayment	42,900,134	0	42,900,134
Cashflow from Future Years	(42,900,134)	0	(42,900,134)
Cashflow Repayment Subtotal	0	0	0
Division Distribution	85,800,267	0	85,800,267
Pavement Preservation Total	\$85,800,267	\$0	\$85,800,267
SCHEDULE V – BRIDGE PROGRAM	INITIAL ALLOCATION	SUPPLEMENTAL ALLOCATION	TOTAL ALLOCATION
Central Distribution	193,215,074	0	193,215,074
Project level Cashflow for FY 2026	66,209,130	0	66,209,130
Project level Cashflow for FY 2027	62,008,910	0	62,008,910
Project level Cashflow for FY 2028	36,286,925	0	36,286,925
Project level Cashflow for FY 2029	15,964,950	0	15,964,950
State and Federal Obligations	8,060,000	0	8,060,000
Division Distribution	128,810,050	0	128,810,050
Bridge Program Total	\$510,555,039	\$0	\$510,555,039

SCHEDULE VI – BRIDGE PRESERVATION	INITIAL ALLOCATION	SUPPLEMENTAL ALLOCATION	TOTAL ALLOCATION
Central Distribution Project level Cashflow for FY 2026 Project level Cashflow for FY 2027	50,985,048 3,000,000 1,961,900	0 0 0	50,985,048 3,000,000 1,961,900
Division Distribution	33,990,032	0	33,990,032
Bridge Preservation Total	\$89,936,980	\$0	\$89,936,980
GRAND TOTAL	\$2,655,394,928	\$50,000,000	\$2,705,394,928

SCHEDULE I(a) - TRADITIONAL GENERAL MAINTENANCE RESERVE

Staff recommend allocating \$50,000,000 from previous years' credit reserve to be utilized as State Match for the additional \$250M Quick Release received from FHWA.

This recommendation increases the Traditional General Maintenance Reserve allocation to \$1,176,477,674.

Table 2 - Traditional General Maintenance Reserve

Division	Initial Allocation	Supplemental Allocation	Total Allocation	
1	63,294,482	0	63,294,482	
2	61,428,171	0	61,428,171	
3	68,019,402	0	68,019,402	
4	72,464,615	0	72,464,615	
5	86,566,576	0	86,566,576	
6	68,111,504	0	68,111,504	
7	72,116,208	0	72,116,208	
8	70,565,850	0	70,565,850	
9	60,867,211	0	60,867,211	
10	69,886,549	0	69,886,549	
11	63,153,773	0	63,153,773	
12	68,728,014	0	68,728,014	
13	63,422,456	0	63,422,456	
14	58,644,487	0	58,644,487	
Subtotal	\$947,269,298	\$0	\$947,269,298	
Asset Maintenance & Operations	67,030,000	0	67,030,000	
Research and Development	17,081,625	0	17,081,625	
State and Federal Obligation	19,127,000	0	19,127,000	
Emergency	75,969,751	50,000,000	125,969,751	
Subtotal	\$179,208,376	\$50,000,000	\$229,208,376	
Grand Total	\$1,126,477,674	\$50,000,000	\$1,176,477,674	

SCHEDULE I(b) – EMERGENCY GENERAL MAINTENANCE RESERVE

No changes are recommended for Emergency GMR at this time.

Table 3 – Emergency General Maintenance Reserve

Division	Initial Allocation	Supplemental Allocation	Total Allocation	
4	054 000	0	054.000	
1	954,980	0	954,980	
2 3	898,072	0	898,072	
	495,072	0	495,072	
4	1,607,645	0	1,607,645	
5	4,687,181	0	4,687,181	
6 7	782,823	0	782,823	
7	7,647,639	0	7,647,639	
8 9	1,319,430	0	1,319,430	
	4,809,199	0	4,809,199	
10	3,811,811	0	3,811,811	
11	11,821,669	0	11,821,669	
12	2,212,144	0	2,212,144	
13	10,460,021	0	10,460,021	
14	8,492,314	0	8,492,314	
Subtotal	\$60,000,000	\$0	\$60,000,000	
Asset Maintenance & Operations	0	0	0	
Research and Development	0	0	0	
State and Federal Obligation	0			
Statewide Emergency Funds	33,731,212	0	33,731,212	
Subtotal	\$33,731,212	\$0	\$33,731,212	
Grand Total	\$93,731,212	\$0	\$93,731,212	

SCHEDULE II - ROADSIDE ENVIRONMENTAL

No changes are recommended for Roadside at this time.

Table 4 – Roadside Environmental

Division	Initial Allocation	Supplemental Allocation	Total Allocation		
1	7,296,786	0	7,296,786		
2	6,699,117	0	6,699,117		
3	7,417,993	0	7,417,993		
4	9,481,972	0	9,481,972		
5	8,935,917	0	8,935,917		
6	8,329,135	0	8,329,135		
7	7,575,114	0	7,575,114		
8	9,516,384				
9	7,487,586	7,487,586 8,101,780			
10	8,101,780				
11	7,416,129	0	7,416,129		
12	8,525,002	0	8,525,002		
13	8,161,432	0	8,161,432		
14	8,799,409	0	8,799,409		
Subtotal	\$113,743,756	\$0	\$113,743,756		
Asset Maintenance & Operations	5,150,000	0	5,150,000		
Research and Development	0	0	0		
State and Federal Obligation	0.00	0	0.00		
Subtotal	\$5,150,000	\$0	\$5,150,000		
Grand Total	\$118,893,756	\$0	\$118,893,756		

SCHEDULE III - CONTRACT RESURFACING

No changes are recommended for Contract Resurfacing at this time

Table 5 - Contract Resurfacing

Division	Initial Allocation	Supplemental Allocation	Total Allocation
1	48,214,819	0	48,214,819
2	42,926,845	0	42,926,845
3	54,225,259	0	54,225,259
4	51,518,842	0	51,518,842
5	59,086,089	0	59,086,089
6	39,164,729	0	39,164,729
7	43,705,738	0	43,705,738
8	51,992,703	0	51,992,703
9	41,144,406	0	41,144,406
10	49,138,657	0	49,138,657
11	32,055,312	0	32,055,312
12	45,588,650	0	45,588,650
13	33,532,752	0	33,532,752
14	35,980,646	0	35,980,646
Subtotal	\$628,275,448	\$0	\$628,275,448
Cashflow Repayment	308,080,120	0	308,080,120
Cashflow from Future Years	(315,000,000)	0	(315,000,000)
Asset Maintenance & Operations	8,644,432	0	8,644,432
Research and Development	0	0	0
State and Federal Obligation	0	0	0
Subtotal	\$1,724,552	\$0	\$1,724,552
Grand Total	\$630,000,000	\$0	\$630,000,000

SCHEDULE IV - PAVEMENT PRESERVATION

No changes are recommended for Pavement Preservation at this time.

Table 6 – PAVEMENT PRESERVATION

Division	Initial Allocation	Supplemental Allocation	Total Allocation
1	4,797,032	0	4,797,032
2 3	5,686,466	0	5,686,466
3	6,199,196	0	6,199,196
4	7,046,014	0	7,046,014
5 6	6,746,258	0	6,746,258
6	5,976,628	0	5,976,628
7	5,865,934	0	5,865,934
8	7,254,560	0	7,254,560
9	5,107,900	0	5,107,900
10	5,667,232	0	5,667,232
11	7,153,706	0	7,153,706
12	6,734,674	0	6,734,674
13	6,292,190	0	6,292,190
14	5,272,477	0	5,272,477
Subtotal	\$85,800,267	\$0	\$85,800,267
Cashflow Repayment	42,900,134	0	42,900,134
Cashflow from Future Years	(42,900,134)	0	(42,900,134)
Asset Maintenance & Operations	Ó	0	Ó
Research and Development	0	0	0
State and Federal Obligation	0	0	0
Subtotal	\$0	\$0	\$0
Grand Total	\$85,800,267	\$0	\$85,800,267

SCHEDULE V - BRIDGE PROGRAM

No changes are recommended for Bridge Program at this time.

Table 7 – BRIDGE PROGRAM

Division	Initial Allocation	Supplemental Allocation	Total Allocation	
1	5,375,795	0	5,375,795	
2	6,278,235	0	6,278,235	
3	5,529,127	0	5,529,127	
4	8,900,121	0	8,900,121	
4 5	8,781,476	0	8,781,476	
6 7	5,465,500	0	5,465,500	
	11,297,164	0	11,297,164	
8	9,026,808	0	9,026,808	
9	8,868,268	0	8,868,268	
10	8,136,877	0	8,136,877	
11	13,133,601	0	13,133,601	
12	11,159,988 0		11,159,988	
13	15,341,710		15,341,710	
14	11,515,380	0	11,515,380	
Subtotal	\$128,810,050	\$0	\$128,810,050	
State and Federal Obligation	8,060,000		8,060,000	
Central Distribution	193,215,074	0	193,215,074	
Project level Cashflow for FY 2026	66,209,130	0	66,209,130	
Project level Cashflow for FY 2027	62,008,910	0	62,008,910	
Project level Cashflow for FY 2028	36,286,925	0	36,286,925	
Project level Cashflow for FY 2029	15,964,950	0	15,964,950	
Subtotal	\$381,744,989	\$0	\$381,744,989	
Grand Total	\$510,555,039	\$0	\$510,555,039	

SCHEDULE VI - BRIDGE PRESERVATION

No changes are recommended for Bridge Preservation at this time.

Table 8 - Bridge Preservation

Division	Initial Allocation	Supplemental Allocation	Total Allocation		
1	2,497,151	0	2,497,151		
2	2,118,251	0	2,118,251		
3	2,471,121	0	2,471,121		
4	2,373,738	0	2,373,738		
5	2,994,098	0	2,994,098		
6	2,025,574	0	2,025,574		
7	2,682,658	0	2,682,658		
8	2,046,926	0	2,046,926		
9	2,094,356	0	2,094,356		
10	2,712,950	0	2,712,950		
11	2,200,788	0	2,200,788		
12	2,226,793	0	2,226,793		
13	2,903,489	0	2,903,489		
14	2,642,139	0	2,642,139		
Subtotal	\$33,990,032	\$0	\$33,990,032		
Central Distribution	50,985,048	0	50,985,048		
Project level Cashflow for FY 2026	3,000,000				
Project level Cashflow for FY 2027	1,961,900	0	3,000,000 1,961,900		
Grand Total	\$89,936,980	\$0	\$89,936,980		

Item S Summary:
Allocation Increase = \$50,000,000
Project-level Cashflows = \$0
Total Increase = \$50,000,000

There are no Comprehensive Transportation Plans to be presented for approval at the March 6, 2025 Board of Transportation Meeting.

There will be no Item V for the March 6, 2025 Board of Transportation Meeting.

Other Action Items

Approval – Garvee Bond Issuance

Chairman Fox stated that the next action item is the consideration of the Garvee Bond Issuance. Chairman Fox invited a motion to approve the Garvee Bond Issuance as presented. A motion was made by Board Member Lathrop and a second by Board Member Lail.

Chairman Fox stated the motion passed.

Other Business/Closing Comments

Chairman Fox informed the Board Members that the 202 Scenic Byways Annual report has been provided to them as information only. There is no action required by the Board on this report.

Chairman Fox also announced that we will be meeting back in the Highway Building for the April Board meeting. As for the May Board meeting, the Board will be traveling to Division 7.

Closed Session Pursuant to General Statute §143-318.11(a)(3)

Chairman Fox called for a motion to enter into Closed Session per NC General Statute 143-318.11 to "consult with an attorney employed or retained by the public body in order to preserve attorney-client privilege between the attorney and the public body pursuant to subsection (a)(3).

Board Member McGrady made a motion to enter closed session, seconded by Board Member Clarke. The Board voted unanimously to enter closed session.

Chairman Fox stated the motion passed unanimously.

Adjournment

Chairman Fox asked if there were any additional items for discussion. He stated hearing none he would accept a motion to adjourn the meeting. A motion was made by Board Member Mathis and seconded by Board Member Daughtry. Chairman Fox stated the motion passed unanimously.

Chairman Fox adjourned the meeting.

Muchael 5. Zex Chairman Fox

North Carolina Board of Transportation

Attest: Marilyn McHilse

Secretary to the Board of Transportation

Dated this day__April 3, 2025



Financial and Spend Plan Update As of January 2025

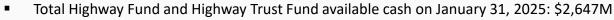
Unaudited - Not in Accordance with GAAP

Executive Summary

The Fast Five



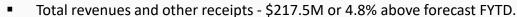
Available Cash



- Days of available cash on hand: 119.0 GREEN
- Available cash as a percentage of open commitments: 26.7% GREEN
- Change in total available cash from last month to date: increased by \$211.8M
- Change in total available cash from last year to date: Increased by \$411.1M



Revenues and Other Receipts



- In State revenues, HUT, MFT and License & fees (benefiting from quadrennial fee adjustment effective July 1st), remain strong with annual growth YOY.
- Motor fuels tax rate declined on January 1st 2025, from 40.4 cpg to 40.3 cpg.
- Total revenues and other receipts FYTD are \$4,754.5M.



Expenditures and Other Disbursements

- Total overall expenditures and other disbursements \$204.3M or 4.4% below forecast FYTD.
- Construction expenditures and other disbursements \$229.3M or 9.7% below forecast FYTD.
- Maintenance expenditures and other disbursements \$53.9M or 3.5% above forecast FYTD.
- Modal expenditures and other disbursements \$14.5M or 5.0% below forecast FYTD.
- Total expenditures and other receipts FYTD are \$4,479.1M.



Other Financial Indicators & Information

- Open Commitments January 2025: \$9,898M; January 2024: \$8,850M*; December 2024: \$9,440M.
- January 2025 new active projects totaled \$836.8M in bid amounts with 28 projects accepted.
- Real GDP increased at an annual rate of 2.3% in the fourth Quarter of 2024.
- The Consumer Price Index rose 3.0% from January 2024 to January 2025.



General Updates

- OSBM released the Consensus Revenue Forecast for 2025-2027.
- Presentations to Council of State and Local Government Commission for the 2025 GARVEE Bond sale took place on March 4th. NCDOT will request BOT approval on March 6th.
- The Department is moving forward with the previously approved sale of Build NC bonds, Series 2025A.

Days of Available Cash on Hand

Days of available cash on hand is 119.0 days as of January 2025 month-end

Days Cash on Hand

Monthly Cash Balance (\$ in Millions) 1.000 1.200 1.400 1.600 1.800 2.000 2.200 2.400 2.600 2.800 3.000 **Potential Program** Adjustments Expenditures per Day (\$ in Millions) Increase Lettings Increase Pre-Construction Work **Potential Program Adjustments Potential Program Adjustments Potential Program Adjustments Potential Program Adjustments**

- Stop Maintenance Lettings & Activities
- **Stop Construction Lettings**
- Stop Non-Essential Purchase Order Activity

Additional Key Parties Notified

- All notifications in yellow/ light yellow sections as well as;
- Joint Legislative Transportation Oversight

- Reduce Administrative Spend
- Reduce Pre-Construction Work
- **Delay Maintenance Activities**
- No Overtime/No Temporary Staff
- Delay Right of Way Purchases

Additional Key Parties Notified

- All notifications in light the yellow section as
- Office of State Budget and Management,
- Department of State Treasurer

- **Reduce Mowing Expenses**
- Reduce Overtime Work
- Reduce Travel
- Reduce Equipment Rental

Key Parties Notified

- Secretary
- Chairman of the BOT
- **BOT Finance Chairman and Co-Chairman**
- Financial Planning Committee.

No Program Adjustments Needed

Key < 30 Days 60 - 89 Days > 143 Days 90 - 143 Days 30 - 59 Davs **Current Davs**

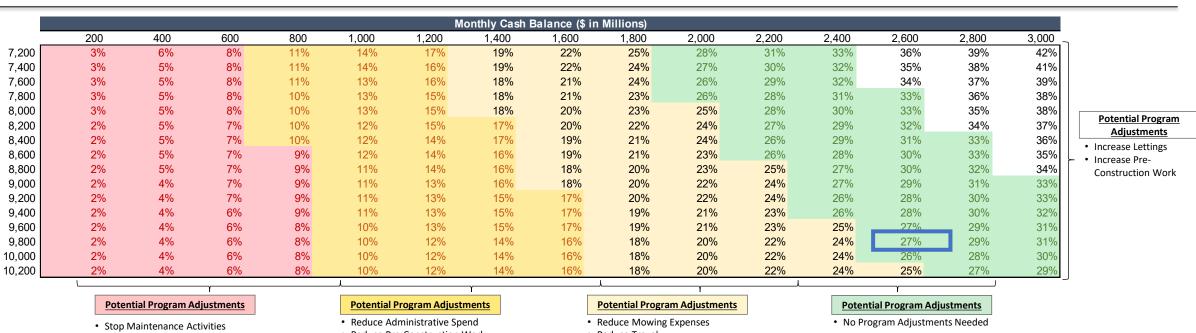
NCDOT Board of Transportation Meeting Minutes

Commitments (\$ in Millions)

Monthly Ending Available Cash as a % of Commitments

Available Cash as a % of open commitments is 26.7% as of January 2025 month-end

Monthly Ending Cash as a % of Commitments



- Stop Construction Lettings
- Stop Non-Essential Purchase Order Activity
- · Reduction in Workforce

Additional Key Parties Notified

- All notifications in yellow/ light yellow sections
- Joint Legislative Transportation Oversight Committee

- · Reduce Pre-Construction Work
- Delay Maintenance Contracts
- No Overtime/No Temporary Staff
- · Delay Right of Way Purchases

Additional Key Parties Notified

- · All notifications in light yellow section as well
- · Office of State Budget and Management,
- Department of State Treasurer

- Reduce Travel
- · Reduce Overtime Work
- · Reduce Equipment Rental

Key Parties Notified

- Secretary
- · Chairman of the BOT
- · BOT Finance Chairman and Co-Chairman
- · Financial Planning Committee.

Key

<10% OC

10% - 17% OC

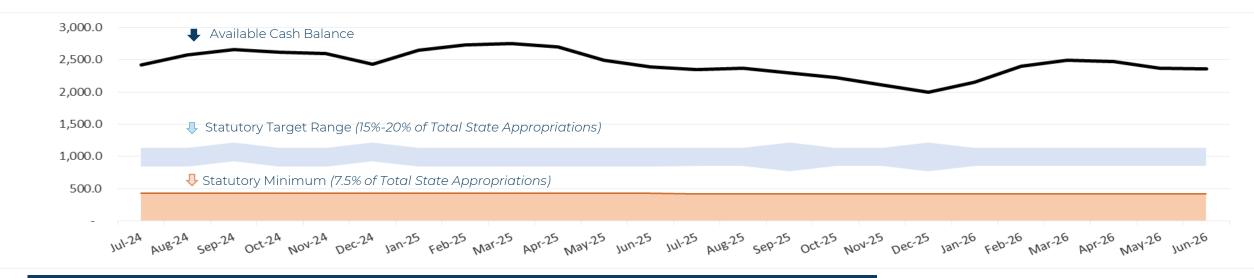
18% - 25% OC 26% - 33% OC

Current %

NCDOT Board of Transportation Meeting Minutes Unaudited - Not in Accordance with GAAP > 33% OC

24 Month Available Cash Forecast - SFY 25 / SFY 26 Spend Plan

Projected Available Cash Balances and Statutory Thresholds



Commentary

- Available Cash balance as of January 2025 is \$2,647M.
- Balance is above the Statutory Target Range, per N.C.G.S. 143C-6-11.
 - Range is between 15% and 20% of the total appropriations for the current fiscal year or \$846M and \$1,128M, respectively.
- The Statutory Minimum line has a cash balance requirement of \$423M.

Notes on Cash Balance

- Includes cash available to spend and not reserved or restricted
- Reflects 24 mo. Spend Plan Amendment (SFY 25/SFY 26) approved by BOT on December 2nd 2024.
- Conventional, D-B, Build NC, USDOT Discretionary Grants & GARVEE - SAS Project Expenditure Model (Using the Hybrid Model)
- Federal Revenue including Obligation Authority.

Available Cash

Financial Highlights

Available Cash Balance

\$2,647M

Highway Trust Ferry Fund: Fund: Capital: \$1.866M \$762M \$19M

FY25 Forecast Average Monthly Expenditures

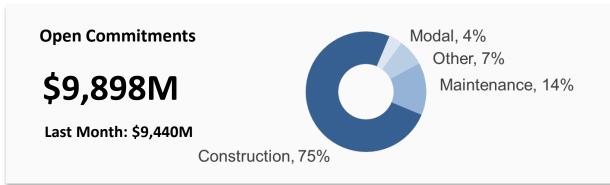
\$676.3M

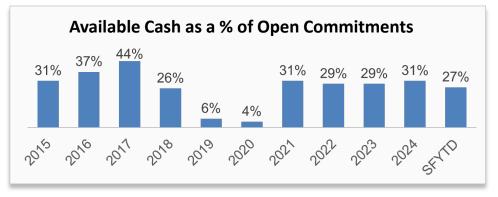
Days of Available Cash on Hand

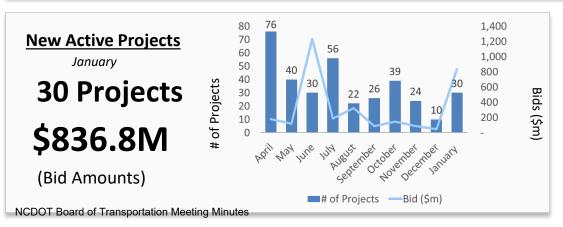
119.0

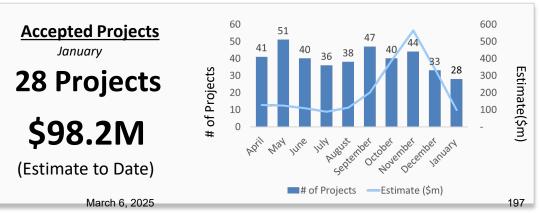
Last Month: 109.5











Revenues and Other Receipts





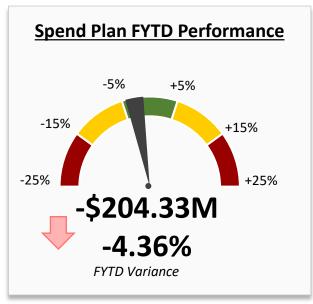


Revenues and Other Receipts Commentary

- January revenues and other receipts are 27.1% or \$179.4M above forecast largely due to a transfer of \$150M from the Economic Development Project Reserve for the Toyota Battery Plant in Randolph County.
- FYTD revenues and other receipts are 4.8% or \$217.5M above forecast.
- HF and HTF revenues (MFT, HUT, and License and Fees) show YOY growth; 10.1% and 4.9%, respectively. Forecasts were based on a slower economic recovery.

Expenditures and Other Disbursements







Expenditures and Other Disbursements Commentary

- January expenditures and other disbursements were 13.4% or \$73.7M above monthly forecast largely due to Maintenance.
- January Maintenance was 49.7% or \$84.6M above forecast largely due to FEMA and partly due to Economic Development.
- January Modal was 131.8% or \$40.4M above forecast primarily due to Aviation.
- FYTD expenditures and other disbursements were 4.4% or \$204.3M below forecast largely due to STIP Preconstruction, Construction and Holdouts.

Financial and Spend Plan Update

Actual
Revenues &
Other Receipts
And
Expenditures &
Other
Disbursements
Compared to
Spend Plan

Actuals		Variance - Fisca	I Year to Date		Track Against Full Year Spend Plan			
Description	Actuals As of 01/31	Fiscal YTD Spend Plan	\$ Variaı	nce, FYTD	% Variance,	Full Year Spend Plan	% of SFY 20	25 Spend Plar
Nete verseure	2,002,70		440.24		FYTD	(Oct 2, 2024)	59%	
state revenues ederal aid	2,992.70	2,876.36 811.83	116.34 191.18		4% 24%	5,031.61	65%	
	1,003.01					1,552.18		
ederal aid - USDOT Discretionary Grants	16.95	74.05	(57.09)	-	-77%	142.81	12%	
urnpike Federal Aid	59.73	0.01	59.73		na 40%	0.01	na na	
ales Tax	334.66	386.41	(51.75)	-	-13%	710.70	47%	
lisc. Grants & Revenues	347.42	248.05	99.37		40%	404.22	86%	
SARVEE Reimbursement	-	-	- (4.40.00)		na	124.01	0%	
BUILDNC Reimbursement		140.32	(140.32)		-100%	206.81	0%	
OTAL REVENUES & OTHER RECEIPTS	4,754.47	4,537.01	217.46		5%	8,172.35	58%	
arvee Expenditures - Total	56.66	88.80	(32.13)	i i	-36%	216.55	26%	
arvee Debt Service	20.60	20.60	-	1	0%	118.08	17%	
UILDNC Expenditures - Total	242.82	280.29	(37.48)		-13%	429.45	57%	
UILDNC Debt Service	24.25	24.25	0.00	1	0%	140.45	17%	
TIP Construction & Holdouts - Total	1,113.60	1,174.69	(61.09)		-5%	1,887.89	59%	
STIP Preconstruction - Total	545.08	596.74	(51.65)	1	-9%	1,041.87	52%	
TP - USDOT Discretionary Grants	88.40	131.33	(42.93)	1	-33%	212.76	42%	
runpike Authority	44.20	48.23	(4.03)	7	-8%	53.47	83%	
otal Construction	2,135.62	2,364.92	(229.31)		-10%	4,100.52	52%	
				;				_
ther Construction - Secondary Roads	6.34	9.65	(3.31)		-34%	16.00	40%	
ther Construction - Spot Safety Improvements	6.21	8.76	(2.54)		-29%	15.00	41%	
ther Construction - Contingency	10.45	27.05	(16.61)		-61%	46.13	23%	
other Construction - Mobility/Modernization	19.12	23.84	(4.72)		-20%	40.20	48%	
ther Construction - Economic Development	69.03	57.15	11.88		21%	92.00	75%	
General Maintenance Reserve	512.96	578.11	(65.14)		-11%	1,007.34	51%	
ontract Resurfacing	274.79	356.26	(81.47)	_	-23%	630.00	44%	
toadside Environmental	93.04	77.55	15.50		20%	119.00	78%	
avement Preservation	46.11	50.70	(4.59)		-9%	84.30	55%	
ridge Program	175.65	203.87	(28.22)		-14%	358.06	49%	
Bridge Preservation	48.27	46.06	2.21		5%	84.98	57%	
mergency GMR	40.23	30.67	9.55		31%	93.73	43%	
isaster Funding - FEMA	279.04	57.71	221.33		384%	66.90	417%	
tal Maintenance	1,581.25	1,527.38	53.87		4%	2,653.63	60%	
ategrated Mobility Division	108.36	115.12	(6.76)	ı	-6%	167.51	65%	
MD New Starts/Ferry Capital (beginning 7/1/22)	2.67	1.08	1.60		148%	1.08	248%	
erry Division	37.91	37.41	0.50		1%	64.68	59%	
ail Division	22.68	38.52	(15.84)		-41%	145.06	16%	
viation Division	104.29	98.27	6.02		6%	184.34	57%	
otal Other Modes	275.91	290.39	(14.48)		-5.0%	562.67	49%	
			, ,					
dministration	216.12	233.26	(17.14)		-7%	421.78	51%	
ransfers to Other State Agencies	32.54	30.51	2.03		7%	55.90	58%	
ransfers to General Fund/NCTA - GAP Funds	24.50	24.50	-		0%	49.00	50%	
tate aid to municipalities	186.13	185.88	0.26		0%	185.88	100%	
Debt Service	-	-	-		na	-	na na	
Other Programs	26.99	26.56	0.43		2%	42.19	64%	
otal Other Expenditures	486.29	500.70	(14.42)	ŧ	-3%	754.75	64%	
OTAL EXPENDITURES	4,479.07	4,683.40	(204.33)		-4%	8,071.57	55.5%	
		March 6, 2						200

Detailed Report

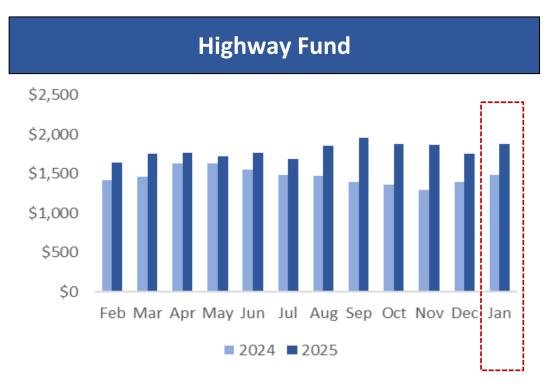
Available Cash Monitoring and Management

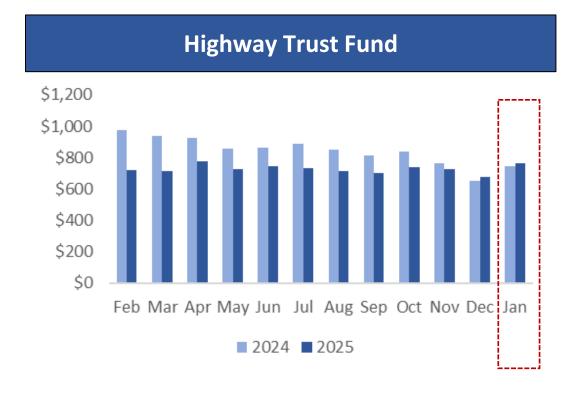
Notifications and potential agency action will occur if one or more metrics is no longer green.



^{*} Approximate amount.

HF & HTF Available Cash Balances - 12 Months Ended January 31, 2025





HF cash balance increased by \$395.5M or 26.5% from January 2024 to January 2025.

 Overall cash increase can be partially attributable to transfers from the Transportation Reserve and the Economic Development Project Reserve. In January, the Agency received \$150M transfer for Economic Development. Additionally, on average revenues exceeded expenditures over the past 12 months.

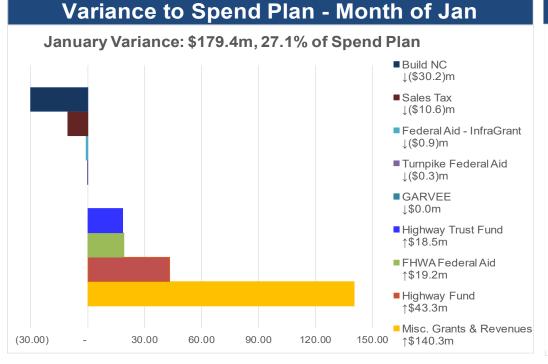
HTF cash balance increased by \$15.7M or 2.1% from January 2024 to January 2025.

 On average construction and other expenditures exceeded revenues over the past 12 months. Starting in SFY 2025, sales tax revenue transfers are monthly instead of quarterly with an increase in distribution from 3% to 4.5%.

Notes:

- \$ in millions
- Highway Fund includes Ferry Capital

Revenues and Other Receipts Summary – Actuals vs Forecast – Monthly (\$M)

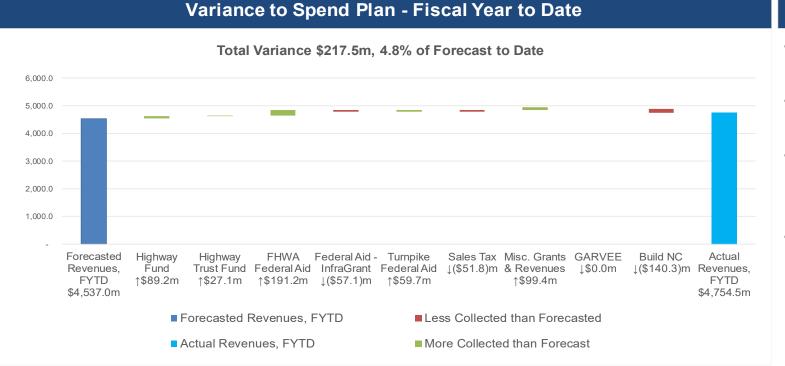


Commentary

- January revenues and other receipts are 27.1% or \$179.4M above forecast largely due to a transfer of \$150M from the Economic Development Project Reserve for the Toyota Battery Plant in Randolph County.
- Highway Fund and Highway Trust fund were above forecast by \$43.4M and \$18.5M, respectively.
- Build NC variance is due to forecasting receipts for the Build NC
 2025 Bond sale; this is currently scheduled to close in May.
- January FHWA Federal Aid was above forecast by 16.0% or \$19.2M.

Actuals		Variance to Spend Plan - Monthly					Variance to Prior Year- Monthly					
Description	Actuals For Month Ending 01/31	Spend Plan	\$ Variance, Mo	onthly	% Variance	Monthly	Prior Year	\$ Variance, Mon	thly % Varia	nce, Monthly		
Highway Fund*	292.68	249.34	43.35		17%		244.89	47.79	20%			
Highway Trust Fund*	178.35	159.90	18.45		12%		163.11	15.25	9%			
FHWA Federal Aid	139.24	120.07	19.17		16%		158.09	(18.85)	-12%			
Federal Aid - InfraGrant	13.04	13.90	(0.86)		-6%		0.55	12.49	2257%			
Turnpike Federal Aid	(0.25)	-	(0.25)		na		0.98	(1.23)	na			
Sales Tax	54.28	64.86	(10.58)		-16%		105.83	(51.55)	-49%			
Misc. Grants & Revenue:	163.33	23.03	140.30		609%		78.87	84.46	107%			
GARVEE	-	-	-		na		19.04	(19.04)	-100%			
Build NC	-	30.18	(30.18)		-100%		-	-	na			
Total Revenues	840.67	661.27	179.40		27%		771.36	69.32	9%			
* Sales Tax is NCDOT Board	l of Fransportation Meet	ing Minutes		•		Ma	arch 6, 2025	·		204		

Revenues and Other Receipts Summary – Actuals vs Forecast – FYTD(\$M)



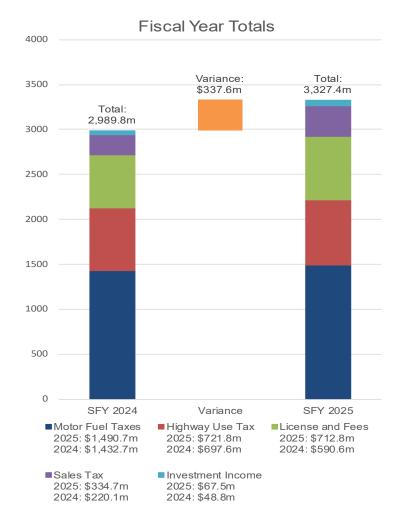
Commentary

- HF and HTF revenues show YOY growth; 10.1% and 4.9%, respectively.
- FYTD FHWA Federal Aid was above forecast by 23.5% or \$191.2M.
- FYTD Federal Aid Infra Grant was below forecast largely due to a delay in the Alligator River Bridge project.
- FYTD Misc. Grants & Revenues was above forecast largely due to Economic Development transfer of \$150M in January.

Actuals		٧	/ariance - Fiscal	Year to Date		Track Ag	ainst Full Year Spend Plan		Variance to Prior Year- FYTD				
Description	Actuals As of 01/31	Fiscal YTD Spend Plan	\$ Varian	ce, FYTD	% Variance, FYTD	Full Year Spend Plan (10/2/2024)	% of SFY 2025 Spend P	lan	Prior Year	\$ Varia	nce, FYTD	% Va	ariance
Highway Fund *	1,853.00	1,763.75	89.24		5%	3,097.07	60%		1,683.48	169.51			10%
Highway Trust Fund*	1,139.70	1,112.60	27.10		2%	1,934.54	59%		1,086.22	53.48			5%
FHWA Federal Aid	1,003.01	811.83	191.18		24%	1,552.18	65%		778.62	224.38			29%
Federal Aid - InfraGrant	16.95	74.05	(57.09)	I	-77%	142.81	12%		4.70	12.26			261%
Turnpike Federal Aid	59.73	0.01	59.73		na	0.01	na na		79.61	(19.88)	ľ		na
Sales Tax	334.66	386.41	(51.75)		-13%	710.70	47%		220.05	114.61			52%
Misc. Grants & Revenues	347.42	248.05	99.37		40%	404.22	86%		356.98	(9.56)			-3%
GARVEE	_	-	-		na	124.01	0%		35.82	(35.82)			-100%
Build NC	-	140.32	(140.32)		-100%	206.81	0%		69.24	(69.24)			-100%
Total Revenues	4,754.47	4,537.01	217.46		5%	8,172.35	58%		4,314.72	439.75			10%
* Sales Tax is NGPQT Board	of Transportation	Meeting Minutes					March 6, 2025					205	3.5

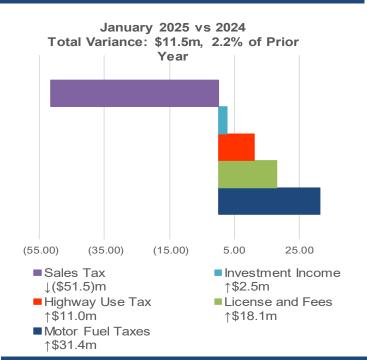
State Revenues by Source - Highway Fund & Trust Fund - Jan 2025(\$M)

FYTD YoY Variance



NCDOT Board of Transportation Meeting Minutes Unaudited - Not in Accordance with GAAP

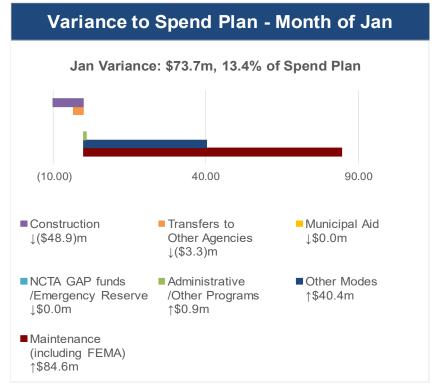
Monthly YoY Variance Commentary

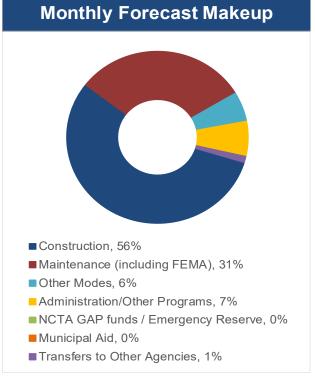


- revenues have grown by 11.3% on a combined basis as compared to January 2024.
- FYTD Motor Fuel Tax is up YOY by 4.0%.
- FYTD Highway Use Taxes is up YOY by 3.5%.
- License & Fees are up YOY by 20.7%. Revenue was forecasted to increase compared to prior year due to the quadrennial fee adjustment effective July 1st.
- Investment income continues to come in higher YoY.
- Sales Taxes are transferred monthly in SFY 25 at 6% of proceeds as opposed to quarterly in SFY 24 at 4% of proceeds.

	Prior Year Comparison												
Comparison to Price	or Year - Month of	January	Comparis	Comparison to Prior Year - Fiscal Year to Date									
Revenue	2025 2024		Current FYTD Actual Revenue (Jul '24 - Jan '25)	Previous FYTD Actual Revenue (Jul '23 - Jan '24)	FYTD YoY\$∆	FYTD YoY % \(\Delta \)							
Motor Fuel Taxes	231.89	200.52	1,490.69	1,432.73	57.96	4.0%							
Highway Use Tax	118.43	107.39	721.76	697.55	24.21	3.5%							
License and Fees	110.99	92.91	712.77	590.62	122.16	20.7%							
Investment Income	9.72	7.18	67.47	48.81	18.67	38.2%							
Sales Tax	54.28	105.83	334.66	220.05	114.61	52.1%							
Total Revenue	525.3	513.8	3,327.4	2,989.8	337.6	11.3%							
		March 6, 20	25		20	⁰⁶ 16							

Overall Expenditures and Other Disbursements Actuals vs Forecast – Monthly (\$M)



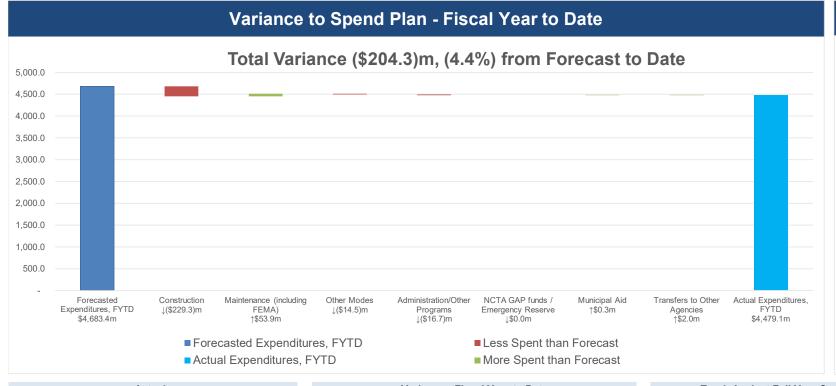


Commentary

- January expenditures and other disbursements were 13.4% or \$73.7M above forecast.
- Construction was 16.0% or \$48.9M below forecast largely due to the timing of expenditures for the I-2513B project.
- Maintenance was 49.7% or \$84.6M above forecast largely due to FEMA and partly due to Economic Development.
- Modal was 131.8% or \$40.4M above forecast primarily due to Aviation.

Actuals				Variance - Mon	ıthly			Vari	ance to Prior Yea	r- Monthly	
Description	Actuals For Month Ending 01/31	Spend Plan	\$ Variance, Monthly		% Variance, Monthly		Prior Year	\$ Variance	e, Monthly	% Variance, Monthly	
Construction	257.12	305.98	(48.86)		-16%		244.23	12.89		5%	
Maintenance (including FEMA)	254.56	170.00	84.55		50%		136.62	117.94		86%	
Other Modes	71.02	30.64	40.38		132%		127.20	(56.18)		-44%	
Administration/Other Programs	37.19	36.26	0.94		3%		37.46	(0.27)		-1%	
NCTA GAP funds / Emergency Reserve	: -	-	-		na		-	-		na	
Municipal Aid	-	-	-		na		-	-		na	
Transfers to Other Agencies	2.88	6.16	(3.28)		-53%		2.60	0.28		11%	
otal Expenditures	622.76	549.04	73.73		13%		548.11	74.65		14%	

Overall Expenditures and Other Disbursements Actuals vs Forecast – FYTD (\$M)



Commentary

- Overall actual expenditures & other disbursements are on par YOY with Maintenance overspend cancelling out Construction and Modals underspend.
- Construction spend is down YOY by 13.1% or \$321.8M.
- Maintenance spend is up YOY by 29.4% or \$359.4M; largely due to FEMA and GMR.
- Modal spend is down YOY by 22.2% or \$78.8M; largely due to Aviation.

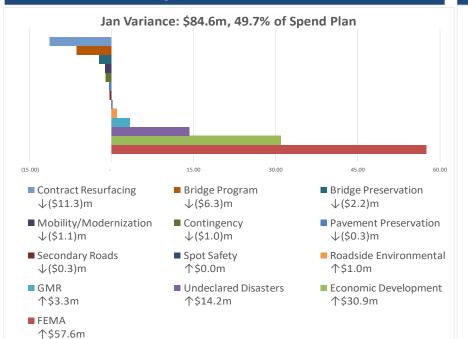
Actuals		V	ariance - Fiscal Year t	o Date	Track Ag	ainst Full \	Year Spend Plan		/ear- FYTD	
Description	Actuals As of 01/31	Fiscal YTD Spend Plan	\$ Variance, FY	TD % Variance, FYTD	Full Year Spend Plan (10/2/2024)	% of \$	SFY 2025 Spend Plan	Prior Year	\$ Variance, F\	/TD % Variance
Construction	2,135.62	2,364.92	(229.31)	-10%	4,100.52	52%		2,457.44	(321.83)	-13%
Maintenance (including FEMA)	1,581.25	1,527.38	53.87	4%	2,653.63	60%		1,221.86	359.39	29%
Other Modes	275.91	290.39	(14.48)	-5%	562.67	49%		354.68	(78.76)	-22%
Administration/Other Programs	243.11	259.82	(16.71)	-6%	463.97	52%		206.81	36.30	18%
NCTA GAP funds / Emergency Reserve	24.50	24.50	<u>-</u>	0%	49.00	50%		24.50	-	0%
Municipal Aid	186.13	185.88	0.26	0%	185.88	100%		170.11	16.02	9%
Transfers to Other Agencies	32.54	30.51	2.03	7%	55.90	58%		31.73	0.81	3%
Total Expenditures	4,479.07	4,683.40	-204.33	-4%	8,071.57	55%		4,467.14	11.93	0.3%

March 6, 2025

208

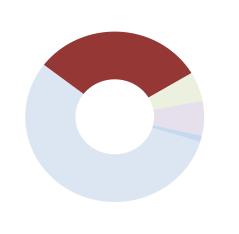
Maintenance Expenditures and Other Disbursements –Actuals vs Forecast– Monthly (\$M)

Variance to Spend Plan - Month of Jan



Monthly Expenditure

Maintenance is Weighted at 31.0% of January's DOT Spend Plan

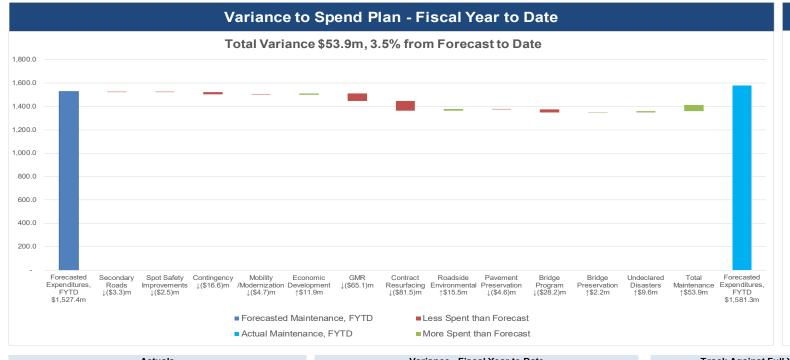


Commentary

January Maintenance expenditures were 49.7% or \$84.6M above forecast largely due to FEMA spend for Hurricane Helene response and recovery efforts and partly due to Economic Development.

		Vai	riance - Monthly			Variance to Prior Year-Monthly			
Actuals For Month Ending 01/31	Spend Plan	\$ Variance, Monthly	% V	ariance, Monthly	Prior Year	\$ Variance, Mo	onthly	% Variance, Monthly	
0.78	1.06	(0.28)	-26%	l l	1.05	(0.26)	-25%		
1.15	1.11	0.03	3%		1.38	(0.23)	-17%		
1.48	2.51	(1.03)	-41%		0.79	0.68	86%		
2.57	3.63	(1.07)	-29%		3.74	(1.18)	-31%		
36.58	5.70	30.88	542%		3.81	32.77	861%		
66.50	63.19	3.32	5%		54.73	11.77	22%		
14.83	26.09	(11.25)	-43%		17.16	(2.33)	-14%		
8.06	7.08	0.98	14%		9.88	(1.82)	-18%		
1.43	1.75	(0.32)	-18%	Ц	1.50	(0.07)	-5%	<u> </u>	
21.85	28.14	(6.30)	-22%	l l	22.17	(0.32)	-1%		
5.13	7.35	(2.22)	-30%	ı	5.91	(0.78)	-13%		
26.95	12.70	14.25	112%		14.28	12.66	89%		
67.26	9.69	57.57	594%		0.23	67.03	29418%		
254.56 sportation Meeting Minute	170.00	84.55	50%	M	arch 6, 2025	117.94	86%	209	
	Ending 01/31 0.78 1.15 1.48 2.57 36.58 66.50 14.83 8.06 1.43 21.85 5.13 26.95 67.26 254.56	Ending 01/31 Plan 0.78 1.06 1.15 1.11 1.48 2.51 2.57 3.63 36.58 5.70 66.50 63.19 14.83 26.09 8.06 7.08 1.43 1.75 21.85 28.14 5.13 7.35 26.95 12.70 67.26 9.69	Actuals For Month Ending 01/31 Spend Plan \$ Variance, Monthly 0.78 1.06 (0.28) 1.15 1.11 0.03 1.48 2.51 (1.03) 2.57 3.63 (1.07) 36.58 5.70 30.88 66.50 63.19 3.32 14.83 26.09 (11.25) 8.06 7.08 0.98 1.43 1.75 (0.32) 21.85 28.14 (6.30) 5.13 7.35 (2.22) 26.95 12.70 14.25 67.26 9.69 57.57 254.56 170.00 84.55	Actuals For Month Ending 01/31 Spend Plan \$ Variance, Monthly % Variance, Monthly 0.78 1.06 (0.28) -26% 1.15 1.11 0.03 3% 1.48 2.51 (1.03) -41% 2.57 3.63 (1.07) -29% 36.58 5.70 30.88 542% 66.50 63.19 3.32 5% 14.83 26.09 (11.25) -43% 8.06 7.08 0.98 14% 1.43 1.75 (0.32) -18% 21.85 28.14 (6.30) -22% 5.13 7.35 (2.22) -30% 26.95 12.70 14.25 112% 67.26 9.69 57.57 594% 254.56 170.00 84.55 50%	Actuals For Month Ending 01/31 Spend Plan \$ Variance, Monthly % Variance, Monthly 0.78 1.06 (0.28) -26% 1.15 1.11 0.03 3% 1.48 2.51 (1.03) -41% 2.57 3.63 (1.07) -29% 36.58 5.70 30.88 542% 66.50 63.19 3.32 5% 14.83 26.09 (11.25) -43% 8.06 7.08 0.98 14% 1.43 1.75 (0.32) -18% 21.85 28.14 (6.30) -22% 5.13 7.35 (2.22) -30% 26.95 12.70 14.25 112% 67.26 9.69 57.57 594% 254.56 170.00 84.55 50%	Actuals For Month Ending 01/31 Spend Plan \$ Variance, Monthly % Variance, Monthly Prior Year 0.78 1.06 (0.28) -26% 1.05 1.15 1.11 0.03 3% 1.38 1.48 2.51 (1.03) -41% 0.79 2.57 3.63 (1.07) -29% 0.37 36.58 5.70 30.88 542% 3.81 66.50 63.19 3.32 5% 3.81 14.83 26.09 (11.25) 43% 17.16 8.06 7.08 0.98 14% 9.88 1.43 1.75 (0.32) -18% 1.50 21.85 28.14 (6.30) -22% 22.17 5.13 7.35 (2.22) -30% 5.91 26.95 12.70 14.25 112% 14.28 67.26 9.69 57.57 594% 0.23 254.56 170.00 84.55 50% 136.62	Actuals For Month Ending 01/31 Spend Plan \$ Variance, Monthly % Variance, Monthly Prior Year \$ Variance, Monthly 0.78 1.06 (0.28) -26% 1.05 (0.26) 1.15 1.11 0.03 3% 1.38 (0.23) 1.48 2.51 (1.03) -41% 0.79 0.68 2.57 3.63 (1.07) -29% 0.79 0.68 2.57 3.63 (1.07) -29% 0.79 0.68 3.74 (1.18) 3.74 (1.18) 3.77 66.50 63.19 3.32 5% 54.73 11.77 14.83 26.09 (11.25) 43% 17.16 (2.33) 8.06 7.08 0.98 14% 9.88 (1.82) 1.43 1.75 (0.32) -18% 9.88 (1.82) 21.85 28.14 (6.30) -22% 22.17 (0.32) 5.13 7.35 (2.22) -30% 5.91 (0.	Actuals For Month Ending 01/31 Spend Plan \$ Variance, Monthly % Variance, Monthly Prior Year \$ Variance, Monthly 0.78 1.06 (0.28) -26% 1.05 (0.26) -25% 1.15 1.11 0.03 3% 1.38 (0.23) -17% 1.48 2.51 (1.03) -41% 0.79 0.68 86% 2.57 3.63 (1.07) -29% 3.74 (1.18) -31% 36.58 5.70 30.88 542% 3.81 32.77 861% 66.50 63.19 3.32 5% 54.73 11.77 22% 14.83 26.09 (11.25) -43% 17.16 (2.33) -14% 8.06 7.08 0.98 14% 9.88 (1.82) -18% 1.43 1.75 (0.32) -18% 1.50 (0.07) -5% 21.85 28.14 (6.30) -22% 22.17 (0.32) -1% 5.13 7.35 </td	

Maintenance Expenditures and Other Disbursements Actuals vs Forecast – FYTD (\$M)



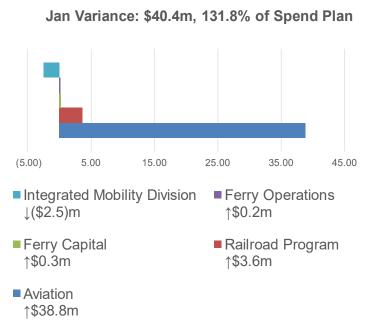
Commentary

- Maintenance expenditures are up YOY, by 29.4% from \$1,221.9M FYTD January 2024 to \$1,581.3M FYTD January 2025.
- YOY increase in spend is attributable to FEMA and GMR.

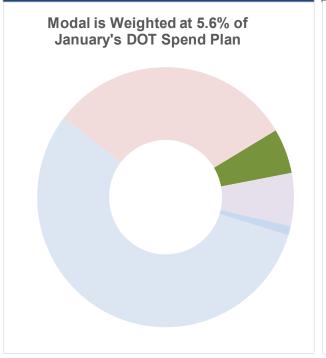
Actuals	Actuals Varia			o Date	Track	Against Full Year Spend Plan		Variance to Prior	Year- FYTD	
Description	Actuals As of 01/31	Fiscal YTD Spend Plan	\$ Variance, FYTD	% Variance, FYTD	Full Year Spend Plan (10/2/2024)	% of SFY 2025 Spend Plan	Prior Year	\$ Variance, F	YTD	% Variance
Secondary Roads	6.34	9.65	(3.31)	-34%	16.00	40%	10.33	(3.99)		100%
Spot Safety Improve.	6.21	8.76	(2.54)	-29%	15.00	41%	8.52	(2.31)		-27%
Contingency	10.45	27.05	(16.61)	-61%	46.13	23%	11.23	(0.78)		-7%
Mobility/Modernization	19.12	23.84	(4.72)	-20%	40.20	48%	20.23	(1.11)		-5%
Economic Development	69.03	57.15	11.88	21%	92.00	75%	125.41	(56.38)		-45%
GMR	512.96	578.11	(65.14)	-11%	1,007.34	51%	346.96	166.00		48%
Contract Resurfacing	274.79	356.26	(81.47)	-23%	630.00	44%	307.00	(32.21)		-10%
Roadside Environmental	93.04	77.55	15.50	20%	119.00	78%	87.83	5.21		6%
Pavement Preservation	46.11	50.70	(4.59)	-9%	84.30	55%	55.46	(9.35)		-17%
Bridge Program	175.65	203.87	(28.22)	-14%	358.06	49%	166.91	8.74	Ī	5%
Bridge Preservation	48.27	46.06	2.21	5%	84.98	57%	52.49	(4.21)		-8%
Undeclared Disasters	40.23	30.67	9.55	31%	93.73	43%	27.39	12.83		47%
FEMA	279.04	57.71	221.33	384%	66.90	417%	2.09	276.95		13231%
Total Maintenance	1,581.25	1,527.38	53.87	4%	2,653.63	60%	1,221.86	359.39		29%
NCDOT Board of Transport	tation Meeting Minutes		·		Ma	rch 6, 2025			210	20

Modal Expenditures and Other Disbursements Actuals vs Forecast – Monthly (\$M)

Variance to Spend Plan - Month of Jan



Monthly Expenditure Makeup



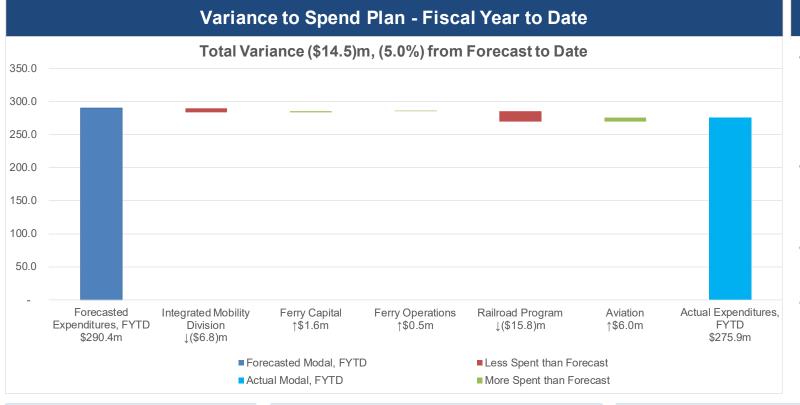
Commentary

- January Modal expenditures were 131.8% or \$40.4M above forecast largely due to an overspend of \$38.8M in Aviation; NCAIP Grant Fund disbursements were processed on a delayed schedule.
- IMD had a negative variance to plan of \$2.5M primarily due to lower than projected claims from ROAP/SMAP subrecipients.
- Rail had a positive variance to plan of \$3.6M largely due to Contracted Services with Amtrak and partly due to an overspend in the FRRCSI program and station improvements.

Actua		Va	ariance - Monthly			Variand	ce to Prior Year- Monthly		
Description	Actuals For Month Ending 01/31	Spend Plan	\$ Variance, Mo	onthly % Variance, Mo	onthly	Prior Year	\$ Variance, Mo	onthly % Variance, Mor	nthly
Integrated Mobility Division	11.38	13.88	(2.50)	-18%		7.13	4.24	59%	
Ferry Capital	0.30	-	0.30	na		0.01	0.28	2166%	
Ferry Operations	5.47	5.30	0.17	3%		4.68	0.79	17%	
Railroad Program	8.31	4.68	3.62	77%		5.03	3.28	65%	
Aviation	45.58	6.78	38.80	573%		110.35	(64.77)	-59%	
Total Modal	71.02	30.64	40.38	131.8%		127.20	-56.18	-44%	

March 6, 2025

Modal Expenditures and Other Disbursements
Actuals vs Forecast – FYTD (\$M)



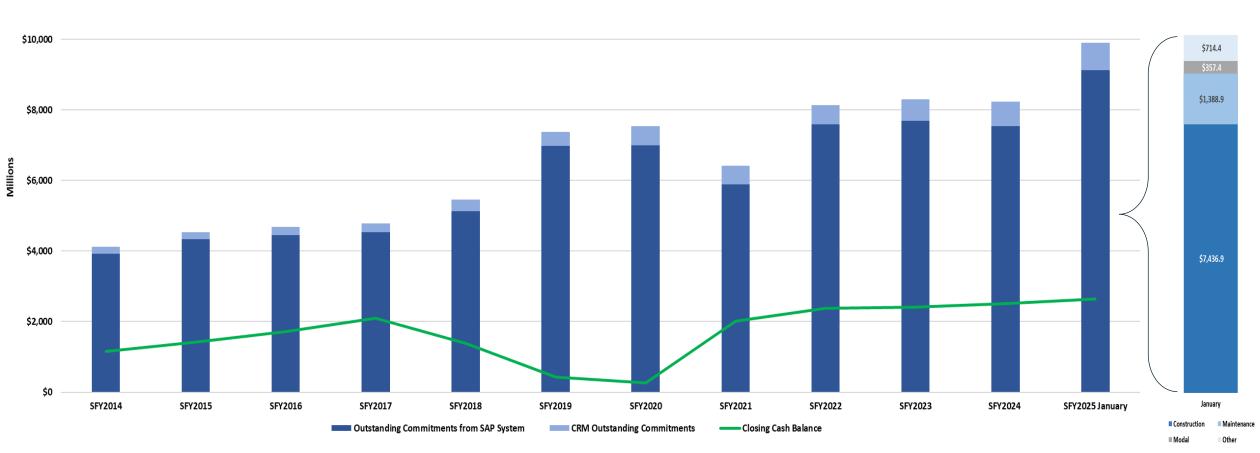
Commentary

- Modal expenditures are down YOY, decreasing by 22.2% from \$354.7M FYTD January 2024 to \$275.9M FYTD January 2025.
- Rail's underspend FYTD is largely due to a \$10.3M underspend in federally-funded expenditures
- YOY decrease in spend can be attributable to Aviation and Rail.
- Overall Modal expenditures are at 49.0% of the Agency's target spend plan.

Actuals		Va	ariance - Fiscal Year to	Date	Track Ag	ainst Full Year Spend Plan		Variance to Prior Year- F		
Description	Actuals As of 01/31	Fiscal YTD Spend Plan	\$ Variance, FYTD	% O Variance, FYTD	Full Year Spend Plan (10/2/2024)	% of SFY 2025 Spend Plan	Prior Year	\$ Variance, FYTD	% Variance	
Integrated Mobility Division	108.36	115.12	(6.76)	-6%	167.51	65%	96.20	12.16	100%	
Ferry Capital	2.67	1.08	1.60	148%	1.08	248%	0.66	2.01	305%	
Ferry Operations	37.91	37.41	0.50	1%	64.68	59%	35.16	2.75	8%	
Railroad Program	22.68	38.52	(15.84)	-41%	145.06	16%	31.17	(8.49)	-27%	
Aviation	104.29	98.27	6.02	6%	184.34	57%	191.49	(87.20)	-46%	
Total Modal	275.91	290.39	-14.48	-5%	562.67	49%	354.68	-78.76	-22%	
NCDOT Board of Tr	ansportation Meeting	Minutes				March 6, 2025			212	

\$12,000

NCDOT Outstanding Commitments & Closing Available Cash Balances by State Fiscal Year

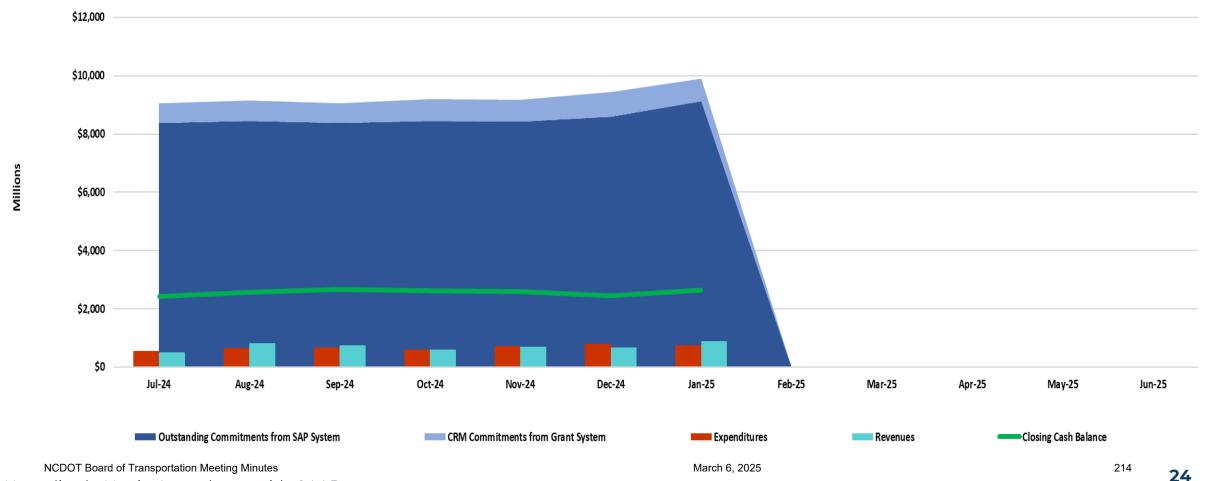


Percentage of Outstanding Commitments by Year

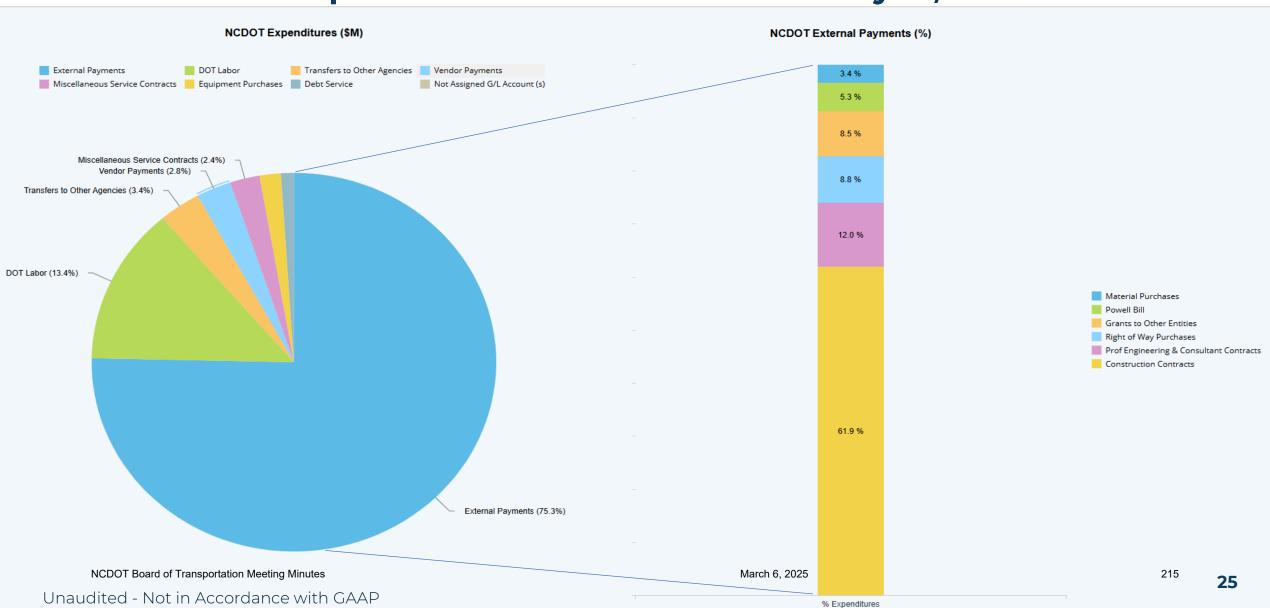
Unassigned	SFY <= 2017	SFY 2018	SFY 2019	SFY 2020	SFY 2021	SFY 2022	SFY 2023	SFY 2024	SFY 2025
-0.67%	1.46%	0.67%	2.56%	3.48%	2.02%	13.55%	13.91%	25.53%	37.48%

213

NCDOT Outstanding Commitments & Closing Available Cash Balances by Month



NCDOT Expenditures SFY2025 as of January 31, 2025



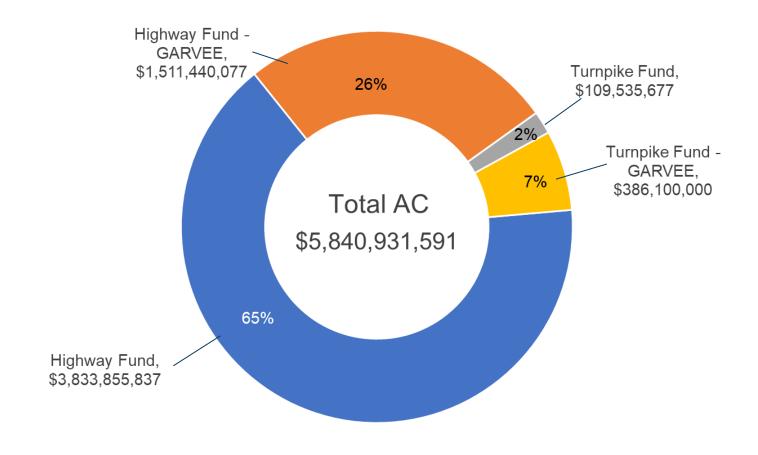
Advance Construction

Funding Source	Unreimbursed Expenditures as of Feb. 19, 2025	Apportionment in FY 2025**	Within Prescribed Limit?
National Highway Performance Program (NHPP)	\$114,070,366	\$671,418,389	YES
Surface Transportation Block Grant (STBG)*	\$110,116,816	\$380,977,710	YES
Highway Safety Improvement Program (HSIP)	\$71,190,608	\$82,071,658	YES

^{*} Includes bridge replacement balance

^{**} Allowable AC amount is annual FY 2025 Apportionment less Projected GARVEE Obligations

Advance Construction Balance as of January 2025



Advance Construction

Funding Source	AC Amount - Feb. 19, 2025	Allowable AC amount FY 2025**	Within Prescribed Limit?
National Highway Performance Program (NHPP)	\$1,998,145,967	\$2,685,673,556	YES
Surface Transportation Block Grant (STBG)*	\$993,335,988	\$1,523,910,840	YES
Highway Safety Improvement Program (HSIP)	\$179,940,752	\$328,286,632	YES

^{*} Includes bridge replacement balance

^{**} Allowable AC amount is 4 times FY 2025 Apportionment less Projected GARVEE Obligations

Contact Us

Mark Newsome

mnewsome2@ncdot.gov








in NCDOT



► NCDOTcommunications





ncdotcom



ncdot_comm

Thank you!



Hurricane Helene Recovery Financial Update and Proposed 2025 Spend Plan Amendment

Financial Management Division

March 2025

Connecting people, products and places safely and efficiently with customer focus, accountability and environmental sensitivity to enhance the economy and vitality of North Carolina

Table of Contents

Hurricane Helene Recovery Financial Summary	3
Updated Hurricane Helene Recovery Forecast	5
Combining the Helene Recovery Forecast and Spend Plan	11
Base Case: Cash Impact of the Combined Model	16
Downside Case: Cash Impact	23
Proposed Changes to Spend Plan	30
Appendix: Detailed Spend Target Adjustments	33

NCDOT Board of Transportation Meeting Minutes

Hurricane Helene Recovery Financial Summary

Hurricane Helene Recovery Financial Summary as of March 3, 2025

\$465m •

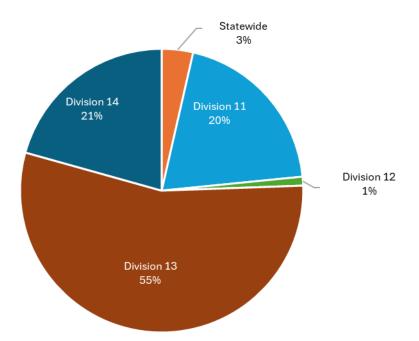
\$49m

\$45m 0

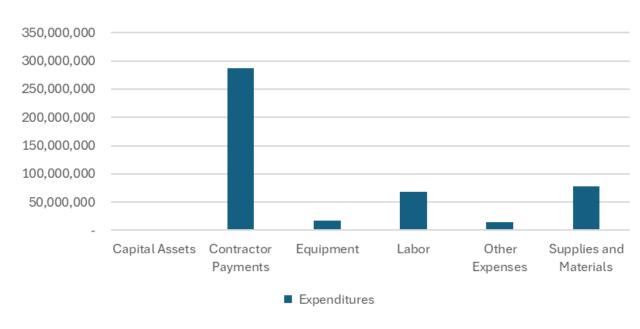
Spend as % of Cost Estimate

9%

Expenditures by Division



Expenditures by Category



NCDOT Board of Transportation Meeting Minutes March 6, 2025 224

Updated Hurricane Helene Recovery Forecast

Helene Recovery Model: Forecast – February 2025

Total Spend: \$4,953m

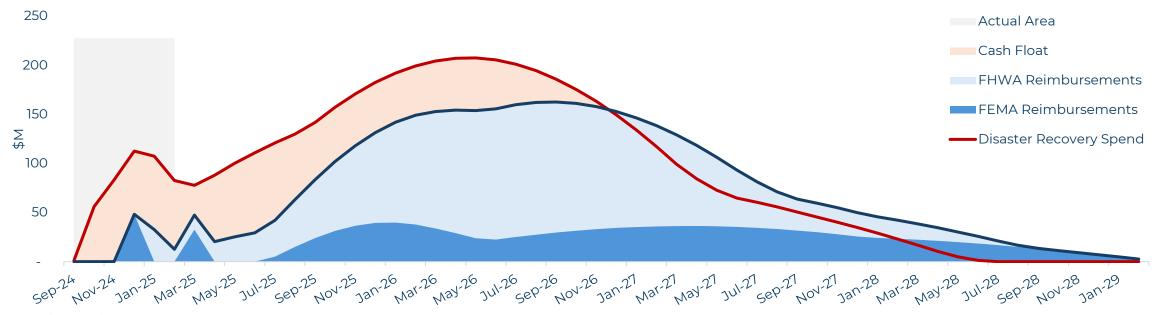
Federal Share: \$4,036m

FHWA Share: \$2,827m

FEMA Share: \$1,208m

State Share: \$917m

Max. Cash Float: \$1,392m Max. Monthly Spend: \$207m



1. Actuals as at February 24, 2025

Helene Recovery Model Assumptions

	Fully Reimburs.	I- 4 0	Toe & Nolichucky	US 19W North	NC 197 Pensacola	US 64 & 74 Chimney Rock	US 19W South	US 74A	US 64 Henderson	Bride Repls. ²	Other Projects	Total
Overall	Reimburs.	1-40	Nonchucky	NOITH	Perisacola	ROCK	South	US /4A	Henderson	Repis	Projects	Total
Start Date	Oct-24	Apr-25	Jul-25	Jun-25	Jul-25	May-25	Jun-25	Apr-25	Apr-25	Nov-24	Oct-24	
Total Spend (\$m)	278	1,100	380	350	321	315	218	141	41	165	1,492	4,800
Cost Escalation Factor (%)	0.2%	0.2%	0.2%	0.2%	0.2%	0.2%	0.2%	0.2%	0.2%	0.2%	0.2%	153
Spend Duration (mos.)	11 mos.	26 mos.	36 mos.	36 mos.	36 mos.	36 mos.	36 mos.	30 mos.	18 mos.	42 mos.	30 mos.	
		-			-	-		-	-	-		
FHWA												
% of Total Spend	16%	100%	10%	70%	50%	95%	80%	99%	99%	72%	72%	72 %
Reimbursement Rate (%)¹	100%	90%	80%	80%	80%	80%	80%	80%	80%	80%	80%	
Ineligible Expenses (%) ³	0%	2%	2%	2%	2%	2%	2%	2%	2%	2%	10%	
Adj. Reimbursement Rate (%)	100%	88%	78%	78%	78%	78%	78%	78%	78%	78%	72%	
Reimbursement Delay (mos.)	9 mos.	3 mos.	3 mos.	3 mos.	3 mos.	3 mos.	3 mos.	3 mos.	3 mos.	3 mos.	3 mos.	
									•			
FEMA												
% of Total Spend	84%	0%	90%	30%	50%	5%	20%	1%	1%	28%	28%	28%
Reimbursement Rate (%)1	100%	90%	90%	90%	90%	90%	90%	90%	90%	90%	90%	
Ineligible Expenses (%) ⁴	5%	5%	5%	5%	5%	5%	5%	5%	5%	5%	10%	
Adj. Reimbursement Rate (%)	95%	86%	86%	86%	86%	86%	86%	86%	86%	86%	81%	
Reimbursement Delay (mos.)	14 mos.	9 mos.	9 mos.	9 mos.	9 mos.	9 mos.	9 mos.	9 mos.	9 mos.	9 mos.	14 mos.	

^{1.} Reimbursement assumptions incorporate both the state's share of costs and administrative omissions, instead of treating them as separate considerations

^{2.} Represents bridge replacements outside of major projects

^{3.} A po**nceport Board of Fransportation Meeting Minutes!** completion is outside of the scope of FHWA or FEMA reimbursements. NCDO March 16, 12625 but of scope work as necessary and reasonable 4. FEMA does not reimburse i. standard rates (<40 hours per week), ii. work commenced in non-Stafford Act declared counties and iii. certain types of work

Helene Recovery Model: Forecast – February 2025 Continued

The state is forecast to cover \$917m (~19%) of the estimated recovery costs

	SFY25	SFY26	SFY27	SFY28	SFY29	Total
Federal Share	216	1,448	1,688	597	87	4,036 81%
State Net Spend ¹	604	671	(46)	(225)	(87)	917 19%
Total Recovery Spend	820	2,119	1,642	372	-	4,953
Max. Cash Float	604	1,275	1,392	1,208	983	1,392
Max. Monthly Spend	113	207	201	60	-	207

^{1.} Negative figures represent net cash inflows.

Helene Recovery Model: Forecast Feb-2025 Federal and State Shares

FHWA and FEMA are forecast to cover ~\$4b (81%) of estimated recovery costs; \$93m have been disbursed to date

	SFY25	SFY26	SFY27	SFY28	SFY29	Total
Recovery Spend						
FHWA	135	1,109	1,292	285	6	2,827
FEMA	81	338	396	312	81	1,208
Federal Share	216	1,448	1,688	597	87	4,036 81%
State Net Spend ¹	604	671	(46)	(225)	(87)	917 19%
Total Recovery Spend	820	2,119	1,642	372	<u>-</u>	4,953
State Net Spend						
FHWA	206	614	(36)	(61)	(6)	716
FEMA	398	57	(10)	(163)	(81)	201
Total Reimbursements	604	671	(46)	(225)	(87)	917
% of Total Spend	74%	32%	(3)%	(60)%	N/A	19%

^{1.} Negative figures represent net cash inflows.

The State Share of \$917m is approximately equivalent to...



Without new appropriations for the \$917m State Share, program cuts will be necessary

Combining the Helene Recovery Forecast and Spend Plan

What is the Spend Plan?

Per NCGS 143C-6-11.1, the Spend Plan is:

"... a **comprehensive cash-spending plan**...based on the appropriations of the General Assembly, to spend money from any source, including federal funds and bond proceeds, **for** programs, functions, activities or objects, **by** the Department."

- ▶ The Spend Plan is a **rolling two-year forecast** that captures **expected cash inflows** from all sources and appropriations across multiple budget years.
- ▶ It **focuses on cash outflows**, detailing how NCDOT plans to allocate funds to build and maintain North Carolina's transportation infrastructure.
- ▶ It is NOT a budget-to-actual income statement but rather a tool to forecast expected expenditures and other cash outflows and to manage/monitor cash levels.

NCDOT Board of Transportation Meeting Minutes March 6, 2025 232

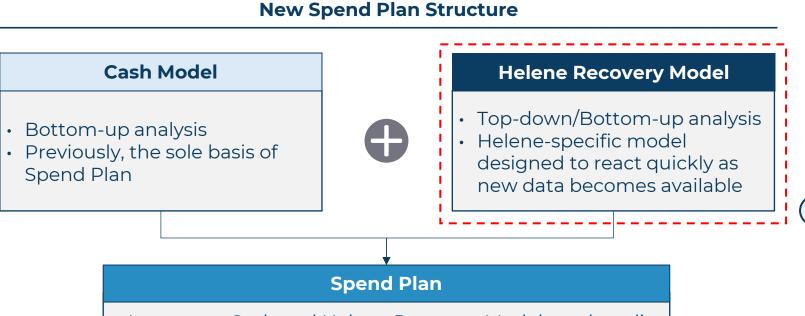
Why do we have the Spend Plan?

It ensures informed financial decision-making through stronger oversight, transparency, and coordination

Session Law 2020-91 **Benefits Helene Implications** ▶ In response to Hurricane Helene, ▶ Oversight: Board of Transportation's the Spend Plan process was ▶ Stronger oversight and reporting duties include Spend Plan approval create **safeguards** for responsible adapted to incorporate recovery ▶ Transparency: Monthly financial Spend Plan development activities and support long-term reporting enhances visibility and stability ▶ The Spend Plan provides a operational insight comprehensive, forward-looking ▶ Unlike previous plans, this Spend ▶ Coordination: Requires agencyview of cash inflows and outflows. Plan incorporates the **Combined** wide inputs for key operations, supporting informed financial Cash Model, addressing both ensuring alignment and decision-making typical expenditures and Helene collaboration recovery needs

Combined Model Structure

Hurricane Helene requires a new approach to the Cash Model due to unprecedented disaster recovery spend



- Prior Spend Plans used the Cash Model, effective for routine expenditures, but additional analysis required for Hurricane Helene's impact
- The Helene Recovery Model isolates Hurricane Helene's impact and integrates with the Cash Model to form the proposed Spend Plan

- Integrates Cash and Helene Recovery Models and applies high-level assumptions
- Captures the indirect impact of recovery efforts on existing operations

Considerations for Combined Model Development

Ordinary Operations

- YTD spend levels and trends
- Revised spend targets
- % expenditure reduction
- Displaced or deferred projects due to Helene recovery
- Maximum spend limits
- Inflation

Hurricane Helene Considerations

- Project costs
- Project start dates
- Project durations and timelines
- Federal reimbursement rates (FHWA & FEMA)
- State funding contribution
- Funding sources and allocation
- Inflation

The Combined Model reflects **NCDOT's best estimates** and will be **continuously updated** as new data emerges

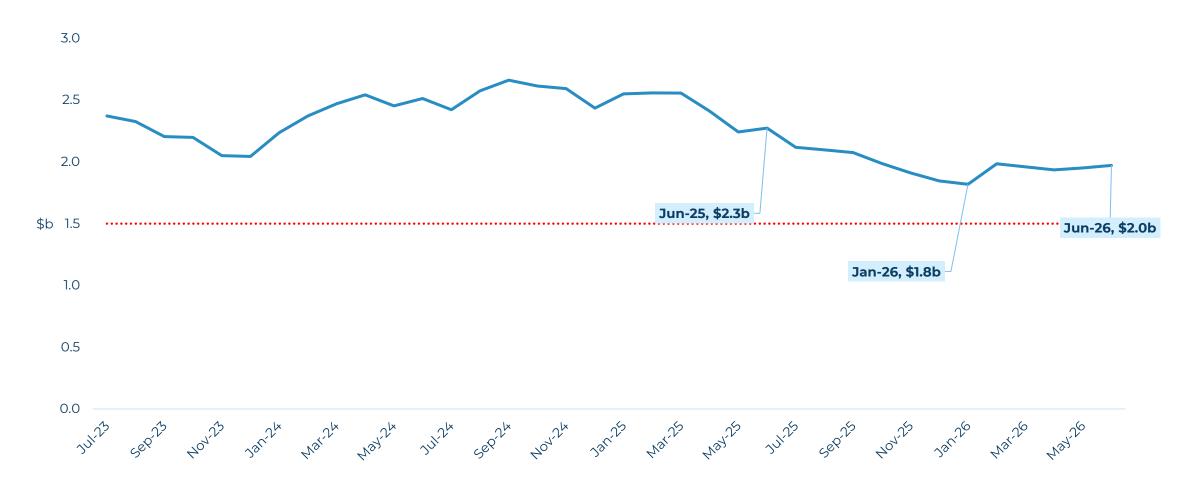
Base Case: Cash Impact of the Combined Model

Base Case: Assumptions & Impact

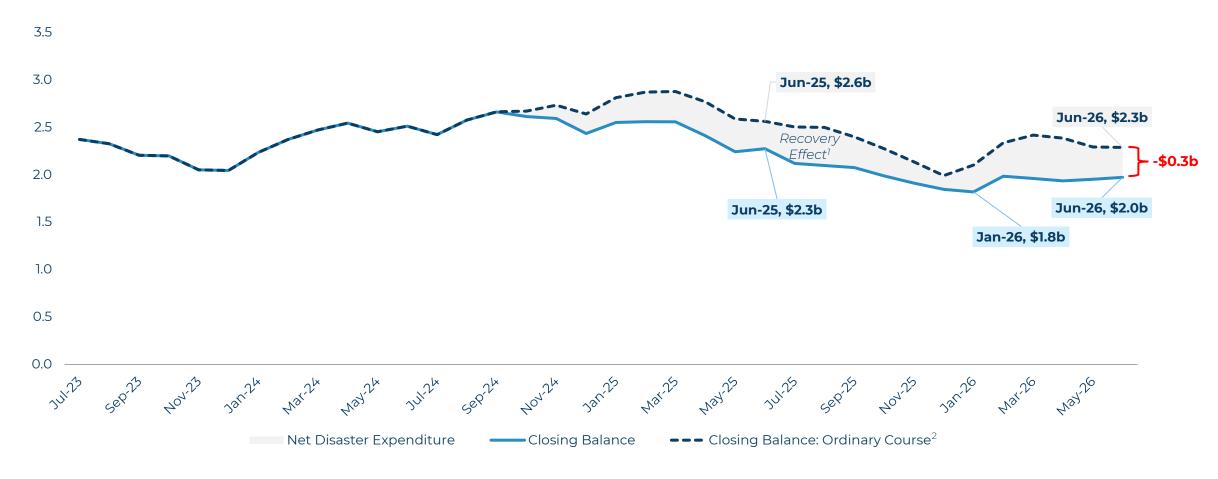
Category	Assumption or Impact	Description
Spend Assumptions	Assumption	 Reduces spend by 7% for select items based on historical underspend Applies a 5% reduction to current programs for recovery activity Caps monthly spend at \$850m
Hurricane Helene Impact	Assumption	 Includes ~\$5b in recovery costs from the Helene Recovery Model Actuals through December 2024
Emergency Reserve & Other Inflows	Assumption	 Incorporates a \$125m inflow from the Emergency Reserve in June 2025 No new inflows from appropriations, revenues, or borrowing
Total Available Cash	Impact	 Falls near \$1.8b during January 2026 Falls near \$2b on June 30, 2026
Highway Fund Cash	Impact	 Falls below \$900m on January 31, 2026 Hovers around \$900m from January to June 2026

^{1.} See Helene Recovery Model assumptions slide for more detailed breakdown

Base Case: Total Available Cash



Base Case: Total Available Cash



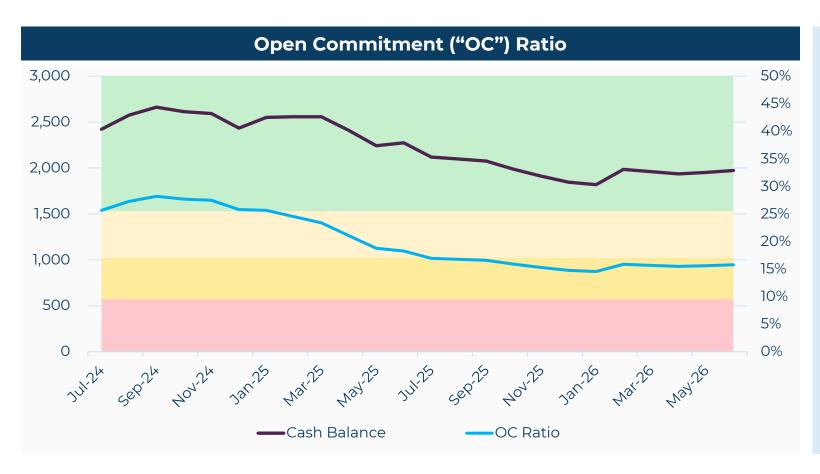
^{1.} Recovery effect includes net recovery expenditure forecast and indirect effect to current operations (i.e. max spend assumptions, % expenditure reduction and cannibalization) 2. Ord NGP College C

Base Case: Highway Fund Cash Balance



Cash as % of Open Commitments

In the Base Case, cash as a % of open commitments falls out of the green range in February 2025



- Commitments estimated at \$9.4b based on December 31, 2024 data
- Expected to rise by \$500m monthly, reaching \$12.5b by July 2025
- Enters yellow range in February 2025 and dark yellow range in July 2025
- Thresholds:
 - **Green Range:** 26% 33%
 - Yellow Range: 18% 25%
 - Dark Yellow Range: 10% 17%
 - **Red Range:** <10%

Monthly Ending Cash as a % of Commitments Table

Monthly Ending Cash as a % of Commitments Monthly Cash Balance (\$ in Millions) 100 350 600 850 1.100 1,350 1,600 1,850 2,100 2,350 2,600 2,850 3,100 3,350 3,600 9% 23% 34% 7,000 1% 5% 12% 16% 19% 26% 30% 37% 41% 44% 48% 51% 7,400 3% 5% 8% 11% 15% 18% 22% 25% 28% 32% 35% 39% 42% 45% 49% 3% 8% 37% 43% 7,800 4% 11% 14% 17% 21% 24% 27% 30% 33% 40% 46% 2% 7% 32% 8,200 4% 10% 13% 16% 20% 23% 26% 29% 35% 38% 41% 44% 8,600 2% 4% 7% 10% 13% 16% 19% 22% 24% 27% 30% 33% 36% 39% 42% 2% 4% 7% 23% 26% 32% 37% 9,000 9% 12% 15% 18% 21% 29% 34% 40% Program 9,400 2% 4% 6% 9% 12% 14% 17% 20% 22% 25% 30% 33% 36% 38% Adjustments 9,800 2% 4% 6% 9% 11% 14% 16% 19% 21% 24% 27% 29% 32% 34% 37% Increase Lettings 2% 23% 35% 10,200 3% 6% 8% 11% 13% 16% 18% 21% 25% 28% 30% 33% · Increase Pre-10,600 2% 3% 6% 8% 10% 13% 15% 17% 20% 22% 25% 27% 29% 32% 34% Construction Work 11,000 3% 5% 8% 10% 12% 15% 17% 19% 21% 24% 26% 28% 30% 33% 2% 5% 16% 18% 21% 23% 25% 27% 29% 32% 11,400 3% 7% 10% 12% 14% 11,800 2% 3% 5% 7% 9% 11% 14% 16% 18% 20% 22% 24% 26% 28% 31% 12,200 2% 3% 5% 7% 9% 11% 13% 15% 17% 19% 21% 23% 25% 27% 30% 12,600 2% 3% 5% 7% 9% 11% 13% 15% 17% 19% 21% 23% 25% 27% 29% 2% 14% 20% 13,000 3% 5% 7% 8% 10% 12% 16% 18% 22% 24% 26% 28% **Potential Program Adjustments Potential Program Adjustments Potential Program Adjustments Potential Program Adjustments** Reduce Administrative Spend Reduce Mowing Expenses • No Program Adjustments Stop Maintenance Activities Reduce Pre-Construction Work Reduce Travel Needed Stop Construction Lettings Delay Maintenance Contracts Reduce Overtime Work Stop Non-Essential Purchase Order Activity • No Overtime/No Temporary Staff Reduce Equipment Rental Reduction in Workforce

Additional Key Parties Notified

- All notifications in vellow/ light vellow sections
- Joint Legislative Transportation Oversight

NCDOT Board of Transportation Meeting Minutes

- · Delay Right of Way Purchases

Additional Key Parties Notified

- All notifications in light vellow section as
- · Office of State Budget and Management,
- Department of State Treasurer

Key Parties Notified

- Secretary
- · Chairman of the BOT
- · BOT Finance Chairman and Co-

Key	
<10% OC 18% – 25% OC	> 33% OC
10% – 17% OC 26% – 33% OC	June 2026

Chairman March 6, 2025 Financial Planning Committee.

Downside Case: Cash Impact

This section is for illustration only and depicts a "worst-case" scenario. Firm controls prevent this outcome.

NCDOT Board of Transportation Meeting Minutes March 6, 2025 243

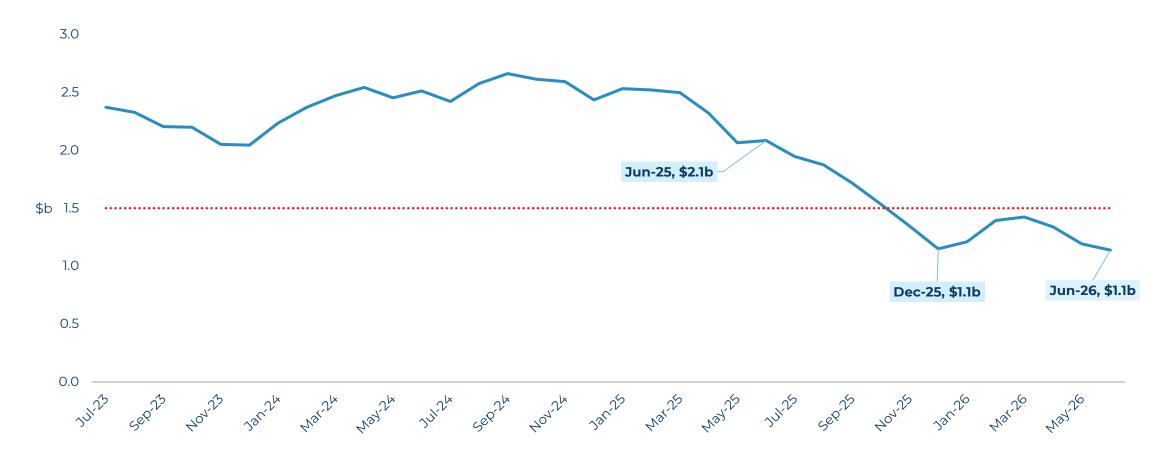
Downside Case: Assumptions & Impact

For illustration only. Firm controls exist to prevent this outcome.

Category	Assumption or Impact	Description
Spend Assumptions	Assumption	 Current spend plan targets with no adjustments Full delivery with no delays
Hurricane Helene Impact	Assumption	 Includes ~\$5b in recovery costs from the Helene Recovery Model Actuals through December 2024
Emergency Reserve & Other Inflows	Assumption	 Incorporates a \$125m inflow from the Emergency Reserve in June 2025 No new inflows from appropriations, revenues, or borrowing
Total Available Cash	Impact	• Declines to \$1.1b by June 30, 2026
Highway Fund Cash	Impact	 Drops below \$1b in August 2025 Falls below \$500m in November 2025 Approaches zero by June 30, 2026

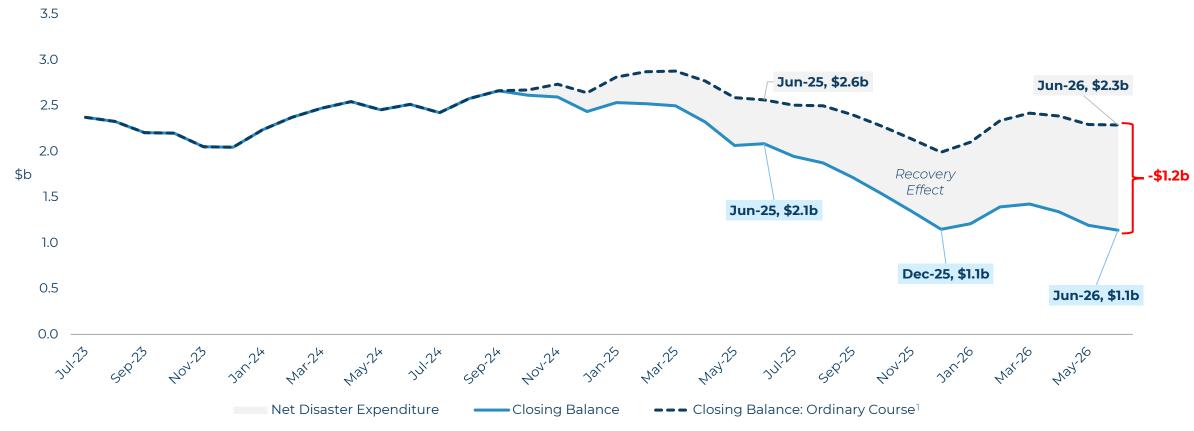
Downside Case: Total Available Cash

For illustration only. Firm controls exist to prevent this outcome.



Downside Case: Total Available Cash

For illustration only. Firm controls exist to prevent this outcome.

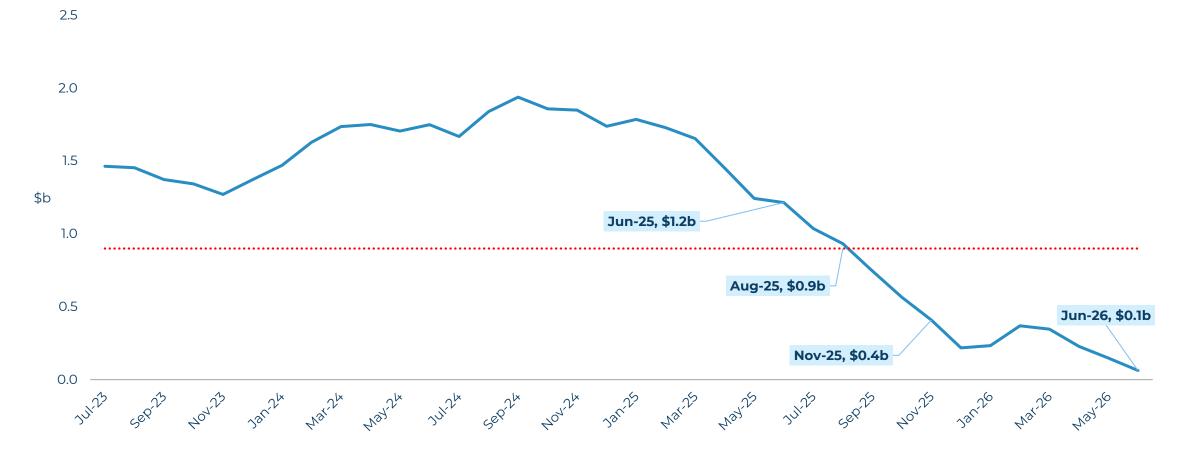


^{1.} Ordinary course cash excludes all disaster impact and actual recovery expenditures and reimbursements to date

NCDOT Board of Transportation Meeting Minutes

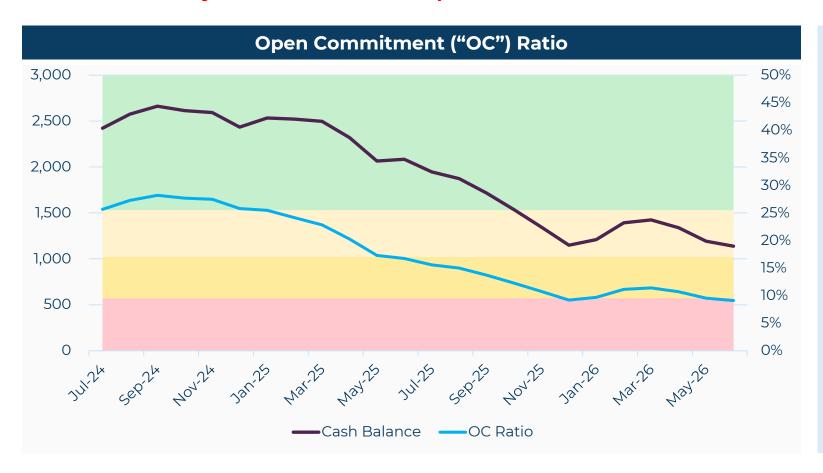
Downside Case: Highway Fund Cash Balance

For illustration only. Firm controls exist to prevent this outcome.



Cash as a % of Open Commitments

For illustration only. Firm controls exist to prevent this outcome.



- Commitments estimated at \$9.4b based on December 31, 2024 data
- Expected to rise by \$500m monthly, reaching \$12.5b by July 2025
- Enters yellow range in February 2025, dark yellow range in June 2025 and red range in December 2025
- · Thresholds:
 - **Green Range:** 26% 33%
 - Yellow Range: 18% 25%
 - Dark Yellow Range: 10% 17%
 - **Red Range:** < 10%

Monthly Ending Cash as a % of Commitments Table

For illustration only. Firm controls exist to prevent this outcome.

Monthly Ending Cash as a % of Commitments

					Mor	othly Cash I	Balance (\$	in Millions)						
100	350	600	850	1,100	1,350	1,600	1,850	2,100	2,350	2,600	2,850	3,100	3,350	3,600
1%	5%	9%	12%	16%	19%	23%	26%	30%	34%	37%	41%	44%	48%	51%
3%	5%	8%	11%	15%	18%	22%	25%	28%	32%	35%	39%	42%	45%	49%
3%	4%	8%	11%	14%	17%	21%	24%	27%	30%	33%	37%	40%	43%	46%
2%	4%	7%	10%	13%	16%	20%	23%	26%	29%	32%	35%	38%	41%	44%
2%	4%	7%	10%	13%	16%	19%	22%	24%	27%	30%	33%	36%	39%	42%
2%	4%	7%	9%	12%	15%	18%	21%	23%	26%	29%	32%	34%	37%	40%
2%	4%	6%	9%	12%	14%	17%	20%	22%	25%	28%	30%	33%	36%	38%
2%	4%	6%	9%	11%	14%	16%	19%	21%	24%	27%	29%	32%	34%	37%
2%	3%	6%	8%	11%	13%	16%	18%	21%	23%	25%	28%	30%	33%	35%
2%	3%	6%	8%	10%	13%	15%	17%	20%	22%	25%	27%	29%	32%	34%
2%	3%	5%	8%	10%	12%	15%	17%	19%	21%	24%	26%	28%	30%	33%
2%	3%	5%	7%	10%	12%	14%	16%	18%	21%	23%	25%	27%	29%	32%
2%	3%	5%	7%	9%	11%	14%	16%	18%	20%	22%	24%	26%	28%	31%
2%	3%	5%	7%	9%	11%	13%	15%	17%	19%	21%	23%	25%	27%	30%
2%	3%	5%	7%	9%	11%	13%	15%	17%	19%	21%	23%	25%	27%	29%
2%	3%	5%	7%	8%	10%	12%	14%	16%	18%	20%	22%	24%	26%	28%
	1% 3% 3% 2% 2% 2% 2% 2% 2% 2% 2% 2% 2% 2% 2%	1% 5% 3% 5% 3% 4% 2% 4% 2% 4% 2% 4% 2% 3% 2% 3% 2% 3% 2% 3% 2% 3% 2% 3% 2% 3% 2% 3% 2% 3% 2% 3% 2% 3% 2% 3% 2% 3% 2% 3% 2% 3% 2% 3% 2% 3% 2% 3% 2% 3% 2% 3% 2% 3% 2% 3% 2% 3% 2% 3% 2% 3% 2% 3% 2% 3% 2% 3% 2% 3% 2% 3% 2% 3% 2% 3% 2% 3% 2% 3% 2% 3% 2% 3% 2% 3% 2% 3% 2% 3% 2% 3% 2% 3% 2% 3% 2% 3% 2% 3% 2% 3% 2% 3% 2% 3% 2% 3% 2% 3% 2% 3% 2% 3% 2% 3% 2% 3% 2% 3% 2% 3% 2% 3% 2% 3% 2% 3% 2% 3% 2% 3% 2% 3% 2% 3% 2% 3% 2% 3% 2% 3% 2% 3% 2% 3% 2% 3% 2% 3% 2% 3% 2% 3% 2% 3% 2% 3% 2% 3% 2% 3% 2% 3% 2% 3% 2% 3% 2% 3% 2% 3% 2% 3% 2% 3% 2% 3% 2% 3% 2% 3% 2% 3% 2% 3% 2% 3% 2% 3% 2% 3% 2% 3% 2% 3% 2% 3% 2% 3% 2% 3% 2% 3% 2% 3% 2% 3% 2% 3% 2% 3% 2% 3% 2% 3% 2% 3% 2% 3% 2% 3% 2% 3% 2% 3% 2% 3% 2% 3% 2% 3% 2% 3% 2% 3% 2% 3% 2% 3% 2% 3% 2% 3% 2% 3% 2% 3% 2% 3% 2% 3% 2% 3% 2% 3% 2% 3% 2% 3% 2% 3% 2% 3% 2% 3% 2% 3% 2% 3% 2% 3% 2% 3% 2% 3% 2% 3% 2% 3% 2% 3% 2% 3% 2% 3% 2% 3% 2% 3% 2% 3% 2% 3% 2% 3% 2% 3% 2% 3% 2% 3% 2% 3% 2% 3% 2% 3% 2% 3% 2% 3% 2% 3% 2% 3% 2% 3% 2% 3% 2% 3% 2% 3% 2% 3% 2% 3% 2% 3% 2% 3% 2% 3% 2% 3% 2% 3% 2% 3% 2% 3% 2% 3% 2% 3% 2% 3% 2% 3% 2% 3% 2% 3% 2% 3% 2% 3% 2% 3% 2% 3% 2% 3% 2% 3% 2% 3% 2% 3% 2% 3% 2% 3% 2% 3% 2% 3% 2% 3% 2% 3% 2% 3% 2% 3% 2% 3% 2% 3% 2% 3% 2% 3% 2% 3% 2% 3% 2% 3% 2% 3% 2% 3% 2% 3% 2% 3% 2% 3% 2% 3% 2% 3% 2% 3% 2% 3% 2% 3% 2% 3% 2% 3% 2% 3% 2% 3% 2% 3% 2% 3% 2% 3% 2% 3% 2% 3% 2% 3% 2% 3% 2% 3% 2% 3% 2% 3% 2% 2% 3% 2% 2% 3% 2% 2% 2% 2% 2% 2% 2% 2% 2% 2% 2% 2% 2%	1% 5% 9% 3% 5% 8% 3% 4% 8% 2% 4% 7% 2% 4% 7% 2% 4% 6% 2% 4% 6% 2% 3% 6% 2% 3% 5% 2% 3% 5% 2% 3% 5% 2% 3% 5% 2% 3% 5% 2% 3% 5% 2% 3% 5% 2% 3% 5% 2% 3% 5%	1% 5% 9% 12% 3% 5% 8% 11% 3% 4% 8% 11% 2% 4% 7% 10% 2% 4% 7% 9% 2% 4% 6% 9% 2% 4% 6% 9% 2% 3% 6% 8% 2% 3% 6% 8% 2% 3% 5% 7% 2% 3% 5% 7% 2% 3% 5% 7% 2% 3% 5% 7% 2% 3% 5% 7% 2% 3% 5% 7% 2% 3% 5% 7% 2% 3% 5% 7%	1% 5% 9% 12% 16% 3% 5% 8% 11% 15% 3% 4% 8% 11% 14% 2% 4% 7% 10% 13% 2% 4% 7% 9% 12% 2% 4% 6% 9% 12% 2% 4% 6% 9% 11% 2% 3% 6% 8% 11% 2% 3% 6% 8% 10% 2% 3% 5% 7% 10% 2% 3% 5% 7% 9% 2% 3% 5% 7% 9% 2% 3% 5% 7% 9% 2% 3% 5% 7% 9% 2% 3% 5% 7% 9% 2% 3% 5% 7% 9%	100 350 600 850 1,100 1,350 1% 5% 9% 12% 16% 19% 3% 5% 8% 11% 15% 18% 3% 4% 8% 11% 14% 17% 2% 4% 7% 10% 13% 16% 2% 4% 7% 10% 13% 16% 2% 4% 7% 9% 12% 15% 2% 4% 6% 9% 12% 14% 2% 4% 6% 9% 11% 14% 2% 3% 6% 8% 11% 13% 2% 3% 6% 8% 10% 13% 2% 3% 6% 8% 10% 13% 2% 3% 5% 7% 10% 12% 2% 3% 5% 7% 9% 11% 2% 3% <	100 350 600 850 1,100 1,350 1,600 1% 5% 9% 12% 16% 19% 23% 3% 5% 8% 11% 15% 18% 22% 3% 4% 8% 11% 14% 17% 21% 2% 4% 7% 10% 13% 16% 20% 2% 4% 7% 10% 13% 16% 19% 2% 4% 7% 9% 12% 15% 18% 2% 4% 6% 9% 12% 15% 18% 2% 4% 6% 9% 12% 14% 17% 2% 4% 6% 9% 11% 14% 16% 2% 3% 6% 8% 11% 13% 16% 2% 3% 6% 8% 10% 12% 15% 2% 3% 5% 7% </td <td>100 350 600 850 1,100 1,350 1,600 1,850 1% 5% 9% 12% 16% 19% 23% 26% 3% 5% 8% 11% 15% 18% 22% 25% 3% 4% 8% 11% 14% 17% 21% 24% 2% 4% 7% 10% 13% 16% 20% 23% 2% 4% 7% 10% 13% 16% 20% 23% 2% 4% 7% 10% 13% 16% 19% 22% 2% 4% 7% 9% 12% 15% 18% 21% 2% 4% 6% 9% 12% 14% 17% 20% 2% 4% 6% 9% 11% 14% 16% 19% 2% 3% 6% 8% 11% 13% 16% 18%</td> <td>1% 5% 9% 12% 16% 19% 23% 26% 30% 3% 5% 8% 11% 15% 18% 22% 25% 28% 3% 4% 8% 11% 14% 17% 21% 24% 27% 2% 4% 7% 10% 13% 16% 20% 23% 26% 2% 4% 7% 10% 13% 16% 19% 22% 24% 2% 4% 7% 10% 13% 16% 19% 22% 24% 2% 4% 7% 9% 12% 15% 18% 21% 23% 2% 4% 6% 9% 12% 14% 17% 20% 22% 2% 4% 6% 9% 11% 14% 16% 19% 21% 2% 3% 6% 8% 10% 13% 15% 17% 20% <td>100 350 600 850 1,100 1,350 1,600 1,850 2,100 2,350 1% 5% 9% 12% 16% 19% 23% 26% 30% 34% 3% 5% 8% 11% 15% 18% 22% 25% 28% 32% 3% 4% 8% 11% 14% 17% 21% 24% 27% 30% 2% 4% 7% 10% 13% 16% 20% 23% 26% 29% 2% 4% 7% 10% 13% 16% 19% 22% 24% 27% 2% 4% 7% 10% 13% 16% 19% 22% 24% 27% 2% 4% 7% 9% 12% 15% 18% 21% 23% 26% 2% 4% 6% 9% 12% 14% 17% 20% 22% 25% <td>100 350 600 850 1,100 1,350 1,600 1,850 2,100 2,350 2,600 1% 5% 9% 12% 16% 19% 23% 26% 30% 34% 37% 3% 5% 8% 11% 15% 18% 22% 25% 28% 32% 35% 3% 4% 8% 11% 14% 17% 21% 24% 27% 30% 33% 2% 4% 7% 10% 13% 16% 20% 23% 26% 29% 32% 2% 4% 7% 10% 13% 16% 19% 22% 24% 27% 30% 2% 4% 7% 9% 12% 15% 18% 21% 23% 26% 29% 30% 2% 4% 6% 9% 12% 15% 18% 21% 23% 26% 29% 22% 25%</td><td>100 350 600 850 1,100 1,350 1,600 1,850 2,100 2,350 2,600 2,850 1% 5% 9% 12% 16% 19% 23% 26% 30% 34% 37% 41% 3% 5% 8% 11% 15% 18% 22% 25% 28% 32% 35% 39% 3% 4% 8% 11% 14% 17% 21% 24% 27% 30% 33% 37% 2% 4% 7% 10% 13% 16% 20% 23% 26% 29% 32% 35% 2% 4% 7% 10% 13% 16% 20% 23% 26% 29% 32% 35% 2% 4% 7% 9% 12% 15% 18% 21% 23% 26% 29% 32% 2% 4% 6% 9% 12% 14% 17%<td>100 350 600 850 1,100 1,350 1,600 1,850 2,100 2,350 2,600 2,850 3,100 1% 5% 9% 12% 16% 19% 23% 26% 30% 34% 37% 41% 44% 3% 5% 8% 11% 15% 18% 22% 25% 28% 32% 35% 39% 42% 3% 4% 8% 11% 14% 17% 21% 24% 27% 30% 33% 37% 40% 2% 4% 7% 10% 13% 16% 20% 23% 26% 29% 32% 35% 38% 2% 4% 7% 10% 13% 16% 20% 23% 26% 29% 32% 35% 38% 2% 4% 7% 9% 12% 15% 18% 21% 23% 26% 29% 32% 34%</td><td>100 350 600 850 1,100 1,350 1,600 1,850 2,100 2,350 2,600 2,850 3,100 3,350 1% 5% 9% 12% 16% 19% 23% 26% 30% 34% 37% 41% 44% 48% 3% 5% 8% 11% 15% 18% 22% 25% 28% 32% 35% 39% 42% 45% 3% 4% 8% 11% 14% 17% 21% 24% 27% 30% 33% 37% 40% 43% 2% 4% 7% 10% 13% 16% 20% 23% 26% 29% 32% 35% 38% 41% 2% 4% 7% 9% 12% 15% 18% 21% 23% 26% 29% 32% 34% 37% 2% 4% 6% 9% 12% 15% 18% <t< td=""></t<></td></td></td></td>	100 350 600 850 1,100 1,350 1,600 1,850 1% 5% 9% 12% 16% 19% 23% 26% 3% 5% 8% 11% 15% 18% 22% 25% 3% 4% 8% 11% 14% 17% 21% 24% 2% 4% 7% 10% 13% 16% 20% 23% 2% 4% 7% 10% 13% 16% 20% 23% 2% 4% 7% 10% 13% 16% 19% 22% 2% 4% 7% 9% 12% 15% 18% 21% 2% 4% 6% 9% 12% 14% 17% 20% 2% 4% 6% 9% 11% 14% 16% 19% 2% 3% 6% 8% 11% 13% 16% 18%	1% 5% 9% 12% 16% 19% 23% 26% 30% 3% 5% 8% 11% 15% 18% 22% 25% 28% 3% 4% 8% 11% 14% 17% 21% 24% 27% 2% 4% 7% 10% 13% 16% 20% 23% 26% 2% 4% 7% 10% 13% 16% 19% 22% 24% 2% 4% 7% 10% 13% 16% 19% 22% 24% 2% 4% 7% 9% 12% 15% 18% 21% 23% 2% 4% 6% 9% 12% 14% 17% 20% 22% 2% 4% 6% 9% 11% 14% 16% 19% 21% 2% 3% 6% 8% 10% 13% 15% 17% 20% <td>100 350 600 850 1,100 1,350 1,600 1,850 2,100 2,350 1% 5% 9% 12% 16% 19% 23% 26% 30% 34% 3% 5% 8% 11% 15% 18% 22% 25% 28% 32% 3% 4% 8% 11% 14% 17% 21% 24% 27% 30% 2% 4% 7% 10% 13% 16% 20% 23% 26% 29% 2% 4% 7% 10% 13% 16% 19% 22% 24% 27% 2% 4% 7% 10% 13% 16% 19% 22% 24% 27% 2% 4% 7% 9% 12% 15% 18% 21% 23% 26% 2% 4% 6% 9% 12% 14% 17% 20% 22% 25% <td>100 350 600 850 1,100 1,350 1,600 1,850 2,100 2,350 2,600 1% 5% 9% 12% 16% 19% 23% 26% 30% 34% 37% 3% 5% 8% 11% 15% 18% 22% 25% 28% 32% 35% 3% 4% 8% 11% 14% 17% 21% 24% 27% 30% 33% 2% 4% 7% 10% 13% 16% 20% 23% 26% 29% 32% 2% 4% 7% 10% 13% 16% 19% 22% 24% 27% 30% 2% 4% 7% 9% 12% 15% 18% 21% 23% 26% 29% 30% 2% 4% 6% 9% 12% 15% 18% 21% 23% 26% 29% 22% 25%</td><td>100 350 600 850 1,100 1,350 1,600 1,850 2,100 2,350 2,600 2,850 1% 5% 9% 12% 16% 19% 23% 26% 30% 34% 37% 41% 3% 5% 8% 11% 15% 18% 22% 25% 28% 32% 35% 39% 3% 4% 8% 11% 14% 17% 21% 24% 27% 30% 33% 37% 2% 4% 7% 10% 13% 16% 20% 23% 26% 29% 32% 35% 2% 4% 7% 10% 13% 16% 20% 23% 26% 29% 32% 35% 2% 4% 7% 9% 12% 15% 18% 21% 23% 26% 29% 32% 2% 4% 6% 9% 12% 14% 17%<td>100 350 600 850 1,100 1,350 1,600 1,850 2,100 2,350 2,600 2,850 3,100 1% 5% 9% 12% 16% 19% 23% 26% 30% 34% 37% 41% 44% 3% 5% 8% 11% 15% 18% 22% 25% 28% 32% 35% 39% 42% 3% 4% 8% 11% 14% 17% 21% 24% 27% 30% 33% 37% 40% 2% 4% 7% 10% 13% 16% 20% 23% 26% 29% 32% 35% 38% 2% 4% 7% 10% 13% 16% 20% 23% 26% 29% 32% 35% 38% 2% 4% 7% 9% 12% 15% 18% 21% 23% 26% 29% 32% 34%</td><td>100 350 600 850 1,100 1,350 1,600 1,850 2,100 2,350 2,600 2,850 3,100 3,350 1% 5% 9% 12% 16% 19% 23% 26% 30% 34% 37% 41% 44% 48% 3% 5% 8% 11% 15% 18% 22% 25% 28% 32% 35% 39% 42% 45% 3% 4% 8% 11% 14% 17% 21% 24% 27% 30% 33% 37% 40% 43% 2% 4% 7% 10% 13% 16% 20% 23% 26% 29% 32% 35% 38% 41% 2% 4% 7% 9% 12% 15% 18% 21% 23% 26% 29% 32% 34% 37% 2% 4% 6% 9% 12% 15% 18% <t< td=""></t<></td></td></td>	100 350 600 850 1,100 1,350 1,600 1,850 2,100 2,350 1% 5% 9% 12% 16% 19% 23% 26% 30% 34% 3% 5% 8% 11% 15% 18% 22% 25% 28% 32% 3% 4% 8% 11% 14% 17% 21% 24% 27% 30% 2% 4% 7% 10% 13% 16% 20% 23% 26% 29% 2% 4% 7% 10% 13% 16% 19% 22% 24% 27% 2% 4% 7% 10% 13% 16% 19% 22% 24% 27% 2% 4% 7% 9% 12% 15% 18% 21% 23% 26% 2% 4% 6% 9% 12% 14% 17% 20% 22% 25% <td>100 350 600 850 1,100 1,350 1,600 1,850 2,100 2,350 2,600 1% 5% 9% 12% 16% 19% 23% 26% 30% 34% 37% 3% 5% 8% 11% 15% 18% 22% 25% 28% 32% 35% 3% 4% 8% 11% 14% 17% 21% 24% 27% 30% 33% 2% 4% 7% 10% 13% 16% 20% 23% 26% 29% 32% 2% 4% 7% 10% 13% 16% 19% 22% 24% 27% 30% 2% 4% 7% 9% 12% 15% 18% 21% 23% 26% 29% 30% 2% 4% 6% 9% 12% 15% 18% 21% 23% 26% 29% 22% 25%</td> <td>100 350 600 850 1,100 1,350 1,600 1,850 2,100 2,350 2,600 2,850 1% 5% 9% 12% 16% 19% 23% 26% 30% 34% 37% 41% 3% 5% 8% 11% 15% 18% 22% 25% 28% 32% 35% 39% 3% 4% 8% 11% 14% 17% 21% 24% 27% 30% 33% 37% 2% 4% 7% 10% 13% 16% 20% 23% 26% 29% 32% 35% 2% 4% 7% 10% 13% 16% 20% 23% 26% 29% 32% 35% 2% 4% 7% 9% 12% 15% 18% 21% 23% 26% 29% 32% 2% 4% 6% 9% 12% 14% 17%<td>100 350 600 850 1,100 1,350 1,600 1,850 2,100 2,350 2,600 2,850 3,100 1% 5% 9% 12% 16% 19% 23% 26% 30% 34% 37% 41% 44% 3% 5% 8% 11% 15% 18% 22% 25% 28% 32% 35% 39% 42% 3% 4% 8% 11% 14% 17% 21% 24% 27% 30% 33% 37% 40% 2% 4% 7% 10% 13% 16% 20% 23% 26% 29% 32% 35% 38% 2% 4% 7% 10% 13% 16% 20% 23% 26% 29% 32% 35% 38% 2% 4% 7% 9% 12% 15% 18% 21% 23% 26% 29% 32% 34%</td><td>100 350 600 850 1,100 1,350 1,600 1,850 2,100 2,350 2,600 2,850 3,100 3,350 1% 5% 9% 12% 16% 19% 23% 26% 30% 34% 37% 41% 44% 48% 3% 5% 8% 11% 15% 18% 22% 25% 28% 32% 35% 39% 42% 45% 3% 4% 8% 11% 14% 17% 21% 24% 27% 30% 33% 37% 40% 43% 2% 4% 7% 10% 13% 16% 20% 23% 26% 29% 32% 35% 38% 41% 2% 4% 7% 9% 12% 15% 18% 21% 23% 26% 29% 32% 34% 37% 2% 4% 6% 9% 12% 15% 18% <t< td=""></t<></td></td>	100 350 600 850 1,100 1,350 1,600 1,850 2,100 2,350 2,600 1% 5% 9% 12% 16% 19% 23% 26% 30% 34% 37% 3% 5% 8% 11% 15% 18% 22% 25% 28% 32% 35% 3% 4% 8% 11% 14% 17% 21% 24% 27% 30% 33% 2% 4% 7% 10% 13% 16% 20% 23% 26% 29% 32% 2% 4% 7% 10% 13% 16% 19% 22% 24% 27% 30% 2% 4% 7% 9% 12% 15% 18% 21% 23% 26% 29% 30% 2% 4% 6% 9% 12% 15% 18% 21% 23% 26% 29% 22% 25%	100 350 600 850 1,100 1,350 1,600 1,850 2,100 2,350 2,600 2,850 1% 5% 9% 12% 16% 19% 23% 26% 30% 34% 37% 41% 3% 5% 8% 11% 15% 18% 22% 25% 28% 32% 35% 39% 3% 4% 8% 11% 14% 17% 21% 24% 27% 30% 33% 37% 2% 4% 7% 10% 13% 16% 20% 23% 26% 29% 32% 35% 2% 4% 7% 10% 13% 16% 20% 23% 26% 29% 32% 35% 2% 4% 7% 9% 12% 15% 18% 21% 23% 26% 29% 32% 2% 4% 6% 9% 12% 14% 17% <td>100 350 600 850 1,100 1,350 1,600 1,850 2,100 2,350 2,600 2,850 3,100 1% 5% 9% 12% 16% 19% 23% 26% 30% 34% 37% 41% 44% 3% 5% 8% 11% 15% 18% 22% 25% 28% 32% 35% 39% 42% 3% 4% 8% 11% 14% 17% 21% 24% 27% 30% 33% 37% 40% 2% 4% 7% 10% 13% 16% 20% 23% 26% 29% 32% 35% 38% 2% 4% 7% 10% 13% 16% 20% 23% 26% 29% 32% 35% 38% 2% 4% 7% 9% 12% 15% 18% 21% 23% 26% 29% 32% 34%</td> <td>100 350 600 850 1,100 1,350 1,600 1,850 2,100 2,350 2,600 2,850 3,100 3,350 1% 5% 9% 12% 16% 19% 23% 26% 30% 34% 37% 41% 44% 48% 3% 5% 8% 11% 15% 18% 22% 25% 28% 32% 35% 39% 42% 45% 3% 4% 8% 11% 14% 17% 21% 24% 27% 30% 33% 37% 40% 43% 2% 4% 7% 10% 13% 16% 20% 23% 26% 29% 32% 35% 38% 41% 2% 4% 7% 9% 12% 15% 18% 21% 23% 26% 29% 32% 34% 37% 2% 4% 6% 9% 12% 15% 18% <t< td=""></t<></td>	100 350 600 850 1,100 1,350 1,600 1,850 2,100 2,350 2,600 2,850 3,100 1% 5% 9% 12% 16% 19% 23% 26% 30% 34% 37% 41% 44% 3% 5% 8% 11% 15% 18% 22% 25% 28% 32% 35% 39% 42% 3% 4% 8% 11% 14% 17% 21% 24% 27% 30% 33% 37% 40% 2% 4% 7% 10% 13% 16% 20% 23% 26% 29% 32% 35% 38% 2% 4% 7% 10% 13% 16% 20% 23% 26% 29% 32% 35% 38% 2% 4% 7% 9% 12% 15% 18% 21% 23% 26% 29% 32% 34%	100 350 600 850 1,100 1,350 1,600 1,850 2,100 2,350 2,600 2,850 3,100 3,350 1% 5% 9% 12% 16% 19% 23% 26% 30% 34% 37% 41% 44% 48% 3% 5% 8% 11% 15% 18% 22% 25% 28% 32% 35% 39% 42% 45% 3% 4% 8% 11% 14% 17% 21% 24% 27% 30% 33% 37% 40% 43% 2% 4% 7% 10% 13% 16% 20% 23% 26% 29% 32% 35% 38% 41% 2% 4% 7% 9% 12% 15% 18% 21% 23% 26% 29% 32% 34% 37% 2% 4% 6% 9% 12% 15% 18% <t< td=""></t<>

Potential Program Adjustments

- Stop Maintenance Activities
- Stop Construction Lettings
- Stop Non-Essential Purchase Order Activity
- Reduction in Workforce

Additional Key Parties Notified

- All notifications in yellow/ light yellow sections as well as:
- Joint Legislative Transportation Oversight Committee

Potential Program Adjustments

- Reduce Administrative Spend
- Reduce Pre-Construction Work
- Delay Maintenance Contracts
- No Overtime/No Temporary Staff
- Delay Right of Way Purchases

Additional Key Parties Notified

- All notifications in light yellow section as well as;
- · Office of State Budget and Management,
- Department of State Treasurer

Potential Program Adjustments


- Reduce Mowing Expenses
- Reduce Travel
- Reduce Overtime Work
- Reduce Equipment Rental

Key Parties Notified

- Secretary
- · Chairman of the BOT
- BOT Finance Chairman and Co-Chairman
- Magna விற்று Panning Committee.

Potential Program Adjustments No Program Adjustments

Needed



NCDOT Board of Transportation Meeting Minutes

Proposed Changes to Spend Plan

Proposed Spend Plan Amendment 2 for SFY 2025

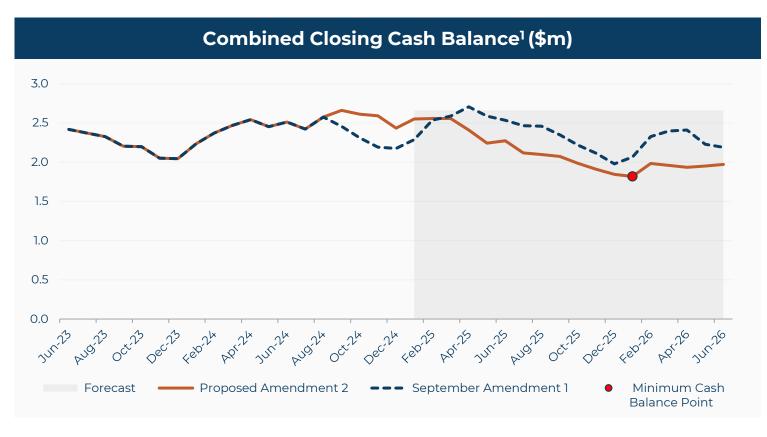
Hurricane Helene's impact drives a lower closing cash balance

Comparison – SFY25 September Amendment vs Proposed Amendment 2

	September Amendment 1	Proposed Amendment 2	\$ Var
OPENING CASH BALANCE	2,512	2,512	-
REVENUES & OTHER RECEIPTS	8,172	8,231	58
EXPENDITURES	(8,150)	(8,659)	(510)
COMBINED MODEL ASSUMPTIONS	-	190	190
NET CHANGE IN CASH	23	(239)	(261)
CLOSING CASH BALANCE	2,535	2,274	(261)

- ► Revenues and Other Receipts: Projected to increase by \$58m
- ► Expenditures: Projected to increase by \$510m mainly due to Helene recovery spend
- ➤ Closing Cash Balance: Expected to decrease by \$261m mainly due to Helene recovery spend

Proposed Spend Plan Amendment 2: Closing Cash Balance



Overall Combined Cash

- ➤ Dec-24 Closing Cash Balance: \$2,435m
- ► Lowest Cash Balance Forecast in proposed Spend Plan Amendment: \$1,819m in January 2026
- Proposed Amendment combines ordinary course spend plan with revised targets and Hurricane Helene recovery forecast

32

^{1.} Balance includes Highway Fund, Trust Fund, and Ferry Capital balances

Appendix: Detailed Spend Target Adjustments

Proposed Revenues and Other Receipts for SFY 2025

Total proposed revenues and other receipts are \$8,231m for the Proposed Spend Plan for SFY 2025

Proposed Spend Plan on Forecasted Revenues (\$m)

	September Amendment 1	Proposed Amendment 2	\$ Var
REVENUES			
State revenues	5,032	5,051	19
Federal aid - non-Helene	1,552	1,499	(53)
Federal aid - Helene FHWA Reimb.	-	135	135
Federal aid - Helene FEMA Reimb.	-	81	81
Federal aid - USDOT Discretionary Grants	143	40	(102)
Turnpike Federal Aid	0	60	60
Sales Tax	711	654	(56)
Other Receipts	404	606	202
GARVEE Reimbursement	124	19	(105)
BUILDNC Reimbursement	207	84	(122)
TOTAL REVENUES & OTHER RECEIPTS	8,172	8,231	58

- ► Incorporates consensus revenue Forecast released February 14, 2025
- ► Federal aid non-Helene: Offset by the amount received for Turnpike projects, which is presented separately
- ► **USDOT Discretionary Grants**: Timing variance due to Alligator River construction delay
- ➤ Other Receipts: Includes Emergency Reserve Fund transfer, Economic Development, FAA, Railroad, and Transit funding
- ► **GARVEE**: Switch from financing I-2513B to Turnpike 540-Phase 2
- ▶ BuildNC: Delay in sale to May '25

Proposed Construction Expenditures for SFY 2025

Total proposed construction expenditures are \$4,274m for the Proposed Spend Plan for SFY 2025

Proposed Spend Plan on Forecasted Construction Expenditures (\$m)

	September Amendment 1	Proposed Amendment 2	\$ Var
CONSTRUCTION EXPENDITURES			
Garvee Expenditures	(217)	(272)	(56)
Garvee Debt Service	(118)	(118)	-
BuildNC Expenditures	(429)	(380)	50
BuildNC Debt Service	(140)	(121)	19
STIP Preconstruction	(1,042)	(1,054)	(12)
STIP Construction & Holdouts	(1,888)	(1,760)	127
Disaster - Helene FHWA	-	(341)	(341)
TIP - USDOT Discretionary Grants	(213)	(178)	35
Turnpike Authority	(53)	(50)	4
TOTAL CONSTRUCTION EXPENDITURES	(4,101)	(4,274)	(173)

- ► GARVEE: Increase due to including Turnpike 540-Phase 2
- ▶ BuildNC: Decreases driven by project and debt issuance delay
- ▶ STIP Construction & Holdouts: Decreased SAS forecast and lower than forecast actuals to date
- ▶ Disaster Helene FHWA: Reflects actual and forecast FHWA spend for the Hurricane Helene recovery
- ► TIP USDOT Discretionary Grants: Alligator River (HB-0001) delay

Proposed Maintenance Expenditures for SFY 2025

Total proposed maintenance expenditures are \$2,992m for the Proposed Spend Plan for SFY 2025

Proposed Spend Plan on Forecasted Maintenance Expenditures (\$m)

	September Amendment 1	Proposed Amendment 2	\$ Var
MAINTENANCE EXPENDITURES			
Other Con - Secondary Roads	(16)	(16)	-
Other Con - Spot Safety Improvements	(15)	(15)	-
Other Con - Contingency	(46)	(46)	-
Other Con - Mobility/Modernization	(40)	(40)	-
Other Con - Economic Development	(92)	(92)	-
General Maintenance Reserve	(1,007)	(1,007)	-
Contract Resurfacing	(630)	(570)	60
Roadside Environmental	(119)	(119)	-
Pavement Preservation	(84)	(84)	-
Bridge Program	(358)	(340)	18
Bridge Preservation	(85)	(85)	-
Emergency GMR	(94)	(94)	-
Disaster Funding - Helene FEMA	-	(479)	(479)
Disaster Funding - non-Helene FEMA	(67)	(5)	62
TOTALOMAINTENANCE EXPENDITURES	(2,654)	(2,992)	(339) 20

- ▶ Bridge Program: Forecast expected to decrease by \$18m, driven by actual trends to date
- ► Contract Resurfacing: Forecast to decrease by \$60m, driven by actual trends to date
- **▶** Disaster Funding Helene FEMA: Reflects actual and forecast FEMA spend for Hurricane Helene recovery

ncdot.gov

Proposed Other Modes Expenditures for SFY 2025 Total proposed other modes expenditures are \$515m for the Proposed Spend Plan for SFY 2025

Proposed Spend Plan on Other Modes Expenditures (\$m)			
	September Amendment 1	Proposed Amendment 2	\$ Var
OTHER MODES			
Integrated Mobility Division	(168)	(175)	(7)
Ferry Capital	(1)	(7)	(6)
Ferry Division	(65)	(68)	(3)
Rail Division	(145)	(57)	88
Aviation Division	(184)	(209)	(24)
TOTAL OTHER MODES EXPENDITURES	(563)	(515)	47

SFY25 Detail
▶ Rail Division: Decrease is due to expected delay in S-Line project
► Aviation Division: Variance driven by timing of grant programs

ncdot.gov

Proposed Other Expenditures for SFY 2025 Total proposed other expenditures are \$743m for the Proposed Spend Plan for SFY 2025

Proposed Spend Plan on Other Expenditures (\$m)				
	September Amendment 1	Proposed Amendment 2	\$ Var	
OTHER EXPENDITURES				
Administration	(422)	(405)	17	
Transfers to Other State Agencies	(56)	(61)	(5)	
Transfers to GF/NCTA - GAP Funds	(49)	(49)	-	
State aid to municipalities	(186)	(186)	(O)	
Debt Service	-	-	-	
Other Programs	(42)	(42)	0	
TOTAL OTHER EXPENDITURES (755) (743) 12				

SFY25 Detail ▶ Changes primarily due to timing and actuals to date

Contact Us

Mark Newsome

mnewsome2@ncdot.gov








NCDOT



NCDOTcommunications





ncdotcom



ncdot_comm





North Carolina Department of Transportation Materials and Tests Unit – Product Evaluation Program Innovative Technologies and Products Awareness Report March 5th, 2025



PRODUCT HIGHLIGHT - Nycon XL-200

Nycon XL-200 are macrosynthetic polypropylene fibers for use in creating fiber reinforced concrete. These fibers help with shrinkage and thermal crack control as well as post-crack tensile and flexural strength. They are compatible with all types of concrete, including shotcrete, and are simply added to the mixing system during or after batching of the ingredients. Nycon XL-200 Approved on the APL as NP25-9764. For more information, please visit https://nycon.com.





Image of Nycon XL-200 fibers (left) from Nylon's product catalog and a 50x magnified fiber sample (right) from Nycon's lab test report.

PRODUCT INNOVATION – HammerHead® Point Repair Kits



Illustration of a damaged pipe being repaired by the HammerHead® Point Repair Kit from HammerHead's product brochure.

HammerHead® Point Repair Kits are trenchless underground pipe repair kits used for point defects or localized damage. The structural repair kit consists of specialized fiberglass fabric and resin that cures in place using an inflatable packer and is suitable for pipes ranging from 3 to 72 inches. HammerHead® Point Repair Kits are currently under evaluation on the APL as NP25-9756.

For more information, please visit https://www.hammerheadshop.com.



Board of Transportation P8 Workgroup Update

NCDOT SPOT Office March 5, 2025

Connecting people, products and places safely and efficiently with customer focus, accountability and environmental sensitivity to enhance the economy and vitality of North Carolina

Recent Activities

Recent Activities:

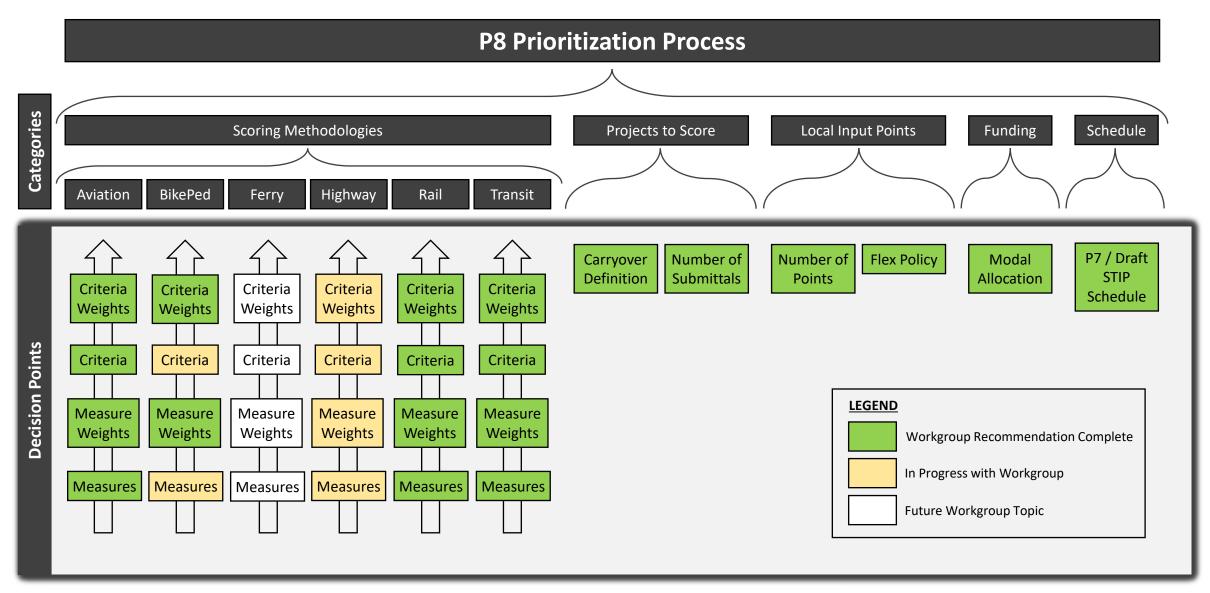
- Workgroup meetings
 - January 14 and February 11 (in-person)
 - January 28 and February 25 (virtual)
- Highway Modernization Scoring Subcommittee
 - January 16 and 28
 - February 13 and 25
- Highway Accessibility/Connectivity Criterion Subcommittee
 - January 16 and 28
 - February 13 and 25



Consensus Tracker – as of Meeting 8 (2/11/25)

13 consensus points thus far. Further specifics of each point can be found in meeting summaries.

Decision Point / Topic	Consensus Date	Description of Consensus Decision / Notes	Prioritization Process Category	
Workgroup Topic Approach	10/8/24	Retain P7 scoring process unless there is a consensus to recommend a change	[Administrative]	
Prioritization System Approach	10/8/24	Workgroup will proceed with the adopted Prioritization system until such time as it is changed	[Administrative]	
P8 Schedule	10/8/24	Proceed with proposed P8 schedule as edited	Schedule	
Carryovers	12/10/24	Proceed with Carryover definition as edited	Projects to Score	
Number of Submittals	10/8/24	Use P7 formula for number of submittals for P8	Projects to Score	
Resiliency	11/12/24	Discussion concluded for P8; Resiliency will not be incorporated into Prioritization at this time; WG to continue to track topic and provide feedback and support to ITRE research	Scoring - All	
Local Input Points	10/8/24	Use P7 formula for number of local input points for P8	Local Input Points	
Vehicular Traffic – AADT	11/12/24	Use post-COVID data (2022 and 2023)	Scoring - Highway	
	12/10/24	12/10 - Proceed with determining how probe data might be incorporated into Prioritization		
Vehicular Traffic - Probe Data	(in progress)	(in progress)	Scoring - Highway	
Transportation Disadvantage Index (TDI)	12/10/24	Do not proceed with determining how TDI might be incorporated into Prioritization	Scoring - Bike/Ped	
Highway Safety	12/10/24	Use P7 methodology for P8	Scoring - Highway	
Bike/Ped Safety Risk	2/11/25	Update measure with updated methodology for P8	Scoring - Bike/Ped	
Aviation Scoring Updates	2/11/25	Implement proposed updates for P8	Scoring - Aviation	
Highway Criteria Weights	(in progress)		Scoring - Highway	
Bike/Ped POI Updates	ing Minutes (in progress)	March 6, 2025	Scoring - Bike/Ped	



Recommendations are developed by the Prioritization Workgroup and presented to the Board of Transportation for approval.

February 11, 2025

Recent Consensus Items

- Rail Scoring
 - Consensus reached on scoring No significant adjustments for P8
- Bike/Ped Scoring
 - Consensus reached on scoring No significant scoring adjustments for P8
 - One data set was adjusted to utilize more recent data
- Aviation Scoring
 - Consensus reached on scoring No significant scoring adjustments for P8
 - Small adjustment made to Constructability Index to align with local and state aviation plans

NCDOT Board of Transportation Meeting Minutes March 6, 2025 266

Recent Topics Discussed

- Probe Data
 - Focus is on how to incorporate in future cycles
 - Examining metrics that could be utilized
 - Likely inclusion is in the Congestion criterion in Highway scoring
- Highway Criteria Weights
 - General Conversations occurring now
 - Consensus will follow completion of discussion of individual criteria
- Bike/Ped Points of Interest
 - Examining further updates to the POI process
 - Examining ways to automate the collection of employment data to ease submitter burden
- Quantitative Benefits of Transit Projects
 - Workgroup supports current research and will evaluate further in P9.0

NCDOT Board of Transportation Meeting Minutes

March 6, 2025

267

Recent Topics Discussed - Project Submittal Cost Development

- Goal is to balance need for high quality estimates with the need to submit new concepts
- Focusing on desirable outcomes including:
 - Verification of Feasibility ensuring constructability prior to submittal
 - Leveling the Playing Field consistent cost development brings equality to the process
 - Increasing Cost Certainty improving cost estimates results in improved programming
- Discussion to date:
 - Adjustments needed within the current system
 - Realization that this will take time and may not occur until P9
 - Realization that engineering analysis (e.g. Express Design) would be beneficial prior to submittal
 - Realization that having good estimates factors into discussion of weight for Benefit/Cost criteria

NCDOT Board of Transportation Meeting Minutes March 6, 2025 268

Subcommittee Update

Highway Modernization:

- Examining alternate criteria weights
- Exploring updates of Pavement Condition criterion
- Discussing a combined Paved Shoulder and Lane Width scoring system



Highway Accessibility/Connectivity Criterion:

- Examining updates to distressed calculations
- Examining ways to measure accessibility and connectivity
 - This may lead to a research project between P8 and P9
- Examining how to emphasize destinations mentioned in the legislation
 - Employment Centers
 - Tourist Destinations
 - Military Installations



Upcoming Workgroup Items

- Upcoming Workgroup Meetings:
 - March 11 (In-person)
 - March 25 (Virtual)
- Upcoming Workgroup topics:
 - Ferry Scoring
 - Strategic Project Sequencing
 - Project Submittal Cost Development
 - Finalizing Subcommittee Recommendations
 - Highway Criteria Weights



Thank you!

Strategic Prioritization Office of Transportation (SPOT)
SPOT@ncdot.gov



Maintenance Appropriations

Road Inventory and Purchasing Power

Randy Finger, PE
Operations Program Management

March 5, 2025

Connecting people, products and places safely and efficiently with customer focus, accountability and environmental sensitivity to enhance the economy and vitality of North Carolina

ncdot.gov

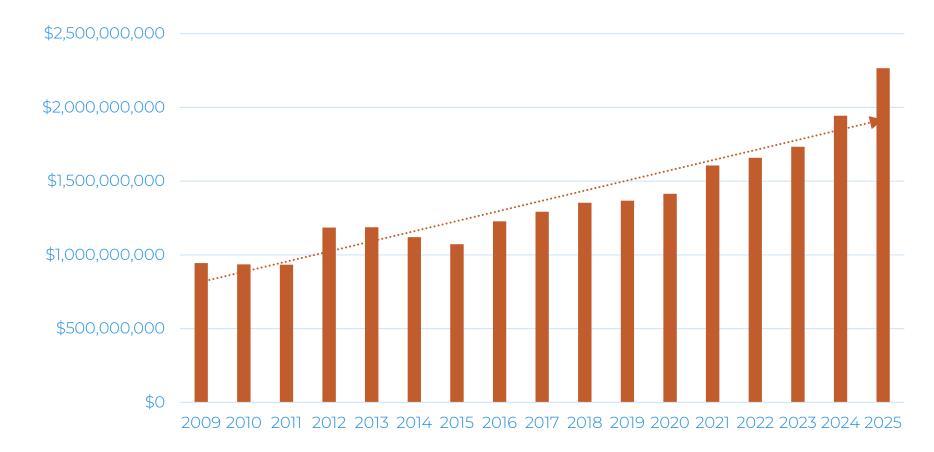
Maintenance Appropriations Inventory and Purchasing Power

Maintenance Appropriations

Historical Appropriations

Nominal Maintenance Appropriation

Fiscal Year	Total Appropriation
2009	\$944,142,429
2010	\$935,999,755
2011	\$933,552,428
2012	\$1,185,080,215
2013	\$1,188,182,509
2014	\$1,120,543,988
2015	\$1,072,932,329
2016	\$1,227,435,222
2017	\$1,292,949,962
2018	\$1,353,550,193
2019	\$1,367,497,442
2020	\$1,414,819,937
2021	\$1,606,584,002
2022	\$1,658,910,598
2023	\$1,733,860,767
2024	\$1,943,649,560
2025	\$2,265,993,362
Change	\$1,321,850,933



Maintenance Appropriations Road Inventory and Purchasing Power

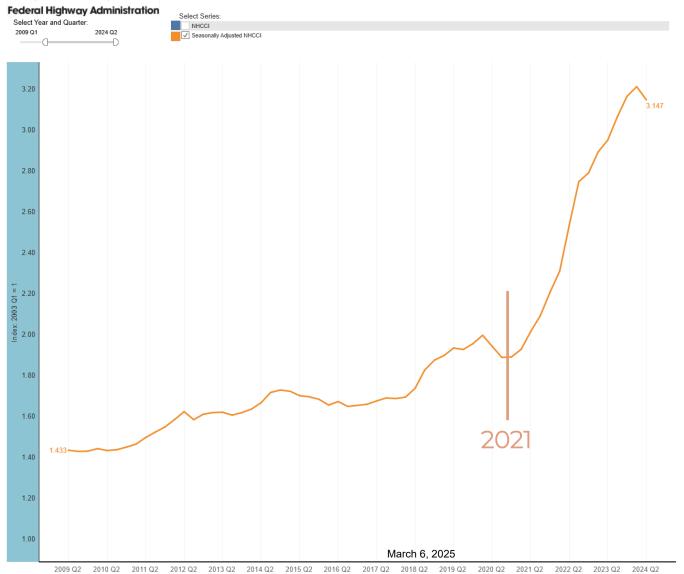
U.S. Department of Transportation

National Highway Construction Cost Index (NHCCI)

<u>Accumulated Inflation</u>

2009-2024: 116%

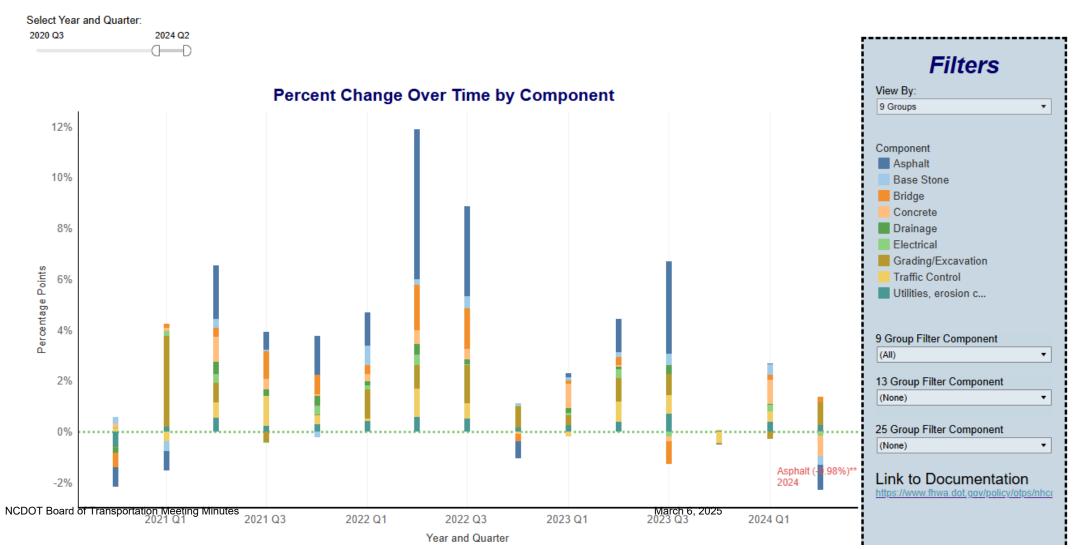
2021-2024: 67%



Year and Quarter



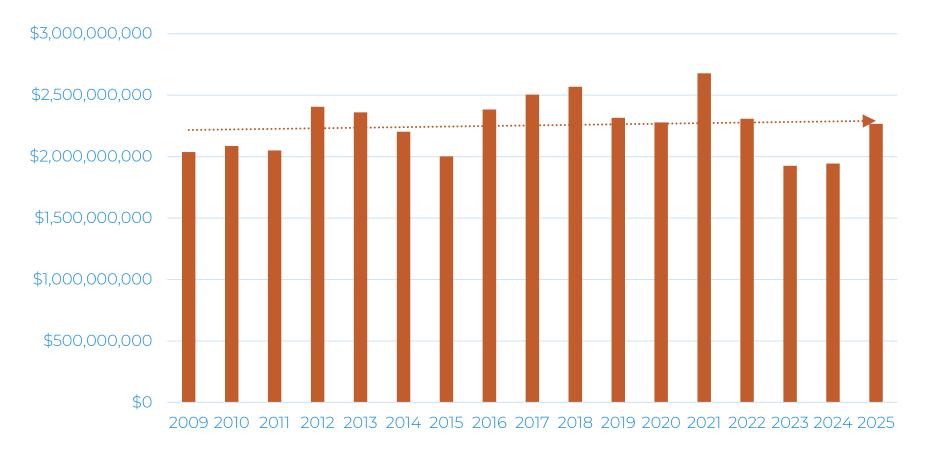
Federal Highway Administration Component Contributions to Changes in NHCCI from Previous Quarter



Historical Appropriations

Real Maintenance Appropriation

Fiscal	*Inflation Adjusted Total
Year	Appropriation
2009	\$2,036,945,933
2010	\$2,086,798,433
2011	\$2,049,946,349
2012	\$2,405,021,156
2013	\$2,360,162,703
2014	\$2,202,068,722
2015	\$2,002,046,237
2016	\$2,383,792,882
2017	\$2,505,019,310
2018	\$2,567,910,371
2019	\$2,316,167,533
2020	\$2,277,507,548
2021	\$2,678,171,583
2022	\$2,307,418,786
2023	\$1,925,336,062
2024	\$1,943,649,560
2025	\$2,265,993,362
Change	\$229,047,429



ncdot.gov

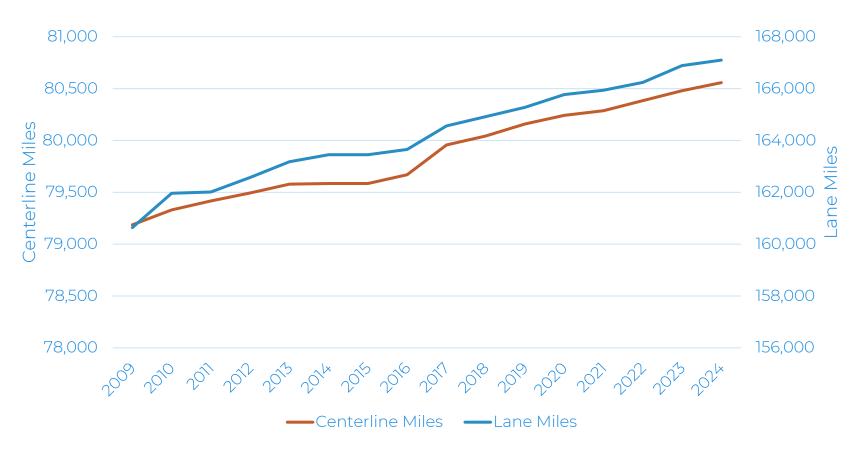
Maintenance Appropriations Inventory and Purchasing Power

Road Inventory

Historical Inventories

Centerline and Lane Mileages

Year	Centerline Miles	Lane Miles
2009	79,186	160,637
2010	79,330	161,962
2011	79,416	162,009
2012	79,493	162,573
2013	79,578	163,176
2014	79,585	163,451
2015	79,585	163,451
2016	79,669	163,655
2017	79,956	164,559
2018	80,043	164,918
2019	80,159	165,278
2020	80,241	165,767
2021	80,286	165,938
2022	80,384	166,240
2023	80,479	166,883
2024	80,557	167,097
Change	1,371	6,460



ncdot.gov

Maintenance Appropriations Inventory and Purchasing Power

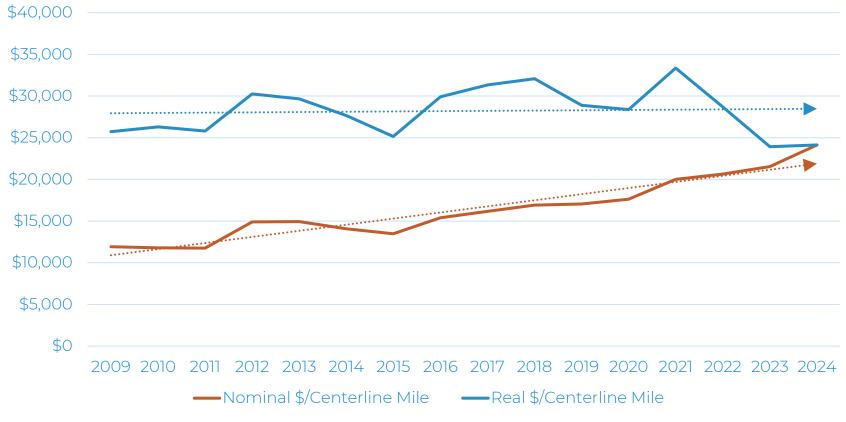
Purchasing Power

Purchasing Power

By Centerline Mile in Nominal and Real Dollars

Year	Nominal \$/Centerline Mile	Real \$/Centerline Mile
2009	\$11,923	\$25,724
2010	\$11,799	\$26,305
2011	\$11,755	\$25,813
2012	\$14,908	\$30,255
2013	\$14,931	\$29,658
2014	\$14,080	\$27,669
2015	\$13,482	\$25,156
2016	\$15,407	\$29,921
2017	\$16,171	\$31,330
2018	\$16,910	\$32,082
2019	\$17,060	\$28,895
2020	\$17,632	\$28,383
2021	\$20,011	\$33,358
2022	\$20,637	\$28,705
2023	\$21,544	\$23,923
2024	\$24,128	\$24,128
Change	\$12,205	-\$1,596

Purchasing power has declined by 6.2% per centerline mile.

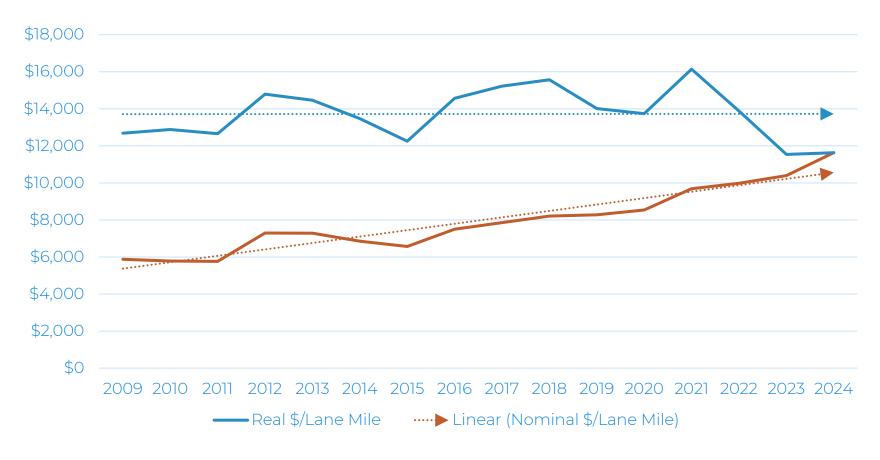


Purchasing Power

By Lane Mile in Nominal and Real Dollars

Year	Nominal \$/Lane Mile	Real \$/Lane Mile
2009	\$5,877	\$12,680
2010	\$5,779	\$12,884
2011	\$5,762	\$12,653
2012	\$7,290	\$14,793
2013	\$7,282	\$14,464
2014	\$6,856	\$13,472
2015	\$6,564	\$12,249
2016	\$7,500	\$14,566
2017	\$7,857	\$15,223
2018	\$8,207	\$15,571
2019	\$8,274	\$14,014
2020	\$8,535	\$13,739
2021	\$9,682	\$16,140
2022	\$9,979	\$13,880
2023	\$10,390	\$11,537
2024	\$11,632	\$11,632
Change	\$5,754	-\$1,049

Purchasing power has declined by 8.3% per lane mile.





How Far Does a \$Billion Go?

Emily McGraw, PE Director of Highway Operations


March 5, 2025

Connecting people, products and places safely and efficiently with customer focus, accountability and environmental sensitivity to enhance the economy and vitality of North Carolina

ncdot.gov

How Much is \$1Billion

106 Tandem Dump Trucks full of \$1 bills is \$1Billion.



Equipment

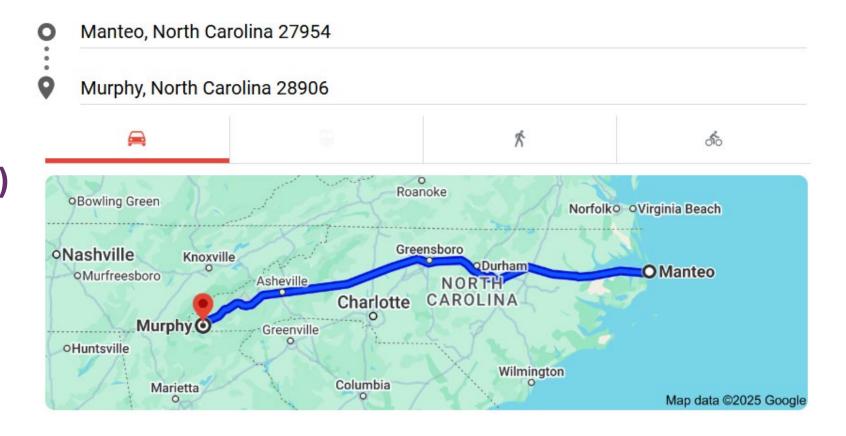
Replace/purchase our ENTIRE fleet 1.3 times.



Resurfacing

1.6 Years of
Appropriations of
Resurfacing (based on
FY2025 Appropriations)

This is resurfacing a two-lane road from Murphy to Manteo 8 times.



Maintenance Pipes

We can replace just over the distance from Murphy to Manteo in linear pipe.

OR

We could replace 90% of the maintenance pipe on the secondary system.



Roadside


Roadside management and rest area operations for 7 years.

- Includes litter collection
- Brush and tree operations
- Mowing
- Rest Area operations



Structures

The Marc Basnight Bridge could be built 2 times.









Structures

• 100 Interstate bridge replacements

OR

• 165 Primary Route bridge replacements

OR

• <u>500</u> Secondary Route bridge replacements



Thank you!

TOURISM IMPACTS OF HURRICANE HELENE IN NORTH CAROLINA - UPDATE

NCDOT Economic Development Committee March 5, 2025

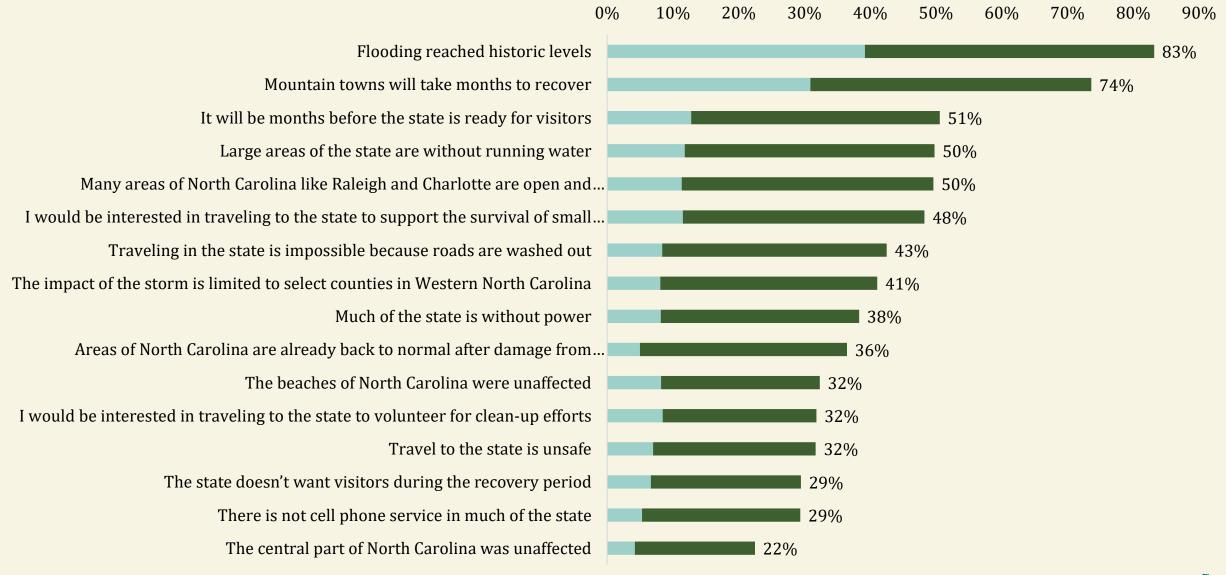
RECOVERY RESEARCH

- Research to understand the messaging needs for encouraging visitation to Piedmont and Coast
- Testing produce spots to use in the near term as well as to determine when to move back to regular campaign messaging
- Visitor sentiment among top markets, including travel intentions, information awareness on recovery efforts and to establish a baseline to monitor shifts in sentiment
- Research will include a quarterly full survey and monthly performance trackers for 6 months





Knowledge of Hurricane Impacts



RECOVERY MARKETING AND RESEARCH




RECOVERY MARKETING UPDATE | PAID MEDIA

Mountain-focused recovery paid media

- Four seasons Nov '24 Oct '25
- Top markets of origin for region
 - Proximity to state
 - NC, SC, GA, FL, TN and AL
- Plus International

Piedmont and Coast messaging benefiting from modest Core budget increase



RECOVERY MARKETING | MTNS HOLIDAY CAMPAIGN











RECOVERY MARKETING | MTNS WINTER ADS



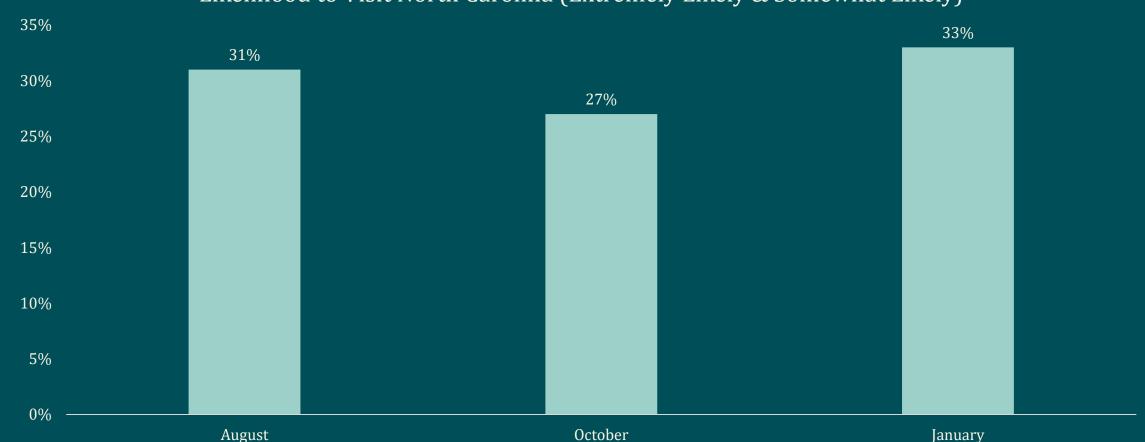






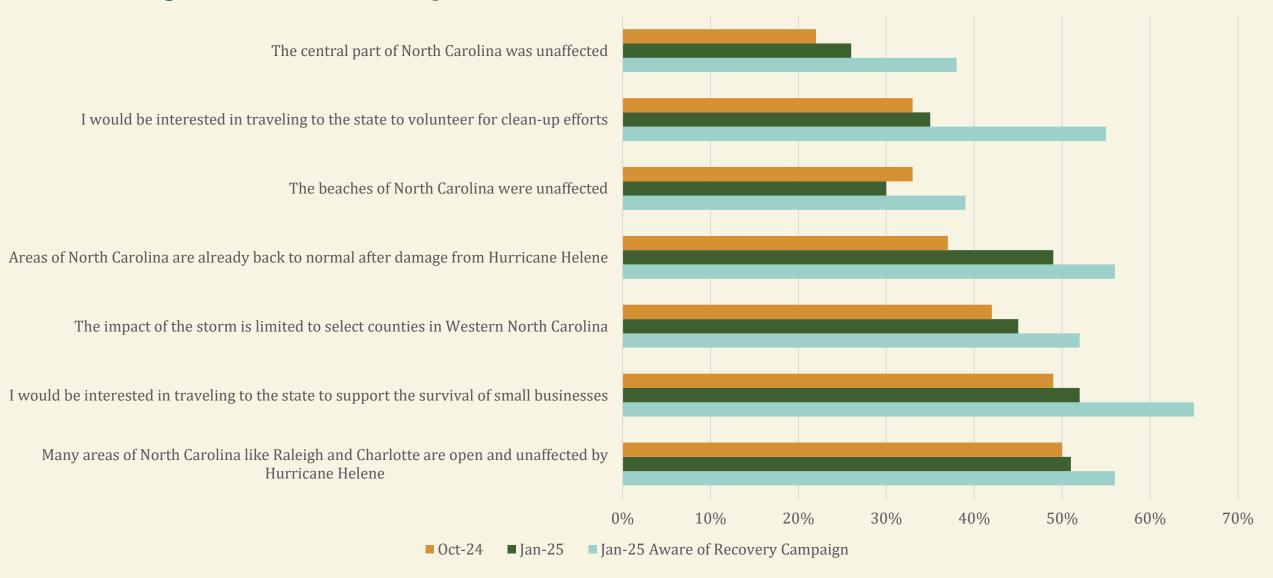
CHANGE IN LIKELIHOOD TO VISIT

Likelihood to Visit North Carolina (Extremely Likely & Somewhat Likely)



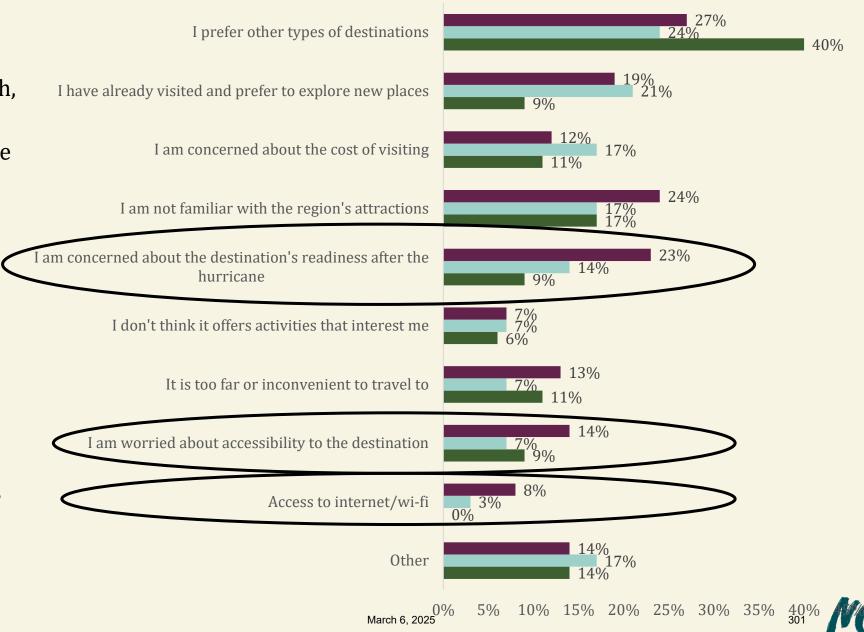


Knowledge of Hurricane Impacts



REASONS FOR NOT VISITING MOUNTAIN REGION

- Among past travelers with reservations after September 27th, 2024, 36% reported that their plans were impacted by Hurricane Helene.
- A quarter of travelers not interested in visiting North Carolina's mountain regions expressed concerns about the area's readiness for tourism following the hurricane.
- Concern surrounding posthurricane readiness has dropped.



■ Nov-24 ■ Dec-24

■ Jan-25 (prelim.)

POST-HURRICANE INCREMENTAL LIFT

- Media investment generated nearly 90,000 influenced trips after Hurricane Helene.
- Targeted investment in-state to drive recovery influenced nearly 80,000 of the 90,000 trips.

	Post Hurricane Recall	Incremental Travel	Influenced Trips
Out-of-state	25%	0.1%	10,761
In-state	41%	6.1%	78,882

² //C

March 6, 2025 302

REGIONAL LODGING DATA — SMOKY MOUNTAINS

2024 vs. 2023

Commercial	Airbnb/HomeAway
Lodging	entire home rentals

Measurement	Lodging (STR)	entire home rentals (AirDNA)
Occupancy	Up 3.1%	Down 3.5%
Room Rates	Down 1.8%	Up 3.6%

RevPAR	Up 1.2%

Revenues	Up 0.6%
	- F , .

Demand	Up 2.5%
	_

Supply Down 0.6%

Airbnb/HomeAway
entire home rentals
(AirDNA)

Up 3.8%

Up	0.2%
	- - - - - - - - - -

Up 3.9%

Q4 2024 vs. Q4 2023

Measurement	Commercial Lodging (STR)	Airbnb/HomeAway entire home rentals (AirDNA)
Occupancy	Up 10.8%	Down 9.6%
Room Rates	Down 0.4%	Up 8.0%
RevPAR	Up 9.1%	Down 2.4%
Revenues	Up 8.1%	Down 4.6%
Demand	Up 10.1%	Down 11.6%
Supply	Down 0.3%	Down 2.3%

March 6, 2025

REGIONAL LODGING DATA — HIGH COUNTRY

2024 vs. 2023

Measurement	Commercial Lodging (STR)	Airbnb/HomeAway entire home rentals (AirDNA)
Occupancy	Up 8.7%	Up 0.4%

Room Rates Down 2.5%

RevPAR Up 6.0%

Up 5.6% Revenues

Demand Up 8.3%

Supply Down 0.4% OP 0.470

Up 5.2%

Up 5.7%

Up 5.0%

Down 0.1%

Down 0.1%

Q4 2024 vs. Q4 2023

Measurement	Commercial Lodging (STR)	Airbnb/HomeAway entire home rentals (AirDNA)	
Occupancy	Up 21.2%	Down 1.7%	
Room Rates	Down 2.9%	Up 8.3%	
RevPAR	Up 16.2%	Up 6.7%	
Revenues	Up 15.9%	Down 7.0%	
Demand	Up 21.1%	Down 14.3%	
Supply	Up 0.3%	Down 13.1%	

REGIONAL LODGING DATA — ASHEVILLE & FOOTHILLS

2024 vs. 2023

Commercial	Airbnb/HomeAway
Lodging	entire home rentals
(STR)	(AirDNA)

Down 3.8%

Down 1.9%

Occupancy	Down 1.4%	Down 1.8%
-----------	-----------	-----------

Down 6.0% Up 4.6%	Down 6.0%	Up 4.6%
-------------------	-----------	---------

RevPAR	Down 7.4%	Up 3.0%

Revenues	Down 6.1%	Up 0.8%
----------	-----------	---------

Demand	Down 0.1%	

Supply Up 1.4%

Q4 2024 vs. Q4 2023

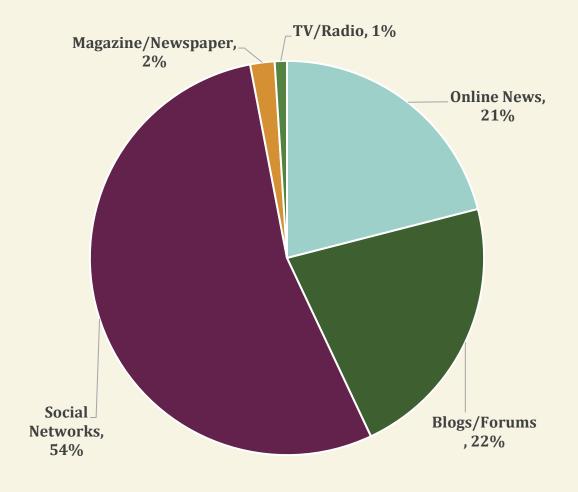
Measurement	Commercial Lodging (STR)	Airbnb/HomeAway entire home rentals (AirDNA)
Occupancy	Up 3.1%	Down 11.3%
Room Rates	Down 15.9%	Up 4.1%
RevPAR	Down 13.7%	Down 7.5%
Revenues	Down 17.2%	Down 22.8%
Demand	Down 1.2%	Down 26.0%
Supply	Down 4.1%	Down 17.0%

NCDOT Board of Transportation Meeting Minutes March 6, 2025 305

Measurement

Room Rates

SOCIAL REPUTATION RECOVERY



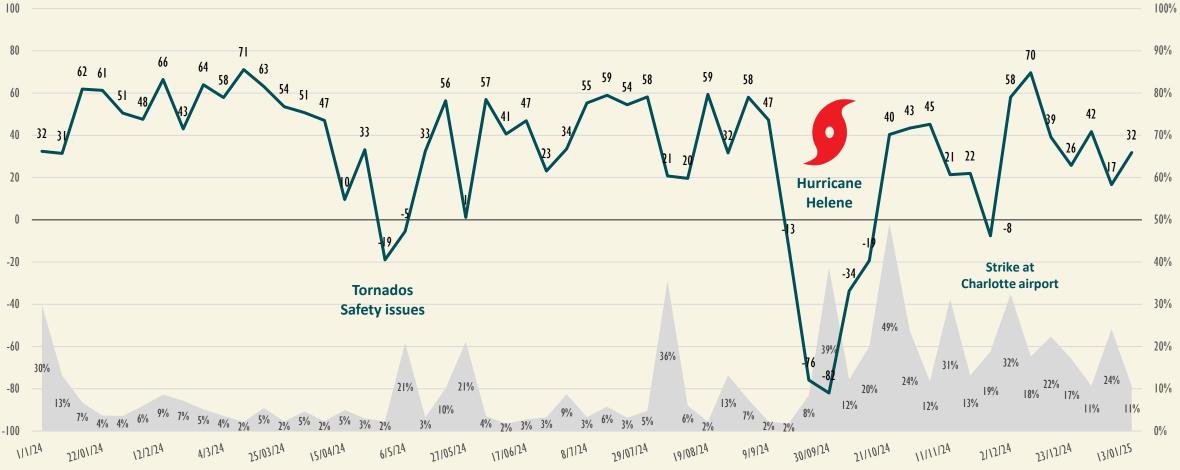
- Sentiment reflects the state of a destination's online reputation
- Particularly helpful when influencing destination choice
- Includes posts and articles sharing facts, opinions and promotional content on place-related stories and external factors
- 500K total conversations tracked for NC over last 12 months



SOCIAL REPUTATION TRENDS FOR NORTH CAROLINA

Polarity of social conversations (100/+100)





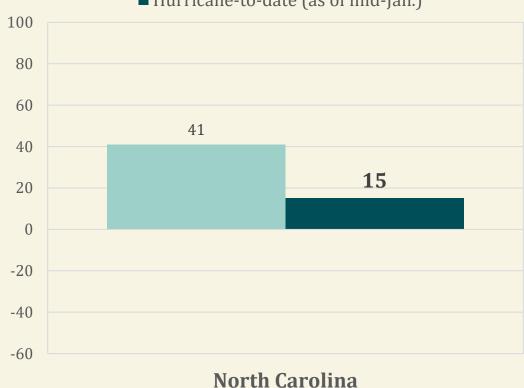
Note: The Travelsat Net Sentiment Score measures the polarity of social conversations about the destination from a scale of -100 to +100 (% of positive -16 NCBOTOS CARGASTINAS SOCIAL MEETING OF MANAGES March 6, 2025



SOCIAL REPUTATION RECOVERY

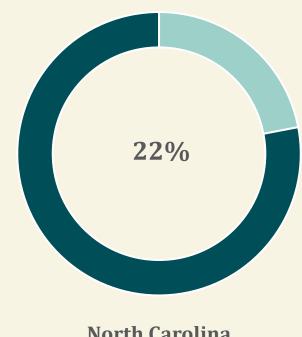
Net Sentiment Score (-100/+100)

- Pre-Hurricane Benchmark (2024)
- Hurricane-to-date (as of mid-Jan.)



Share (%) of Natural Disaster mentions in Total NC-related Social Conversations

Hurricane-to-date



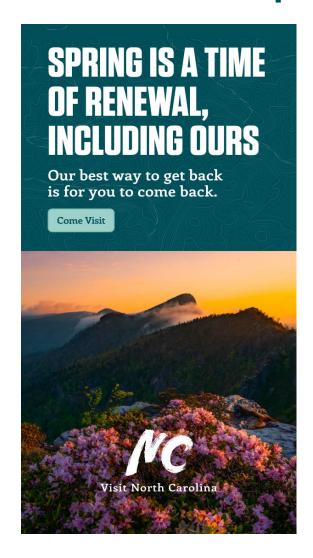
North Carolina

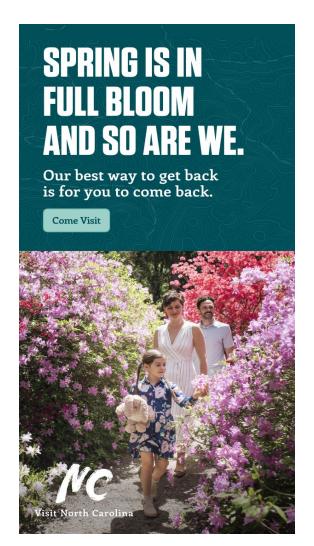
Note: The Travelsat Net Sentiment Score measures the polarity of social conversations about the destination from a scale of -100 to +100 (% of positive -17 NCB6TOGORGRATINGSOGIAL MEETING MASILES March 6, 2025

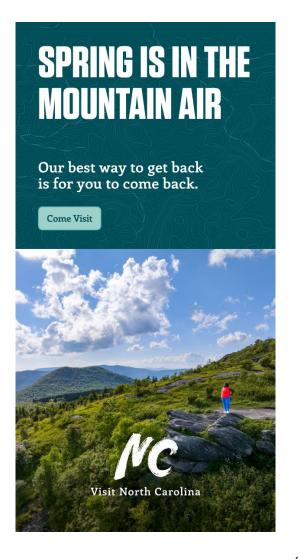


MOUNTAIN RECOVERY SPRING 2025

MOUNTAIN CREATIVE | SPRING FLIGHT









MOUNTAIN CREATIVE | SPRING AUDIO



"Spring Cleaning":30

The birds are chirping. The days are getting longer. And everything's starting to bloom, including us. So, instead of spending your Spring organizing your sock drawer or alphabetizing those spices, how about you plan a trip to the mountains of North Carolina instead?

We guarantee it will be more rewarding because the best way for us to get back is for you to come back. Now that's sure to put a spring in your step. See what I did there? For real, visit North Carolina.



FAIRYTALE :30



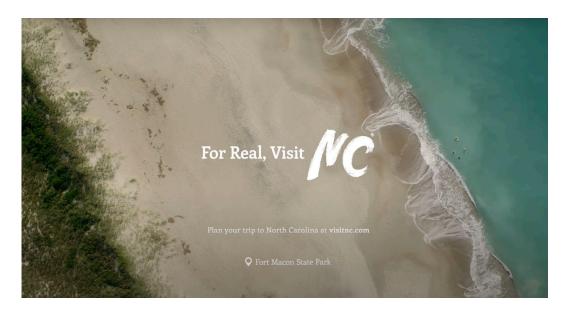


DRY FALLS:15



'FOR REAL' BRAND PLAN UPDATES

- Resume 'For Real' messaging in Spring flight (and beyond) for Piedmont and Coast regions to remain uniquely positioned vs competitors and top of mind for our key audiences
- We will layer in Mountain creative rotations in Summer flight (beginning in April) and beyond, to complement the Mountain Recovery plan and ensure a strong, equitable balance of regional presence across all efforts.
- Our Summer '25 Brand plan flight will be our largest seasonal spend thus far in 2025, across both the Mountain Recovery plan and the Brand plan
- Fall '25 Brand plan flight will have modest support, in comparison, as the end of our 3-year NRSF funds expire after June.





Marlise Taylor, Director of Research, Visit North Carolina Marlise.taylor@visitnc.com NCDOT Board of Transportation Meeting Minutes March 6, 2025




North Carolina Board of Transportation

Mark Coggins, Director of Government Affairs, NC Chamber Dana Magliola, Sr. Director of Infrastructure Competitiveness, NC Chamber Foundation March 5, 2025


NCDOT Board of Transportation Meeting Minutes





Agenda

- Infrastructure & Economic Impacts of Hurricane Helene
- Business Recovery Perspectives
- Questions & Discussion



2024 Annual Estimated Value of Freight (Regional): \$172.79 B

Impacted Estimated Value of Freight (Sept 28 - Nov 6, 25 Counties): \$18.94 B

2022 Annual North Carolina GDP (Statewide): \$730.0 B



Infrastructure Impact of Hurricane Helene

- Estimated \$59.6B in damages including more than 100 fatalities
- More than 5K road-miles, 800+ bridges and other infrastructure damaged with estimated repair cost of \$10.3B
- 163 water and sewer systems and hundreds of miles of pipes across the region with extensive damage. Estimated \$1.2B in damage to public water supply with \$3.7B restoration cost
- 400+ hazardous waste facilities severely damaged with more than 2,400 waste sites reporting contamination including 115 large industrial sites
- More than \$1B damage to power infrastructure including 25 municipal systems, 7 co-ops, and 2 private providers





Economic Losses due to Hurricane Helene

- \$15.9B in estimated economic losses
- More than 500K small businesses in the region
- Estimated \$2B loss for tourism: fall and winter season represent nearly 30% of annual visitor spending
- \$4.23B in agricultural losses. Crop production losses totaling over \$900M.
- \$37M FEMA Disaster Unemployment Assistance Program
- \$52M in unemployment insurance payments



Category	Direct	Indirect/ Induced	Subtotal	Strengthening and Mitigation	Total
Economy	\$9,845	\$5,595	\$15,440	\$435	\$15,875
Housing	\$13,454	-	\$13,454	\$1,926	\$15,380
Utilities & Natural Resources	\$5,267	-	\$5,267	\$1,695	\$6,962
Transportation	\$8,962	\$100	\$9,062	\$1,280	\$10,342
Agriculture	\$3,903	\$782	\$4,685	\$209	\$4,894
Government & Recovery	\$1,512	\$2,685	\$4,197	\$214	\$4,411
Education	\$697	\$165	\$862	\$70	\$932
Health & Human Services	\$723	\$79	\$802	\$19	\$821
Tribal & Federal Lands ⁵					
Helene Total	S44,363	\$9,406	\$53,769	\$5,848	\$59,617

Helene Damage & Needs Estimated by Sector (\$M)

NCDOT Board of Transportation Meeting Minutes



Sales Tax Data

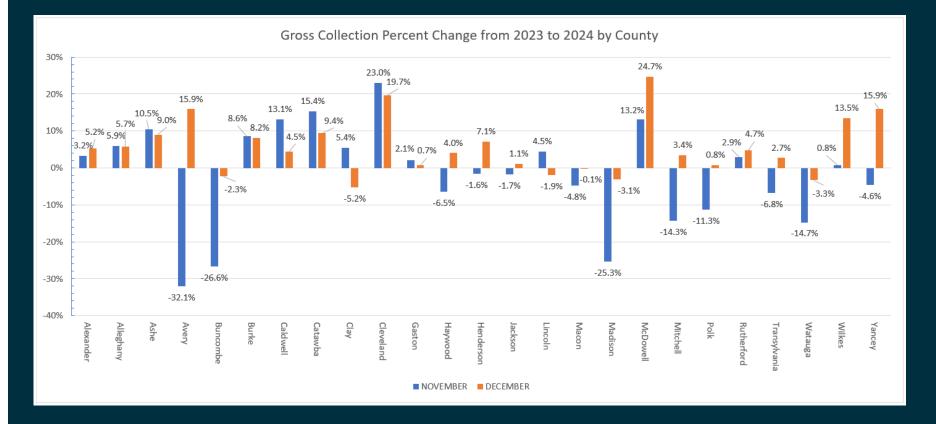
- Looking at November and December Sales Tax Data after we reviewed October last time
- Growth in Sales Tax Collections2 months post storm
- Local tourist hotspots still suffered significant losses into December


Yancey

Alexander 3.2% 5.2% 2.0 Alleghany 5.9% 5.7% -0.1 Ashe 10.5% 9.0% -1.6 Avery -32.1% 15.9% 48.0 Buncombe -26.6% -2.3% 24.3 Burke 8.6% 8.2% -0.4 Caldwell 13.1% 4.5% -8.7 Catawba 15.4% 9.4% -6.0 Clay 5.4% -5.2% -10.6 Cleveland 23.0% 19.7% -3.3 Gaston 2.1% 0.7% -1.4 Haywood -6.5% 4.0% 10.5 Henderson -1.6% 7.1% 8.5 Jackson -1.7% 1.1% 2.8 Lincoln 4.5% -1.9% -6.4 Macon -4.8% -0.1% 4. Madison -25.3% -3.1% 22.2 McDowell 13.2% 24.7% 11. Mitchell -		Gross Collections % Difference 24-23				
Alleghany 5.9% 5.7% -0.1 Ashe 10.5% 9.0% -1.6 Avery -32.1% 15.9% 48.0 Buncombe -26.6% -2.3% 24.3 Burke 8.6% 8.2% -0.4 Caldwell 13.1% 4.5% -8.7 Catawba 15.4% 9.4% -6.0 Clay 5.4% -5.2% -10.6 Cleveland 23.0% 19.7% -3.3 Gaston 2.1% 0.7% -1.4 Haywood -6.5% 4.0% 10.5 Henderson -1.6% 7.1% 8.7 Jackson -1.7% 1.1% 2.8 Lincoln 4.5% -1.9% -6.4 Macon -4.8% -0.1% 4.7 McDowell 13.2% 24.7% 11.5 Mitchell -14.3% 3.4% 17.7 Polk -11.3% 0.8% 12.0 Rutherford <td< td=""><td>County</td><td>NOVEMBER</td><td>DECEMBER</td><td>DEC - NOV</td></td<>	County	NOVEMBER	DECEMBER	DEC - NOV		
Ashe 10.5% 9.0% -1.6 Avery -32.1% 15.9% 48.0 Buncombe -26.6% -2.3% 24.3 Burke 8.6% 8.2% -0.4 Caldwell 13.1% 4.5% -8.7 Catawba 15.4% 9.4% -6.0 Clay 5.4% -5.2% -10.6 Cleveland 23.0% 19.7% -3.3 Gaston 2.1% 0.7% -1.4 Haywood -6.5% 4.0% 10.5 Henderson -1.6% 7.1% 8.7 Jackson -1.7% 1.1% 2.8 Lincoln 4.5% -1.9% -6.4 Macon -4.8% -0.1% 4.7 Madison -25.3% -3.1% 22.2 McDowell 13.2% 24.7% 11.5 Mitchell -14.3% 3.4% 17.7 Polk -11.3% 0.8% 12.0 Rutherford 2.9% 4.7% 1.7 Transylvania -6.8% 2.7% 9.5 Watauga -14.7% -3.3% 11.4	Alexander	3.2%	5.2%	2.0%		
Avery -32.1% 15.9% 48.0 Buncombe -26.6% -2.3% 24.3 Burke 8.6% 8.2% -0.4 Caldwell 13.1% 4.5% -8.7 Catawba 15.4% 9.4% -6.0 Clay 5.4% -5.2% -10.6 Cleveland 23.0% 19.7% -3.3 Gaston 2.1% 0.7% -1.4 Haywood -6.5% 4.0% 10.5 Henderson -1.6% 7.1% 8.5 Jackson -1.7% 1.1% 2.8 Lincoln 4.5% -1.9% -6.4 Macon -4.8% -0.1% 4.7 Madison -25.3% -3.1% 22.2 McDowell 13.2% 24.7% 11.5 Polk -11.3% 0.8% 12.0 Rutherford 2.9% 4.7% 1.7 Transylvania -6.8% 2.7% 9.5 Watauga	Alleghany	5.9%	5.7%	-0.1%		
Buncombe -26.6% -2.3% 24.3 Burke 8.6% 8.2% -0.4 Caldwell 13.1% 4.5% -8.7 Catawba 15.4% 9.4% -6.0 Clay 5.4% -5.2% -10.6 Cleveland 23.0% 19.7% -3.3 Gaston 2.1% 0.7% -1.4 Haywood -6.5% 4.0% 10.9 Henderson -1.6% 7.1% 8.7 Jackson -1.7% 1.1% 2.8 Lincoln 4.5% -1.9% -6.4 Macon -4.8% -0.1% 4.7 Madison -25.3% -3.1% 22.2 McDowell 13.2% 24.7% 11.5 Polk -11.3% 0.8% 12.0 Rutherford 2.9% 4.7% 1.7 Transylvania -6.8% 2.7% 9.2 Watauga -14.7% -3.3% 11.4	Ashe	10.5%	9.0%	-1.6%		
Burke 8.6% 8.2% -0.4 Caldwell 13.1% 4.5% -8.7 Catawba 15.4% 9.4% -6.0 Clay 5.4% -5.2% -10.6 Cleveland 23.0% 19.7% -3.3 Gaston 2.1% 0.7% -1.4 Haywood -6.5% 4.0% 10.5 Henderson -1.6% 7.1% 8.7 Jackson -1.7% 1.1% 2.8 Lincoln 4.5% -1.9% -6.4 Macon -4.8% -0.1% 4.7 Madison -25.3% -3.1% 22.2 McDowell 13.2% 24.7% 11.5 Mitchell -14.3% 3.4% 17.7 Polk -11.3% 0.8% 12.0 Rutherford 2.9% 4.7% 1.7 Transylvania -6.8% 2.7% 9.5 Watauga -14.7% -3.3% 11.4	Avery	-32.1%	15.9%	48.0%		
Caldwell 13.1% 4.5% -8.7 Catawba 15.4% 9.4% -6.0 Clay 5.4% -5.2% -10.6 Cleveland 23.0% 19.7% -3.3 Gaston 2.1% 0.7% -1.4 Haywood -6.5% 4.0% 10.5 Henderson -1.6% 7.1% 8.7 Jackson -1.7% 1.1% 2.8 Lincoln 4.5% -1.9% -6.4 Macon -4.8% -0.1% 4.7 Madison -25.3% -3.1% 22.2 McDowell 13.2% 24.7% 11.5 Mitchell -14.3% 3.4% 17.7 Polk -11.3% 0.8% 12.0 Rutherford 2.9% 4.7% 1.7 Transylvania -6.8% 2.7% 9.5 Watauga -14.7% -3.3% 11.4	Buncombe	-26.6%	-2.3%	24.3%		
Catawba 15.4% 9.4% -6.0 Clay 5.4% -5.2% -10.0 Cleveland 23.0% 19.7% -3.3 Gaston 2.1% 0.7% -1.4 Haywood -6.5% 4.0% 10.9 Henderson -1.6% 7.1% 8.7 Jackson -1.7% 1.1% 2.8 Lincoln 4.5% -1.9% -6.4 Macon -4.8% -0.1% 4.7 McDowell 13.2% 24.7% 11.5 Mitchell -14.3% 3.4% 17.7 Polk -11.3% 0.8% 12.0 Rutherford 2.9% 4.7% 1.7 Transylvania -6.8% 2.7% 9.5 Watauga -14.7% -3.3% 11.4	Burke	8.6%	8.2%	-0.4%		
Clay 5.4% -5.2% -10.6 Cleveland 23.0% 19.7% -3.3 Gaston 2.1% 0.7% -1.4 Haywood -6.5% 4.0% 10.5 Henderson -1.6% 7.1% 8.7 Jackson -1.7% 1.1% 2.8 Lincoln 4.5% -1.9% -6.4 Macon -4.8% -0.1% 4.7 Madison -25.3% -3.1% 22.2 McDowell 13.2% 24.7% 11.5 Mitchell -14.3% 3.4% 17.7 Polk -11.3% 0.8% 12.0 Rutherford 2.9% 4.7% 1.7 Transylvania -6.8% 2.7% 9.5 Watauga -14.7% -3.3% 11.4	Caldwell	13.1%	4.5%	-8.7%		
Cleveland 23.0% 19.7% -3.3 Gaston 2.1% 0.7% -1.4 Haywood -6.5% 4.0% 10.9 Henderson -1.6% 7.1% 8.7 Jackson -1.7% 1.1% 2.8 Lincoln 4.5% -1.9% -6.4 Macon -4.8% -0.1% 4.7 Madison -25.3% -3.1% 22.2 McDowell 13.2% 24.7% 11.5 Mitchell -14.3% 3.4% 17.7 Polk -11.3% 0.8% 12.0 Rutherford 2.9% 4.7% 1.7 Transylvania -6.8% 2.7% 9.5 Watauga -14.7% -3.3% 11.4	Catawba	15.4%	9.4%	-6.0%		
Gaston 2.1% 0.7% -1.4 Haywood -6.5% 4.0% 10.5 Henderson -1.6% 7.1% 8.7 Jackson -1.7% 1.1% 2.8 Lincoln 4.5% -1.9% -6.4 Macon -4.8% -0.1% 4.7 Madison -25.3% -3.1% 22.2 McDowell 13.2% 24.7% 11.5 Mitchell -14.3% 3.4% 17.7 Polk -11.3% 0.8% 12.0 Rutherford 2.9% 4.7% 1.7 Transylvania -6.8% 2.7% 9.5 Watauga -14.7% -3.3% 11.4	Clay	5.4%	-5.2%	-10.6%		
Haywood -6.5% 4.0% 10.5 Henderson -1.6% 7.1% 8.7 Jackson -1.7% 1.1% 2.8 Lincoln 4.5% -1.9% -6.4 Macon -4.8% -0.1% 4.7 Madison -25.3% -3.1% 22.2 McDowell 13.2% 24.7% 11.5 Mitchell -14.3% 3.4% 17.7 Polk -11.3% 0.8% 12.0 Rutherford 2.9% 4.7% 1.7 Transylvania -6.8% 2.7% 9.5 Watauga -14.7% -3.3% 11.4	Cleveland	23.0%	19.7%	-3.3%		
Henderson -1.6% 7.1% 8.7 Jackson -1.7% 1.1% 2.8 Lincoln 4.5% -1.9% -6.4 Macon -4.8% -0.1% 4.7 Madison -25.3% -3.1% 22.2 McDowell 13.2% 24.7% 11.5 Mitchell -14.3% 3.4% 17.7 Polk -11.3% 0.8% 12.0 Rutherford 2.9% 4.7% 1.7 Transylvania -6.8% 2.7% 9.5 Watauga -14.7% -3.3% 11.4	Gaston	2.1%	0.7%	-1.4%		
Jackson -1.7% 1.1% 2.8 Lincoln 4.5% -1.9% -6.4 Macon -4.8% -0.1% 4.7 Madison -25.3% -3.1% 22.2 McDowell 13.2% 24.7% 11.5 Mitchell -14.3% 3.4% 17.7 Polk -11.3% 0.8% 12.0 Rutherford 2.9% 4.7% 1.7 Transylvania -6.8% 2.7% 9.5 Watauga -14.7% -3.3% 11.4	Haywood	-6.5%	4.0%	10.5%		
Lincoln 4.5% -1.9% -6.4 Macon -4.8% -0.1% 4.7 Madison -25.3% -3.1% 22.2 McDowell 13.2% 24.7% 11.5 Mitchell -14.3% 3.4% 17.7 Polk -11.3% 0.8% 12.0 Rutherford 2.9% 4.7% 1.7 Transylvania -6.8% 2.7% 9.5 Watauga -14.7% -3.3% 11.4	Henderson	-1.6%	7.1%	8.7%		
Macon -4.8% -0.1% 4.7 Madison -25.3% -3.1% 22.2 McDowell 13.2% 24.7% 11.5 Mitchell -14.3% 3.4% 17.7 Polk -11.3% 0.8% 12.0 Rutherford 2.9% 4.7% 1.7 Transylvania -6.8% 2.7% 9.5 Watauga -14.7% -3.3% 11.4	Jackson	-1.7%	1.1%	2.8%		
Madison -25.3% -3.1% 22.2 McDowell 13.2% 24.7% 11.4 Mitchell -14.3% 3.4% 17.7 Polk -11.3% 0.8% 12.0 Rutherford 2.9% 4.7% 1.7 Transylvania -6.8% 2.7% 9.5 Watauga -14.7% -3.3% 11.4	Lincoln	4.5%	-1.9%	-6.4%		
McDowell 13.2% 24.7% 11.5 Mitchell -14.3% 3.4% 17.7 Polk -11.3% 0.8% 12.0 Rutherford 2.9% 4.7% 1.7 Transylvania -6.8% 2.7% 9.5 Watauga -14.7% -3.3% 11.4	Macon	-4.8%	-0.1%	4.7%		
Mitchell -14.3% 3.4% 17.7 Polk -11.3% 0.8% 12.0 Rutherford 2.9% 4.7% 1.7 Transylvania -6.8% 2.7% 9.5 Watauga -14.7% -3.3% 11.4	Madison	-25.3%	-3.1%	22.2%		
Polk -11.3% 0.8% 12.0 Rutherford 2.9% 4.7% 1.7 Transylvania -6.8% 2.7% 9.5 Watauga -14.7% -3.3% 11.4	McDowell	13.2%	24.7%	11.5%		
Rutherford 2.9% 4.7% 1.7 Transylvania -6.8% 2.7% 9.5 Watauga -14.7% -3.3% 11.4	Mitchell	-14.3%	3.4%	17.7%		
Transylvania -6.8% 2.7% 9.5 Watauga -14.7% -3.3% 11.4	Polk	-11.3%	0.8%	12.0%		
Watauga -14.7% -3.3% 11.4	Rutherford	2.9%	4.7%	1.7%		
	Transylvania	-6.8%	2.7%	9.5%		
	Watauga			11.4%		
NCDOT Roard of Transportation Meeting Minu	NCDOT Board o	f Transpor	ation Meet	ing Minute		

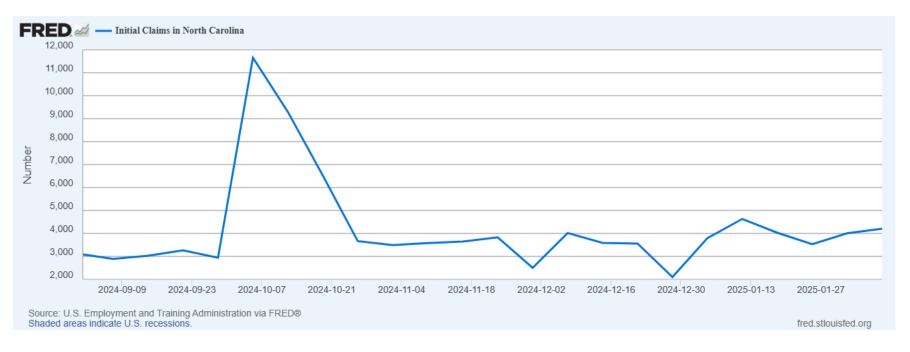
15.9%

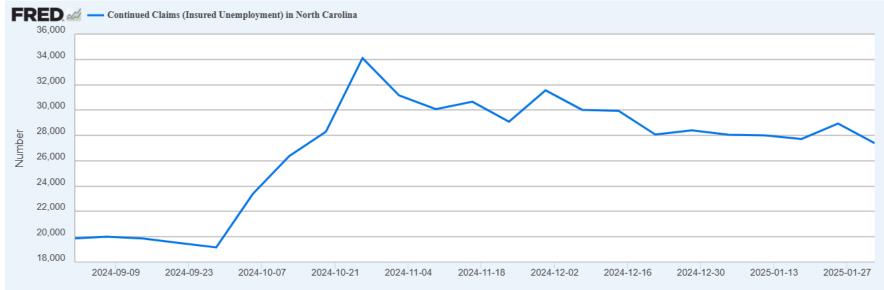
20.4%





Unemployment Claims Still Elevated






Source: U.S. Employment and Training Administration via FRED®

Shaded areas indicate U.S. recessions.

What about Employment?

- Buncombe, Yancey, Mitchell, Avery, Henderson, McDowell, Rutherford, Madison, Polk, Burke, Haywood, Cleveland, Watauga, Transylvania and Ashe. *Ranked from highest to lowest percent of households on FEMA Assistance
- These 15 counties accounted for about 8.8 percent of state employment in December 2023.
- Here's how the data fell out:

	15 Most Affected	<u>85 Others</u>	<u>State</u>
Change in Employment	- 6,725	+ 14,162	+ 7,430
Change in Unemployment	+ 8,394	+ 1,459	+ 9,951
Change in Labor Force	+ 1,669	+ 15,621	+ 17,281



Business Impact Perspectives NCDOT Board of Transportation Meeting Injuries





"We're having to find ways to operate regular business and recovery on parallel paths."

"Economic well-being and the condition of our infrastructure are DIRECTLY connected!"



What have been the most pressing challenges for you and your Chamber membership/community during recovery?

- **Financial Struggles:** Businesses need funding due to income loss from infrastructure damage. Loan forgiveness, rental assistance, and partial income reimbursements are essential.
- Lack of Customers: Businesses are not asking for handouts; they need visitors to return and spend money.
- Infrastructure Damage: Roads, bridges, and public access points (trails, rivers) remain compromised, affecting both local mobility and tourism.
- Slow Government Funding & Coordination: Federal and state funds are not flowing quickly enough, and recovery efforts are inconsistent across counties.
- **Disaster's Lasting Impact:** Some areas were completely altered, with land turning into riverbeds, and no clear plan for long-term recovery.



"The joint effort to get water restored, rebuild roads and clear debris have been a remarkable feat of very hard work. But we still have a long way to go."

"We need visits and the press that comes with those visits! We would love to have Chairman Fox and the NCDOT board in region to provide updates on critical repairs."



What solutions (or help) have you found successful or would like to highlight as a best practice or that have made a significant impact?

- Collaboration in Infrastructure Restoration: Efforts to restore water, rebuild roads, and clear debris have been effective but remain incomplete.
- Emergency Resource Hub: Pre-positioned supplies in regional warehouses can serve both quick response and long-term emergency supply centers.
- Leveraging Airports & Veterans: Private flights have transported supplies, and trained veterans & ROTC students have been invaluable in disaster response.
- **Volunteer & Resource Database:** A database for skilled volunteers (electricians, heavy equipment operators, etc.) is aiding recovery efforts.
- Faith-Based Organizations' Role: These groups were first responders in providing immediate aid, though long-term support is still needed.





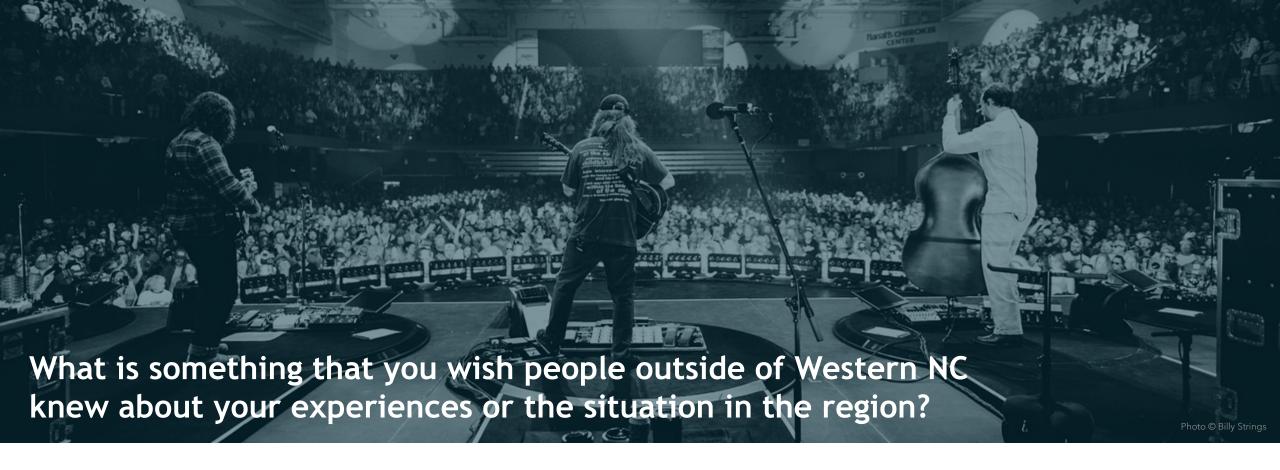
"We've redoubled our request that those working with businesses on permitting and inspections to operate in a culture of 'yes.'"

"Have a back up to your back up."



How does this experience reframe your perspective, planning, and priorities for business resiliency?

- Proactive Disaster Planning: There's a need for regional disaster strategies modeled after hurricane-prone areas.
- Strengthening Small Business Preparedness: Developing emergency preparedness checklists to help businesses navigate disasters.
- Streamlined Emergency Grants: Rapid financial aid (distributed in 3 days) was effective, and future efforts aim for 12-24 hour turnaround.
- Permitting & Reconstruction Flexibility: Advocating for a more business-friendly approach to rebuilding in flood-prone areas.
- Long-Term Infrastructure Investment: Funding for road and bridge repairs must be prioritized, as roads are the only transit option for many areas.



"Let them know we are working hard, but we are not okay."


"Come visit! There are plenty of places that are ready. Bring pockets full of money and understand that some things aren't exactly the same."



What is something that you wish people outside of Western NC knew about your experiences or the situation in the region?

- The Region Needs Visitors: Many businesses are ready to welcome tourists, even if some areas are still recovering.
- Education on Disaster's Impact: An awareness campaign could help outsiders understand the scale of destruction and ongoing efforts.
- Support Beyond Immediate Aid: Financial and structural assistance is still needed; long-term solutions must be developed.
- Recovery Is Ongoing & Complex: The storm's impact was severe and long-lasting, with infrastructure, businesses, and livelihoods still in flux.

Questions & Discussion







mcoggins@ncchamber.com

701 Corporate Center Drive, Suite 275 Raleigh, NC 27607

919-836-1402 ncchamber.com/ dmagliola@ncchamber.com

@danamagliola

701 Corporate Center Drive, Suite 275 Raleigh, NC 27607

919-836-1400 ncchamber.com/foundation

Sales Tax Data

Looking at November and December Sales Tax Data after we reviewed October last time.

Growth in Sales Tax Collections 2 months post storm

Local tourist hotspots still suffered significant losses into December.





NCDOT Resiliency Program: Overview

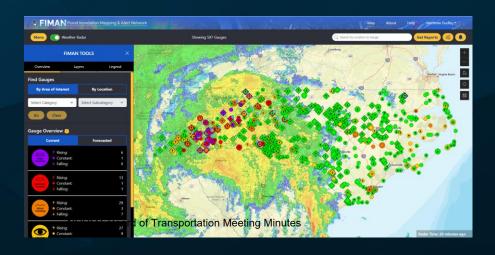
Nastasha Earle-Young, Performance and Operations Manager Kurt Golembesky, PE, Hydraulics Unit-Engineer III

North Carolina Department of Transportation-Highways Committee Meeting March 5, 2025

Connecting people, products and places safely and efficiently with customer focus, accountability and environmental sensitivity to enhance the economy and vitality of North Carolina

What we will discuss today:

- NCDOT Resiliency Program
- Resiliency Planning
- Integrating Resiliency into Projects
- Flood Warning Tools







ncdot.gov

NCDOT Resiliency Program

Background

Extreme Events

Hurricanes, prolonged flooding, increased maintenance/asset repairs

- 1999 Floyd
- 2016 Matthew
- 2018 Florence
- 2019 Dorian
- 2021 Fred
- 2024 Debby
- 2024 Helene
- Other isolated, intense storms

Federal Response

FAST Act

2015-

Present

- FHWA Emergency Relief Funds
- Vulnerability and Adaptation
- Resiliency considerations in long range plans
- Toolkits, training, peer exchanges (e.g., RAMCAPs Colorado procedure document)
- FHWA Order 5520
- Infrastructure and Investment Jobs Act (IIJA)
- PROTECT Guidance

State Response

- EO80
- EO 216
- NC Climate Change Interagency Council
- NCORR
- ZEV Plan
- NC Climate Risk and Resiliency Plan
- NC Moves 2050
- Session Law 251 -2019
 Disaster Relief
- Current Operations
 Appropriations Act 2021
- Ongoing Research, Studies

Last Decade

2018-Present

Strategy Vision, Goals, Objectives

POLICY ❖ Exec Leadership Coordinated, Cross-Directed **Agency Driven Reviewed Periodically PROGRAM Multidisciplinary** Monitor, Report **Management** Accomplishments Liaison Team with **Partners** PRACTICE Capability & Best * Research. Pilot **Practice Models** Tools & Data. **Studies**

Outcomes: Resiliency incorporated within each phase of transportation − *Planning* → *Maintenance*



Objectives

4 R's

- Redundancy
- Robustness
- Resourcefulness
- Rapidity

AREA

- Absorptive Capacity
- Restorative Capacity
- Adaptive Capacity
- Equitable Access

What defines resilience?

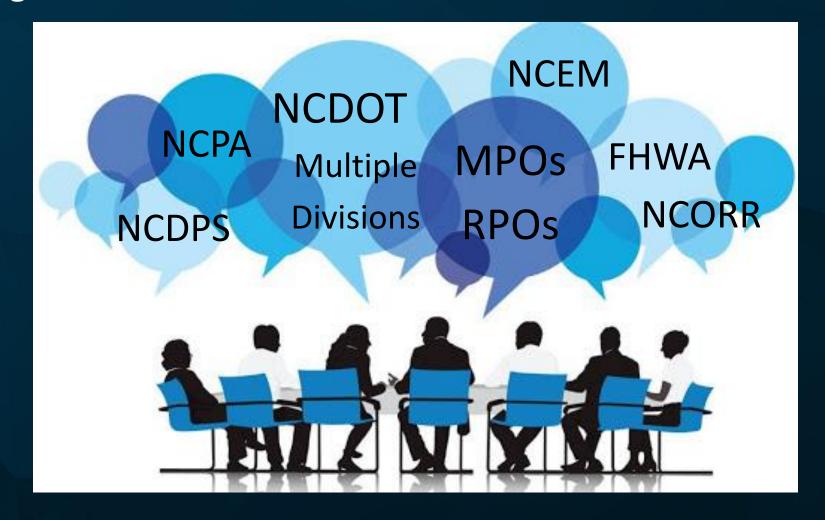
Resilience is the ability to anticipate, prepare for, and adapt to changing conditions and withstand, respond to, and recover rapidly from disruptions.

(FHWA -2019)





Working Together



ncdot.gov

NC Resilience Exchange

About

Understand Your Vulnerabilities ▼


Identify Actions ▼

Find Funding ▼

Find Resources ▼

Find Experts

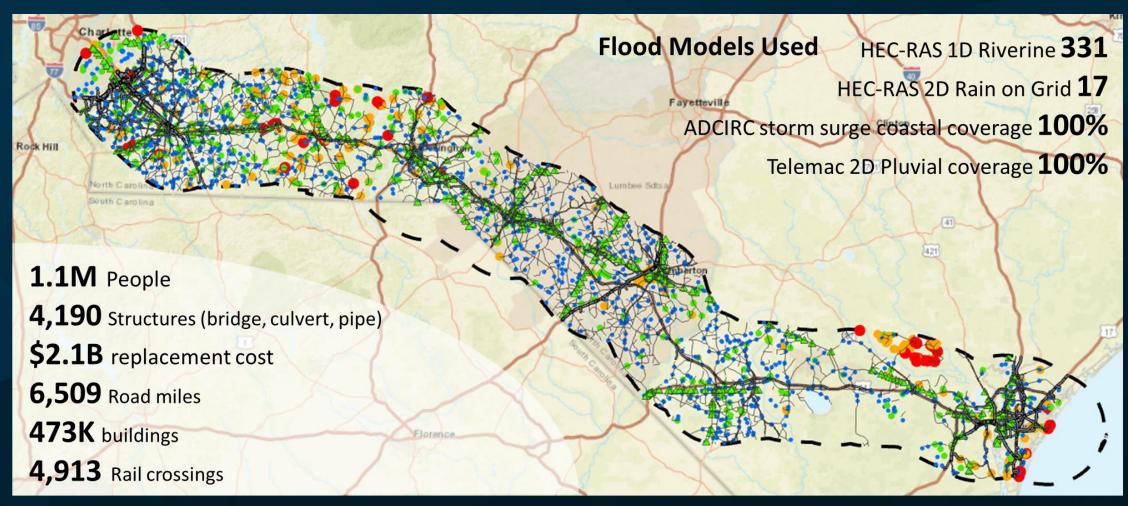




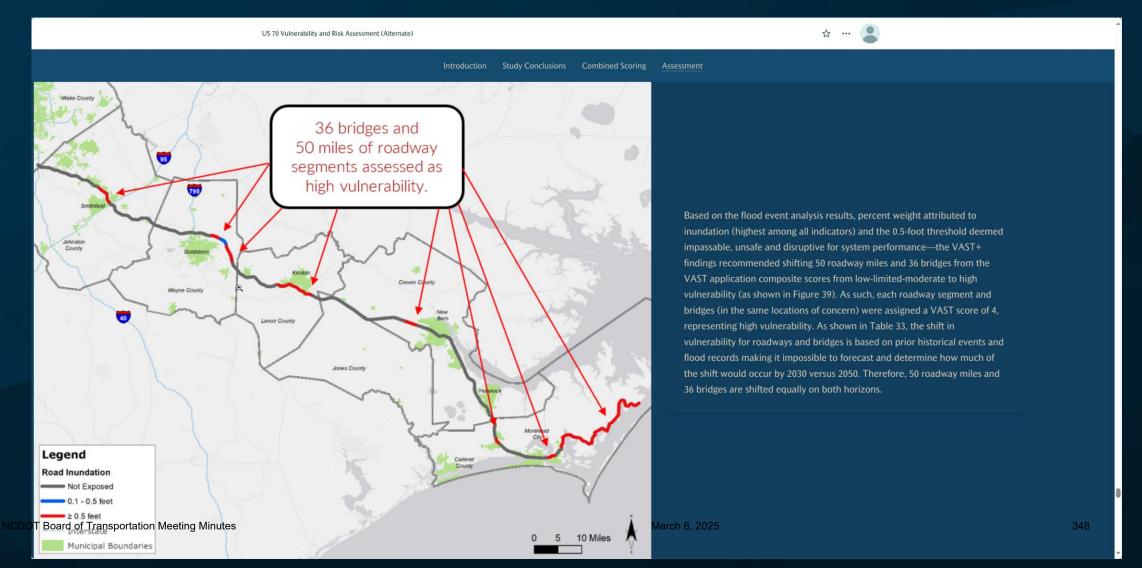
ncdot.gov

Resiliency Planning

US-74 Corridor Vulnerability Assessment

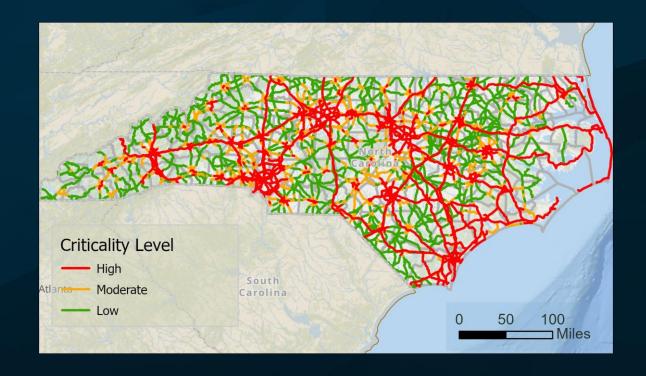


US-70 Vulnerability and Risk Assessment



NCDOT Resilience Improvement Plan (RIP)

- Methodology adapted from US-70 Study/FHWA
- Includes primary roadways:
 - (Interstates, Evacuation routes and NC and US routes)
- Three Composite Indices:
 - Usage and Operations (truck traffic, redundancy)
 - Socioeconomic (tourism, jobs, TDI, proximity to military and transportation hubs)
 - **Health and Safety** (proximity to hospitals, shelters, utilities)
- Addition of Interstates (current and future) plus Evacuation routes as HIGH criticality



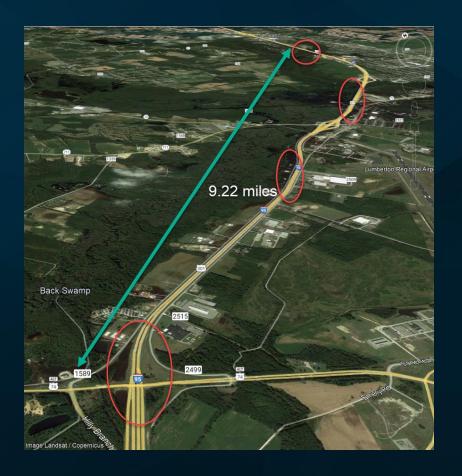
NCDOT Board of Transportation Meeting Minutes March 6, 2025 349

ncdot.gov

Integrating Resiliency into Projects

I-95 - North Carolina MM 13-22 (Lumberton Area)

- East Coast Connector
- Built in 1950s
- 4-6 Lane Facility being improved to 8 Lanes
- Closed for a week due to flooding during Hurricane Matthew and Florence
- 25-year level of service for Lumber River Crossing
- Design-Build
- \$426M Construction Cost
- \$ 22.5M BUILD Grant Awarded



ICDOT Board of Transportation Meeting Minutes March 6, 2025 351

Living Shoreline NC 24

- Project includes: Shoreline, granite sills, oyster structures, salt marsh.
- Required coordination with multiple state and federal agencies.
- •\$1.6M National Coastal Resilience Grant








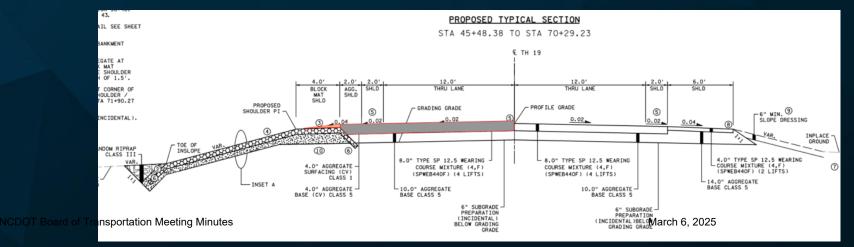
NCDOT Board of Transportation Meeting Minutes March 6, 2025 352 1

US 74 - Overtopping Protection

- Evacuation Route
- Vulnerable to Overtopping and Washout
- 1500-ft of shoulder section hardening
- \$1.8 PROTECT Grant Award







ncdot.gov

Yancey 40

- NC 197 Murchinson
- Abutment Washed out in 2021 during TS Fred
- Geo-embankment and wingwall abutment retrofit
- Survived Helene
- Received FHWA ER Funds







ncdot.gov

Flood Warning Tools

Flood Warning Tools

BridgeWatch

| Company | Comp

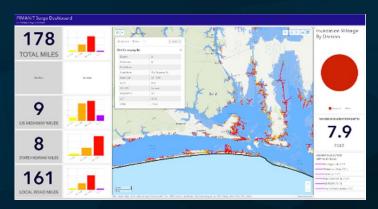
Forecasted and Real-Time Bridge Flood Vulnerability and Impacts

FIMAN



Forecasted and Real-Time Road Flooding

T-SAPP




Predictive Surge

- Predictive and real-time flooding, surge and wave information on roads and bridges provide situational awareness to stage resources, time and prioritize inspections and improve response and recovery.
- Provides historical event information for design and comparison purposes

Stream Gauges power our system

- Stream gauges form the backbone of these automated flood warning systems.
- The Hydraulics Unit works closely with NC Emergency Management to install and manage a network of water elevation gauges throughout North Carolina.



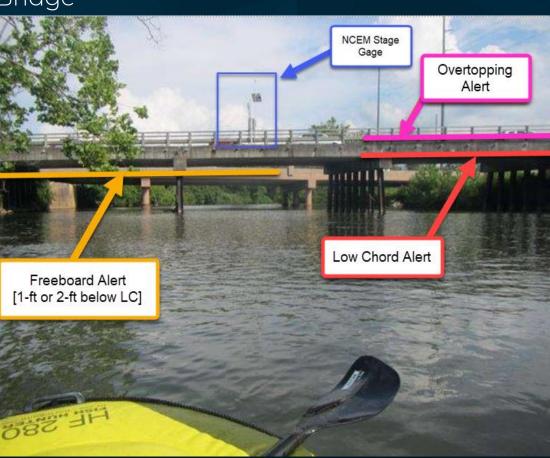




BridgeWatch: High Water Alerts

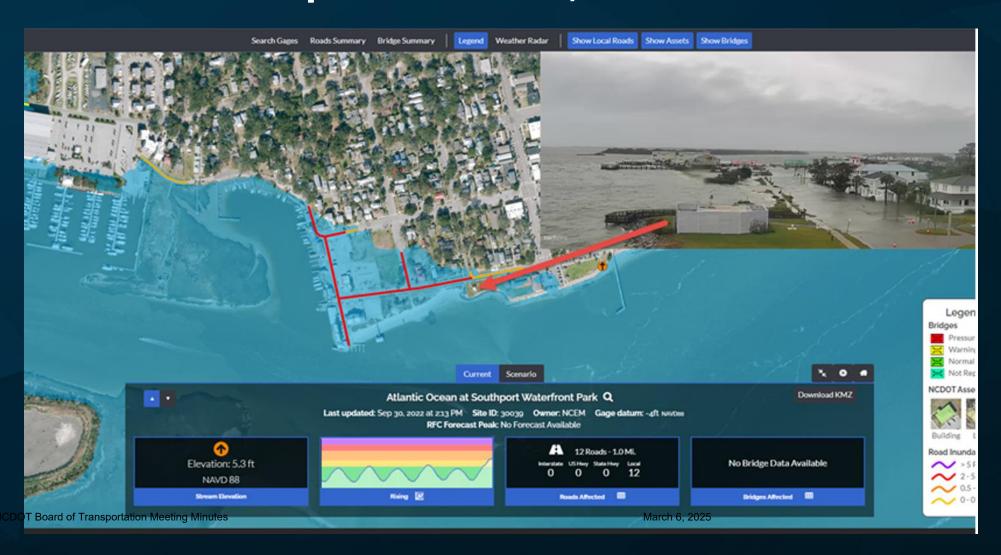
Culvert



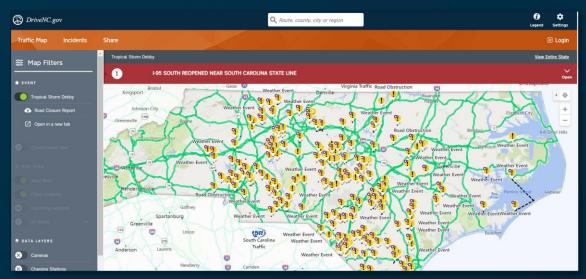


ICDOT Board of Transportation Meeting Minutes March 6, 2025 358

T-SAPP Storm Surge Impacts: Hurricane Ian – September 30th, 2022



Flood Warning System Integrating into Traffic Operations Response

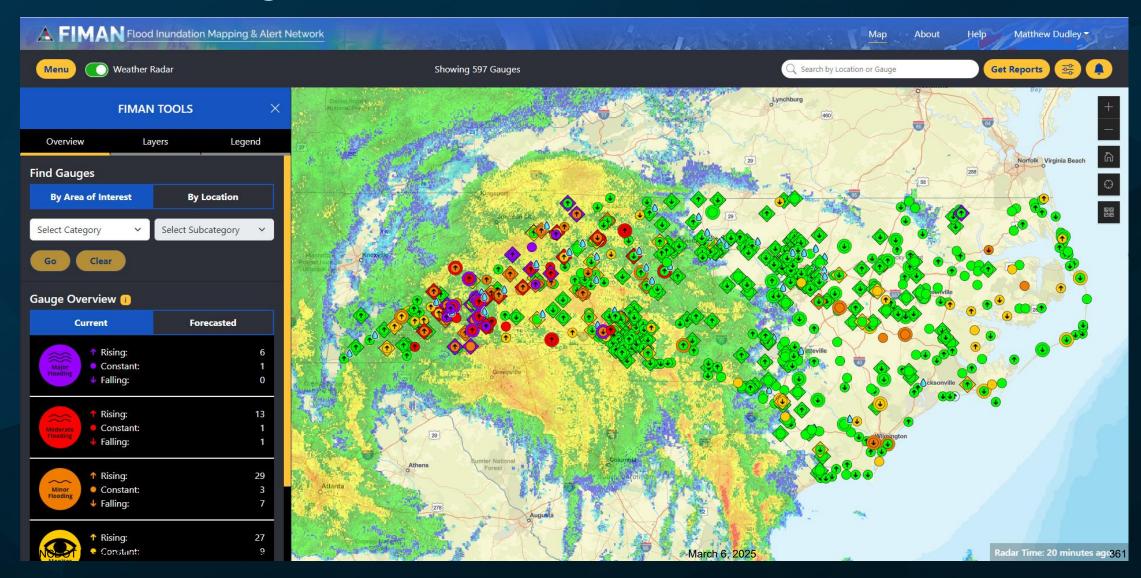




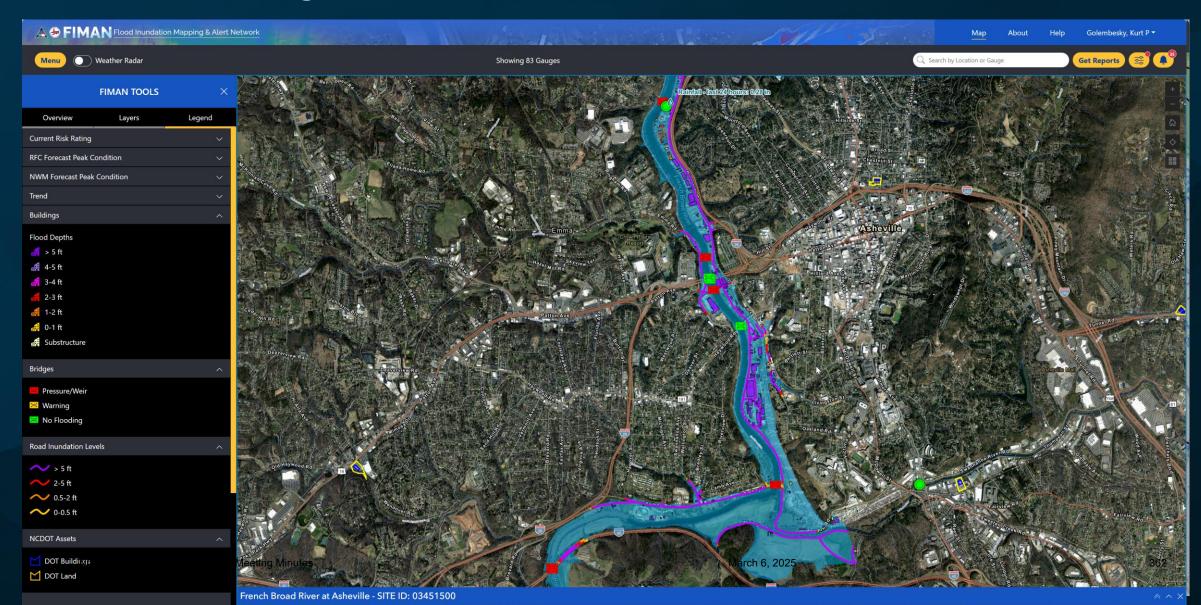




The Tools during Hurricane Helene-FIMAN

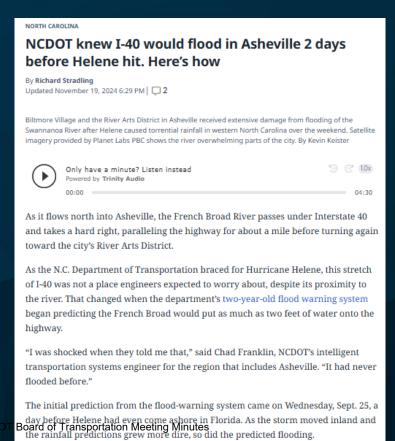


The Tools during Hurricane Helene-RIT and FIMAN



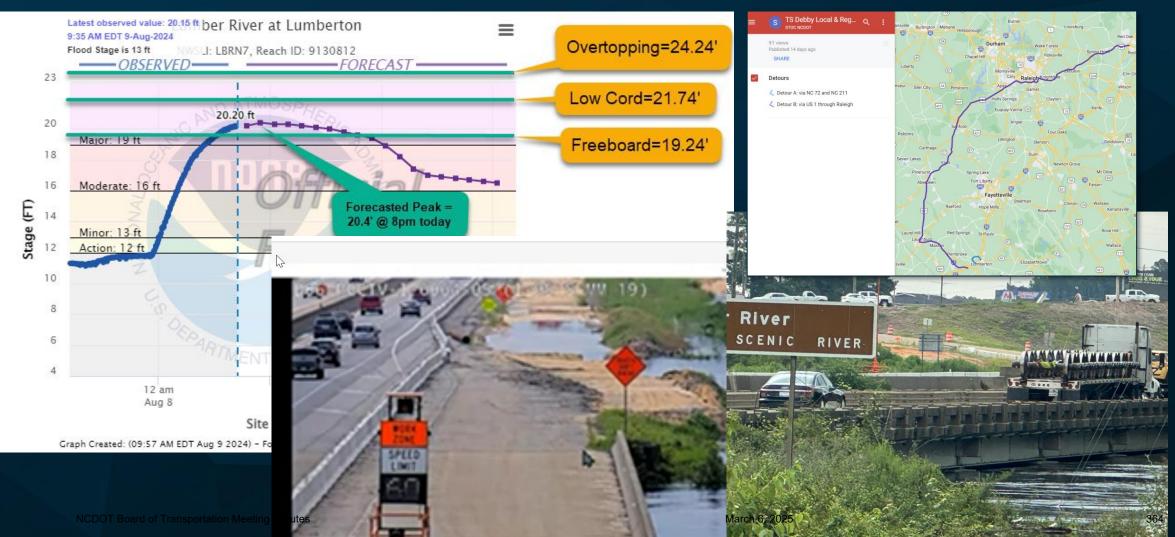
Hurricane Helene I-40 at French Broad River: Proactive Response

- IMAP Crew was dispatched to I-40 to monitor potential flooding at the French Broad River crossing.
- IMAP and SHP observed water rising along road and initiated a control closure and rerouting prior to water impacting the travel lanes.





TSO and Hydraulics Unit Working Together Hurricane Debby- 1-95 @ the Lumber River



Contact Us

Kurt Golembesky, PE, CFM kpgolembesky@ncdot.gov 919-707-6733

Nastasha Earle-Young nbearle-young@ncdot.gov 919-707-2833



















Thank you!



IMD AI Projects Overview

Multi Modal Committee Presentation Brennon Fuqua, PE Director – Integrated Mobility Division

03/05/25

Connecting people, products and places safely and efficiently with customer focus, accountability and environmental sensitivity to enhance the economy and vitality of North Carolina

Better Support 98 Local Transit Systems

Provide local transit systems accurate and consistent guidance and support on grants policies and the reimbursement submission process



Business problem

- ✓ High volume of questions from local transit agencies
- ✓ Customization of answers
- ✓ High volume of unique customers (with turnover)

Measures of success

- ✓ Reduce cycle time / efficiency
- ✓ Gain insights to drive continuous improvement
- ✓ Streamline the response to user queries
- ✓ Improve user experience

Al Solution

✓ Virtual Agent

Local Transit System Claim submission, validation, and approval



Business problem

- ✓ High volume of expense intake submissions
- ✓ Large manual effort to review the submission documentation

Measures of success

- ✓ Reduce cycle time
- ✓ Improve the data quality
- ✓ Gain efficiency in the intake process

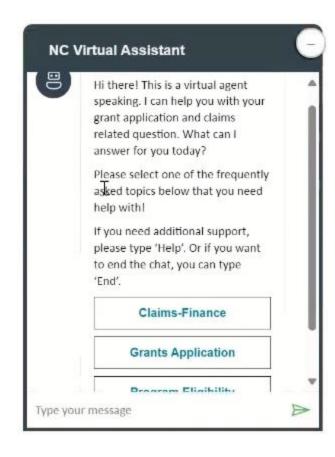
Al Solution

✓ Intelligent Document Processing

NCDOT Board of Transportation Meeting Minutes

March 6, 2025

368



What is a Virtual Agent?

Virtual agent (VA) is a software that operates like a person that interacts with business users to provide automated customer support, answer inquiries, and streamline service processes.

What are the benefits of a virtual agent?



Improved Subrecipient
experience
Provides interactive menu of
commonly asked questions, guided
context and conversation flow



Reduced Wait times Eliminates wait times to email queries from Finance/Admin teams



Provides Reliable
Information
Incorporates the latest training
guides and resources to provide
accurate information



Collects Feedback
Automatically sends in queries and
feedback from the subrecipients to
the business team

What are the features of this virtual agent?

Claims/Finance quide

Grants Application guide

Program eligibility quide

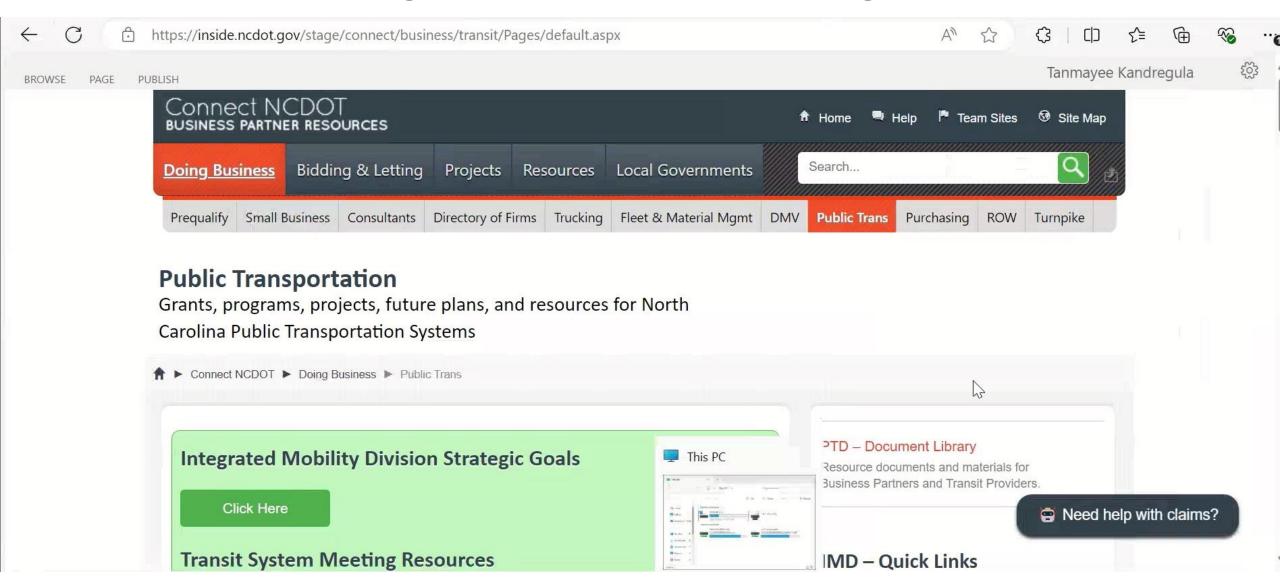
G-codes quide

Where can I access the virtual agent?

The Virtual agent is available on the IMD Transit and Grants page on NC Connect, below are some example URLs

- https://connect.ncdot.gov/municipalities/PlanningGrants/IMD-Multimodal-Planning-Program/Pages/default.aspx
- https://connect.ncdot.gov/municipalities/PlanningGrants/IMD-Multimodal-Planning-Program/Lists/Key%20Dates/AllItems.aspx
- https://connect.ncdot.gov/business/Transit/Pages/Unified-Grant-Application.aspx
- https://connect.ncdot.gov/business/Transit/Pages/default.aspx

Introducing Claims-Focused Virtual Agent, I. M. Dee



What is Intelligent Document Processing?

Intelligent Document Processing (IDP) is a type of technology that uses artificial intelligence to help the IMD team automatically sort through information submitted by the subrecipients with their claims. It works online and can quickly handle lots of data, making it easier for the Regional Grants Specialists (RGS) to keep up with the fast pace of claims they receive.

What are the benefits of Intelligent Document Processing?



Improved Subrecipient's
experience
Enables quicker turn around when
processing claims



Provides Reliable Information Assists employees make faster decision-making related to the claims



Drive Standardization
Enables standardization of business
processes, creating improved
efficiencies



Improved Employee
Experience
IDP does the initial validation,
which allows the IMD Claims team
to focus on the detailed validation

How Intelligent Document Processing helps?

Read and validate mandatory claim documents Review and validate supporting claim documents

Verify checks and paid

Validate G-codes and claim amounts

IMD Claims team review summary results

How can I use Intelligent Document Processing?

The solution will conduct initial validations and generate summaries for each claim, enabling the IMD Claims team to focus exclusively on detailed validations. This process will facilitate the return of documents that fail to meet the acceptance criteria and expedite the processing of claims that do meet these criteria. Providing the documents which are more standard according to the Claims Submission Guide will streamline the claims processing time resulting in faster processing of Claims.

Below are some highlights from the Claims Guide

- 1. All Mandatory Documents are attached
- 2. Supporting documents like invoices, cheques, receipts etc needs to be readable
- 3. Clear mention of G-Codes in the format mentioned according to guideline document
- 4. Signatures are found in right places
- 5. CleaNPARTระสาราจาร์เกี่ยวสหาราชาระสาราชาระสาราชาระสาราชาระสาราชาระสาราชาระสาราชาระสาราชาระสาราชาระสาราชาระสาราชาระสาราชาระสาราชาระสาราชาระสาราชาระสาราชาระสาราชาระสาราชาระสาราชาระสาราชาระสาราชาระสาราชาระสาราชาระสาราชาระสาราชาระสาราชาระสาราชาระสาราชาระสาราชาระสาราชาระสาราชาระสาราชาระสาราชาระสาราชาระสาราชาระสาราชาระสาราชาระสาราชาระสาราชาระสาราชาระสาราชาระสาราชาระสาราชาระสาราชาระสาราชาระสาราชาระสาราชาระสาราชาระสาราชาระสาราชาระสาราชาระสาราชาระสาราชาระสาราชาระสาราชาระสาราชาระสาราชาระสาราชาระสาราชาระสาราชาระสาราชาระสาราชาระสาราชาระสาราชาระสาราชาระสาราชาระสาราชาระสาราชาระสาราชาระสาราชาระสาราชาระสาราชาระสาราชาระสาราชาระสาราชาระสาราชาระสาราชาระสาราชาระสาราชาระสาราชาระสาราชาระสาราชาระสาราชาระสาราชาระสาราชาระสาราชาระสาราชาระสาราชาระสาราชาระสาราชาระสาราชาระสาราชาระสาราชาระสาราชาระสาราชาระสาราชาระสาราชาระสาราชาระสาราชาระสาราชาระสาราชาระสาราชาระสาราชาระสาราชาระสาราชาระสาราชาระสาราชาระสาราชาระสาราชาระสาราชาระสาราชาระสาราชาระสาราชาระสาราชาระสาราชาระสาราชาระสาราชาระสาราชาระสาราชาระสาราชาระสาราชาระสาราชาระสาราชาระสาราชาระสาราชาระสาราชาระสาราชาระสาราชาระสาราชาระสาราชาระสาราชาระสาราชาระสาราชาระสาราชาระสาราชาระสาราชาระสาราชาระสาราชาระสาราชาระสาราชาระสาราชาระสาราชาระสาราชาระสาราชาระสาราชาระสาร
- 6. With proper naming convention mentioned according to the guideline document


March 6, 2025

IDP Standard Template Guide

Claim Checklist Documents

It is imperative to utilize standard templates for each of these documents where available

- Claim Cover Letter
 - Address verification Cover letter to include NCDOT address in a standard form successful verification.
 - Project #, WBS element and claim amount needs to be listed in a standard form
 - o Is it possible to get examples for all cover letter template 130 subrecipients
 - o IDP expectation:



- Claim Cover Sheet
 - Standard template for this document available
 - Produce high quality scanned documents during submission
 - Address verification Cover sheet to include NCDOT address in a standard form successful verification
- DBE/WBE/MBE Form
 - o Standard template for this document available
 - Produce high quality scanned documents during submission
 - o Title verification Recommended to use digital text instead of handwriting
 - Signature verification Signatures should be present in the required location (D signature if possible)



- Consolidated Claim Form
 - Standard template for this document available
- Progress Reporting Form
 - Standard template for this document available
 - Date format: MM/DD/YYYY MM/DD/YYYY

Period Covered: 04/01/2021 - 06/30/2021

- 4 forms available (to be confirmed)
- 2 form examples available for EY to train currently

· Verification of payment:


- a. Paid stamp to be stamped in a standard location in an empty space
 - i. At any blank space
 - ii. Ideally straight and not overlapping other text
 - Date format needs to be standard mm/dd/yy date format can be defined to any format the business required
 - iv. Use enough ink to stamp for better clarity (Example of unclear paid stamp)




- v. Standard stamp design if possible
- vi. Signature validation potential dedicated field to indicate signature
- iii. Can all invoices just use mandatory PAID stamp instead of/along with check or G/L statement?
- b. Example of best practice:



- Salaries and wages (Currently out of scope)
 - Rules to evaluate salaries and wages are well defined in the grant agreement. This
 includes job title, gcodes and percentages
 - b. Payroll statement needs further definition:
 - a. Clear indication of job title which matches agreement
 - b. Gcode for each expense type needs to be well defined



f. Formats to avoid:



Current Status....



Virtual Agent

- Production complete
- Expected to be rolled out in March
- Rollout pending the completion of a project support contract



Claims Processing

- Subrecipient training to occur in March
- Production completion expected in April
- Rollout pending the completion of a project support contract



Question?

NCDOT Board of Transportation Meeting Minutes

March 6, 2025

374

Thank you!



Transactional Update: Data Report on Kiosk Data and Portable Units

Brenda Anding, Program Analyst II Patrick Anding, Program Analyst II

March 5, 2025

Connecting people, products and places safely and efficiently with customer focus, accountability and environmental sensitivity to enhance the economy and vitality of North Carolina

NCDMV Self-Service Kiosks

Self-Service Kiosks Operational Overview

<u>Background.</u> The NCDMV Kiosk Program started with a "Soft launch" using (3) systems in February 2024. Since then, program has grown to (9) systems located within three NC counties (Cumberland, Mecklenburg, and Wake).

Current Operations

- Transaction types implemented
- ✓ Vehicle Renewal & Pay Property Tax
- ✓ DL Renewal, Duplicate
- ✓ Pay Property Tax New Vehicle
- ✓ ID Card Renewal, Duplicate
- ✓ Register to vote

Next Steps

- (10) additional kiosks systems to be installed in select NC counties.
- Will begin when monthly transaction average reaches 500 NCDOT Board of Transportation Meeting Minutes



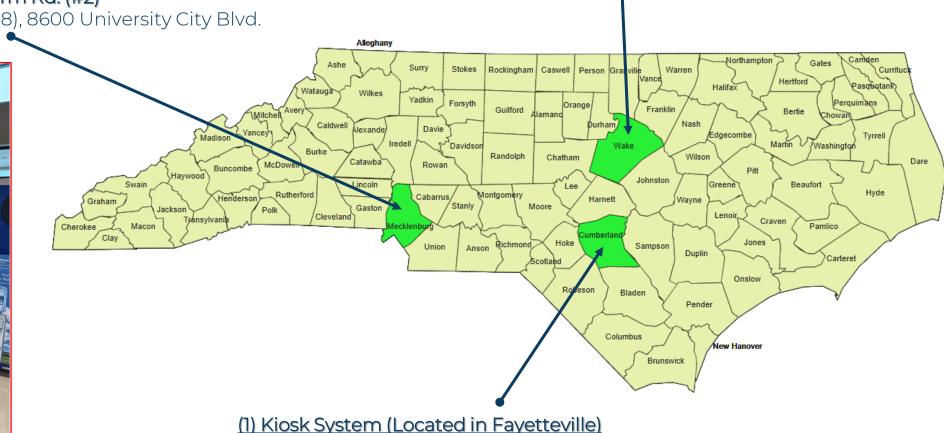
Kiosk Systems Locations

(4) Kiosk Systems (Located in Charlotte)

- Harris Teeter (Central #401), 1704 Central Ave.
- Harris Teeter (Park #204), 8538 Park Rd.
- Harris Teeter, 4701 Smith Farm Rd. (#2)
- Harris Teeter (Univ. City #258), 8600 University City Blvd.

(4) Kiosk Systems (Located in Wake Co.)

- Harris Teeter (Walnut #430), 885 Walnut St., Cary
- Harris Teeter (E. Broad #498), 371 E. Broad St., Fuquay-Varina
- Harris Teeter, 4221 Corners Pkwy., Raleigh (#3)
- Harris Teeter (Oberlin #21), 501 Oberlin Rd., Raleigh

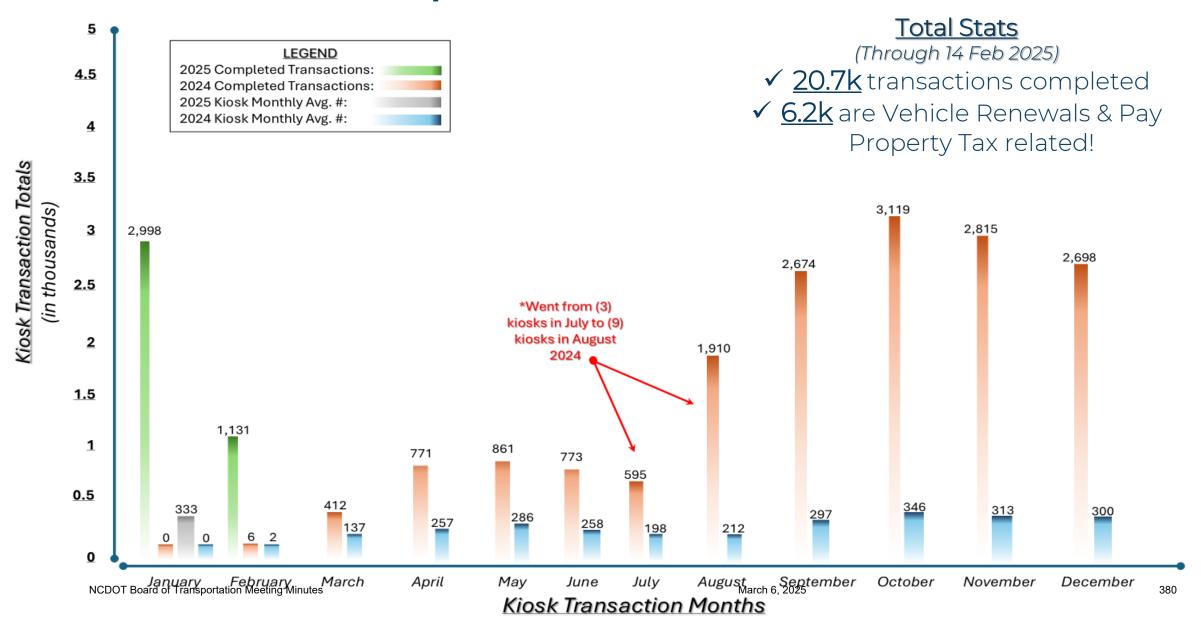


NCDOT Board of Transportation Meeting Minutes

Walnut #430 Kiosk, Carv

• Harris Teeter, 2800 Racford 25d. (#1 for customer usage)

Kiosk Transaction Comparisons



NCDMV Portable Units

NCDOT Board of Transportation Meeting Minutes

March 6, 2025

Portable Units Background

Mobile Units (RVs) have served rural areas without a driver license office within a reasonable commuting distance. In recent years, the Division introduced the Mobile Units and the Mobile Solutions Units (MSUs) as part of its Mobile Unit program.

Key Points

- While the MSUs proved more cost-effective than RVs, their maintenance was challenging due to the lack of a warranty and sustainability.
- Currently, our mobile credentialing program consists of three full-size mobile units, which have played
 a key role in providing remote services.
- To improve flexibility and accessibility, we are introducing a transportable credentialing kit.





Current Mobile Units Challenges and Solution

While our RV mobile units provide essential services, they are not always the best fit for all scenarios. Several challenges have prompted us to explore additional solutions.

<u>Current Challenges:</u>

- Aging equipment and frequent maintenance issues.
- Limited mobility and accessibility in certain areas.
- High operation costs (fuel, maintenance, and storage).
- RV operator must have CDL.
- Stringent planning requirements.
- Inconsistent public utilization.

The secondary solution to address these challenges: Transportable Credentialing Units.


Transportable Credentialing Unit (TCU)

The Transportable Credentialing Unit (TCU) is designed to:

- Expand accessibility to driver licensing services by providing a flexible, efficient, and mobile solution.
- This unit will enable the NC Division of Motor Vehicles (NCDMV) to serve residents in underserved, rural, or high-demand areas without requiring a permanent office presence.

Use Cases:

- Homebound Operations, ensuring no one is left behind.
- Public events (State Fair, Azalea Festival).
- Outreach programs (job fairs, civic events, trade shows).
- Extending services to rural areas without a Driver License Office (DLO).
- Assisting retirement communities, hospitals, and correctional facilities.
- Emergency response operations.
- Provides backup credentials services during DLO terminal outages.



Transportable Credentialing Unit (TCU) continued

- Compact, adaptable, and easily transportable (ideal for home visits and small outreach events).
- Faster deployment with minimal infrastructure requirements.
- Compatible with existing DMV systems for seamless operation.
- Secure technology for Real ID, Driver License, and ID issuance.
- Designed to supplement full-size mobile units for broader service coverage



<u>Implementation and Funding:</u>

- Phase 1: Procurement and Configuration [In Progress]
- Phase 2: Staff Training & Testing [TBD]
- Phase 3: Pilot Deployment in Select Locations [TBD]
- Phase 4: Full-Scale Rollout [TBD]



Questions?

Thank you!

Contact Us

Brenda Anding bkanding@ncdot.gov 919.615.7035

Patrick Anding panding@ncdot.gov 919.615.7012












► NCDOTcommunications





ncdotcom



ncdot_comm



NC DEPARTMENT OF TRANSPORTATION

Katie McCoy, MPA, CM Ashton B. Watson, PE, CM, ACE March 5, 2025

NCDOT Board of Transportation Meeting Minutes

March 6, 2025

389

CITY OF CHARLOTTE DEPARTMENT

Katie McCoy



Airport Strategy Director

- City of Charlotte employee since 2003
- Certified Member of American Association of Airport Executives
- Former President of NC Local Government Budget Association
- Master of Public Administration from UNC; BA from Queens University of Charlotte



Ashton B. Watson



Airport Engineering Program Director

- BSCE 2006 / MSCE 2009
- PE License #36863
- 19 years of Experience (CDOT & CLT Airport)
- Certified Member of American Association of Airport Executives
- UNC Charlotte Sophomore Design, Senior Design, other initiatives with students





1,400

124

DAILY ARRIVALS & DEPARTURES

118,000

DAILY PASSENGERS

21,000

PARKING SPACES

6,000

ACRES OF LAND 5 CONCOURSES

100+

CONCESSIONS

TOTAL RUNWAYS

2.2M Sq. Ft.

TERMINAL WITH

Charlotte Douglas International Airport

2024

NUMBERS

58,811,725 PASSENGERS

596,583 ARRIVALS & DEPARTURES

205,770 TONS OF CARGO



2023

ACI RANKINGS*

7th IN ARRIVALS & *
DEPARTURES

9th IN TOTAL PASSENGERS

30th IN TOTAL **

* Worldwide ACI rankings

** Nationwide ACI rankings





CLT ECONOMIC IMPACT

CHARLOTTE DOUGLAS INTERNATIONAL AIRPORT CONTRIBUTES TO NC AND SC:



CHARLOTTE DOUGLAS INTERNATIONAL AIRPORT GENERATES IN NC:

\$36.6B ANNUAL ECONOMIC IMPACT

\$2.1B IN TAX REVENUE

\$15.2B IN PERSONAL INCOME

AMONG NC'S 72 AIRPORTS, CLT MAKES UP:

42% ANNUAL ECONOMIC IMPACT

44% IN TAX REVENUE



45% IN PERSONAL INCOME

39% AIRPORT JOBS SUPPORTED

5% OF GROSS STATE PRODUCT

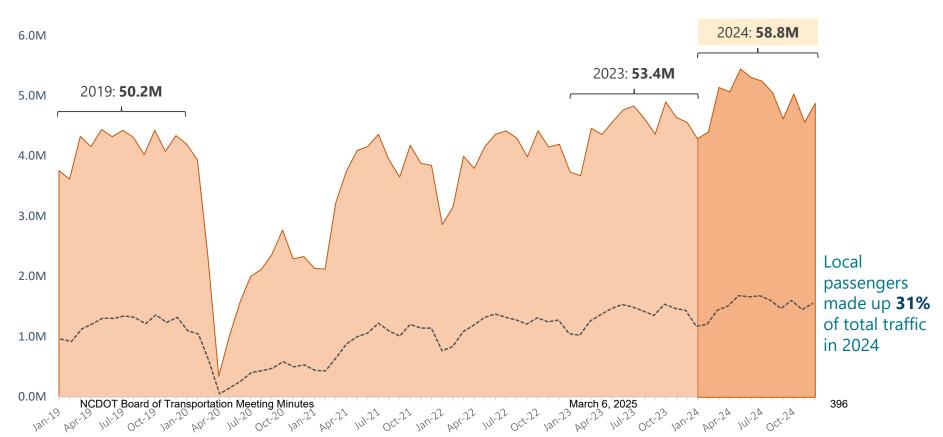
North Carolina Public Airports





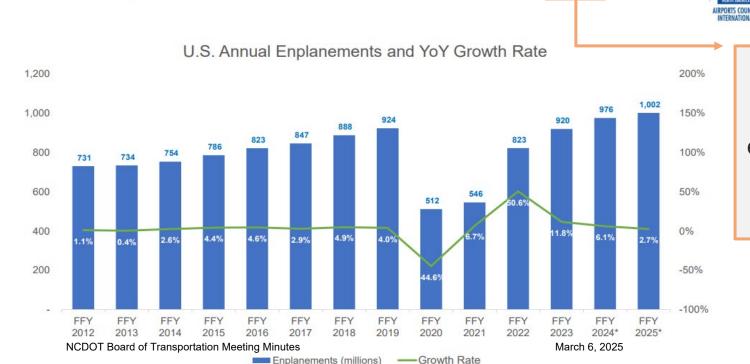
Total Passengers

2024 passengers up **10%** over 2023 & up **17%** over record high pre-pandemic levels



CLT's Passenger Growth Exceeded U.S. Average

FAA Terminal Area Forecast Adjusted Down 2024 U.S. Annual Enplanements Growth from 7.3% to 6.1%

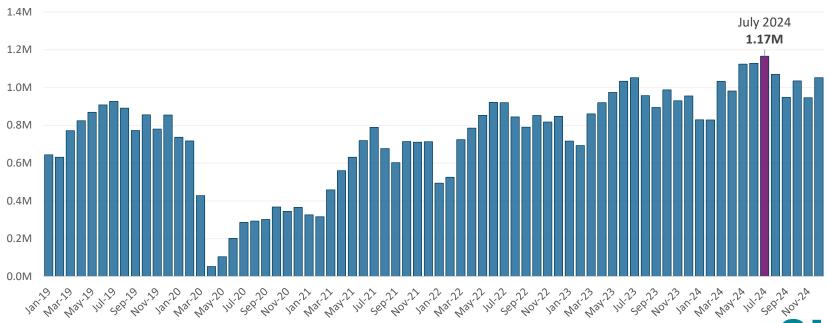


CLT's FFY '24 passenger enplanements grew **12%** from FFY '23



Local Passengers

- 2024 TSA passenger screenings up **11%** over 2023 and up **25%** over 2019
- 23 of the top 25 days of all time were in 2024
- Averaged over **33,100** screens per day
 - 3,100 more passengers per day in lobby than in 2023, 6,500 more per day than 2019



Fiscal Year	Grant Amount	% Expended
2019	\$ 25,000,00	0 100%
2020	\$ 29,133,30	6 100%
2021	\$ 29,133,30	6 100%
2022	\$ 26,563,84	4 100%
2023	\$ 35,418,45	8 100%
2024	\$ 38,451,29	6 81%
2025	\$ 38,451,29	6 11%













- Step 1: Disburse Airport Improvement Program Funds in proportion to economic impact of each commercial service airport (as defined in most recent State of Aviation)
- Step 2: Reduce the distribution of the airports in the top three of economic impacts by 5% for each full ten percent of economic impact (up to 20%)
- Step 3: Distribute reduction funds from Step 2 to remaining airports by two factors: 1) 25% based on equal distribution;
 2) 75% based on passenger boardings



- FY 2019 Awarded \$25,000,000
 - Applied to Gateway Land Acquisitions



- FY 2020 and FY 2021 Awarded \$29,133,306 / year
 - Applied to existing debt service of several critical projects including:
 - Concourse A Expansion Phase 1
 - East Terminal Expansion (The Plaza)
 - West Ramp Expansion Phase 1
 - Terminal Rehabilitation (Concourses A, B and C)
 - Design of the Terminal Lobby Expansion





- FY 2022 Awarded \$26,563,844
 - Applied to Concourse A Phase II and Fixed Base Operator Charter Terminal and Parking Lot Renovations projects
- FY 2023 Awarded \$35,418,458
 - Applied to Concourse A Phase II project
- FY 2024 Awarded \$38,451,296
 - Applied to Concourse A Phase II Passenger Conveyance projects
- FY 2025 Awarded \$38,451,296
 - Applied to Concourse A Phase II, Passenger Conveyance, Concourse E Renov., Loading Dock Renovations, Passenger Boarding Bridge Projects





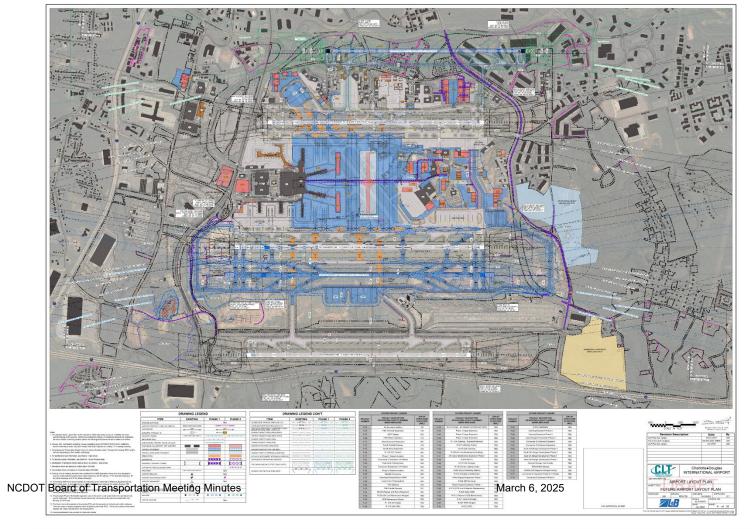


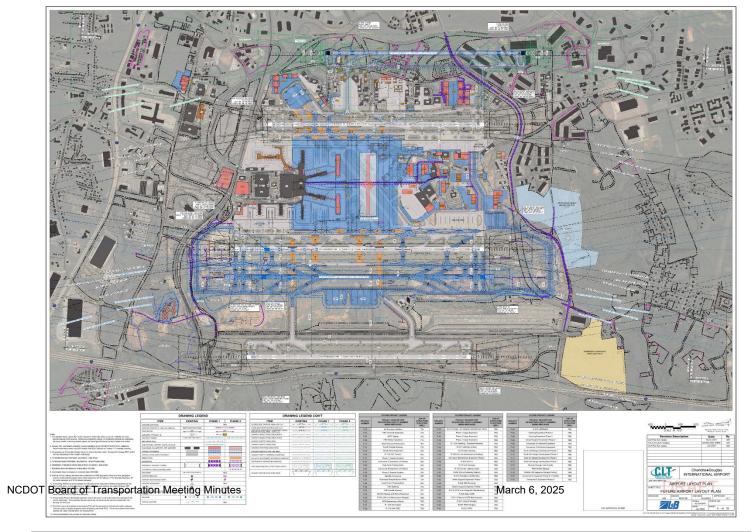


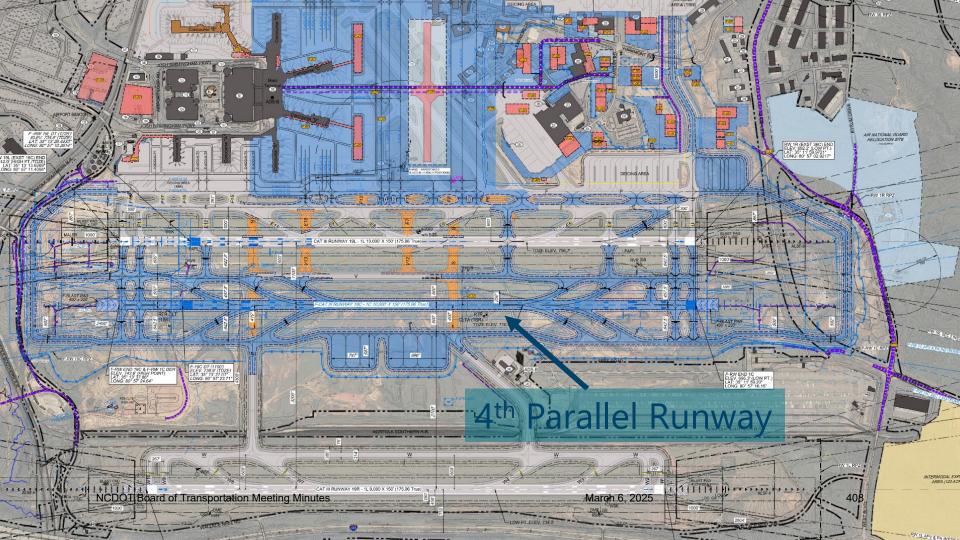


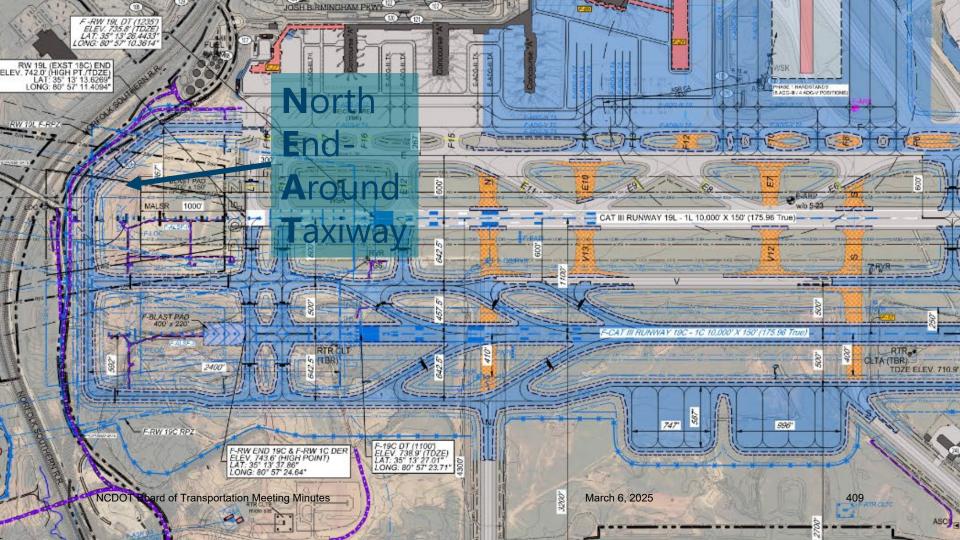


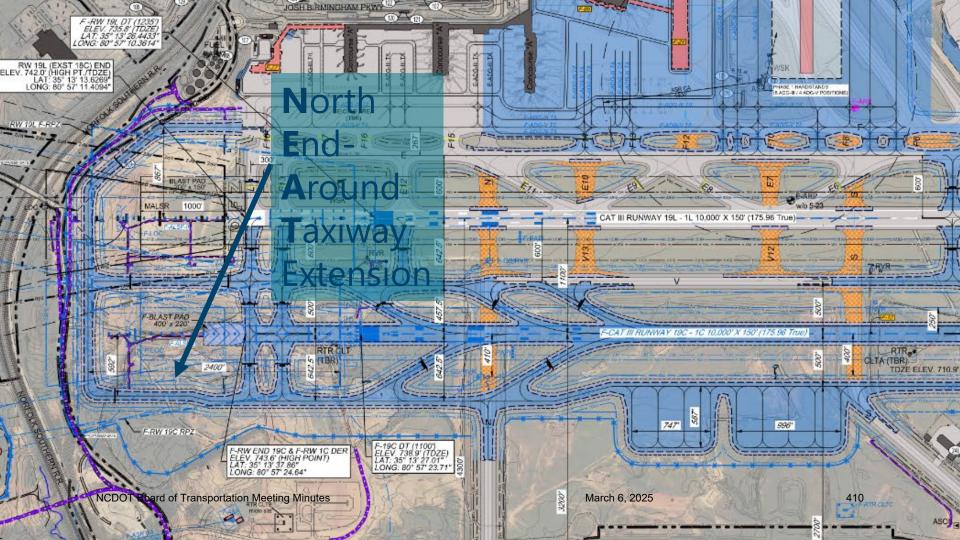


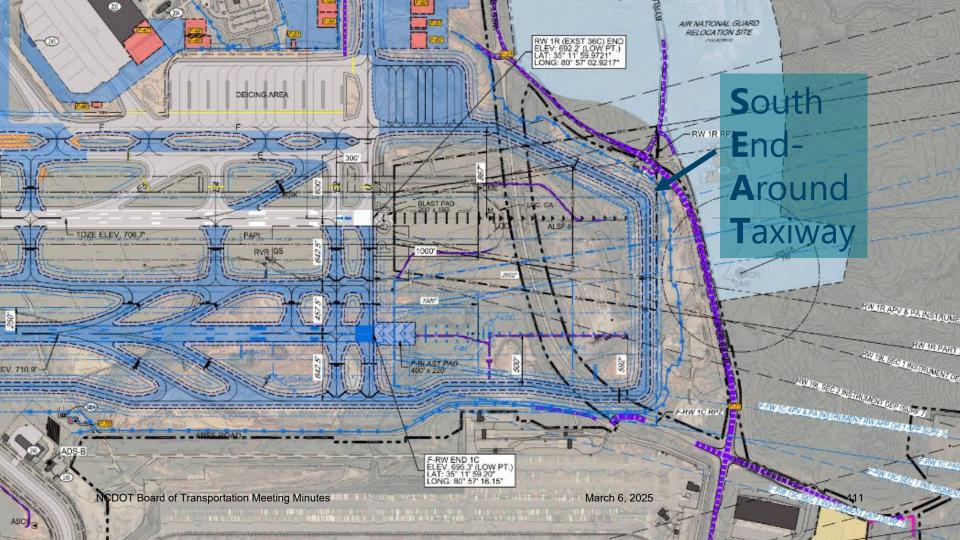




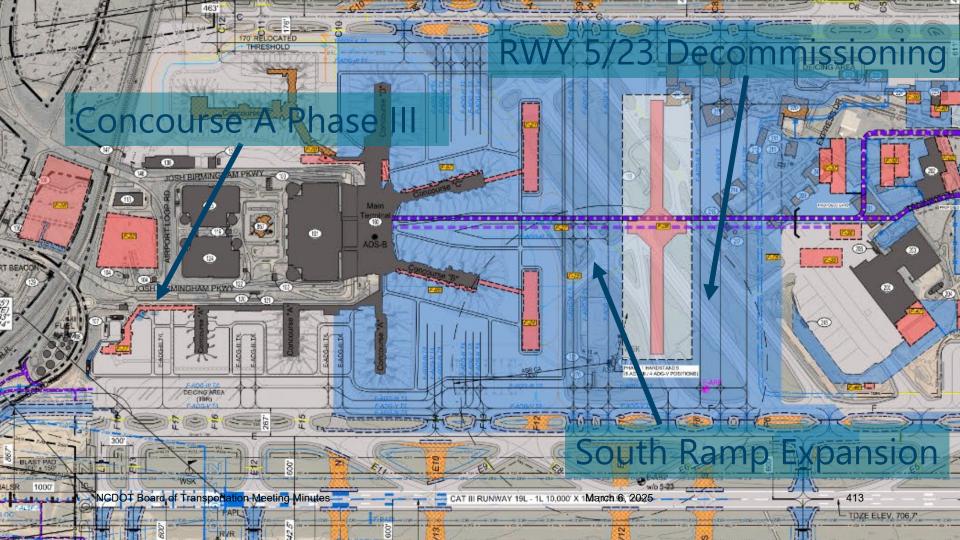


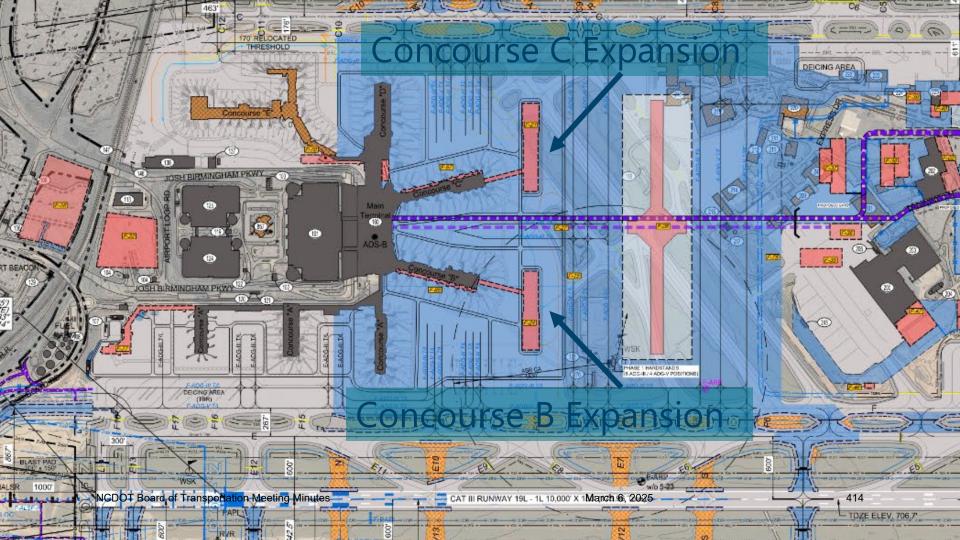


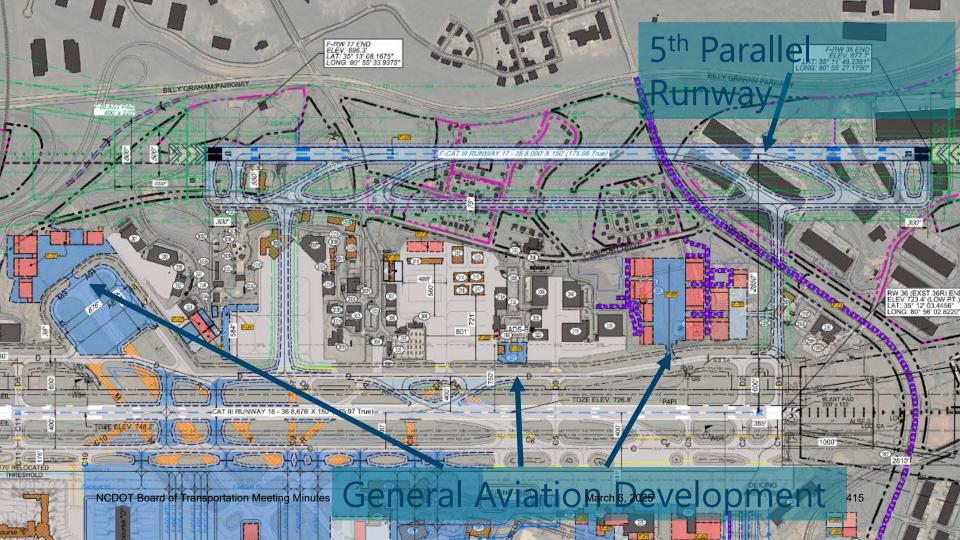


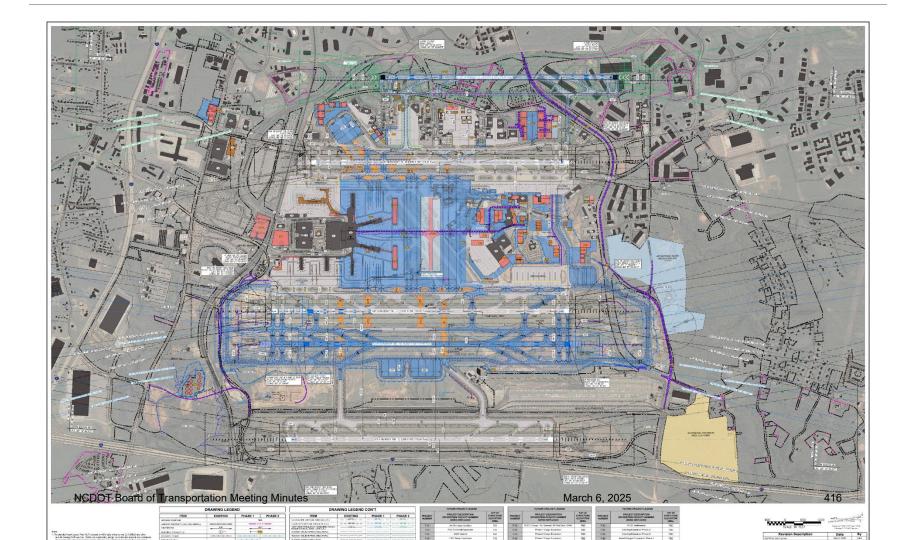




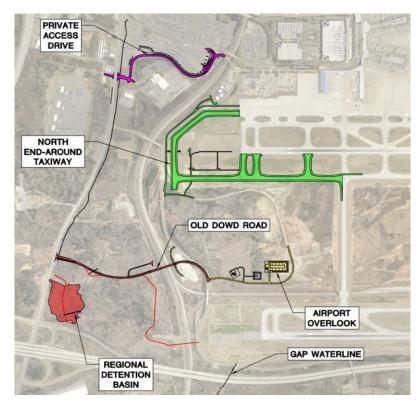








North End Around Taxiway (NEAT) Program







Old Dowd Road












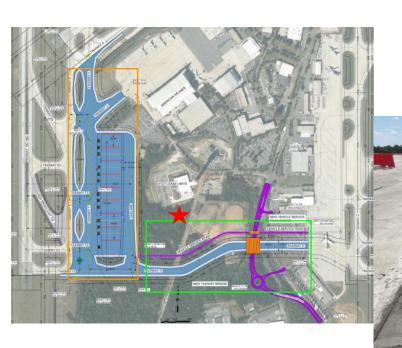
NEAT- Airport Overlook







South Crossfield Taxiway








South Crossfield Taxiway



- Under Construction
- Construction start in 2021; complete in 2024
- Includes parallel taxiway extension, deicing pad for 9 narrowbody aircraft, crossfield taxiway, road relocation and a taxiway bridge over the road.



Terminal Lobby Expansion






Terminal Lobby Expansion


- Complete in late summer 2025
- 4-story addition to the lobby, renovation to existing pre-security space
- Consolidates 5
 checkpoints into 3

 larger checkpoints
- Pre-security concessions






TLE Current State








Concourse E Renovations





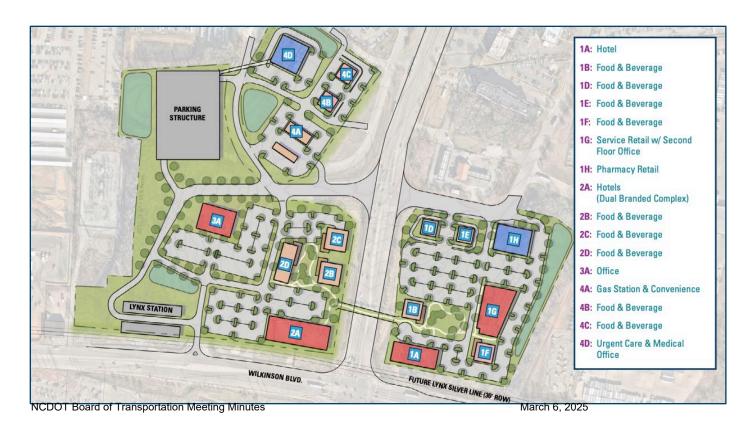


Jet Bridges





Destination District





Concourse A Phases 1 & 2



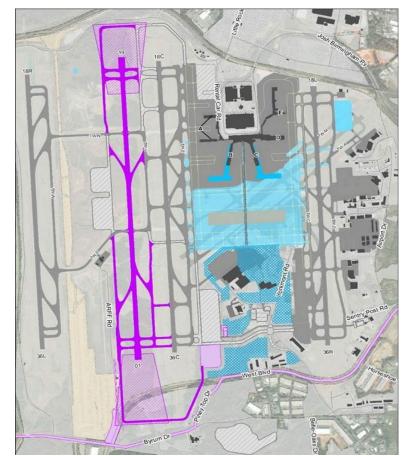




4th Parallel Runway

- Environmental Review Complete
- Design started in 2022
- Construction started in 2023; complete in 2027
- 10,000 ft. runway used for departures
- Includes expansion of North end around taxiway, a new south end around taxiway, and relocation of a portion of West Blvd.

 NCDOT Board of Transportation Meeting Minutes





West Boulevard Relocation



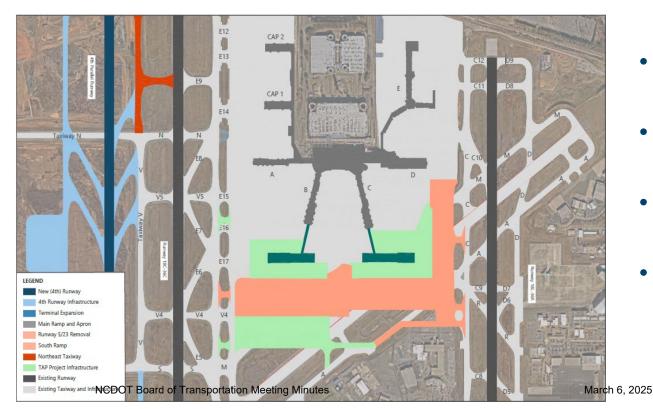




Improvements to Piney Top Dr. and Byrum Dr. to reroute West Blvd. (NC-160) outside of new airfield boundary



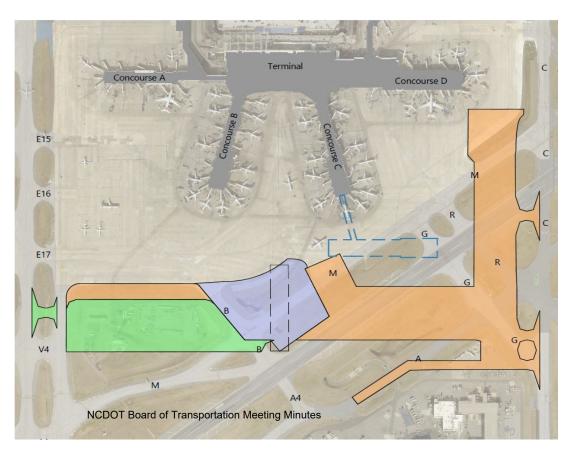
Concourse B & C Expansions



- Environmental Review Complete
- Design start possible in 2025
- Construction in phases as needed
- 10-12 gates each



South Ramp Expansion



- Environmental Review Complete
- Design start in 2023
- Construction start in 2025; complete in 2030
- Needed for dual taxi capability around all concourses







Charlotte Aviation Innovation and Research Institute





https://air.charlotte.edu/





Fransporta1

RESOLUTION FOR DEPUTY LOGAN S FOX BRIDGE

WHEREAS, Logan Shane Fox was born on Feb. 8, 1996, in Wellington, Fla.; and,

WHEREAS, at the age of 14, Fox was awarded the Community Service and Impact Award from the town of Beech Mountain, N.C.; and,

WHEREAS, Fox later moved to North Carolina and graduated from Watauga High School; and,

WHEREAS, Fox graduated from Basic Law Enforcement Training from Wilkes Community College as the valedictorian, meaning he earned the highest GPA in his class; and,

WHEREAS, Fox in 2017 was hired as a deputy with the Ashe County Sheriff's Office; and,

WHEREAS, Fox and his K-9 partner, Raven, were hired in 2019 by the Watauga County Sheriff's Office; and,

WHEREAS, on April 28, 2021, K-9 Deputy Fox and a fellow deputy, Sgt. Christopher D. Ward, were shot and killed while responding to a call for assistance; and,

WHEREAS, the citizens and visitors of Watauga County and the state of North Carolina are grateful for individuals like Deputy Fox and Sgt. Ward who make the ultimate sacrifice to protect their families, friends and neighbors; and,

WHEREAS, Sgt. Ward was honored for making the ultimate sacrifice when the N.C. Board of Transportation dedicated a Watauga County bridge in his honor in November 2023; and,

WHEREAS, the Watauga County Board of Commissioners requests that the N.C. Board of Transportation name a bridge in honor of K-9 Deputy Logan Fox.

NOW, THEREFORE, BE IT RESOLVED:

That the North Carolina Board of Transportation names the bridge on N.C. 105 over the Watauga River near Broadstone Road in Watauga County the *Deputy Logan S Fox Bridge*.

That appropriate signs will be erected at a suitable time.

Adopted this the 6^{th} day of March 2025 by the North Carolina Board of Transportation.

muchael 5. Fox

Secretary of Transportation
March 6, 2025

Chairman

DATE: 3/5/2025 TIME: 10:00 A.M. LOCATION: Board Room #150/Microsoft Teams

Committee Summary:

The Road/Bridge/Ferry Naming Committee approved an interchange naming and an honorary designation. A policy amendment was discussed.

1. RBFN Application Packets Summary / Shelly Heath

- Conen Morgan Interchange
 - o Interchange on Interstate 440 at Capital Boulevard in Raleigh (D5)
- Enoch R Staley Highway
 - Speedway Road (SR-2355) between N.C. 115 and Antioch Church Road
 (D11)

2. Discussion Item / Brian Mayhew

- Chairman Fox explained how the Honorary Naming and Designations of State Transportation Assets/Employee Memorial Program policy criteria currently specifies that for municipal employee, the town should seek designation on municipal facilities within the municipality first before seeking naming on a state-owned facility. Exceptions must be requested by staff prior to bringing the application packet to name a road or bridge for a municipal first responder / municipal employee to the Road/Bridge/Ferry Naming Committee for consideration.
- o Brian Mayhew requested that the Road/Bridge/Ferry Naming Committee and subsequently the N.C. Board of Transportation delegate him the authority to grant exception for municipal first responders / employees for bridge or road naming of state-maintained facilities.
- Chairman Fox stated we will amend the policy delegating authority to the technical advisor to the Road/Bridge/Ferry Naming Committee to grant an exception for municipal first responders / employees naming being brought before the Road/Bridge/Ferry Naming Committee for consideration.

3. Upcoming Events / Brianna Couture

- Katie and Karo Edmondson Bridge (D4)
 - o Tuesday, Feb. 11 at 11 a.m.



Road/Bridge/Ferry Naming Committee

Meeting Summary Report

- Commissioner Tony Braswell Bridge (D4)
 - o Thursday, Feb. 27 at 11 a.m.
- Patrolman Richard Jackson Bridge (D2)
 - o Tuesday, March 18 at 1 p.m.
- Patrolman C.L. Fidler Bridge (D9)
 - o Thursday, March 20 at 11 a.m.
- Patrolman JH Marshburn Bridge (D6)
 - o Friday, March 21 at 1 p.m.
- Officer Jackie L Daniel Bridge (D10)
 - o Wednesday, March 26 at 10 a.m.
- Patrolman Ralph Arnold Bridge (D4)
 - o Tuesday, April 8 at 10 a.m.
- Patrolman Paul Smith Bridge Dedication (D10)
 - o Friday, April 11 at noon



Finance Committee

Meeting Summary Report

DATE: 3/5/25 TIME: 10:30 A.M. LOCATION: Room 150/Microsoft Teams Meeting

Committee Summary:

Providing the Finance Committee with monthly financial updates.

1. Proposed 2025 GARVEE Bonds

Shivani Jani, Director of Finance

The execution of the 2025 GARVEE bond issuance and how it will support key transportation projects.

- GARVEE bonds enable NCDOT to fund critical projects today, repaying over time with future federal funds
 - GARVEE is a debt financing tool enabling states to issue bonds for transportation projects, repaid with future federal-aid highway revenue.
 - o GARVEE bonds accelerate critical infrastructure delivery, enable NCDOT to maintain a steady capital program, and distribute costs over time.
- New Money Issuance and Refunding Issuance Overview
 - 2025 GARVEE bonds par amount shall not exceed \$300M with a coupon rate of 5%. The estimated all-in true interest cost is currently 3.55%.
 - 2015 refunding bonds are \$165.8M with an estimated all-in true interest cost of 3.13% and an estimated net present value savings of \$8.4M.
- The Finance Committee voted in favor of consideration for approval by the full Board of Transportation.

2. Financial and Spend Plan Update

Mark Newsome, CFO

Monthly updates on NCDOT's financial status and where NCDOT stands with the approved spend plan.

- Available Cash as of Jan. 31, 2025
 - o HF and HTF's available cash combined are \$2,647M.
 - Days of available cash on hand are 119.
 - $\circ\,$ Available cash as a percentage of open commitments is 26.7%.



Finance Committee

Meeting Summary Report

3. <u>Hurricane Helene Recovery Financial Update and Proposed 2025</u> Spend Plan Amendment

Mark Newsome, CFO

Monthly updates on NCDOT's financial status impacted by storm recovery efforts and the proposed Spend Plan Amendment 2 for SFY 2025.

- Hurricane Helene Recovery Financial Overview as of March 3, 2025
 - o The Department incurred \$465M in storm related expenditures.
 - o The Department received \$49M in FEMA and \$45M in FHWA receipts.
- Helene Recovery Model: Forecast As of February 2025
 - Total projected spend is \$4,953M with an anticipated federal share of \$4,036M and an anticipated state share of \$917M.
- Proposed Spend Plan Amendment 2 for SFY 2025
 - o Revenues and other receipts are projected to increase by \$58M.
 - Expenditures are projected to increase by \$510M mainly due to Helene recovery spend.

2

 Closing cash balance is expected to decrease by \$261M mainly due to Helene recovery spend.



Highways Committee

Meeting Summary Report

DATE: 3/05/25 **TIME:** 3:00 P.M. **LOCATION:** Room 150/Microsoft Teams Meeting

Committee Summary:

The Highways Committee heard one presentation.

1. NCDOT Resiliency Program: Overview

Nastasha Earle-Young, Performance and Operations Manager Kurt Golembesky, PE, Hydraulics Unit - Engineer III Highlights of the presentation included:

• NCDOT Resiliency Program

- Background Extreme events such as hurricanes, flooding, maintenance/asset repairs highlight the need for resiliency. Both federal and state governments have enhanced their resiliency responses in the past decade.
- o Strategies including policy, program, and practice were discussed.
- Resiliency definition: Resilience is the ability to anticipate, prepare for, and adapt to changing conditions and withstand, respond to, and recover rapidly from disruptions (FHWA 2019).
- o Objectives: 4 Rs Redundancy, Robustness, Resourcefulness, Rapidity
- Outcomes: Resiliency incorporated within each phase of transportation Planning → Maintenance

Resiliency Planning

- o U.S. 74 vulnerability assessment
- U.S. 70 vulnerability and risk assessment
- NCDOT Resiliency Improvement Plan (RIP) includes interstates, evacuation routes, and NC/US routes

• Integrating Resiliency into Projects (Examples)

- o I-95 Mile Marker 13-22 (Lumberton)
- o Living shoreline N.C. 24
- o U.S. 74 overtopping protection
- Yancey 40 bridge washed out in 2021 during tropical storm Fred and survived Helene

1



Highways Committee

Meeting Summary Report

o Q: How much are we doing on I-95?

Flood Warning Tools

- Bridge Watch: Forecasted and real-time bridge flood vulnerability and impacts (high water alerts)
- o FIMAN: Forecasted and real-time road flooding (coordination with the traffic operations response). Also, used during Hurricane Helene at I-40 at the French Broad River for a proactive response.
- o T-SAPP: Predictive Surge
- o Q: How do we determine the scope of an interstate?

2



Multi-Modal Committee

Meeting Summary Report

DATE: 03/05/25 TIME: 3:00pm LOCATION: EIC/Microsoft Teams Meeting

Committee Summary:

The Multi-Modal Committee heard one presentation.

1. AI (Artificial Intelligence) Projects Overview

Brennon Fuqua, IMD Division Director

- The presentation provided an update on the two AI initiatives that IMD has underway.
 - o This includes the development of a Virtual Agent to assist sub recipients with basic grant development questions and the development of an automated review process for the claim reimbursement process.



DMV CommitteeMeeting Summary Report

DATE: 3/5/25 **TIME:** 3:45 P.M. – 4:45 P.M. **LOCAT**

LOCATION: EIC/Microsoft Teams Meeting

Committee Summary:

The DMV Committee received updates on kiosk data statistics and portable units.

1. NCDMV Self-Service Kiosks

Patrick Anding, Program Analyst, Commissioners Office

The information presented titled "NCDMV Self-Service Kiosks" centered around data updates for the kiosks and current statistics of their activity throughout the state.

Self-Service Kiosks

- The Self-Service Terminal Kiosks (SSTs) started with a soft launch in February
 2024, using three devices. That number grew to nine devices in August 2024.
- The nine SSTs currently operate in three NC counties: Cumberland,
 Mecklenburg, and Wake. There are four SSTs in Charlotte, one each in Cary,
 Fuquay-Varina and Fayetteville, and two in Raleigh.
- The next phase of implementation will start with adding 10 additional kiosks to select NC counties once the average monthly transaction amount surpasses 500. The Division currently averages 300 kiosk transactions per month.
- As of March 6, 2025, there have been over 23K transactions completed through the kiosks and of that number, 15.7K has been driver license related while 7.2K has been vehicle registration related.

2. NCDMV Portable Units

Brenda Anding, Driver Services Program Analyst II

An overview of the Division's mobile unit status and efforts.

Portable Units Background

- Mobile units (RVs) have served rural areas without a driver license office within a reasonable commuting distance in the past. These RVs have become outdated and in need of upgrades.
- While the old suburban mobile units were more cost-effective than the RVs, their maintenance was challenging due to the lack of a warranty and sustainability.
- Transportable Credentialing Unit (TCU)

March 6, 2025



DMV CommitteeMeeting Summary Report

- o Expands accessibility to driver licensing services by providing a flexible, efficient, and mobile solution.
- o This unit will enable the DMV to serve residents in underserved, rural, or high-demand areas without requiring a permanent office presence.
- o Compact, adaptable, and easily transportable (ideal for home visits and small outreach events).
- o Faster deployment with minimal infrastructure requirements.
- o Compatible with existing DMV systems for seamless operation and provides for secure technology for Real ID, driver license, and ID issuance.



Economic Development and Intergovernmental Relations Committee

Meeting Summary Report

DATE: 3/05/2025

TIME: 3:45 P.M.

LOCATION: Room 150/Microsoft Teams Meeting

Committee Summary:

The EDIR committee heard one presentation.

1. EDIR_CLT_Airport_Presentation

Ashton Watson, Airport Engineering Program Director, PE

Katie McCoy, strategy director

Update to Charlotte Airport and where we are:

• CLT Douglas Airport

- o 124 gates
- o 1,400 daily arrivals
- o 118,000 daily passengers
- o 21,000 parking spaces
- o 6,000 acres of land
- o 100+ concessions
- o 3 total runways
- o 2.2M sq. ft.

• Rankings/Numbers 2024/2023

- o 124 gates
- o 58.8M passengers
- o 596,583 arrivals and departures
- o 205,770 tons of cargo
- o 7th in arrivals
- o 9th in total passengers
- o 30th in total cargo

• CLT Economic Impact

- o CLT is the 2nd largest hub of American Airlines
- o 73% of seats of all markets
- o 2019 record breaking
- o Record breaking numbers up 10% over 2023

1



Economic Development and Intergovernmental Relations Committee

Meeting Summary Report

- o Nationally CLT's passenger growth exceeded US average
- FAA terminal area forecast adjusted down 2024 US annual enplanements growth from 7.3% to 6.1%

Local Passengers

o 2024 TSA passenger screenings locally up 11% over 2023

NCAIP Grants at CLT

- o Disburse airport improvement program funds
- Reduce the distribution of the airports in the top three of economic impacts by 5%
- o Distribute reduction funds from Step 2 to remaining airports by two factors:
 - 1) 25% based on equal distribution
 - 2) 75% based on passenger boardings

NCAIP Grants at CLT

- o FY 2019 awarded \$25,000,000
- o FY 2020 and FY 2021 awarded \$29,133,306
- FY 2022 awarded \$26,563,844
- FY 2023 awarded \$35,418,458
- FY 2024 awarded \$38,451,296 (also awarded in 2025 same \$ amount)

We're Building an Airport Fit for the Queen

- o A 4th parallel runway
- North/south end around taxiway
- o Using the NEAT program
- South crossfield taxiway under construction
- o Playground built at airport overlook
- Terminal lobby expansion four-story addition
- o Concourse Phase III
- Making way for Concourse B and C expansion; design start possible in 2025 (this will get about 30 more gates)

• General Aviation Development

o Concourse E renovations: NCAIP grant funds; project is underway



Economic Development and Intergovernmental Relations Committee

Meeting Summary Report

- o Jet bridges: modernizing these as the cost is \$ 1M each
- Destination district: Bought properties to integrate with traffic in and out of front entrance
- 4th parallel runway underway: Construction started in 2023; will be completed in 2027
- West Boulevard relocation: Improvements to Piney Top Drive and Byrum Drive to reroute West Boulevard