

Chairman Fox

Chairman Fox



#### North Carolina Board of Transportation 1 South Wilmington Street, Raleigh, NC 27601 April 5-6, 2023

Members of the Public are invited to attend the board meeting in person or participate using the livestream. The livestream is available by clicking on the link https://livestream.com/nc-dot

#### Wednesday, April 5, 2023

#### 10:30 AM - 11:45 AM

Finance Committee	Room 150
Inspector General Committee	EIC

11:45 AM **LUNCH BREAK** 

1:15 PM **WORK SESSION FULL BOARD** 

- Innovative Technology Program
- Division of Mitigation Services (DMS) Biennial Budget
- Legislative Update
- Prioritization 7.0 Update
- Final 2024-2033 STIP
- NC Clean Transportation Plan

Leigh Jackson, Legislative Director Brian Wert, Strategic Prioritization Manager Kevin Lacy, Director of Strategic Planning & Programming

Kevin Lacy, Director of Strategic Planning & Programming

Immediately following the Work Session

Division of Motor Vehicles (DMV) Committee	Room 150
Economic Development and Intergovernmental Relations (EDIR) Committee	EIC

Immediately following DMV and EDIR Committees

Multi-Modal (MM) Committee	EIC
Highways Committee	Room 150





North Carolina Board of Transportation 1 South Wilmington Street, Raleigh, NC 27601 April 5-6, 2023

#### NORTH CAROLINA BOARD OF TRANSPORTATION MEETING

#### Thursday, April 6, 2023

#### 9:00AM

•	Call to Order	Chairman Fox
•	Ethics Statement	Chairman Fox
•	Pledge of Allegiance	Secretary Boyette
•	Consideration of the March 1-2, 2023, Meeting Minutes	Chairman Fox
•	Road, Bridge, and Ferry Naming Honorary Designations	Chairman Fox
•	Wildflower Awards	David Harris
•	Secretary's Remarks	Secretary Boyette
•	Brent Hamilton Award	Secretary Boyette

#### **INFORMATION AND DELEGATED AUTHORITY**

**Chairman Fox** 

(Item C)	Award of Highway Construction Contracts March 2023 Letting
(Item D)	Award of Contracts to Private Firms for Engineering Services
(Item E)	Funds for Secondary Road Improvement Projects – Highway Fund and Highway Trust Fund
(Item H)	Funds for Division-wide Small Construction,

Statewide Contingency, Public Access, and Economic Development

(Item L) Funds for Specific Spot Safety Improvement Projects

ACTION Chairman Fox

#### **Project Items**

(Item G)	Additions, Abandonments, and Road Name Changes to State Secondary Road System
(Item I)	Public Transportation Program
	(Item I-1) Public Transportation
	(Item I-2) Rail Program
	(Item 1-3) Bicycle and Pedestrian
	(Item I-4) Aviation

(Item K)	North Carolina Highway Trust Funds
(Item M)	Funds for Specific Federal-Aid Projects
(Item N)	Revisions to the 2020-2029 STIP
(Item O)	Municipal and Special Agreements
(Item P)	Municipal Street System Changes
· - :	

(Item R) Right of Way Resolutions and Ordinances

(Item S) Maintenance Allocations

Committee Reports
Other Business
Adjourn
Committee Chairs
Chairman Fox
Chairman Fox

#### PROJECTS LIST NORTH CAROLINA BOARD OF TRANSPORTATION RALEIGH, NORTH CAROLINA

#### April 5-6, 2023

Delegated A	Authority Secretary Boyette	
(Item C)	Award of Highway Construction Contracts March 2023 Letting	
(Item D)	Award of Contracts to Private Firms for Engineering Services	
(Item E)	Funds for Secondary Road Improvement Projects – Highway Fund and	
	Highway Trust Fund	
(Item H)	Funds for Division-wide Small Construction, Statewide Contingency, Public Access, and Economic Development	
(Item L)	Funds for Specific Spot Safety Improvement Projects	
Action	Chairman Fox	
(Item G)	Additions, Abandonments, and Road Name Changes to State Secondary Road System	
(Item I)	Public Transportation Program (Item I-1) Public Transportation (Item I-2) Rail Program (Item I-3) Bicycle and Pedestrian (Item I-4) Aviation	
(Item K)	North Carolina Highway Trust Funds	
(Item M)	Funds for Specific Federal-Aid Projects	
(Item N)	em N) Revisions to the 2020-2029 STIP	
(Item O)	O) Municipal and Special Agreements	
(Item P)	Municipal Street System Changes	
(Item R)	Right of Way Resolutions and Ordinances	
(Item S)	Maintenance Allocations	
(Item T)	T) Submission of Comprehensive Transportation Plans for Mutual Adoption by the Board of Transportation (No Item)	
(Item V)	(No Item)	

#### **NCDOT Board of Transportation Agenda**

#### **ITEM C**

#### **MARCH 21, 2023**

According to Executive Order No. 2 and G.S. 143B-350(g), the Board is requested to concur with staff recommendations and delegate authority to the Secretary to award the following highway construction projects.

# HIGHWAY LETTING NORTH CAROLINA DEPARTMENT OF TRANSPORTATION DIVISION OF HIGHWAYS RALEIGH N.C.

MARCH 21, 2023 DIVISION 1 PAGE: 1 of 5 ITEM C

C204859

2023CPT.01.04.20461.1, 2023CPT.01.04.20462.1, 2023CPT.01.04.20662.1 STATE FUNDED

HERTFORD, NORTHAMPTON

PROPOSAL LENGTH 23.050 MILES

TYPE OF WORK MILLING, RESURFACING, AND SHOULDER RECONSTRUCTION.

LOCATION 21 SECTIONS OF SECONDARY ROADS.

EST CONST PROGRESS.... FY-2023...15% OF BID

FY-2024...70% OF BID FY-2025...15% OF BID

RPN 001 1 BIDDER(S) DBE GOAL 4.00 %

ESTIMATE 4,859,302.56

DATE AVAILABLE MAY 01 2023 FINAL COMPLETION NOV 15 2024

\$ TOTALS % DIFF

FSC II LLC DBA FRED SMITH COMPANY RALEIGH, NC 4,728,765.00 -2.7

## HIGHWAY LETTING NORTH CAROLINA DEPARTMENT OF TRANSPORTATION DIVISION OF HIGHWAYS RALEIGH N.C.

MARCH 21, 2023 DIVISION 3 PAGE: 2 of 5 ITEM C

C204869

2023CPT.03.04.20101, 50256.3.1 STATE FUNDED, 1116015 BRUNSWICK BL-0046

PROPOSAL LENGTH 6.150 MILES

TYPE OF WORK WIDENING AND RESURFACING.

LOCATION SR-1116 (OCEAN BLVD) FROM WEST OF SHELL DR TO DUNESCAPE DR.

EST CONST PROGRESS.... FY-2024...100% OF BID

RPN 002 2 BIDDER(S) DBE GOAL 4.00 %

ESTIMATE 5,992,430.50

DATE AVAILABLE SEP 11 2023

INTER COMPLETION MAY 20 2024 COMPLETE ALL WORK EXCEPT PLANTING, REFORESTATION OR

PERMANENT VEGETATION ESTABLISHMENT

FINAL COMPLETION NOV 16 2024

\$ TOTALS % DIFF

HIGHLAND PAVING CO LLC FAYETTEVILLE, NC 5,260,165.59 -12.2 FSC II LLC DBA FRED SMITH COMPANY RALEIGH, NC 6,913,264.30 +15.4

# HIGHWAY LETTING NORTH CAROLINA DEPARTMENT OF TRANSPORTATION DIVISION OF HIGHWAYS RALEIGH N.C. MARCH 21, 2023

**DIVISION 3** 

PAGE: 3 of 5 ITEM C

C204867

2023CPT.03.10.10311, 2023CPT.03.10.10312, 2023CPT.03.10.20311, 2023CPT.03.10.20312 STATE FUNDED DUPLIN

PROPOSAL LENGTH 49.230 MILES

TYPE OF WORK MILLING AND RESURFACING.

LOCATION 1 SECTION OF NC-111, 1 SECTION OF NC-903, AND 19 SECTIONS OF SECONDARY ROADS.

EST CONST PROGRESS.... FY-2023...15% OF BID

FY-2024...72% OF BID FY-2025...13% OF BID

RPN 003 2 BIDDER(S) DBE GOAL 6.00 %

ESTIMATE 4,266,225.00

DATE AVAILABLE MAY 02 2023

INTER COMPLETION DEC 01 2023 COMPLETE ALL WORK REQUIRED ON MAP #1

FINAL COMPLETION NOV 01 2024

\$ TOTALS % DIFF

 BARNHILL CONTRACTING CO ROCKY MOUNT, NC
 4,540,660.31
 +6.4

 FSC II LLC DBA FRED SMITH COMPANY RALEIGH, NC
 5,122,900.00
 +20.1

# HIGHWAY LETTING NORTH CAROLINA DEPARTMENT OF TRANSPORTATION DIVISION OF HIGHWAYS RALEIGH N.C. MARCH 21, 2023

**DIVISION 5** 

PAGE: 4 of 5 ITEM C

C204868

2023CPT.05.12.10921.1, 2023CPT.05.12.20921.1

STATE FUNDED

WAKE

PROPOSAL LENGTH 11.261 MILES

TYPE OF WORK MILLING AND RESURFACING.

LOCATION 1 SECTION OF NC-50 AND 3 SECTIONS OF SECONDARY ROADS.

EST CONST PROGRESS.... FY-2024...82% OF BID

FY-2025...18% OF BID

RPN 004 5 BIDDER(S) DBE GOAL 9.00 %

ESTIMATE 4,267,713.50

DATE AVAILABLE JUL 01 2023

INTER COMPLETION AUG 12 2024 COMPLETE ALL WORK REQUIRED ON MAP #2

FINAL COMPLETION NOV 15 2024

	\$ IOTALS	% DIFF	
BLYTHE CONSTRUCTION INC CHARLOTTE, NC	4,194,381.15	-1.7	
CAROLINA SUNROCK LLC RALEIGH, NC	4,269,780.85	+0.0	
FSC II LLC DBA FRED SMITH COMPANY RALEIGH, NC	4,422,218.90	+3.6	
BARNHILL CONTRACTING CO ROCKY MOUNT, NC	4,601,641.80	+7.8	
S T WOOTEN CORPORATION WILSON, NC	6,134,597.90	+43.7	

## HIGHWAY LETTING NORTH CAROLINA DEPARTMENT OF TRANSPORTATION DIVISION OF HIGHWAYS RALEIGH N.C.

MARCH 21, 2023 DIVISION 14 PAGE: 5 of 5 ITEM C

C204784

45936.3.1

0026026

POLK

I-5927

PROPOSAL LENGTH 6.102 MILES

TYPE OF WORK PAVEMENT REHABILITATION.

LOCATION I-26 FROM MM-65 TO SOUTH CAROLINA STATE LINE.

EST CONST PROGRESS.... FY-2023...20% OF BID

FY-2024...72% OF BID FY-2025...08% OF BID

RPN 005 2 BIDDER(S) DBE GOAL 8.00 %

ESTIMATE 15,153,983.26

DATE AVAILABLE MAY 01 2023

INTER COMPLETION NOV 01 2023 COMPLETE ALL WORK BEGUN ON ANY MAP DURING 2023

CONSTRUCTION SEASON

FINAL COMPLETION OCT 15 2024

\$ TOTALS % DIFF

APAC ATLANTIC INC DBA HARRISON CONSTRUCTION COMPANY
ASHEVILLE, NC

ROGERS GROUP INC NASHVILLE, TN

ESTIMATE TOTAL

4,539,654.82

LETTING TOTAL

35,483,269.85 + 2.7

### NCDOT APRIL 2023 Board of Transportation Agenda

According to Executive Order No. 2 and G. S. 143B-350 (g) the Board is requested to concur with staff recommendations and delegate authority to the Secretary to award contracts to private firms for engineering services.

#### **Professional Services Management**

#### **Chief Engineer – Statewide**

The following are supplemental contracts to previous contracts approved by the Board with the same engineering firms. These supplemental contracts were necessary due to approved additional work that was unknown at the inception and is required of the firms to complete the project. Our staff has completed the actions in accordance with the policies and procedures adopted by the Board on May 7, 2009. This is for information only.

STATEWIDE	
Description of work:	2020 Statewide On-Call Construction Engineering & Inspection Services LSC
Firm:	DRMP NC Inc, Charlotte, NC
Original Engineering Fee:	\$10,000,000.00
Previous Supplemental Fee:	\$5,000,000.00
Supplemental Fee:	\$6,800,000.00
SPSF Utilization:	0%
Description of work:	2020 Statewide On-Call Construction Engineering & Inspection Services LSC
Firm:	Gannett Fleming Inc, Philadelphia, PA
Original Engineering Fee:	\$15,000,000.00
Previous Supplemental Fee:	\$8,000,000.00
Previous Supplemental Fee:	\$5,000,000.00
Supplemental Fee:	\$2,000,000.00
DBE/MBE/SPSF Utilization:	CES Consulting LLC
	5% / \$1,500,000.00

Description of work:	2020 Statewide On-Call Construction Engineering & Inspection Services LSC
Firm:	Michael Baker Engineering Inc, Pittsburgh, PA
Original Engineering Fee:	\$15,000,000.00
Previous Supplemental Fee:	\$5,000,000.00
Previous Supplemental Fee:	\$5,000,000.00
Previous Supplemental Fee:	\$7,500,000.00
Supplemental Fee:	\$7,500,000.00
SPSF Utilization:	Mattern & Craig Inc
	5% / \$2,000,000.00

#### **Chief Engineer - Divisions 8-14**

The following are supplemental contracts to previous contracts approved by the Board with the same engineering firms. These supplemental contracts were necessary due to approved additional work that was unknown at the inception and is required of the firms to complete the project. Our staff has completed the actions in accordance with the policies and procedures adopted by the Board on May 7, 2009. This is for information only.

DIVISIONS 8-14		
Description of work:	2021 Planning and Design Engineering Services Consultant (PDSC) and General Engineering Services Consultant (GESC) LSC for Divisions 8-14	
Firm:	RK&K, Raleigh, NC	
Original Engineering Fee:	\$4,000,000.00	
Previous Supplemental Fee:	\$8,000,000.00	
Supplemental Fee:	\$10,000,000.00	
SPSF Utilization:	American Engineering Associates Southeast PA	
	5% / \$1,100,000.00	
DBE/MBE/SPSF Utilization:	Public Participation Partners LLC	
	1% / \$220,000.00	
SPSF Utilization:	Right of Way Consultants LLC	
	5% / \$1,100,000.00	

Description of work:	2021 Planning and Design Engineering Services Consultant (PDSC) and General Engineering Services Consultant (GESC) LSC for Divisions 8-14
Firm:	STV Engineers Inc, Douglassville, PA
Original Engineering Fee:	\$4,000,000.00
Supplemental Fee:	\$1,000,000.00
SPSF Utilization:	Exult Engineering PC
	2% / \$100,000.00
DBE/WBE/SPSF Utilization:	Richard Grubb and Associates Inc
	1% / \$50,000.00
DBE/MBE/SPSF Utilization:	Tech Engineering Group PLLC
	2.5% / \$125,000.00
DBE/WBE/SPSF Utilization:	Three Oaks Engineering Inc
	2% / \$100,000.00
Description of work:	2021 Planning and Design Engineering Services Consultant (PDSC) and General Engineering Services Consultant (GESC) LSC for Divisions 8-14
Firm:	TGS Engineers, Shelby, NC
Original Engineering Fee:	\$4,000,000.00
Previous Supplemental Fee:	\$1,000,000.00
Supplemental Fee:	\$2,000,000.00
SPSF Utilization:	Carolina Ecosystems Inc
	3% / \$210,000.00
SPSF Utilization:	Carolinas Geotechnical Group PLLC
	3% / \$210,000.00
SPSF Utilization:	Hinde Engineering Inc
	2% / \$140,000.00
DBE/MBE/SPSF Utilization:	MM/I and Associates LLC
	1% / \$70,000.00
DBE/WBE Utilization:	New South Associates Inc
	1% / \$70,000.00
SPSF Utilization:	Rice LLC
	2% / \$140,000.00
SPSF Utilization:	The Wooten Company
	2% / \$140,000.00

#### <u>Highway Operations - Roadside Environmental Unit</u>

After careful evaluation of the workload and schedules of the work that can be accomplished by our staff, it was determined necessary to employ private firms for Roadside Aesthetic Plan Design and related efforts on an as needed basis for various federal-aid and state funded projects to support the Roadside Environmental Unit. These contracts will expire three (3) years with one (1) possible one (1) year extension after the date of execution or after the contract amount has been depleted, whichever occurs first. Our staff has completed the actions for employing private firms in accordance with the policies and procedures adopted by the Board on May 7, 2009. This is for information only.

STATEWIDE	
Description of Work:	2023 NCDOT Roadside Aesthetics Limited Services Contract (LSC)
Firm:	McAdams Company, Raleigh, NC
Maximum Engineering Fee:	\$500,000.00
SPSF Utilization:	0%
Description of Work:	2023 NCDOT Roadside Aesthetics Limited Services Contract (LSC)
Firm:	Michael Baker Engineering Inc, Pittsburgh, PA
Maximum Engineering Fee:	\$500,000.00
SPSF Utilization:	100%
Description of Work:	2023 NCDOT Roadside Aesthetics Limited Services Contract (LSC)
Firm:	Stimmel Associated, PA, Winston-Salem, NC
Maximum Engineering Fee:	\$500,000.00
SPSF Utilization:	100%
Description of Work:	2023 NCDOT Roadside Aesthetics Limited Services Contract (LSC)
Firm:	Summit Design and Engineering Services PLLC, Hillsborough, NC
Maximum Engineering Fee:	\$500,000.00
SPSF Utilization:	0%
Description of Work:	2023 NCDOT Roadside Aesthetics Limited Services Contract (LSC)
Firm:	Surface 678, PA, Durham, NC
Maximum Engineering Fee:	\$500,000.00
SPSF Utilization:	0%

#### **Turnpike Authority**

The following is a supplemental contract to a previous contract approved by the Board with the same engineering firm. This supplemental contract was necessary due to approved additional work that was unknown at the inception and is required of the firm to complete the project. Our staff has completed the actions in accordance with the policies and procedures adopted by the Board on May 7, 2009. This is for information only.

DIVISION 10	
Description of work:	STIP Projects I-5718 and U-6103 in
·	Mecklenburg County
Firm:	RS&H Architects Engineers Planners Inc,
	Jacksonville, FL
Original Engineering Fee:	\$4,000,000.00
Previous Supplemental Fee:	\$750,000.00
Previous Supplemental Fee:	\$2,000,000.00
Previous Supplemental Fee:	\$5,000,000.00
Supplemental Fee:	\$5,000,000.00
Supplemental Time:	Two (2) Year Time Extension
DBE/WBE/ SPSF Utilization:	Three Oaks Engineering Inc
	6.5% / \$1,088,750.00
SPSF Utilization:	Hinde Engineering Inc
_	1% / \$167,500.00
SPSF Utilization:	Clearbox Forecast Group PLLC
	1% / \$167,500.00

END of ITEM D.

#### NCDOT APRIL 2023 BOARD OF TRANSPORTATION AGENDA Secondary Road Improvement Projects (Highway and Trust Funds)

According to G.S. 143B-350(g), the Board is requested to concur with staff recommendations and delegate authority to the Secretary to approve funds for Secondary Road Improvement projects

#### **Projects to Decrease funds and close:**

Division & County	Secondary Road Number & Name	Project Description	Amount
Division 2 Beaufort Co.	SR 1908 Muddy Creek Road	Grade, drain, base and pave. Reduce funds and close; this project is being deleted because the necessary right-of- way is not available. WBS 2C.007126	(\$478,734.38)
Division 2 Carteret Co.	SR 1317 Jonaquins Creek Road	Grade, drain, base and pave. Reduce funds and close; this project is being deleted because the necessary right-of- way is not available. WBS 2C.016062	(\$303,571.43)
Division 2 Lenoir Co.	SR 1708 Hugo Church Road	Grade, drain, base and pave. Reduce funds and close; this project is being deleted because the necessary right-of- way is not available. WBS 2C.054068	(\$380,458.29)

#### **Projects to Increase funds and close:**

Division & County	Secondary Road Number & Name	Project Description	Amount
Division 7 Orange Co.	SR 1957 Gold Mine Road	Grade, drain, base and pave. Increase funds and close. WBS 7C.068111	\$9,599.57

#### NCDOT APRIL 2023 BOARD OF TRANSPORTATION AGENDA Secondary Road Improvement Projects (Highway and Trust Funds)

#### **Projects to Increase funds:**

Division & County	Secondary Road Number & Name	Project Description	Amount
Division 2 Craven Co.	SR 1354 Gethsemane Church Road	Grade, drain, base and pave. Increase funds. WBS 2C.025082	\$1,340,000.00
Division 2 Greene Co.	SR 1208 Sutton Road	Grade, drain, base and pave. Increase funds. WBS 2C.040039	\$319,665.45
Division 5 Granville Co.	SR 1409 Conway Elliott Road	Grade, drain, base and pave. Increase funds. WBS 5C.039062	\$250,739.85
Division 14 Clay Co.	SR 1145 Coker Road	Grade, drain, base and pave. Increase funds. WBS 14C.022055	\$15,000.00

#### **Item E Summary:**

0	Projects to Establish Funds	\$0.00
4	Projects to Increase Funds	\$1,925,405.30
1	Projects to Increase and Close	\$9,599.57
0	Projects to Decrease Funds	\$0.00
3	Projects to Decrease and Close	(\$1,162,764.10)

#### Additions to the State Highway System:

County	Petition Number	Length Added (Miles)	Description and/or Subdivision	Date of Report
<b>Division 1</b> Perquimans	52707	0.36 0.42 0.22 0.07	Cedarwood Village Cedarwood Boulevard Mulberry Lane Magnolia Trail Oakwood Court	12/18/22
<b>Division 3</b> Brunswick	52708	0.59	Airport Road	2/16/23
<b>Division 4</b> Johnston	52709	0.40 0.10 0.07	Beaver Falls Beaver Tavern Drive Falling Leaf Lane Fall Bridge Circle	2/9/23
Johnston	52710	0.14	<b>Eaglechase</b> Feather Drive	1/25/23
Johnston	52711	0.30	<b>Heritage Ridge</b> Muscadine Way	1/19/23
Johnston	52712	0.06 0.21 0.39	<b>Highland Crossing</b> Highland Crossing Way E Odell Lane W Odell Lane	1/9/23
Johnston	52713	0.13 0.13	<b>Mason Pointe East</b> Mason Landing Drive Wyatt Drive	1/24/23
Wayne	52714	0.08 0.06 0.08 0.18	Magnolia East Wendy Way West Wendy Way Debbie Drive Askew Place	1/6/23
<b>Division 5</b> Granville	52715	0.46	Rangewood Shonele Lane	12/14/22
Wake	52716	0.09 0.15 0.08	Beachwood Park Charles Street Ann Avenue Shirley Street	2/13/23

#### Additions to the State Highway System:

County	Petition Number	Length Added (Miles)	Description and/or Subdivision	Date of Report
Division 5 (Continued)				
Wake	52717	0.02	<b>Brandywine</b> Extend SR 1725, Deerwood Place	12/16/21
Wake	52718	0.51	Extend SR 6108, Judd Parkway	12/16/22
<b>Division 7</b> Guilford	52719	0.07 0.22	<b>A.J. Norman</b> Four Cedars Drive Rabbit Hollow Road	4/7/22
Guilford	52720	0.12 0.20	<b>North Ridge</b> Extend SR 4676, Poplar Bluff Drive Backridge Drive	2/24/22
Guilford	52721	0.52	<b>Thacker Farms</b> Thacker Farms Way	8/31/22
<b>Division 9</b> Davidson	52722	0.45 0.17	<b>Magnolia Ridge</b> Magnolia Way Sweet Bay Lane	10/13/23
Davidson	52723	0.12	<b>Sedona</b> Sand Hill Drive	7/13/22
Davidson	52724	0.07	<b>Willoughby</b> Willoughby Place	6/18/22
Division 10				
Cabarrus	52725	0.40 0.06 0.28 0.04	Fieldstone Fairmead Drive Fox Meadow Court Ivy Springs Lane Fairmead Drive Entrance	4/4/22
Union	52726	0.30 0.15 0.11	Cavaillon Cavaillon Drive Perry Pond Drive Pensco Pond Court	10/31/22
Union	52727	0.45 0.08	Crooked Creek Estates Extend SR 1516, Sustar Drive Extend SR 3727, Gwen Hartis Court	3/10/22

#### Additions to the State Highway System:

County	Petition Number	Length Added (Miles)	Description and/or Subdivision	Date of Report
Division 10 (Continued) Union	52728	0.25	Waxhaw Estates Jewel Drive	5/2/22
<b>Division 12</b> Catawba	52729	0.50 0.31	Wyn Swept Cayton Drive North Wynswept Drive	2/20/23
Lincoln	52730	0.09 0.42	Fox Chase Swift Fox Lane Island Fox Lane	2/20/23

#### Abandonments from the State Highway System:

County	Petition Number	Length Abandoned (Miles)	Description and/or Subdivision	Date of Report
<b>Division 4</b> Johnston	52731	0.18	Portion of SR 2815, Bear Farm Road Retain 0.43 miles	5/16/22
Nash	52732	0.11	Portion of SR 1822, Beckwith Road Retain 0.04 miles	12/7/22
Nash	52733	0.11	SR 1333, Webbs Mill Road Retain 0.00 miles	12/7/22
Nash	52734	0.56	SR 1419, Wheeless Road Retain 0.00 miles	12/7/22
<b>Division 8</b> Moore	52735	0.06	Portion of SR 1813, James H. Road Retain 0.76 miles	4/24/20
<b>Division 9</b> Davidson	52736	0.19	SR 3160, Leggett & Platt Road Retain 0.00 miles	1/5/23
<b>Division 11</b> Caldwell	52737	0.30	Portion of SR 1703, Laxton Road Retain 0.91 miles	6/2/22

Number of roads petitioned for addition – 48 Number of roads petitioned for abandonment - 7

#### **Corrections to the State Highway System:**

County Buncombe	Requested Action Petition 52705 incorrectly added East Frederick Law Olmsted Way for 0.92 miles. The correct distance is 0.85 miles. This correction is retroactive to March 2, 2023.
Guilford	Petition 44498 extended Elmont Road (SR 2721) for 0.16 miles. The correct distance is 0.08 miles. This correction is retroactive to July 7, 2000.
Guilford	The 1954 petition added Elmont Road (SR 2721) for 0.25 miles. The correct distance is 0.22 miles. This correction is retroactive to April 29, 1954.
Sampson	A 1955 petition added Industrial Drive (SR 1834) for 0.7 miles. The correct distance is 0.62 miles. This correction is retroactive to March 31, 1955.

#### NCDOT APRIL 2023 BOARD OF TRANSPORTATION AGENDA Funds Request

Division-wide Small Construction, Statewide Contingency, Public Access, Economic Development, High Impact/Low Cost

According to Executive Order No. 2 and G.S. 143B-350(g), the Board is requested to concur with staff recommendation and delegate authority to the Secretary to approve funds for specific Division-wide Small Construction / Statewide Contingency projects.

Division & County	Project Description	Fund Type	Amount
Division 1 Bertie	WBS 80109 Upgrade Pearl Street and Bell Street (nonsystem) to accommodate truck traffic serving a new industrial facility in Aulander. Decrease funds	Economic Development TOTAL	(\$100,000.00) (\$100,000.00)
Division 1 Camden Pasquotank	WBS 48966.3.1 Spot Safety project SS-6001E: Install safety improvements at US 17 and SR 1251 (Morgan's Corner Road). Additional funds are needed to complete improvements at SR 1353 (Hassell Road) and US 158 just east of Morgan's Corner Road. Increase funds	Small Construction TOTAL	\$50,000.00 \$50,000.00
Division 1 Tyrrell	WBS 80121 Install right turn lane and widen radius to accommodate large vehicles at US 64 and NC 94 in Columbia. Establish funds	High Impact/ Low Costs TOTAL	\$748,405.17 \$748,405.17
Division 2 Pitt	WBS 50777 Install intersection improvements at Mall Drive and US 264 Alternate (Greenville Boulevard) in Greenville. Establish funds	Small Construction TOTAL	\$16,500.00 \$16,500.00
Division 4 Nash	WBS 80071 Install left turn lane at SR 1544 (Halifax Road) and Ketch Point Drive in Rocky Mount. Increase funds	High Impact/ Low Costs TOTAL	\$70,905.53 \$70,905.53

## NCDOT APRIL 2023 BOARD OF TRANSPORTATION AGENDA Funds Request

## Division-wide Small Construction, Statewide Contingency, Public Access, Economic Development, High Impact/Low Cost

Division & County	Project Description	Fund Type	Amount
Division 4 Johnston	WBS 80074 Install intersection improvements at US 70 and SR 1553 (Shotwell Road) in Clayton. Increase funds	High Impact/ Low Costs Small Const TOTAL	\$940,000.00 \$125,000.00 \$1,065,000.00
Div 7 & 8 Guilford Randolph Chatham Lee	WBS 50790 Install "Future I-685" signs along US 421 from I-85 in Guilford County to US 421 Business in Lee County. Establish funds	Contingency TOTAL	\$25,000.00 \$25,000.00
Division 9 Davidson	WBS 50795 Preliminary engineering and design for Project Gemini. Construct access road north of SR 1254 (Brown Street) and improve SR 1104 (Old Linwood Road) to accommodate new Siemens Mobility Site. Establish funds	Economic Development TOTAL	\$100,000.00 \$100,000.00
Division 13 Buncombe	WBS 47875 Install turn lanes at SR 3503 (Overlook Road) and US 25 (Hendersonville Road). Increase funds	Small Construction TOTAL	\$125,000.00 \$125,000.00
Division 13 Buncombe	WBS 50794 Install right turn lane on NC 112 (Sardis Road) at SR 3412 (Sand Hill Road). This request is pending consultation per North Carolina General Statute 136-11.1. Establish funds	High Impact/ Low Costs TOTAL	\$485,000.00 \$485,000.00
Division 14 Transylvania	WBS 44883 Install turn lane on US 64 serving Brevard Academy in Brevard. Increase funds	High Impact/ Low Costs TOTAL	\$12,000.00 \$12,000.00

## NCDOT APRIL 2023 BOARD OF TRANSPORTATION AGENDA Funds Request

## Division-wide Small Construction, Statewide Contingency, Public Access, Economic Development, High Impact/Low Cost

Division & County	Project Description	Fund Type	Amount
Division 14 Transylvania	WBS 47850 Reconstruct and resurface SR 1116 (North Country Club Road) from US 64 to Woodland Terrace. Increase funds	High Impact/ Low Costs TOTAL	\$736,752.38 \$736,752.38
Division 14 Swain	WBS 14C.087074 Stabilize roadway embankment and install shoulder and drainage improvements along SR 1147 (East Alarka Road) from SR 1140 (Alarka Road) to end of state maintenance. Increase funds	Small Construction TOTAL	\$30,000.00 \$30,000.00
Division 14 Jackson	WBS 44983 Widen and install improvements along SR 1336 (Monteith Gap Road) and SR 1337 (Ledbetter Road) in Cullowhee. This work will be completed in conjunction with the replacement of Bridge #159 over Cullowhee Creek (17BP.14.R.212). Increase funds	High Impact/ Low Costs TOTAL	\$400,000.00 \$400,000.00
Division 14 Haywood	WBS 47851 Realign intersection at US 276 (Pigeon Road) and SR 1924 (Sonoma Road). Increase funds	High Impact/ Low Costs TOTAL	\$28,000.00 \$28,000.00
Division 14 Haywood	WBS 47854 Improve right turn radius at NC 215 and SR 1876 (Sonoma Road). Increase funds	High Impact/ Low Costs TOTAL	\$13,000.00 \$13,000.00
Division 14 Henderson	WBS 47417 Construct access road and install road improvements on SR 1819 (Mills Street) to accommodate new industry. Increase funds	High Impact/ Low Costs TOTAL	\$60,000.00 \$60,000.00

#### NCDOT APRIL 2023 BOARD OF TRANSPORTATION AGENDA Funds Request

### Division-wide Small Construction, Statewide Contingency, Public Access, Economic Development, High Impact/Low Cost

Division & County	Project Description	Fund Type	Amount
Division 14 Henderson	WBS 47849 Preliminary engineering to install right turn lane and drainage improvements at US 25 (Asheville Highway) and SR 1503 (North Main Street) in Hendersonville. Construction will be completed under Spot Mobility project SM-6114C Increase funds	High Impact/ Low Costs TOTAL	\$6,000.00 \$6,000.00
Division 14 Henderson	WBS 49602 Preliminary engineering and bid preparation associated with extending SR 1970 (Commercial Boulevard). Construction and utility relocations will be completed under STIP Project: HA-0003. Increase funds	Small Construction TOTAL	\$95,000.00 \$95,000.00
Division 14 Graham	WBS 50796 Stabilize, widen and pave a 0.25-mile segment of SR 1115 (Little Snowbird Road) extending up a steep section known as Cook Hill. Establish funds	Contingency TOTAL	\$250,000.00 \$250,000.00
Statewide	WBS 72.2000 Paving school bus driveways and stabilizing parking areas at public schools [N.C.G.S. 136-18(17)] Increase funds	Public Access TOTAL	\$67,593.75 \$67,593.75

**Summary: 21 Projects** 

High Impact/Low Cost Commitment \$3,500,063.08
Small Construction Commitment \$441,500.00
Contingency Commitment \$275,000.00
Economic Development Commitment \$0.00
Public Access Commitment \$67,593.75
TOTAL: \$4,284,156.83

#### **NCDOT April Board of Transportation Agenda**

#### **Public Transportation Program**

<u>Division</u>	Project Number	<u>Capital</u>	Estimated Project	ct Cost
01	24-CT-023	CHOANOKE PUBLIC TRANSPORTATION AUTHORITY FY24 Capital Program 5339 & 5311 Capital purchase: Replace vehicles, (3) 20' Light Transit Vehicle w/wheelchair lift-Replacement; (3) Vehicle Lettering <(>&<)> Logos; Other Capital, (2) Four drawer legal fireproof file cabinets, (1) Four drawer lateral fireproof file cabinets, (1) Kyocera Copier, and Vehicle Spare parts including, (3) Converters, (3) Alternators, (3) Fuel sender and pump, (1) Engine, (1) Transmission; (20) Vehicle Batteries Application Number: 1000016698	\$436,729.00 \$349,383.00 \$43,672.00 \$43,674.00	Federal State
01	24-CT-005	ALBEMARLE REGIONAL HEALTH SERVICES FY24 Capital Program 5339 & 5311 Capital Purchases: Replace Vehicles, (2) -25' Light Transit Vehicle w/Wheelchair Lift - Replacement; (1) -22' Light Transit Vehicle w/Wheelchair Lift-Replacement; (3) Lettering logos; Other Capital (4) Jack Stands; (4) Propane Conversion Kits Application Number: 1000016967	\$452,324.00 \$361,859.00 \$45,232.00 \$45,233.00	Federal State
01	24-CT-025	HYDE COUNTY NON-PROFIT PRIVATE TRANSPORTATION CORP FY24 Capital Program 5339 & 5311 Capital Purchases: Other Capital (1) Camera Application Number: 1000016973	\$29,510.00 \$23,608.00 \$2,951.00 \$2,951.00	Federal State
01	24-CT-028	MARTIN COUNTY FY24 Capital Program 5339 & 5311 Other Capital (2) Office Desk with Return; (1) Office Bookshelf; (1) Network Color Printer-Expansion; (1) Large Television; (1) Television Stand (1) Building Security System; (2) Building Surveillance Cameras Application Number: 1000017113	\$25,920.00 \$20,736.00 \$2,592.00 \$2,592.00	Federal State
01	24-CT-048	COUNTY OF DARE FY24 Capital Program 5339 & 5311 Capital Purchases: Replace Vehicles, (1) Raised Roof Van w/Lift -Replacement; (1) Lettering Logos; Other Capital (1) Safety Guard Arm; (2) Vehicle Security/Surveillance Equipment System Application Number: 1000016890	\$102,838.00 \$82,270.00 \$10,283.00 \$10,285.00	Federal State
01	24-39-066	WASHINGTON COUNTY FY24 Capital Program 5339 & 5311 Capital Purchases: Replace Vehicles, (1) 20' Light Transit Vehicle w/Wheelchair Lift -Replacement; (1) 25' Light Transit Vehicle w/Wheelchair lift -Replacement; (2) Lettering Logos Application Number: 1000016867	\$271,800.00 \$217,440.00 \$27,180.00 \$27,180.00	Federal State

			9	2 01 13
01	24-CT-067	GATES COUNTY CLERK OF SUPERIOR COURT FY24 Capital Program 5339 & 5311 Capital Purchases: Replace Vehicles, (1) Raised Roof Van - Side Entry, No lift - Replacement; (1) Raised Roof Van w/Lift - Replacement; (2) -Vehicle Lettering Logos Application Number: 1000016715	\$182,200.00 \$145,760.00 \$18,220.00 \$18,220.00	Federal State
02	24-CT-017	BEAUFORT COUNTY DEVELOPMENTAL CENTER, INC. FY24 Capital Program 5339 & 5311 Capital purchase: Replace vehicles, (1) -20' Light Transit Vehicle-Replacement; (2) -20' Light Transit Vehicle w/wheelchair lift-Replacement; (2) -22' Light Transit Vehicle w/wheelchair lift-Replacement; (5) -Vehicle Lettering Logos; Other Capital (5) – Mobile Radio Units Installed in Vehicles-New; (5) Four-Camera Surveillance Systems for Vehicles. Application Number: 1000016899	\$676,600.00 \$541,280.00 \$67,660.00 \$67,660.00	Federal State
02	24-CT-029	CRAVEN COUNTY DBA CARTS FY24 Capital Program 5339 & 5311 Capital Purchases: Replace Vehicles, (4) -20' Light Transit Vehicle w/Wheelchair lift - Replacement; (4) -Vehicle Lettering Logos; Other Capital (1) -Radio Base Station -Replacement; (2) - Hand-held Radio Unit -Replacement; (4) -Vehicle Security/ Surveillance Equipment-Replacement; (4) -Personal Computer System -Replacement Application Number: 1000016873	\$539,025.00 \$431,220.00 \$53,902.00 \$53,903.00	Federal State
02	24-CT-034	LENOIR COUNTY FY24 Capital Program 5339 & 5311 Capital purchase: Replace vehicles, (4) - Raised Roof Van w/ wheelchair lift-Replacement; (5) -22' Light Transit Vehicle w/ wheelchair lift-Replacement; (9) -Vehicle Lettering Logos. Application Number: 1000016849	\$1,063,500.00 \$850,800.00 \$106,350.00 \$106,350.00	Federal State
02	24-CT-054	CARTERET COUNTY FINANCE OFFICER FY24 Capital Program 5339 & 5311 Capital Purchases: Replace Vehicles, (1) - Raised Roof Van Side Entry w/No lift-Replacement; (2) -25' Light Transit Vehicle w/ Wheelchair Lift-Replacement; (1) - Minivan/Crossover- Replacement; (1) -22' Light Transit Vehicle w/Wheelchair lift- Replacement; (5) -Lettering <(>&<)> Logo; Other Capital (4) - Propane Conversion kits; (20) -Mobile Data Devices - Tablets - Replacement; (1) -Surveillance Equipment System Upgrade (15 Cameras) Application Number: 1000016754	\$667,802.00 \$534,241.00 \$66,780.00 \$66,781.00	Federal State
02	24-CT-059	GREENE COUNTY FY24 Capital Program 5339 & 5311 Capital purchase: Replace vehicle, (1) - Raised Roof Van w/lift - Replacement Application Number: 1000016978	\$96,000.00 \$76,800.00 \$9,600.00	Federal State

			- ago	3 01 13
02	24-39-064	PITT COUNTY FINANCE LF FY24 Capital Program 5339 & 5311 Capital purchase: Replace vehicles, (1) -20' Light Transit Vehicle w/wheelchair lift-Replacement; (5) Raised Roof Van w/wheelchair lift-Replacements Application Number: 1000016989	\$610,000.00 \$488,000.00 \$61,000.00 \$61,000.00	Federal State
03	24-RC-055	ONSLOW UNITED TRANSIT SYSTEM INC FY24 Capital Program 5339 & 5311 Capital Purchases: Replace Vehicles, (3) 22' Light Transit Vehicle w/Wheelchair lift - Replacement; (3) Lettering Logos; Other Capital (3) Personal Computer Systems Application Number: 1000016772	\$411,774.00 \$0 \$370,596.00 \$41,178.00	Federal State
03	24-CT-012	DUPLIN COUNTY TRANSPORTATION DEPARTMENT FY24 Capital Program 5339 & 5311 Capital purchase: Replace vehicles, (2) - Raised Roof Van w/ wheelchair lift-Replacement; (5) -22' Light Transit Vehicle w/ wheelchair lift-Replacement; Other Capital (2) Guest Chairs; (2) Bariatric Guest Chairs; (1) Seated Height Leg for Kitchen Table; (1) Polymer Chair for Kitchen (4 ct); (1) Non Ganging Chair Glides; (1) Kitchen Table Top; (1) Driver Room Desk Shell; (1) Office Desk; (1) Lateral File; (6) Office Chairs; (5) Left Return Desk; (1) Bookcase; (1) Credenza; (1) Base for Office Table; (1) Round Office Table; (6) Guest Chairs; (1) Director Chair; (5) Lateral File; (4) Office Desk; (4) Office Lateral File; (4) Bookcase Hutch; (8) Office Guest Chairs (4) Lectern Metal Parts; (16) Power Base In-Feed; (16) Power Jumper 3 FT; (16) Pop Up Ports; (1) Lectern; (16) Conference Room Tables; (48) Conference Room Chairs; (1) Installation Labor; (1) Touch Monitor; (1) Videoconferencing Camera; (1) Wall Display; (1) Optiplex Computer for Smartboard; (1) Projector; (2) Bus Stop Signs. Application Number: 1000017019	\$272,264.00 \$217,811.00 \$27,226.00 \$27,227.00	Federal State
03	24-CT-045	SAMPSON COUNTY DBA SAMPSON AREA TRANSPORTATION FY24 Capital Program 5339 & 5311 Capital Purchases: Other Capital (11) Propane conversion kits; (11) Lettering Logos; (2) Micro Portable Project/Laptop; Facility - Propane Fueling Infrastructure Application Number: 1000016721	\$165,062.00 \$132,049.00 \$16,506.00 \$16,507.00	Federal State
03	24-39-069	PENDER ADULT SERVICES, INC. FY24 Capital Program 5339 & 5311 Capital Purchases: Replace Vehicles, (1) Raised Roof Van w/Lift -Replacement Application Number: 1000017111	\$96,000.00 \$76,800.00 \$9,600.00 \$9,600.00	Federal State
03	24-CT-071	SCOTLAND COUNTY FY24 Capital Program 5339 & 5311 Capital Purchases: Replace Vehicles, (1) 20' Light Transit Vehicle w/Wheelchair Lift -Replacement; (1) Lettering Logos; Other Capital (1) Vehicle Security/Surveillance Equipment; (2) Personal Computer System -Replacement Application Number: 1000017035	\$135,156.00 \$108,124.00 \$13,515.00 \$13,517.00	Federal State

			Page 4 of 1
04	24-RC-039	COMMUNITY AND SENIOR SERVICES OF JOHNSTON COUNTY FY24 Capital Program 5339 & 5311 Capital purchase: Replace vehicles, (2) -25' Light Transit Vehicle w/wheelchair lift-Replacement; (4) - Raised Roof Van w/ wheelchair lift-Replacement; (4) -22' Light Transit Vehicle w/ wheelchair lift-Replacement; (10) -Vehicle Lettering Logos; Other Capital: Shop Equipment including: (1) Ford IDS VCMM Advanced Diagnostic Kit; (1) OTC Strut Spring Compressor; (1) Ranger Brake Lathe; (1) Hotsy 851 Pressure Washer; (6) Two-Way Radio Installed in Vehicle; Other Advanced Technology including: (1) Server Daily Back up (annual); (1) Antivirus License (annual). Application Number: 1000016729	\$1,250,896.00 Total \$0 Federa \$1,125,805.00 State \$125,091.00 Local
04	24-CT-001	CITY OF WILSON FY24 Capital Program 5339 & 5311 Capital purchase: - Other Capital (1) -Desk Chair; (1) Lateral File Cabinet; (1) – Laptop-Replacement; (2) Personal Computers-Replacement; (1) Non-network Printer-Replacement. Application Number: 1000017003	\$7,714.00 Total \$6,171.00 Federa \$771.00 State \$772.00 Local
04	24-CT-035	WILSON COUNTY FY24 Capital Program 5339 & 5311 Capital purchase: Replace vehicles, (2) - Raised Roof Van w/ wheelchair lift-Replacement; (1) - Minivan / Crossover- Replacement with Option: Accessible Minivan compliant with ADA; (1) -Vehicle Lettering Logos; Other Capital (2) -Vehicle Wrap Application Number: 1000016725	\$285,100.00 Total \$228,080.00 Federa \$28,510.00 State \$28,510.00 Local
04	24-CT-043	CITY OF ROCKY MOUNT TAX COLLECTOR FY24 Capital Program 5339 & 5311 Capital purchase: Replace vehicles, (13) - Raised Roof Van w/ wheelchair lift-Replacement; (13) -Vehicle Lettering Logos Application Number: 1000016900	\$1,251,900.00 Total \$1,001,520.00 Federa \$125,190.00 State \$125,190.00 Local
04	24-RC-047	GOLDSBORO WAYNE TRANSPORTATION AUTHORITY FY24 Capital Program 5339 & 5311 Capital purchase: Replace vehicles, (5) -20' Light Transit Vehicle w/wheelchair lift-Replacement; (1) -22' Light Transit Vehicle w/ wheelchair lift-Replacement; (6) -Vehicle Lettering Logos Application Number: 1000017012	\$795,800.00 Total \$0 Federa \$716,220.00 State \$79,580.00 Local
05	24-CT-030	KERR AREA TRANSPORTATION AUTHORITY FY24 Capital Program 5339 & 5311 Capital purchase: Replace vehicles, (12) -20' Light Transit Vehicle w/wheelchair lift-Replacement; (12) -Vehicle Lettering Logos Application Number: 1000016968	\$1,572,000.00 Total \$1,257,600.00 Federa \$157,200.00 State \$157,200.00 Local
05	24-RC-063	WAKE COUNTY FINANCE OFFICE FY24 Capital Program 5339 & 5311 Capital purchase: Replace vehicles, (2) - Raised Roof Van w/lift-Replacement; (2) -Vehicle Lettering Logos Application Number: 1000017010	\$195,000.00 Total \$0.00 Federa \$175,500.00 State \$19,500.00 Local

	T			5 01 13
05	24-CT-083	PERSON COUNTY  EV34 Capital Program 5330 % 5311	\$325,000.00	Total
		FY24 Capital Program 5339 & 5311 Capital purchase: Replace vehicles, (1) -20' Light Transit Vehicle	\$260,000.00	Federal
		w/wheelchair lift-Replacement; (2) - Raised Roof Van w/	\$32,500.00	State
		wheelchair lift-Replacement; (3) -Vehicle Lettering Logos Application Number: 1000016744	\$32,500.00	Local
06		COLUMBUS COUNTY DBA COLUMBUS COUNTY	\$260,980.00	Total
	24-39-076	TRANSPORTATION	\$208,784.00	
		FY24 Capital Program 5339 & 5311 Capital Purchases: Replace vehicles, (2) -20' Light Transit	\$26,098.00	State
		Vehicles w/Wheelchair Lift-Replacement; (2) -Vehicle Lettering Logos Application Number: 1000016717	\$26,098.00	Local
06	24-CT-040	HARNETT COUNTY	\$405,973.00	Total
	FY24 Capital Program 5339 & 5311		\$324,778.00	
		Capital Purchases: Replace Vehicles, (3) Raised Roof Vans -	\$40,597.00	
	Side Entry, No lift -Replacement; (1) 20' Light Transit Vehicle w/Lift - Replacement; Other Capital (1) Electric Gate Operators Application Number: 1000016753	\$40,598.00		
06	24-CT-074	ROBESON COUNTY	\$272,000.00	Total
	_, _,	FY24 Capital Program 5339 & 5311	\$217,600.00	
		Capital Purchases: Replace Vehicles, (1) 20' Light Transit	\$27,200.00	
		Vehicle w/Wheelchair Lift -Replacement; (1) 25' Light Transit Vehicle w/Wheelchair lift -Replacement; (2) Lettering Logos	\$27,200.00	
		Application Number: 1000016868	Ψ21,200.00	Local
07	24-39-050	CHATHAM TRANSIT NETWORK	\$1,139,500.00	Total
		FY24 Capital Program 5339 & 5311	\$911,600.00	
		Capital purchase: Replace vehicles, (8) -20' Light Transit Vehicle w/wheelchair lift -Replacement; (1) - Raised Roof Van w/lift-	\$113,950.00	
		Replacement; (5) -Vehicle Lettering <(>&<)> Logos. Application Number: 1000016778	\$113,950.00	Local
07	24-CT-058	AGING DISABILITY & TRANSIT SERVICES OF ROCKINGHAM	\$864,000.00	Total
		FY24 Capital Program 5339 & 5311	\$691,200.00	
		Capital purchase: Replace vehicles, (9) Raised Roof Van w/lift Replacement.	\$86,400.00	
		Application Number: 1000016767	\$86,400.00	
00		DANIDOLDIL CENIOD ADLILTO ACCOCIATION INC		
08	24-39-073	RANDOLPH SENIOR ADULTS ASSOCIATION INC FY24 Capital Program 5339 & 5311	\$396,800.00	
		Capital purchase: Replace vehicles, (2) 20' Light Transit Vehicle	\$317,440.00	
		w/wheelchair lift (Replacement), (1) 22' Light Transit Vehicle w/	\$39,680.00	
		wheelchair lift (Replacement), (3) Vehicle Lettering Logos Application Number: 1000016740	\$39,680.00	Local
08	24-CT-075	RICHMOND INTERAGENCY TRANSPORTATION, INC.	\$207,780.00	Total
		FY24 Capital Program 5339 & 5311	\$166,224.00	
		Capital Purchases: Replace Vehicles, (2) Raised Roof Vans w/ Lift -Replacement; (2) Lettering Logos; Other Capital (2) Propane	\$20,778.00	
		Conversion Kits Application Number: 1000016896	\$20,778.00	

			i ago	00113
08	24-39-061	COUNTY OF LEE FY24 Capital Program 5339 & 5311 Capital purchase: Replace vehicles, (2) -20' Light Transit Vehicle w/wheelchair lift -Replacement; (2) -Vehicle Lettering and Logos. Application Number: 1000016912	\$261,144.00 \$208,915.00 \$26,114.00 \$26,115.00	Federal State
08	24-RC-062	MOORE COUNTY FY24 Capital Program 5339 & 5311 Capital purchase: Replace vehicles, (1) -20' Light Transit Vehicle w/wheelchair lift-Replacement; (1) - 20' Light Transit Vehicle w/ wheelchair lift-Replacement; (2) -Vehicle Lettering Logos; Other Capital (4) Office/computer desk chairs; Advanced Technology (1) CTS Scheduling Software; (17) Mobile Data Devices (Tablets) –	\$250,111.00 \$0 \$225,096.00 \$25,012.00	Federal State
08	24-CT-078	Expansion. Application Number: 1000016770  HOKE COUNTY FY24 Capital Program 5339 & 5311	\$477,328.00	Total
		Capital purchase: replace vehicles, (1) 25' Light Transit Vehicle	\$381,862.00	Federal
		w/wheelchair lift (replacement) (1) Bike Rack, (1) 22' Light Transit	\$47,732.00	State
		Vehicle w/wheelchair lift (Replacement) (1) Bike Rack, (1) Storage Cabinet, (20) Training Tables, (1) Office Shredder <(>&<)> Copier, (1) Radio base station(Replacement), (22) Mobile Radio Unit (replacement), (2) Hand-held Radio unit, (19) Fareboxes, (2) Fareboxes (Replacement), (2) Vehicle Lettering and logos, (1) CTS software upgrade, (21) Wi-fi and on time video upgrade, (1) Projector, (7) Personal Computer (Replacement), (5) Microsoft office STD License, (12) Telephone systems, (1) Building Surveillance Equipment Application Number: 1000017059	\$47,734.00	Local
09	24 CT 026	DAVIDSON COUNTY		
09	24-01-020	24-CT-026 DAVIDSON COUNTY FY24 Capital Program 5339 & 5311	\$140,000.00	
		Capital Purchase: Replace Vehicles, (1) 25' Light Transit Vehicle	\$112,000.00	
		w/wheelchair lift- Replacement	\$14,000.00	
		Application Number: 1000016877	\$14,000.00	Local
09	24-CT-037	ROWAN COUNTY FINANCE DEPARTMENT	¢4 062 975 00	Total
		FY24 Capital Program 5339 & 5311	\$1,062,875.00 \$850,300.00	
		Capital Purchase: Replace Vehicles, (11) Raised Roof Van w/lift-	\$106,287.00	
		Replacement; (11) Vehicle Lettering and Logos Application Number: 1000016895	\$106,288.00	
		111	Ţ.00,200.00	
09	24-CT-041	ALAMANCE COUNTY TRANSPORTATION AUTHORITY	\$481,795.00	Total
		FY24 Capital Program 5339 & 5311	\$385,436.00	
		Capital Purchase: Replace Vehicles, (1) 20' Light Transit Vehicle w/lift-Replacement, (2) 25' Light Transit Vehicles w/Wheelchair	\$48,179.00	State
		lift- Replacement, (2) Engine Transmission, (3) Propane Kits, (3)-Vehicle Lettering Logos Application Number: 1000016894	\$48,180.00	
10	24-CT-038	STANLY COUNTY	<b>#005.000.00</b>	Tatel
	27 01 000	FY24 Capital Program 5339 & 5311	\$265,900.00	
		Capital Purchase: Replace Vehicles, (1) 20' Light Transit Vehicle	\$212,720.00	
		w/wheelchair lift- Replacement, (1) 22' Light Transit Vehicle w/ Wheelchair lift- Replacement, (2) Vehicle Lettering and Logos Application Number: 1000016755	\$26,590.00 \$26,590.00	

	1		ı ugu	9 7 01 13
10	24-RC-089	UNION COUNTY FINANCE DEPARTMENT FY24 Capital Program 5339 & 5311 Capital purchase: Replace vehicles, (4) 20' Light Transit Vehicle w/wheelchair lift-Replacement; (2) 20' Light Transit Vehicle w/o wheelchair lift-Replacement; (3) Raised roof vans - replacement; (9) low-emission vehicle engines for replacement vehicles; (9) - Vehicle Lettering Logos Application Number: 1000016839	\$1,131,831.00 \$0 \$1,018,644 \$113,187.00	Federal State
10	24-CT-011	ANSON COUNTY FINANCE DEPARTMENT FY24 Capital Program 5339 & 5311 Capital purchase: Replace vehicles, (2) -20' Light Transit Vehicle Replacement; (1) Replacement Minivan/Crossover; (3) Vehicle Lettering Logos; Other Capital (4) Radio Base Stations - replacement; (15) Mobile Units - replacements; Replacement (2) Hand-held Radio Units Application Number: 1000016987	\$311,045.00 \$248,836.00 \$31,104.00 \$31,105.00	Federal State
11	24-AD-006	WILKES TRANSPORTATION AUTHORITY FY24 Capital Program 5339 & 5311 Capital purchase: Replacement vehicles, (2) Raised Roof Van w/lift (Replacement) - Side entry; rear fully automatic interior lift, (1) - Minivan / Crossover (Replacement) - Small vehicle; standard production vehicle, (3) - Vehicle Lettering/Logos Application Number: 1000017034	\$254,300.00 \$203,440.00 \$25,430.00 \$25,430.00	Federal State
11	24-CT-007	APPALCART FY24 Capital Program 5339 & 5311 Capital Purchase: Replacement vehicles, (2) 20' Light Transit Vehicle w/wheelchair lift (Replacement); Other Capital: Vehicle Spare Parts, (1) Van Transmission, (10) Bus Windshields, (5) Bus Drag Link, (1) Bus Radiator, (2) Bus Seats, (2) Alternator, (10) Seat Cushions, (5) Bus Voltage Regulator, (1) Bus Transmission, (5) Mobile Radio Units. Facility Budget: Bus Stop Shelter and Benches, (10) Bus Shelters, (10) Benches Application Number: 1000016785	\$434,575.00 \$347,660.00 \$43,457.00 \$43,458.00	Federal State
11	24-CT-014	ASHE COUNTY TRANSPORTATION AUTHORITY INC FY24 Capital Program 5339 & 5311 Capital Purchase: Replacement vehicles, (3) Minivan / Crossover (Replacement), (3) Vehicle Lettering/Logos. Advanced Technology: Mobile Data Devices (Tablets), (19) Replacement. Baseline Technology: Personal Computer System (PC), (7) Replacements. Facility Budget: Building Security/Surveillance Equipment, (8) Installations, (1) SEM Vista takeover module Dual Path- Honeywell for signal forwarding and Alarm.com automation devices and services, (1) Wired system - 48 zones, 2 partitions, (2) Keypads, (1) 2-Door Controller Kit, (2) Access Control Keypad Readers, (1) Tuxedo Touch Keypad w/ z-wave, (1) Yale Commercial z-wave lock Application Number: 1000016947	\$196,240.00 \$156,992.00 \$19,624.00 \$19,624.00	Federal State

			. ago	8 01 13
11	24-CT-016	AVERY COUNTY TRANSPORTATION AUTHORITY FY24 Capital Program 5339 & 5311 Capital Purchase: Replacement Vehicles, (1) Raised Roof Vanno lift (Replacement), (2) Raised Roof Van w/lift (Replacement), (3) Vehicle Lettering/Logos. Other Vehicle Expenses: Other Equipment, (3) Rust Proofing/Undercoating for 3 vans. Excessive Ice Melt used in Avery County Application Number: 1000016887	\$281,650.00 \$225,320.00 \$28,165.00 \$28,165.00	Federal State
11	24-AD-031	YADKIN VALLEY ECONOMIC DEVELOPMENT DISTRICT INC FY24 Capital Program 5339 & 5311 Capital purchase: Replace vehicles, (10) Raised-roof van w/ wheelchair lift-Replacement; (10) Vehicle Lettering Logos; (10) Mobile Data Device (tablet) - Replacement Application Number: 1000016969	\$980,010.00 \$784,008.00 \$98,001.00 \$98,001.00	Federal State
11	24-CT-086	ALLEGHANY COUNTY FY24 Capital Program 5311 & ADTAP Capital Purchase: Replacement vehicles, (2) Raised Roof Van w side entry and no lift (Replacement); (1) Raised Roof Van w/lift (Replacement); (1) Minivan / Crossover- Not ADA Compliant (Replacement); (4) Vehicle Lettering/Logos. Other Capital, (2) Desks, (1) Personal Computer System (PC). Application Number: 1000017022	\$327,680.00 \$262,144.00 \$32,768.00 \$32,768.00	Federal State
12	24-RC-024	IREDELL COUNTY FY24 Capital Program 5339 & 5311 Capital Purchase: Replace Vehicles, (1) 25' Light Transit Vehicle w/wheelchair lift-Replacement, (2) Raised Roof Van w/lift-Replacement, (2) 22' Light Transit Vehicle w/wheelchair lift-Replacement; (5) Vehicle Lettering Logos Application Number: 1000017080	\$617,000.00 \$0 \$555,300 \$ \$61,700.00	Federal State
12	24-CT-045	TRANSPORTATION ADMINISTRATION OF CLEVELAND COUNTY FY24 Capital Program 5339 & 5311 Capital purchase: Replace vehicles, (3) Raised-roof vans w/ wheelchair lift-Replacement; (3) Vehicle Lettering Logos. Application Number: 1000016727	\$290,400.00 \$232,320.00 \$29,040.00 \$29,040.00	Federal State
12	24-CT-087	LINCOLN COUNTY FINANCE OFFICER FY24 Capital Program 5339 & 5311 Capital Purchase: Replace Vehicles, (1) 20' Light Transit Vehicle w/wheelchair lift- Replacement; (1) Vehicle Lettering Logos Application Number: 1000016716	\$131,500.00 \$105,200.00 \$13,150.00 \$13,150.00	Federal State
13	24-CT-018	MADISON COUNTY TRANSPORTATION AUTHORITY FY24 Capital Program 5339 & 5311 Capital Purchases: Other Vehicle Expenses, (10) Bi-fuel Propane Conversion Kits Application Number: 1000016858	\$69,560.00 \$55,648.00 \$6,956.00 \$6,956.00	Federal State

_				90113
13	24-CT-080	WESTERN PIEDMONT REGIONAL TRANSIT AUTHORITY FY24 Capital Program 5339 & 5311 Capital purchase: Replacement vehicles, (4) Raised Roof Van w/lift (Replacement); (4) Vehicle Lettering/Logos; (4) Vehicle Security/Surveillance Equipment.  Application Number: 1000017011	\$403,708.00 \$322,966.00 \$40,370.00 \$40,371.00	Federal State
13	24-RC-002	BUNCOMBE COUNTY PLANNING AND DEVELOPMENT FY24 Capital Program 5339 & 5311 Capital Purchase: Replacement Vehicles, (2) Raised Roof Vanno lift (Replacement), (6) 20' Light Transit Vehicle w/ wheelchair lift (Replacement), (6) Raised Roof Van w/lift (Replacement), (2) 22' Light Transit Vehicle w/wheelchair lift (Replacement). Other Capital Expenses: Other Equipment, (2) Bi-Fuel Propane Conversion Kits Under State Contract 557A for G545 Replacement Vehicles, (6) Bi-Fuel Propane Conversion Kits Under State Contract 557A for G546 Replacement Vehicles, (6) Bi-Fuel Propane Conversion Kits Under State Contract 557A for G548 Replacement Vehicles, (2) Bi-Fuel Propane Conversion Kits Under State Contract 557A for G576 Replacement Vehicles. Advanced Technology: (43) Vehicle Security/Surveillance Equipment, (1) Camera System Replacement (43 Vehicles) to include 5 cameras per vehicle (Angeltrax Quote) Application Number: 1000016869	\$2,088,884.00 \$0 \$1,879,995.00 \$208,889.00	Federal O State
13	24-AD-009	YANCEY COUNTY TRANSPORTATION AUTHORITY FY24 Capital Program 5339 & 5311 Capital purchase: Replacement vehicles, (1) Raised Roof Van w/lift (Replacement) Application Number: 1000017137	\$96,000.00 \$76,800.00 \$9,600.00 \$9,600.00	Federal State
13	24-CT-010	MITCHELL COUNTY TRANSPORTATION FY24 Capital Program 5339 & 5311 Capital Purchases: Other Capital Expenses: Office Equipment, (1) Color Multifunction Printer Application Number: 1000016914	\$8,967.00 \$7,173.00 \$896.00 \$898.00	Federal State
13	24-AD-068	RUTHERFORD COUNTY FY24 Capital Program 5339 & 5311 Capital purchase: Replacement vehicles; (2) Raised Roof Van (Replacement), (1) 25' Light Transit Vehicle w/wheelchair lift (Replacement), (1) Raised Roof Van w/lift (Replacement), (4) Vehicle Lettering Logos. Other Vehicle Expenses: Office Furniture; (1) Executive Desk, (1) Return Bridge for Executive Desk, (3) Lateral File Cabinet, (2) Executive Desk Side Drawers, (1) Executive Desk Pencil Drawer, (1) Bookcase, (1) Bookcase Doors (set), (1) 42" Round Tabletop, (1) Round Tabletop Base, (1) Executive Chair, (2) Side Accent Chairs, and (1) Side Table. Office Equipment; (1) Multifunction copier, fax, scanner, printer. Facility budget: (1) Paving / Resurfacing for 31,500 sq. ft Application Number: 1000016892	\$433,118.00 \$346,494.00 \$43,311.00 \$43,313.00	Federal State

				10 01 13
14	24-CT-027	MACON COUNTY FY24 Capital Program 5339 & 5311 Capital Purchases: Replacement vehicles, (1) 20' Light Transit Vehicle w/wheelchair lift (Replacement) with Bi-fuel Propane Conversion Kit, (5) Raised Roof Van w/lift (Replacement) with Bi-fuel Propane Conversion Kits, (6) Vehicle Lettering/Logos. Other Capital Expenses: Mobile Radio Units, (10) New; Other Equipment, (5) Bi-fuel Propane Conversion Kits - Transit Vans, (1) Bi-Fuel Propane Conversion Kits - E350. Baseline Technology: Micro Portable Projector/Laptop, (1) New <(>&<)> (1) Replacement; Personal Computer System (PC), (2) Replacements Application Number: 1000016743	\$674,392.00 \$539,513.00 \$67,439.00 \$67,440.00	Federal State
14	24-AD-033	POLK COUNTY TRANSPORTATION AUTHORITY FY24 Capital Program 5339 & 5311 Capital purchase: Replacement vehicles, (1) Raised Roof Van (Replacement) - Side entry, NO LIFT; (2) Raised Roof Van w/lift (Replacement) - Side entry; rear fully automatic interior lift, (3) Vehicle lettering/logos; Other Vehicle Expenses: Office Furniture, (15) Conference Chairs, (1) Conference table, (5) Office chairs, (5) Desks, (2) Storage lockers; Office Equipment, (1) Tablet locker, (2) TV wall mount, Audio-Visual Equipment, (2) 43 inch Conference TV Screen; Repeater Station, (1) New Repeater station; Radio Base Station, (1) Replacement Radio Base Station; Mobile Radio Unit with components parts, (15) Replacement mobile radio units with component parts; Hand-held Radio Unit, (5) Replacement Hand-held Radio Unit; Baseline Technology: Micro Portable Projector/Laptop, (2) New, (1) Replacement, Network server, (3) Replacements. Application Number: 1000016872	\$310,670.00 \$248,536.00 \$31,067.00 \$31,067.00	Federal State
14	24-CT-019	CHEROKEE COUNTY DBA CHEROKEE CO SENOIR SERVICE FY24 Capital Program 5339 & 5311 Capital Purchases: Replacement vehicles, (1) Raised Roof Van w/lift (Replacement), (1) Vehicle Lettering/Logos. Facility Budget: Fencing/Lighting, (1) 450 feet of chain link fence Application Number: 1000016863	\$119,305.00 \$95,444.00 \$11,930.00 \$11,931.00	Federal State
14	24-CT-020	CLAY COUNTY FY24 Capital Program 5339 & 5311 Capital Purchases: Replacement Vehicles, (1) 20' Light Transit Vehicle w/wheelchair lift (Replacement), (2) Minivan / Crossover (Replacement)- (1) Option: Accessible Minivan compliant with ADA, (3) Vehicle Lettering/Logos Application Number: 1000016718	\$265,600.00 \$212,480.00 \$26,560.00 \$26,560.00	Federal State
14	24-CT-022	WESTERN CAROLINA COMMUNITY ACTION INC DBA WNCSOURC FY24 Capital Program 5339 & 5311 Capital purchase: Replacement vehicles, (2) Raised Roof Van w/lift (Replacement); (2) Vehicle lettering/logos Application Number: 1000016709	\$193,000.00 \$154,400.00 \$19,300.00 \$19,300.00	Federal State

			3	
14	24-CT-060	JACKSON COUNTY TRANSIT FY24 Capital Program 5339 & 5311 Capital Purchases: Replacement Vehicles, (1) Raised Roof Van w/lift (Replacement), (1) Vehicle Lettering/Logos. Other Capital Expenses: Other Equipment, (1) Propane Conversion Kit. Advanced Technology: Vehicle Security/Surveillance Equipment, 13 Vehicle Camera System with Installation (Replacement). Baseline Technology: Personal Computer System (PC), (5) Replacements Application Number: 1000016746	\$148,384.00 \$118,707.00 \$14,838.00 \$14,839.00	Federal State
14	24-CT-070	MOUNTAIN PROJECTS INC FY24 Capital Program 5339 & 5311 Capital Purchase: Replacement vehicles, (1) Raised Roof Van w/ lift (Replacement) with Bi-fuel Propane Conversion Kits, (1) Minivan / Crossover (Replacement) Option: Accessible Minivan compliant with ADA, (1) 22' Light Transit Vehicle w/wheelchair lift (Replacement) with Bi-fuel Propane Conversion Kits; (3) Vehicle Lettering/Logos; Other Capital Expenses: Other Equipment, (1) Ford Transit, (1) Ford E-450 Application Number: 1000016714	\$328,830.00 \$263,064.00 \$32,883.00 \$32,884.00	Federal State

Division	Project Number	Capital Cost of Contracting	Estimated Project	ct Cost
04	24-CT-001	WILSON COUNTY Service Contract – Maint & Service only Capital Cost of Contracting to operate micro transit in Wilson County. Application Number: 1000017594	\$600,000.00 \$192,000.00 \$60,000.00 \$348,000.00	Federal State
04	24-CT-001	CITY OF WILSON Full Turnkey Contract Capital Cost of Contracting to operate micro transit in the City of Wilson. Application Number: 1000017337	\$2,217,566.00 \$887,026.00 \$221,756.00 \$1,108,784.00	Federal State

<u>Division</u>	Project Number	5311 ADMINSTRATION FUNDS	Estimate	ed Project Cost
Statewide	N/A	NCDOT-IMD State Administration – Funds to support the Integrated Mobility Division with providing subrecipient monitoring and oversight and provide technical assistance in the development of projects and plans for small urban and rural areas. (5311 Admin/Operating/Capital & 5311(f))	Total Federal State Local	\$8,000,000.00 \$8,000,000.00 \$0.00 \$0.00
Statewide	N/A	NCDOT-IMD State Administration – Funds to support the Integrated Mobility Division with providing subrecipient monitoring and oversight and provide technical assistance in the development of projects and plans for small urban and rural areas.  (5311 Capital - ADTAP)	Total Federal State Local	\$450,000.00 \$450,000.00 \$0.00 \$0.00
Statewide	N/A	The Rural Transit Assistance Program (RTAP) provides a source of funding to assist in the design and implementation of training and technical assistance projects and other support services tailored to meet the specific needs of transit operators in nonurbanized areas. The department receives an annual allocation of these funds to develop and implement training and technical assistance programs.	Total Federal State Local	\$1,260,908.00 \$1,260,908.00 \$0.00 \$0.00

Division	Project Number	5304 STATEWIDE PLANNING FUNDS	Estimate	ed Project Cost
Statewide	N/A	NCDOT-IMD Statewide metropolitan planning (Section 5304) program funds to support the Integrated Mobility Division urban transit technical assistance activities.	Total Federal State Local	\$1,850,000.00 \$1,450,000.00 \$400,000.00 \$0.00

Division	<u>Project</u> <u>Number</u>	5311 VEHICLE SUPPLEMENTAL FUNDS	Estimated Project Cost
12	22-CT-024	IREDELL COUNTY is requesting additional funds due to the increase in vehicle cost. FY22 5311 Agreement Number:2000048166 36233.56.20.3	\$213,880.00 Total \$171,104.00 Federal \$42,776.00 State \$0 Local
02	23-CT-017	BEAUFORT COUNTY DEVELOPMENTAL CENTER, INC is requesting additional funds due to the increase in vehicle cost. FY23 5311 Agreement Number: 2000062265 36233.10.24.3	\$59,950.00 Total \$47,960.00 Federal \$11,990.00 State \$0 Local

#### Item I-I: Total Projects 72: Total Federal and State Funds \$38,846,172

No of Projects	Program ID	Federal Amount	State Amount	Local Amount	Total Amount
64	P2024_CAPITAL	\$17,407,558	\$8,243,094	\$2,850,094	\$28,500,746
1	P2024_SERVICECONTRACT_1	\$192,000	\$60,000	\$348,000	\$600,000
1	P2024_SERVICECONTRACT_6	\$887,026	\$221,756	\$1,108,784	\$2,217,566
2	5311 STATE ADMINISTRATION	\$8,450,000	\$0	\$0	\$8,450,000
1	5304 STATE ADMINISTRATION	\$1,450,000	\$400,000	\$0	\$1,850,000
1	RURAL TRANSIT ASSISTANCE PROGRAM	\$1,260,908	\$0	\$0	\$1,260,908
2	VEHICLE SUPPLEMENTAL	\$219,064	\$54,766	\$0	\$273,830
72		\$29.866.556	\$8.979.616	\$4.306.878	\$43.153.050

#### NCDOT April 2023 Board of Transportation Agenda

#### **Rail Program**

Town/County Division	Project Description	Estimated Cost
Statewide 80000.2.2.3	The Rail Division requests Freight Rail & Rail Crossing Safety Improvement (FRRCSI) funding for corridor protection and preservation efforts on State-owned railroad corridors. This additional funding will allow for ongoing annual contractual maintenance efforts of these corridors. The total estimated cost to the Department is \$1,000,000. FRRCSI ID: F22499	\$1,000,000
Division 9 Davidson County 80000.3.1.26	The Rail Division requests board approval of Freight Rail & Rail Crossing Safety Improvement (FRRCSI) funding to assist in the construction of rail access for a new Siemens Mobility manufacturing facility. The project will provide rail access to the industry. Siemens Mobility will be responsible for the construction of the project. The total estimated cost to the Department is \$400,000. FRRCSI ID: F23114	\$400,000

ITEM I - 2 SUMMARY - 2 PROJECTS - (TOTAL STATE) \$1,400,000

#### NCDOT April Board of Transportation Agenda

#### **Bicycle and Pedestrian Transportation Program**

Town/County Division	Safe Routes to School Non-Infrastructure Program	Estim Co	
Division 2 Town of Winterville Pitt County	Town of Winterville SRTS Non-Infrastructure Program	\$167,485 \$167,485 \$0 \$0	Total Federal State Local
Divisions 4, 5, 7 and 8 Chatham, Durham, Johnston, Lee, Moore, Orange and Wake Counties	Triangle J Council of Governments SRTS Non- Infrastructure Program	\$329,951 \$329,951 \$0 \$0	Total Federal State Local
Division 5 Durham County	<b>Durham Public Schools</b> SRTS Non-Infrastructure Program	\$483,051 \$386,441 \$0 \$96,610	Total Federal State Local
Division 5 Wake County	Wake County Health and Human Services SRTS Non-Infrastructure Program	\$491,035 \$491,035 \$0 \$0	Federal State
Division 5 Franklin, Granville, Person, Warren and Vance Counties	Kerr-Tar Regional Council of Governments SRTS Non-Infrastructure Program	\$200,000 \$160,000 \$0 \$40,000	Federal State
Division 6 Hoke County	Hoke County Health Department SRTS Non- Infrastructure Program	\$200,000 \$160,000 \$0 \$40,000	Total Federal State Local
Division 7 Town of Carrboro Orange County	Town of Carrboro SRTS Non-Infrastructure Program	\$89,349 \$89,349 \$0 \$0	Total Federal State Local
Division 7 Town of Chapel Hill Orange County	Town of Chapel Hill SRTS Non-Infrastructure Program	\$330,200 \$264,160 \$0 \$66,040	Total Federal State Local
Division 7 City of Greensboro Guilford County	City of Greensboro SRTS Non-Infrastructure Program	\$343,006 \$274,405 \$0 \$68,601	Total Federal State Local

Division 11 City of Mount Airy Surry County	Mount Airy City Schools SRTS Non-Infrastructure Program	\$220,150 \$176,120 \$0 \$44,030	Federal State
Divisions 12, 13 and 14 Cleveland, McDowell, Polk and Rutherford Counties	Foothills Regional Commission SRTS Non- Infrastructure Program	\$334,500 \$334,500 \$0 \$0	Federal State
Divisions 13 and 14 Buncombe, Henderson, Madison and Transylvania Counties	Land of Sky Regional Council SRTS Non- Infrastructure Program	\$298,249 \$298,249 \$0 \$0	Federal State

Total Projects 12: Total Federal (\$3,131,695) + Total State (\$0) + Total Local (\$355,281) = Combined Total (\$3,486,977)

Town/County Division	Bicycle Helmet Initiative	Estim Co	
Statewide	Program awards bicycle helmets to agencies to distribute to children in their communities. Funds will be used to purchase 22,850 helmets to be provided to 287 agencies.	\$222,000 \$195,507 \$26,493 \$0	Federal State

#### NCDOT April 2023 Board of Transportation Agenda

#### **Aviation Program**

Division Airport County	Project Description	Estimate
Division 1 Hyde County Airport Hyde County	Runway Pavement Rehabilitation & PAPI Navigational Aid Replacement (Construction/CA/RPR) (Amendment) WBS 36244.9.2.1  This request will provide additional funds based on bids to construct the rehabilitation of Runway 11/29 and replacement of Precision Approach Path Indicator (PAPI) units on both ends. The Safety Enhancement Program will provide state aid for local match. (PR# 2591 & 4151)	\$2,356,000 Total \$2,356,000 State \$0 Local
Division 1 Northeastern Regional Airport Chowan County	Runway Lighting Rehabilitation and Pavement Removal (Construction/CA/RPR) (WBS TBD)  This project will replace the runway lighting system that has reached its useful life. It will also relocate the lighting to the necessary design width which requires removal of failed pavement. The Safety Enhancement Program will provide state aid for local match. (PR# 4439)	\$2,390,000 Total \$2,390,000 State \$0 Local
Division 1 Northeastern Regional Airport Chowan County	Runway Pavement and Lighting Rehabilitation (Design/Bid) (Amendment) WBS 36237.15.16.1 This amendment will separate the runway lighting plans from the runway rehabilitation plans to provide two bid packages. This state aid funding provides the match to federal funding through the Safety Enhancement program. (PR# 4361)	\$3937 Total \$3937 State \$0 Local

#### NCDOT April 2023 Board of Transportation Agenda

#### **Aviation Program**

Division 2 Kinston Regional Jetport Lenoir County	Runway 23 Obstruction Removal (amendment) WBS 36244.39.3.1 This request will provide additional funding based on a current quote to bury fiber optic cables that are attached to overhead power lines that are considered an obstruction to the runway approach. (PR#2715)	\$66,000 Total \$59,400 State \$6,600 Local
Division 3 Mount Olive Municipal Airport Pender County	New Full Parallel Taxiway (Construction/CA/RPR) (Amendment) WBS 36244.71.3.1 This project will construct a full parallel taxiway to meet federal safety standards. The Safety Enhancement Program will provide state aid for local match. (PR# 2330/2333)	\$5,700,000 Total \$5,700,000 State \$0 Local
Division 6 Curtis L Brown Field Bladen County	Runway and Apron Rehabilitation (Design/Bid) (Amendment) WBS 36244.4.9.2 This request will provide additional funds for design alternates to include removal of direct access and widening of taxiway fillets. (PR# 4267)	\$25,824 Total \$23,242 State \$2,582 Local
Division 6 Curtis L Brown Field Bladen County	Runway and Apron Rehabilitation (Construction) (WBS TBD)  This request will provide federal funds to mill and overlay the runway and apron pavement as identified in the most recent pavement inspection as needing rehabilitation. This will also include bid alternates for removal of direct access and widening of taxiway fillets. (PR# 4267)	\$4,687,696 Total \$4,218,926 Federal \$468,770 Local
Division 8 Laurinburg-Maxton Airport Scotland County	New Fuel Farm (amendment) WBS 36244.45.11.1 This amendment will add construction, contract administration, and inspection costs. This project will remove the underground storage tanks and replace them with a new above-ground fuel	\$1,225,000 Total \$1,102,500 State \$122,500 Local

farm. (PR# 2859)

\$100,000 Total

\$90,000 State

\$10,000 Local

#### NCDOT April 2023 Board of Transportation Agenda

#### **Aviation Program**

Division 11	Expand Corporate Area (West	\$110,000 Total
Mount Airy Airport	Development Area – Phase 1B and 2) -	\$99,000 State
Surry County	(Design/Bid) (WBS TBD)	\$ 11,000 Local
	This project will complete design and	

This project will complete design and bidding for the expansion of the corporate area to accommodate new corporate hangars. (PR# 4653)

Division 11 Replace Fuel Farm (Design/Bid)
Mount Airy Airport (WBS TBD)
Surry County This project will complete design

This project will complete design and bidding for the construction of a new above-ground fuel farm to replace the existing system that has reached its

useful life. (PR# 4654)

ITEM I-4 SUMMARY – 10 REQUESTS – Total Cost: \$ 16,664,457

Total State Cost \$ 11,824,079

Total Federal Cost \$ 4,218,926

Total Local Investment \$ 621,452

<sup>\*</sup>Costs are estimated. Only eligible costs within the project scope of work will be reimbursed.

TOWN / COUNTY DIVISION PROJ. CATEGORY	PROJECT DESCRIPTION	ESTIMATED COST
MARTIN DIV. 1 AV-5788 DIVISION	WBS 46474.3.1 MARTIN COUNTY AIRPORT (MCZ); CONSTRUCTION OF NEW T-HANGAR TAXILANES. INITIAL FUNDS ARE REQUESTED FOR CONSTRUCTION.	\$950,000.00
HERTFORD DIV. 1 R-5311B REGIONAL	WBS 45449.1.4 US 13/NC 11 FROM NC 11/NC 561 INTERSECTION NEAR AHOSKIE TO US 13/US 158/NC 45 INTERSECTION NEAR WINTON. \$15,820.00 HAS PREVIOUSLY BEEN APPROVED FOR PRELIMINARY ENGINEERING. ADDITIONAL FUNDS ARE REQUESTED.	\$30,000.00
CARTERET DIV. 2 B-5938 DIVISION	WBS 46483.3.1 BRIDGE #68 OVER BOGUE SOUND ON SR 1182 (ATLANTIC BEACH CAUSEWAY). \$16,674,118.00 HAS PREVIOUSLY BEEN APPROVED FOR CONSTRUCTION. ADDITIONAL STRATEGIC TRANSPORTATION INVESTMENTS FUNDS ARE REQUESTED. THIS IS A BUILD NC BOND PROJECT.	\$750,000.00
PITT DIV. 2 R-2250 SW/REG	WBS 34411.3.7  NC 11-903 (GREENVILLE SOUTHWEST BYBASS) FROM NC 11 TO US 264 (GREENVILLE BYPASS).  \$192,748,962.00 HAS PREVIOUSLY BEEN APPROVED FOR CONSTRUCTION. ADDITIONAL FUNDS ARE REQUESTED USING STATEWIDE TIER FUNDING. THIS IS A STRATEGIC TRANSPORTATION INVESTMENTS TRANSITION PROJECT.	\$750,000.00
CRAVEN DIV. 2 R-5777C STATEWIDE	WBS 44648.2.4 US 70 IMPROVEMENTS FROM THE HAVELOCK BYPASS TO EAST OF SR 1116 (THURMAN ROAD). \$14,000,000.00 HAS PREVIOUSLY BEEN APPROVED FOR ADVANCED ACQUISITION. ADDITIONAL FUNDS ARE REQUESTED.	\$3,133,580.00

TOWN / COUNTY DIVISION PROJ. CATEGORY	PROJECT DESCRIPTION	ESTIMATED COST
CARTERET DIV. 2 R-5858 STATEWIDE	WBS 47546.2.1 NC 24 AT NC 58 INTERSECTION IMPROVEMENTS. \$400,000.00 HAS PREVIOUSLY BEEN APPROVED FOR FULL RIGHT OF WAY AND UTILITIES. ADDITIONAL FUNDS ARE REQUESTED.	\$750,000.00
LENOIR DIV. 2 U-3618 DIVISION	WBS 35775.1.3 SR 1569 (CAREY ROAD EXTENSION) FROM SR 1572 (ROUSE ROAD) TO US 258. \$1,979,333.00 HAS PREVIOUSLY BEEN APPROVED FOR PRELIMINARY ENGINEERING. ADDITIONAL FUNDS ARE REQUESTED.	\$75,000.00
PITT DIV. 2 U-5730	WBS 54021.2.2 US 13 (MEMORIAL DRIVE) AT NC 43 (5TH STREET). INITIAL FUNDS ARE REQUESTED FOR UTILITIES.	\$125,000.00
REGIONAL BEAUFORT	WBS 46386.1.1	\$500,000.00
DIV. 2 U-5860 DIVISION	SR 1306 (15TH STREET) FROM US 17 BUSINESS (CAROLINA AVENUE) TO BROWN STREET. \$918,418.00 HAS PREVIOUSLY BEEN APPROVED FOR PRELIMINARY ENGINEERING. ADDITIONAL FUNDS ARE REQUESTED.	<b>,</b>
CRAVEN DIV. 2 U-5993 REGIONAL	WBS 47113.1.2 NC 55 (NEUSE BOULEVARD) AT US 17 BUSINESS (MLK BOULEVARD). INITIAL FUNDS ARE REQUESTED FOR PRELIMINARY ENGINEERING.	\$75,000.00
ONSLOW/ JONES DIVS. 2/3 R-2514 STATEWIDE	WBS 34442.1.2 US 17 FROM MULTI-LANES NORTH OF JACKSONVILLE TO THE NEW BERN BYPASS \$4,454,342.00 HAS PREVIOUSLY BEEN APPROVED FOR PRELIMINARY ENGINEERING. ADDITIONAL FUNDS ARE REQUESTED. THIS PROJECT HAS PREVIOUSLY BEEN IDENTIFIED AS A TRUST FUND INTRASTATE SYSTEM PROJECT.	\$25,000.00

TOWN/COUNTY DIVISION PROJ. CATEGORY	PROJECT DESCRIPTION	ESTIMATED COST
ONSLOW/ JONES DIVS. 2/3 R-2514B STATEWIDE	WBS 34442.3.7 US 17 FROM SOUTH OF BELGRADE TO NORTH OF MAYSVILLE. \$157,535,014.00 HAS PREVIOUSLY BEEN APPROVED FOR CONSTRUCTION. RE-OPEN WBS. ADDITIONAL FUNDS ARE REQUESTED. THIS IS A STRATEGIC TRANSPORTATION INVESTMENTS TRANSITION PROJECT.	\$82,430.00
BRUNSWICK DIV. 3 R-5857 STATEWIDE	WBS 47545.2.1 US 17 AT US 17 BUSINESS SOUTH OF SHALLOTTE AND US 17 BUSINESS NORTH OF SHALLOTTE. INITIAL FUNDS ARE REQUESTED FOR FULL RIGHT OF WAY.	\$770,000.00
BRUNSWICK DIV. 3 U-5932 STATEWIDE	WBS 45942.1.2 US 17 AT NC 211. INITIAL FUNDS ARE REQUESTED FOR PRELIMINARY ENGINEERING.	\$50,000.00
SAMPSON DIV. 3 U-6126 REGIONAL	WBS 48328.1.1  NC 24(SOUTHWEST BOULEVARD/MLK JR BOULEVARD)  AT BUTLER ROAD/TRAM ROAD \$260,000.00 HAS  PREVIOUSLY BEEN APPROVED FOR PRELIMINARY  ENGINEERING. FUNDS NEED TO BE DECREASED  (\$229,252.66). WBS WILL BE CLOSED.	(\$229,252.66)
NEW HANOVER DIV. 3 U-6202 DIVISION	WBS 48662.1.1 SR 2048 (GORDON ROAD) FROM US 17 (MARKET STREET) TO I-40. \$4,148,206.00 HAS PREVIOUSLY BEEN APPROVED FOR PRELIMINARY ENGINEERING. ADDITIONAL FUNDS ARE REQUESTED.	\$500,000.00
JOHNSTON DIV. 4 R-3410 REGIONAL	WBS 38857.1.1 NC 42 FROM NC 50 TO US 70 BUSINESS. \$4,821,850.00 HAS PREVIOUSLY BEEN APPROVED FOR PRELIMINARY ENGINEERING. ADDITIONAL FUNDS ARE REQUESTED FOR ADVANCED ACQUISITION / RELOCATION STUDIES OF SPECIFIC PARCEL 900 (PROPERTY OF BARBER MILL DEVELOPMENT GROUP, LLC).	\$25,000.00

TOWN/COUNTY DIVISION PROJ. CATEGORY	PROJECT DESCRIPTION	ESTIMATED COST
WAYNE DIV. 4 U-3609BA REGIONAL	WBS 39026.3.3 US 13 (BERKELEY BOULEVARD) AT SR 1705 (HOOD SWAMP ROAD). \$1,500,000.00 HAS PREVIOUSLY BEEN APPROVED FOR CONSTRUCTION. ADDITIONAL FUNDS ARE REQUESTED.	\$280,000.00
JOHNSTON DIV. 4 U-6208 DIVISION	WBS 48668.1.1 NEW ROUTE FROM SR 1010 (CLEVELAND ROAD) TO NC 42. \$56,178.00 HAS PREVIOUSLY BEEN APPROVED FOR PRELIMINARY ENGINEERING. ADDITIONAL FUNDS ARE REQUESTED.	\$1,000,000.00
WAKE DIV. 5 HL-0008D BONUSALLOC	WBS 49367.2.9 SR 1301 (SUNSET LAKE ROAD) AT SR 1152 (HOLLY SPRINGS ROAD). INITIAL FUNDS ARE REQUESTED FOR FULL RIGHT OF WAY.	\$500,000.00
WAKE DIV. 5 HL-0008L BONUSALLOC	WBS 49367.2.15 BELLS LAKE ROAD (SR 1386)/GRAHAM NEWTON ROAD (SR 1386) INTERSECTION. INITIAL FUNDS ARE REQUESTED FOR FULL RIGHT OF WAY.	\$300,000.00
WAKE DIV. 5 HL-0008P BONUSALLOC	WBS 49367.2.6 SR 1010 (TEN-TEN ROAD) AT NC 50. INITIAL FUNDS ARE REQUESTED FOR FULL RIGHT OF WAY.	\$250,000.00
WAKE DIV. 5 M-0488D STATEWIDE	WBS 46404.1.4 SOUTHEASTERN EXTENSION OF I-540 - MAPACT LAWSUIT \$2,569,732.00 HAS PREVIOUSLY BEEN APPROVED FOR PRELIMINARY ENGINEERING. ADDITIONAL FUNDS ARE REQUESTED.	\$500,000.00
WAKE DIV. 5 P-5715 REGIONAL	WBS 46927.1.1 NEW HOPE CHURCH ROAD GRADE SEPARATION OVER CSX RAILROAD. \$2,081,500.00 HAS PREVIOUSLY BEEN APPROVED FOR PRELIMINARY ENGINEERING. ADDITIONAL FUNDS ARE REQUESTED.	\$150,000.00

TOWN/COUNTY DIVISION PROJ. CATEGORY	PROJECT DESCRIPTION	ESTIMATED COST
WAKE DIV. 5 U-5307A STATEWIDE	WBS 47027.1.2 US 1 FROM I-540 TO NORTH OF SR 2006 (DURANT ROAD). \$450,000.00 HAS PREVIOUSLY BEEN APPROVED FOR PRELIMINARY ENGINEERING. ADDITIONAL FUNDS ARE REQUESTED.	\$400,000.00
DURHAM DIV. 5 U-5717 STATEWIDE	WBS 50400.1.1 US 15 / US 501 AT SR 1116 (GARRETT ROAD) IN DURHAM. \$2,400,000.00 HAS PREVIOUSLY BEEN APPROVED FOR PRELIMINARY ENGINEERING. ADDITIONAL FUNDS ARE REQUESTED.	\$200,000.00
WAKE DIV. 5 U-5747 REGIONAL	WBS 50167.1.1  NC 54 AT SR 1635 (MCCRIMMON PARKWAY) IN MORRISVILLE. \$4,862,072.00 HAS PREVIOUSLY BEEN APPROVED FOR PRELIMINARY ENGINEERING. ADDITIONAL STRATEGIC TRANSPORTATION INVESTMENTS FUNDS ARE REQUESTED. THIS IS A BUILD NC BOND PROJECT.	\$500,000.00
WAKE DIV. 5 U-5750 REGIONAL	WBS 50170.1.1 NC 54 FROM NC 540 TO PERIMETER PARK DRIVE IN MORRISVILLE. \$3,242,566.00 HAS PREVIOUSLY BEEN APPROVED FOR PRELIMINARY ENGINEERING. ADDITIONAL STRATEGIC TRANSPORTATION INVESTMENTS FUNDS ARE REQUESTED. THIS IS A BUILD NC BOND PROJECT.	\$500,000.00
PERSON DIV. 5 U-5969 REGIONAL	WBS 45957.1.1 US 501 FROM SOUTH OF US 158 TO SR 1601 (NORTH MAIN STREET) IN ROXBORO. \$2,862,230.00 HAS PREVIOUSLY BEEN APPROVED FOR PRELIMINARY ENGINEERING. ADDITIONAL FUNDS ARE REQUESTED.	\$250,000.00
ROBESON DIV. 6 I-5987A REGIONAL	WBS 47533.2.6 I-95 FROM SOUTH OF US 301 TO SOUTH OF NC 20. \$2,875,000.00 HAS PREVIOUSLY BEEN APPROVED FOR UTILITIES. ADDITIONAL FUNDS ARE REQUESTED.	\$200,000.00

TOWN/COUNTY DIVISION PROJ. CATEGORY	PROJECT DESCRIPTION	ESTIMATED COST
ROBESON DIV. 6 R-5751 REGIONAL	WBS 53087.3.1 US 74 AT NC 72 / NC 130. \$31,300,000.00 HAS PREVIOUSLY BEEN APPROVED FOR CONSTRUCTION. FUNDS NEED TO BE DECREASED (\$3,014,771.00) TO REFLECT THE LOW BID RECEIVED.	(\$3,014,771.00)
ROBESON DIV. 6 R-5888 REGIONAL	WBS 48380.1.1 NC 41 (EAST ELIZABETHTOWN ROAD) FROM SR 2110 (SNAKE ROAD) TO SYCAMORE LANE. \$10,000.00 HAS PREVIOUSLY BEEN APPROVED FOR PRELIMINARY ENGINEERING. FUNDS NEED TO BE DECREASED (\$10,000.00). WBS WILL BE CLOSED.	(\$10,000.00)
CUMBERLAND DIV. 6 U-3422 DIVISION	WBS 39001.1.2 SR 1003 (CAMDEN ROAD) FROM FAYETTEVILLE OUTER LOOP TO NC 59 (HOPE MILLS ROAD). INITIAL FUNDS ARE REQUESTED FOR PRELIMINARY ENGINEERING.	\$625,000.00
CUMBERLAND DIV. 6 U-6213 DIVISION	WBS 48673.1.1 SR 1219 (IRELAND DRIVE) FROM SR 1141 (CUMBERLAND ROAD) TO US 401 (RAEFORD ROAD). \$10,000.00 HAS PREVIOUSLY BEEN APPROVED FOR PRELIMINARY ENGINEERING. FUNDS NEED TO BE DECREASED (\$10,000.00). WBS WILL BE CLOSED.	(\$10,000.00)
GUILFORD /ROCKING HAM DIV. 7 R-5889 REGIONAL	WBS 48394.1.1 US 29 (FUTURE I-785) FROM SR 2565 (HICONE ROAD) IN GREENSBORO TO US 158 / NC 14 IN REIDSVILLE. \$10,000.00 HAS PREVIOUSLY BEEN APPROVED FOR PRELIMINARY ENGINEERING. ADDITIONAL FUNDS ARE REQUESTED.	\$300,000.00
GUILFORD DIV. 7 U-4015A DIVISION	WBS 35013.2.5 SR 1556 (GALLIMORE DAIRY ROAD) FROM NC 68 TO AIRPARK ROAD. \$1,300,000.00 HAS PREVIOUSLY BEEN APPROVED FOR UTILITIES. ADDITIONAL FUNDS ARE REQUESTED.	\$50,000.00

TOWN/COUNTY DIVISION PROJ. CATEGORY	PROJECT DESCRIPTION	ESTIMATED COST
GUILFORD DIV. 7 U-5841 DIVISION	WBS 50232.2.1 FRIENDLY AVENUE FROM WEST OF GREEN VALLEY ROAD TO LINDELL ROAD IN GREENSBORO. \$350,000.00 HAS PREVIOUSLY BEEN APPROVED FOR FULL RIGHT OF WAY AND UTILITIES. FUNDS NEED TO BE DECREASED (\$331,975.24). WBS WILL BE CLOSED.	(\$331,975.24)
FORSYTH/ GUILFORD DIVS. 7/9 R-2577A REGIONAL	WBS 37405.1.2 US 158 FROM MULTI-LANES NORTH OF US 421 /I-40 BUSINESS TO SR 1965 (BELEWS CREEK ROAD). \$4,527,093.00 HAS PREVIOUSLY BEEN APPROVED FOR PRELIMINARY ENGINEERING. ADDITIONAL FUNDS ARE REQUESTED.	\$725,000.00
MOORE DIV. 8 R-5824 REG/DIV	WBS 47096.1.1 NC 690 (LOBELIA ROAD) FROM US 1 IN VASS TO CUMBERLAND COUNTY LINE. \$2,450,100.00 HAS PREVIOUSLY BEEN APPROVED FOR PRELIMINARY ENGINEERING. ADDITIONAL FUNDS ARE REQUESTED.	\$650,000.00
LEE DIV. 8 U-5709 DIVISION	WBS 50159.1.1 SR 1237 (CARTHAGE STREET) FROM SR 1152 (FIRE TOWER ROAD) TO NC 42 (WICKER STREET) IN SANFORD. \$3,161,212.00 HAS PREVIOUSLY BEEN APPROVED FOR PRELIMINARY ENGINEERING. ADDITIONAL FUNDS ARE REQUESTED.	\$75,000.00
RANDOLPH DIV. 8 U-5711 DIVISION	WBS 50160.1.1 SR 1712 (PINEVIEW STREET) FROM WEST OF SYLVAN STREET TO US 220 BUSINESS IN ASHEBORO. \$741,060.00 HAS PREVIOUSLY BEEN APPROVED FOR PRELIMINARY ENGINEERING. ADDITIONAL FUNDS ARE REQUESTED.	\$65,000.00

TOWN/COUNTY DIVISION PROJ. CATEGORY	PROJECT DESCRIPTION	ESTIMATED COST
RANDOLPH DIV. 8 U-5743 REGIONAL	WBS 50165.2.1 NC 42 FROM SR 2237 (EAST SALISBURY STREET) TO NORTH OF US 64 / NC 49 (DIXIE DRIVE) IN ASHEBORO. \$1,756,000.00 HAS PREVIOUSLY BEEN APPROVED FOR FULL RIGHT OF WAY. ADDITIONAL FUNDS ARE REQUESTED.	\$250,000.00
RANDOLPH DIV. 8 U-5813 REGIONAL	WBS 44385.1.3 US 64 FROM ASHEBORO BYPASS TO EAST OF I-73 / I-74 / US 220 IN ASHEBORO. \$5,119,914.00 HAS PREVIOUSLY BEEN APPROVED FOR PRELIMINARY ENGINEERING. ADDITIONAL FUNDS ARE REQUESTED.	\$250,000.00
FORSYTH DIV. 9 U-2579AA REGIONAL	WBS 34839.1.7 WINSTON-SALEM NORTHERN BELTWAY EASTERN SECTION (FUTURE I-74) FROM US 311 TO I-40. \$5,830,888.00 HAS PREVIOUSLY BEEN APPROVED FOR PRELIMINARY ENGINEERING. ADDITIONAL FUNDS ARE REQUESTED.	\$75,000.00
FORSYTH DIV. 9 U-2729 DIVISION	WBS 34853.1.2 SR 1672 (HANES MILL ROAD) FROM MUSEUM DRIVE TO SR 4000 (UNIVERSITY PARKWAY) IN WINSTON-SALEM. \$1,685,181.00 HAS PREVIOUSLY BEEN APPROVED FOR PRELIMINARY ENGINEERING. ADDITIONAL STRATEGIC TRANSPORTATION INVESTMENTS FUNDS ARE REQUESTED. THIS IS A BUILD NC BOND PROJECT.	\$175,000.00
FORSYTH DIV. 9 U-6003 DIVISION	WBS 47138.1.1 NEW ROUTE FROM SR 1969 (PINEY GROVE ROAD) TO NC 150 (NORTH MAIN STREET) IN KERNERSVILLE. \$1,022,244.00 HAS PREVIOUSLY BEEN APPROVED FOR PRELIMINARY ENGINEERING. ADDITIONAL FUNDS ARE REQUESTED.	\$225,000.00

TOWN/COUNTY DIVISION PROJ. CATEGORY	PROJECT DESCRIPTION	ESTIMATED COST
MECKLENBURG DIV. 10 B-5983 REGIONAL	WBS 47815.1.1 REPLACE BRIDGE #54 OVER SOUTHERN RAILROAD ON NC 160. \$430,705.00 HAS PREVIOUSLY BEEN APPROVED FOR PRELIMINARY ENGINEERING. ADDITIONAL FUNDS ARE REQUESTED.	\$450,000.00
MECKLENBURG DIV. 10 P-5705BA REGIONAL	WBS 44475.3.2 CHARLOTTE GATEWAY STATION - TRACK, STRUCTURE AND SIGNALS. \$1,500,000.00 HAS PREVIOUSLY BEEN APPROVED FOR CONSTRUCTION. FUNDS NEED TO BE DECREASED (\$250,766.86). WBS WILL BE CLOSED.	(\$250,766.86)
MECKLENBURG DIV. 10 U-2509EB DIVISION	WBS 38965.1.12 INDEPENDENCE POINTE PARKWAY FROM SARDIS ROAD TO SR 3474 (SAM NEWELL ROAD). INITIAL FUNDS ARE REQUESTED FOR PRELIMINARY ENGINEERING.	\$500,000.00
MECKLENBURG DIV. 10 U-4913A DIVISION	WBS 40543.1.3 SR 3174 (IDLEWILD ROAD) FROM SR 3175 (STALLINGS ROAD) TO I-485. INITIAL FUNDS ARE REQUESTED FOR PRELIMINARY ENGINEERING.	\$500,000.00
MECKLENBURG DIV. 10 U-5114 REGIONAL	WBS 42376.2.2 INTERSECTION OF US 21 AND (GILEAD ROAD) IN HUNTERSVILLE. \$1,140,000.00 HAS PREVIOUSLY BEEN APPROVED FOR UTILITIES. ADDITIONAL FUNDS ARE REQUESTED. THIS IS A STRATEGIC TRANSPORTATION INVESTMENTS TRANSITION PROJECT.	\$50,000.00
UNION DIV. 10 U-6248 REGIONAL	WBS 49224.2.1 NC 75 AT SR 1111 (OLD PROVIDENCE ROAD). INITIAL FUNDS ARE REQUESTED FOR FULL RIGHT OF WAY.	\$1,278,000.00

TOWN/COUNTY DIVISION PROJ. CATEGORY	PROJECT DESCRIPTION	ESTIMATED COST
SURRY DIV. 11 R-5714 REGIONAL	WBS 50210.1.1 US 601 FROM US 52 TO SR 1365 (FORREST DRIVE). \$2,395,466.00 HAS PREVIOUSLY BEEN APPROVED FOR PRELIMINARY ENGINEERING. ADDITIONAL FUNDS ARE REQUESTED.	\$250,000.00
SURRY DIV. 11 R-5901 REGIONAL	WBS 48416.1.1 NC 89 (WEST PINE STREET) AT SR 1397 (ROUND PEAK CHURCH ROAD) INTERSECTION. \$10,000.00 HAS PREVIOUSLY BEEN APPROVED FOR PRELIMINARY ENGINEERING. ADDITIONAL FUNDS ARE REQUESTED.	\$250,000.00
WILKES DIV. 11 R-5906 DIVISION	WBS 48518.1.1 NC 268 FROM SR 1966 TO FOUR LANES WEST OF SR 2026 (AUSTIN TRAPHILL ROAD). INITIAL FUNDS ARE REQUESTED FOR PRELIMINARY ENGINEERING.	\$100,000.00
YADKIN DIV. 11 R-5914 DIVISION	WBS 48525.1.1 NC 67 AT US 601 IN BOONVILLE TO WEST MAIN STREET IN EAST BEND. INITIAL FUNDS ARE REQUESTED FOR PRELIMINARY ENGINEERING.	\$100,000.00
CALDWELL DIV. 11 U-6033 DIVISION	WBS 46967.2.2 US 64 (NC 18) AND SR 1142 (CALLICO ROAD). INITIAL FUNDS ARE REQUESTED FOR UTILITIES.	\$450,000.00
IREDELL DIV. 12 I-3819B SW/BA	WBS 34192.2.3 I-40/I-77 INTERCHANGE. \$295,750,101.00 HAS PREVIOUSLY BEEN APPROVED FOR CONSTRUCTION. ADDITIONAL FUNDS ARE REQUESTED. THIS IS A <b>BUILD NC BOND</b> PROJECT.	\$31,000,000.00
DIVISIONWIDE DIV. 12 M-0539L DIVISION	WBS 49082.2.12 ENVIRONMENTAL MITIGATION AND MINIMIZATION. \$250,000.00 HAS PREVIOUSLY BEEN APPROVED FOR MITIGATION. ADDITIONAL FUNDS ARE REQUESTED.	\$100,000.00

TOWN / COUNTY DIVISION PROJ. CATEGORY	PROJECT DESCRIPTION	ESTIMATED COST
CLEVELAND DIV. 12 R-4045 REGIONAL	WBS 34598.1.2 US 74 AT SR 1168 (LATTIMORE ROAD) INTERSECTION. \$2,575,000.00 HAS PREVIOUSLY BEEN APPROVED FOR PRELIMINARY ENGINEERING. ADDITIONAL FUNDS ARE REQUESTED.	\$300,000.00
IREDELL DIV. 12 R-5100 DIVISION	WBS 41890.1.D1 SR 1109 (WILLIAMSON ROAD) FROM I-77 TO NC 150. \$3,471,660.00 HAS PREVIOUSLY BEEN APPROVED FOR PRELIMINARY ENGINEERING. ADDITIONAL FUNDS ARE REQUESTED.	\$200,000.00
IREDELL DIV. 12 R-5100B DIVISION	WBS 41890.2.4 SR 1109 (WILLIAMSON ROAD) FROM SR 1100 (BRAWLEY SCHOOL ROAD) TO NC 150. \$3,000,000.00 HAS PREVIOUSLY BEEN APPROVED FOR FULL RIGHT OF WAY. ADDITIONAL STRATEGIC TRANSPORTATION INVESTMENTS FUNDS ARE REQUESTED. THIS IS A BUILD NC BOND PROJECT.	\$1,500,000.00
CATAWBA DIV. 12 U-5777 REGIONAL	WBS 50189.1.1 NC 127 FROM 1ST AVENUE SOUTHEAST TO 2ND AVENUE SOUTHEAST. \$1,230,161.00 HAS PREVIOUSLY BEEN APPROVED FOR PRELIMINARY ENGINEERING. ADDITIONAL FUNDS ARE REQUESTED.	\$100,000.00
GASTON DIV. 12 U-5800 REGIONAL	WBS 44372.1.1 NC 7 AT INTERSECTION OF NC 7/US 74 AND NC 7/US 29. \$885,078.00 HAS PREVIOUSLY BEEN APPROVED FOR PRELIMINARY ENGINEERING. FUNDS NEED TO BE DECREASED (\$492,601.00).	(\$492,601.00)
GASTON DIV. 12 U-5821 DIVISION	WBS 44393.1.1 NC 279 (NEW HOPE ROAD) FROM SR 2478 (TITMAN ROAD) TO SR 2435 (UNION - NEW HOPE ROAD). \$2,355,120.00 HAS PREVIOUSLY BEEN APPROVED FOR PRELIMINARY ENGINEERING. ADDITIONAL FUNDS ARE REQUESTED.	\$2,225,000.00

TOWN/COUNTY DIVISION PROJ. CATEGORY	PROJECT DESCRIPTION	ESTIMATED COST
LINCOLN DIV. 12 U-6134 REGIONAL	WBS 48364.1.1 NC 16 BYPASS AT SR 1380 (OPTIMIST CLUB ROAD) INTERSECTION. \$1,261,500.00 HAS PREVIOUSLY BEEN APPROVED FOR PRELIMINARY ENGINEERING. ADDITIONAL FUNDS ARE REQUESTED.	\$300,000.00
BUNCOMBE DIV. 13 AV-5882 STATEWIDE	WBS 48140.3.1 ASHEVILLE REGIONAL AIRPORT. EXPAND TERMINAL APRON TO THE SOUTH. \$500,000.00 HAS PREVIOUSLY BEEN APPROVED FOR CONSTRUCTION. FUNDS NEED TO BE DECREASED (\$305,070.02). WBS WILL BE CLOSED.	(\$305,070.02)
DIVISIONWIDE DIV. 13 M-0539M DIVISION	WBS 49082.2.13 ENVIRONMENTAL MITIGATION AND MINIMIZATION. \$250,000.00 HAS PREVIOUSLY BEEN APPROVED FOR MITIGATION. ADDITIONAL FUNDS ARE REQUESTED.	\$100,000.00
BUNCOMBE DIV. 13 U-3301WM REGIONAL	WBS 34909.4.3 NC 63 (LEICESTER HIGHWAY) FROM SR 1615 (GILBERT ROAD) TO WEST OF SR 1004 (NEWFOUND ROAD). INITIAL FUNDS ARE REQUESTED FOR WETLAND MITIGATION. THIS IS A STRATEGIC TRANSPORTATION INVESTMENTS TRANSITION PROJECT.	\$100,000.00
POLK DIV. 14 I-5927 STATEWIDE	WBS 45936.1.1 I-26 FROM MILEMARKER 65 TO SOUTH CAROLINA STATE LINE. \$381,100.00 HAS PREVIOUSLY BEEN APPROVED FOR PRELIMINARY ENGINEERING. ADDITIONAL FUNDS ARE REQUESTED.	\$100,000.00
TRANSYLVANIA DIV. 14 R-5799 REGIONAL	WBS 44984.1.1 INTERSECTION OF US 64 WITH US 276 AND NC 280. \$2,615,000.00 HAS PREVIOUSLY BEEN APPROVED FOR PRELIMINARY ENGINEERING. ADDITIONAL FUNDS ARE REQUESTED.	\$180,000.00

TOWN / COUNTY DIVISION PROJ. CATEGORY	PROJECT DESCRIPTIO N	ESTIMATED COST
TRANSYLVANIA DIV. 14 R-5800 REGIONAL	WBS 44985.1.1 US 64 / US 276 FROM FORTUNE COVE ROAD TO US 64 BUSINESS (NORTH CALDWELL STREET). \$2,540,416.00 HAS PREVIOUSLY BEEN APPROVED FOR PRELIMINARY ENGINEERING. ADDITIONAL FUNDS ARE REQUESTED.	\$100,000.00
HAYWOOD DIV. 14 U-5839 DIVISION	WBS 50230.1.1 US 276 (RUSS AVENUE) FROM US 23/74 TO US 23 BUSINESS (MAIN STREET). \$4,256,948.00 HAS PREVIOUSLY BEEN APPROVED FOR PRELIMINARY ENGINEERING. ADDITIONAL STRATEGIC TRANSPORTATION INVESTMENTS FUNDS ARE REQUESTED. THIS IS A BUILD NC BOND PROJECT.	\$300,000.00
HAYWOOD/ JACKSON DIV. 14 U-6172 DIVISION	WBS 48636.1.2 US 23/US 74 (GREAT SMOKEY MOUNTAINS EXPRESSWAY) FROM SR 1777 (BALSAM VIEW DRIVE) TO SR 1158 (OLD BALSAM ROAD). INITIAL FUNDS ARE REQUESTED FOR PRELIMINARY ENGINEERING.	\$35,000.00
STATEWIDE M-0376 SW/REG/DIV	WBS 39406.1.3 GEOTECHNICAL INVESTIGATIONS, STUDIES AND PRELIMINARY ENGINEERING FOR MISCELLANOUS PROJECTS, STATEWIDE \$4,899,561.00 HAS PREVIOUSLY BEEN APPROVED FOR PRELIMINARY ENGINEERING. ADDITIONAL FUNDS ARE REQUESTED USING 40% STATEWIDE (\$600,000.00) / 30% REGIONAL (\$450,000.00) / 30% DIVISION (\$450,000.00) TIER FUNDING.	\$1,500,000.00
STATEWIDE M-0479B SW/REG/DIV	WBS 49642.1.1 PRELIMINARY ENGINEERING FOR MISCELLANEOUS PROJECTS. \$1,700,000.00 HAS PREVIOUSLY BEEN APPROVED FOR PRELIMINARY ENGINEERING. ADDITIONAL FUNDS ARE REQUESTED USING 40% STATEWIDE (\$400,000.00) / 30% REGIONAL (\$300,000.00) / 30% DIVISION (\$300,000.00) TIER FUNDING.	\$1,000,000.00

TOWN / COUNTY DIVISION PROJ. CATEGORY	PROJECT DESCRIPTION		ESTIMATED COST
STATEWIDE M-0539 SW/REG/DIV	WBS 49082.4.5 MITIGATION FOR FRENCH BROAD 0105. \$3 HAS PREVIOUSLY BEEN APPROVED FOR MITIGATION BANK CREDITS. ADDITIONAL F REQUESTED USING 40% STATEWIDE (\$ 30% REGIONAL (\$75,000.00) / 30% DIVISION TIER FUNDING.	R PRIVATE UNDS ARE 100,000.00) /	\$250,000.00
STATEWIDE M-0539ZD STATEWIDE	WBS 49082.3.5 NORTHERN LONG EARED BAT. \$500,000.00 PREVIOUSLY BEEN APPROVED FOR SPECI PROJECTS. ADDITIONAL FUNDS ARE REQU	IAL	\$100,000.00
DIVISION STRATEG	IC TRANSPORTATION INVESTMENTS	26 PROJECTS	\$10,758,024.76
BONUSALLOC STR	ATEGIC TRANSPORTATION INVESTMENTS	3 PROJECTS	\$1,050,000.00
REG/DIV STRATEG	IC TRANSPORTATION INVESTMENTS	1 PROJECT	\$650,000.00
REGIONAL STRATE	EGIC TRANSPORTATION INVESTMENTS	31 PROJECTS	\$3,095,608.48
STATEWIDE STRAT	EGIC TRANSPORTATION INVESTMENTS	12 PROJECTS	\$5,805,939.98
SW/BA STRATEGIC	TRANSPORTATION INVESTMENTS	1 PROJECT	\$31,000,000.00
SW/REG STRATEGI	C TRANSPORTATION INVESTMENTS	1 PROJECT	\$750,000.00
SW/REG/DIV STRAT	TEGIC TRANSPORTATION INVESTMENTS	3 PROJECTS	\$2,750,000.00
STRATEGIC TRANS	SPORTATION INVESTMENTS	78 PROJECTS	\$55,859,573.22

\*\*\*Correction and resubmission from March 2, 2023 Board Approval (Page K-2) As reads:

WAKE WBS 46315.1.1 \$13,050.00

DIV. 5 RALEIGH DURHAM INTERNATIONAL AIRPORT (RDU).

AV-5700 RECONSTRUCT RUNWAY 5L-23R. \$500,000.00 HAS

STATEWIDE PREVIOUSLY BEEN APPROVED FOR PRELIMINARY

ENGINEERING. ADDITIONAL FUNDS ARE REQUESTED.

ENGINEERING. ADDITIONAL FUNDS ARE REQUESTI

WBS WILL BE CLOSED.

#### \*\*\*The correction should be:

WAKE WBS 46315.1.1 \$13,050.00

DIV. 5 RALEIGH DURHAM INTERNATIONAL AIRPORT (RDU).

AV-5700 RECONSTRUCT RUNWAY 5L-23R. \$500,000.00 HAS

STATEWIDE PREVIOUSLY BEEN APPROVED FOR PRELIMINARY

ENGINEERING. ADDITIONAL FUNDS ARE REQUESTED.

L-1

## NCDOT APRIL 2023 BOARD OF TRANSPORTATION AGENDA APPROVAL OF FUNDS FOR SPECIFIC SPOT SAFETY IMPROVEMENT PROJECTS AND FOR SPECIFIC SPOT MOBILITY PROJECTS

TOWN / COUNTY DIVISION PROJ.	PROJECT DESCRIPTION	ESTIMATED COST
BERTIE CO. DIV. 1 SS-6001A	WBS 48859.3.1 NC 308 BETWEEN WINDSOR AND LEWISTON WOODVILLE. \$94,500 IN SPOT SAFETY CONSTRUCTION FUNDS HAS PREVIOUSLY BEEN APPROVED FOR RUMBLE STRIPES INSTALLATION AND SIGN REVISIONS. ADDITIONAL FUNDS ARE NEEDED DUE TO CONSTRUCTION COST INCREASES. FILE 01-19-56614-1	\$368,500.00
BERTIE, NORTHAMPTON COS. DIV. 1 SS-6001B	WBS 48866.1.1  NC 308 BETWEEN SR 1134 (GRIFFINS QUARTER ROAD) IN BERTIE COUNTY AND US 258 IN NORTHAMPTON COUNTY. \$8,100 IN SPOT SAFETY PRELIMINARY ENGINEERING FUNDS HAS PREVIOUSLY BEEN APPROVED FOR RUMBLE STRIPES INSTALLATION AND SIGN REVISIONS. PROJECT WILL BE CONSTRUCTED UNDER SS-6201H (50691). DELETE PROJECT, REDUCE FUNDS, AND CLOSE. FILE 01-19-56760-1	(\$8,012.19)
BERTIE, NORTHAMPTON COS. DIV. 1 SS-6001B	WBS 48866.3.1 NC 308 BETWEEN SR 1134 (GRIFFINS QUARTER ROAD) IN BERTIE COUNTY AND US 258 IN NORTHAMPTON COUNTY. \$56,700 IN SPOT SAFETY CONSTRUCTION FUNDS HAS PREVIOUSLY BEEN APPROVED FOR RUMBLE STRIPES INSTALLATION AND SIGN REVISIONS. PROJECT WILL BE CONSTRUCTED UNDER SS-6201H (50691). DELETE PROJECT, REDUCE FUNDS, AND CLOSE. FILE 01-19-56760-2	(\$56,700.00)

TOWN / COUNTY DIVISION PROJ.	PROJECT DESCRIPTION	ESTIMATED COST
CAMDEN CO. DIV. 1 SS-6001E	WBS 48966.2.1 US 17 AT SR 1251 (MORGAN'S CORNER ROAD); AND US 17 NORTHBOUND AND US 17 BUSINESS. INITIAL SPOT SAFETY RIGHT OF WAY AND UTILITIES FUNDS ARE NEEDED FOR MEDIAN CLOSURE AT SR 1251 AND TRAFFIC SIGNAL INSTALLATION AT US 17 NB AND US 17 BUSINESS. FILE 01-18-54172-3	\$5,000.00
CAMDEN CO. DIV. 1 SS-6001E	WBS 48966.3.1 US 17 AT SR 1251 (MORGAN'S CORNER ROAD); AND US 17 NORTHBOUND AND US 17 BUSINESS. \$400,000 IN SPOT SAFETY CONSTRUCTION FUNDS HAS PREVIOUSLY BEEN APPROVED FOR MEDIAN CLOSURE AT SR 1251 AND TRAFFIC SIGNAL INSTALLATION AT US 17 NB AND US 17 BUSINESS. REDUCE FUNDS DUE TO DECREASED COST ESTIMATE. FILE 01-18-54172-4	(\$5,000.00)
CURRITUCK CO. DIV. 1 SS-6001N	WBS 49376.3.1 NC 168 (CARATOKE HIGHWAY) AT SR 1227 (SOUTH MILLS ROAD)/CURRITUCK GRAIN DRIVEWAY. \$176,400 IN SPOT SAFETY CONSTRUCTION FUNDS HAS PREVIOUSLY BEEN APPROVED FOR TRAFFIC SIGNAL INSTALLATION. ADDITIONAL FUNDS ARE NEEDED DUE TO CONSTRUCTION COST INCREASES. INCREASE FUNDS AND CLOSE. FILE 01-20-61362-1	\$12,345.04

ACCORDING TO EXECUTIVE ORDER NO. 2 AND G.S. 143B-350(G) THE BOARD IS REQUESTED TO CONCUR WITH STAFF RECOMMENDATIONS AND DELEGATE AUTHORITY TO THE SECRETARY TO APPROVE FUNDS FOR SPECIFIC SPOT SAFETY AND SPOT MOBILITY IMPROVEMENT PROJECTS

TOWN / COUNTY DIVISION PROJ.	PROJECT DESCRIPTION	ESTIMATED COST
DIVISIONWIDE CO. DIV. 3 SM-5703A	WBS 48729.3.1 DIV. 3 SCHOOL REIMBURSEMENT - FUNDS TO PROVIDE REIMBURSEMENTS FOR ROAD IMPROVEMENTS ADJACENT TO SCHOOLS PER 136-18(29A). \$3,043,929.97 IN SPOT MOBILITY CONSTRUCTION FUNDS HAS PREVIOUSLY BEEN APPROVED FOR ROAD IMPROVEMENTS ADJACENT TO SCHOOLS IN DIVISION 3 PER 136-18(29A). ADDITIONAL FUNDS ARE NEEDED FOR ADDITIONAL REIMBURSEMENTS. FILE 03-19-001-4	\$360,000.00
JOHNSTON CO. DIV. 4 SS-6004BG	WBS 49812.3.1 NC 210 AT SR 1309 (OLD FAIRGROUND ROAD). \$1,000 IN SPOT SAFETY CONSTRUCTION FUNDS HAS PREVIOUSLY BEEN APPROVED FOR TRAFFIC SIGNAL REVISIONS. ADDITIONAL FUNDS ARE NEEDED DUE TO CONSTRUCTION COST INCREASES. INCREASE FUNDS AND CLOSE. FILE 04-21-64312-1	\$647.81
RALEIGH/WAKE CO. DIV. 5 SM-5705J	WBS 47710.3.1 SR 1647 (EBENEZER CHURCH ROAD) AT SR 1837 (WESTGATE ROAD). \$350,000 IN SPOT MOBILITY CONSTRUCTION FUNDS HAS PREVIOUSLY BEEN APPROVED FOR TURN LANE CONSTRUCTION. ADDITIONAL FUNDS ARE NEEDED DUE TO CONSTRUCTION COST INCREASES. FILE 05-17-8010-1	\$85,000.00

TOWN/COUNTY DIVISION PROJ.	PROJECT DESCRIPTION	ESTIMATED COST
RALEIGH/WAKE CO. DIV. 5 SS-6005W	WBS 49595.3.1 SR 2298 (EDENTON STREET ) AT WILMINGTON STREET; SR 2298 (EDENTON STREET) AT SALISBURY STREET; SR 5809 (MORGAN STREET) AT WILMINGTON STREET; AND, SR 5809 (MORGAN STREET) AT SALISBURY STREET. \$171,000 IN SPOT SAFETY CONSTRUCTION FUNDS HAS PREVIOUSLY BEEN APPROVED FOR ACCESSIBLE PEDESTRIAN SIGNAL INSTALLATION AND WITH RAMP REVISIONS. ADDITIONAL FUNDS ARE NEEDED DUE TO CONSTRUCTION COST INCREASES. FILE 05-20-60273-1	\$30,000.00
CHAPEL HILL, CARRBORO / ORANGE CO. DIV. 7 BL-0044	WBS 49998.1.1 NC 54 FROM WESTBROKK DRIVE IN CARRBORO TO WEST OF US 15/ US 501/ NC 86 (SOUTH COLUMBIA STREET) INTERCHANGE IN CHAPEL HILL. \$175,000 IN SPOT SAFETY PRELIMINARY ENGINEERING FUNDS HAS PREVIOUSLY BEEN APPROVED FOR PEDESTRIAN IMPROVEMENTS INCLUDING REFUGE ISLANDS, CROSSWALKS, AND PEDESTRIAN SIGNALS. REDUCE FUNDS DUE TO DECREASED COST ESTIMATE. FILE 07-21-5259-3	(\$75,000.00)

TOWN / COUNTY DIVISION PROJ.	PROJECT DESCRIPTION	ESTIMATED COST
CHAPEL HILL, CARRBORO / ORANGE CO. DIV. 7 BL-0044	WBS 49998.2.1 NC 54 FROM WESTBROKK DRIVE IN CARRBORO TO WEST OF US 15/ US 501/ NC 86 (SOUTH COLUMBIA STREET) INTERCHANGE IN CHAPEL HILL. \$70,000 IN SPOT SAFETY RIGHT OF WAY FUNDS HAS PREVIOUSLY BEEN APPROVED FOR PEDESTRIAN IMPROVEMENTS INCLUDING REFUGE ISLANDS, CROSSWALKS, AND PEDESTRIAN SIGNALS. REDUCE FUNDS AND CLOSE DUE TO DECREASED COST ESTIMATE. FILE 07-21-5259-1	(\$70,000.00)
CHAPEL HILL, CARRBORO / ORANGE CO. DIV. 7 BL-0044	WBS 49998.2.2 NC 54 FROM WESTBROKK DRIVE IN CARRBORO TO WEST OF US 15/ US 501/ NC 86 (SOUTH COLUMBIA STREET) INTERCHANGE IN CHAPEL HILL. \$15,000 IN SPOT SAFETY UTILITIES FUNDS HAS PREVIOUSLY BEEN APPROVED FOR PEDESTRIAN IMPROVEMENTS INCLUDING REFUGE ISLANDS, CROSSWALKS, AND PEDESTRIAN SIGNALS. REDUCE FUNDS AND CLOSE DUE TO DECREASED COST ESTIMATE. FILE 07-21-5259-2	(\$15,000.00)
MONROE / UNION CO. DIV. 10	WBS 49920 US 74 AND NC 200 IN MONROE. INITIAL SPOT SAFETY FUNDS ARE NEEDED FOR DUAL LEFT TURN LANES INSTALLATION. (THESE ARE COMPANION FUNDS TO SMALL CONSTRUCTION PROJECT 49920.) FILE 10-17- 277-8	\$425,000.00

TOWN/COUNTY DIVISION PROJ.	PROJECT DESCRIPTION	ESTIMATED COST
UNION CO. DIV. 10 SM-5710N	WBS 48910.3.1 SR 1004 (LAWYERS ROAD) AND SR 1514 (ROCKY RIVER ROAD) NEAR INDIAN TRAIL. \$750,000 IN SPOT MOBILITY CONSTRUCTION FUNDS HAS PREVIOUSLY BEEN APPROVED FOR ROUNDABOUT INSTALLATION. THIS PROJECT WAS SET UP AS A STATE FUNDS MATCH TO ALLOCATED STBG-DA FUNDS FOR THE LOCATION. TRANSFER \$750,000 FROM SM-5710N (WBS 48910.3.1) TO W-5710AS (44856. 3.47) FOR THE STATE MATCH NEEDED, AND THEN CLOSE WBS 48910.3.1. FILE 10-19-202-1	\$0.00
CHARLOTTE / MECKLENBURG CO. DIV. 10 SS-6210G	WBS 50328 SR 3998 (SOUTH BOULEVARD) AND SHARON LAKES/ SWEDEN ROAD. \$117,000 IN SPOT SAFETY FUNDS HAS PREVIOUSLY BEEN APPROVED FOR MEDIAN INSTALLATION AND PAVEMENT OVERLAY. ADDITIONAL FUNDS ARE NEEDED DUE TO CONSTRUCTION COST INCREASES. INCREASE FUNDS AND CLOSE. FILE 10-21-244-1	\$5,986.66
CHARLOTTE / MECKLENBURG CO. DIV. 10 SS-6210R	WBS 50776 US 21 (SUNSET ROAD) AND MILHAVEN LANE. INITIAL SPOT SAFETY FUNDS ARE NEEDED FOR PEDESTRIAN CROSSING AND SIGNAL INSTALLATION. FILE 10-22-216	\$73,000.00

TOWN/COUNTY DIVISION PROJ.	PROJECT DESCRIPTION	ESTIMATED COST
WEDDINGTON / UNION CO. DIV. 10 U-6090	WBS 47884.1.1 SR 1344 (WEDDINGTON MATTHEWS ROAD) AT SR 1345 (TILLEY MORRIS ROAD). \$157,500 IN SPOT SAFETY PRELIMINARY ENGINEERING FUNDS HAS PREVIOUSLY BEEN APPROVED FOR ROUNDABOUT INSTALLATION. THIS PROJECT IS BEING SET UP AS A 20% COMPANION MATCH TO ALLOCATED STPG-DA FUNDS FOR THE LOCATION. REDUCE FUNDS DUE TO DECREASED COST ESTIMATE. FILE 10-17-205-6	(\$54,000.00)
WEDDINGTON / UNION CO. DIV. 10 U-6090	WBS 47884.2.1 SR 1344 (WEDDINGTON MATTHEWS ROAD) AT SR 1345 (TILLEY MORRIS ROAD). \$70,000 IN SPOT SAFETY RIGHT OF WAY FUNDS HAS PREVIOUSLY BEEN APPROVED FOR ROUNDABOUT INSTALLATION. THIS PROJECT IS BEING SET UP AS A 20% COMPANION MATCH TO ALLOCATED STPG-DA FUNDS FOR THE LOCATION. ADDITIONAL FUNDS ARE NEEDED DUE TO RIGHT OF WAY COST INCREASES. FILE 10-17-205-7	\$54,000.00
BUNCOMBE CO. DIV. 13 SS-6013I	WBS 49276.3.1 NC 63 (LEICESTER HIGHWAY) AT SR 1374 (ODONALD ROAD)/ASHEVILLE SPRINGS CIRCLE NEAR ASHEVILLE. \$54,000 IN SPOT SAFETY CONSTRUCTION FUNDS HAS PREVIOUSLY BEEN APPROVED FOR TRAFFIC SIGNAL REVISIONS. ADDITIONAL FUNDS ARE NEEDED DUE TO CONSTRUCTION COST INCREASES. INCREASE FUNDS AND CLOSE. FILE 13-20-202-1	\$4,959.19

L-8

## NCDOT APRIL 2023 BOARD OF TRANSPORTATION AGENDA APPROVAL OF FUNDS FOR SPECIFIC SPOT SAFETY IMPROVEMENT PROJECTS AND FOR SPECIFIC SPOT MOBILITY PROJECTS

ACCORDING TO EXECUTIVE ORDER NO. 2 AND G.S. 143B-350(G) THE BOARD IS REQUESTED TO CONCUR WITH STAFF RECOMMENDATIONS AND DELEGATE AUTHORITY TO THE SECRETARY TO APPROVE FUNDS FOR SPECIFIC SPOT SAFETY AND SPOT MOBILITY IMPROVEMENT PROJECTS

TOWN/COUNTY	PROJECT	ESTIMATED
DIVISION	DESCRIPTION	COST
PROJ.		

BUNCOMBE CO. WBS 49277.3.1 \$28,917.52

DIV. 13 US 19-23 (SMOKEY PARK HIGHWAY) AT SR 1141 SS-6013J (LUTHER ROAD) NEAR CANDLER. \$72,000 IN SPOT

SAFETY CONSTRUCTION FUNDS HAS PREVIOUSLY BEEN APPROVED FOR TRAFFIC SIGNAL REVISIONS. ADDITIONAL FUNDS ARE NEEDED DUE TO CONSTRUCTION COST INCREASES. INCREASE

FUNDS AND CLOSE. FILE 13-20-201-1

ITEM L SUMMARY 21 PROJECTS \$1,169,644.03

\*\*\*Correction and resubmission from March 2, 2023 Board Approval (Page L-1) As reads:

SHALLOTTE / WBS 50771 \$258,000.00

BRUNSWICK US 17 SOUTHBOUND RAMP AND NC 130. INITIAL CO. SPOT MOBILITY FUNDS ARE NEEDED FOR TRAFFIC

DIV. 2 SIGNAL INSTALLATION.

SM-6102C FILE 03-22-69526

<sup>\*\*\*</sup>The correction should be:

SHALLOTTE / WBS 50771 \$258,000.00

BRUNSWICK US 17 SOUTHBOUND RAMP AND NC 130. INITIAL CO. SPOT MOBILITY FUNDS ARE NEEDED FOR TRAFFIC

DIV. 3 SIGNAL INSTALLATION.

SM-6103A FILE 03-22-69526

TOWN/COUNTY PROJ. CATEGORY	PROJECT DESCRIPTION	ESTIMATED COST
	Division 1	
CURRITUCK CO. HS-2001A REGIONAL	WBS 49296.1.2, FEDERAL NO. 0158081 US 158 AT SR 1147 (INDIAN TOWN ROAD). \$115,210.00 HAS PREVIOUSLY BEEN APPROVED FOR PRELIMINARY ENGINEERING. FUNDS NEED TO BE DECREASED (\$113,872.00). WORK ASSOCIATED WITH THIS WBS IS COMPLETE. THIS WBS WILL BE CLOSED.	(\$113,872.00) Cost (\$102,485.00) Fed. (\$11,387.00) State
NORTHAMPTON CO. I-5839 STATEWIDE	WBS 53045.3.3, FEDERAL NO. 0095075 I-95 FROM MILE MARKER 172 (CHOCKOYOTTE CREEK) TO MILE MARKER 182 (VIRGINIA STATE LINE). \$2,100,132.00 HAS PREVIOUSLY BEEN APPROVED FOR CONSTRUCTION. FUNDS NEED TO BE DECREASED (\$911,604.00). WORK ASSOCIATED WITH THIS WBS IS COMPLETE. THIS WBS WILL BE CLOSED.	(\$911,604.00) Cost (\$729,283.00) Fed. (\$182,321.00) State
MARTIN CO. R-4705 DIVISION	WBS 38932.2.3, FEDERAL NO. STP-1142(011) SR 1142 (PRISON CAMP ROAD) FROM NC 903 TO SR 1182 (EAST COLLEGE ROAD). \$3,450,000.00 HAS PREVIOUSLY BEEN APPROVED FOR UTILITIES. ADDITIONAL FUNDS ARE REQUESTED.	\$2,100,000.00 Cost \$1,680,000.00 Fed. \$420,000.00 State
MULTIPLE COS. R-5781AD DIVISION	WBS 44911.1.23, FEDERAL NO. 4491102 ADA RAMPS (AMERICANS WITH DISABILITIES ACT) CURB RAMP UPGRADES AT VARIOUS LOCATIONS IN BERTIE, HERFORD, AND NORTHAMPTON COUNTIES. FUNDS ARE NEEDED FOR PRELIMINARY ENGINEERING. STATE MATCH USES DIVISION CONTRACT RESURFACING FUNDS.	\$15,000.00 Cost \$12,000.00 Fed. \$3,000.00 State

TOWN/COUNTY PROJ. CATEGORY	PROJECT DESCRIPTION	ESTIMATED COST
	Division 1	
PASQUOTANK CO. R-5781CF DIVISION	WBS 44911.1.24, FEDERAL NO. 4491101 ADA RAMPS (AMERICANS WITH DISABILITIES ACT) CURB RAMP UPGRADES AT VARIOUS LOCATIONS IN ELIZABETH CITY. FUNDS ARE NEEDED FOR PRELIMINARY ENGINEERING. STATE MATCH USES DIVISION CONTRACT RESURFACING FUNDS.	\$15,000.00 Cost \$12,000.00 Fed. \$3,000.00 State
CAMDEN CO. W-5701D STATEWIDE	WBS 44847.1.4, FEDERAL NO. HSIP-0017(177) US 17 AT SR 1251 (MORGANS CORNER ROAD). \$120,000.00 HAS PREVIOUSLY BEEN APPROVED FOR PRELIMINARY ENGINEERING. FUNDS NEED TO BE DECREASED (\$119,771.00). WORK ASSOCIATED WITH THIS WBS IS COMPLETE. THIS WBS WILL BE CLOSED.	(\$119,771.00) Cost (\$108,000.00) Fed. (\$11,771.00) State

TOWN/COUNTY PROJ. CATEGORY	PROJECT DESCRIPTION	ESTIMATED COST
	Division 2	
PITT CO. B-4603 DIVISION	WBS 38429.1.FD2, FEDERAL NO. BRZ-1715(3) REPLACE BRIDGE #29 OVER FORK SWAMP ON SR 1715. \$435,000.00 HAS PREVIOUSLY BEEN APPROVED FOR PRELIMINARY ENGINEERING. ADDITIONAL FUNDS ARE REQUESTED.	\$40,000.00 Cost \$32,000.00 Fed. \$8,000.00 State
PITT CO. B-4607 DIVISION	WBS 38432.3.3, FEDERAL NO. BRZ-1923(11) REPLACE BRIDGE #43 OVER SWIFT CREEK ON SR 1923. \$1,700,000.00 HAS PREVIOUSLY BEEN APPROVED FOR CONSTRUCTION. ADDITIONAL FUNDS ARE REQUESTED.	\$75,000.00 Cost \$60,000.00 Fed. \$15,000.00 State
BEAUFORT CO. HS-2002D STATEWIDE	WBS 49300.3.5, FEDERAL NO. 0264073 US 264 AT SR 1410 (VOA ROAD). \$789,000.00 HAS PREVIOUSLY BEEN APPROVED FOR CONSTRUCTION. ADDITIONAL FUNDS ARE REQUESTED.	\$100,000.00 Cost \$90,000.00 Fed. \$10,000.00 State
PITT CO. HS-2002E REGIONAL	WBS 49300.3.6, FEDERAL NO. 0264074 US 264 ALTERNATE (GREENVILLE BOULEVARD) AT SR 1534 (OLD PACTOLUS ROAD). \$705,000.00 HAS PREVIOUSLY BEEN APPROVED FOR CONSTRUCTION. ADDITIONAL FUNDS ARE REQUESTED.	\$27,000.00 Cost \$24,300.00 Fed. \$2,700.00 State
CARTERET CO. HS-2002H REGIONAL	WBS 49300.3.11, FEDERAL NO. 0058026 NC 58 (WEST FORT MACON ROAD) AT ATLANTIC STATION SHOPPING CENTER/ATLANTIC BEACHTOWN PARK. \$9,000.00 HAS PREVIOUSLY BEEN APPROVED FOR CONSTRUCTION. ADDITIONAL FUNDS ARE REQUESTED.	\$3,000.00 Cost \$2,700.00 Fed. \$300.00 State
PITT CO. HS-2002R DIVISION	WBS 49300.3.21, FEDERAL NO. 1702004 SR 1702 (EVANS STREET) AT HOWELL STREET. FUNDS ARE NEEDED FOR CONSTRUCTION TO INSTALL TRAFFIC SIGNAL WITH PEDESTRIAN ACCOMMODATIONS.	\$400,000.00 Cost \$360,000.00 Fed. \$40,000.00 State

TOWN/COUNTY PROJ. CATEGORY	PROJECT DESCRIPTION	ESTIMATED COST
	Division 2	
MULTIPLE COS. HS-2002T REGIONAL	WBS 49300.3.23, FEDERAL NO. 0264079 US 264 BETWEEN THE WILSON COUNTY LINE IN GREENE COUNTY AND SR 1128 (DAVENPORT FARM ROAD)/SR 1206 (BELL ARTHER ROAD) IN PITT COUNTY. FUNDS ARE NEEDED FOR CONSTRUCTION TO INSTALL RUMBLE STRIPES.	\$378,000.00 Cost \$340,200.00 Fed. \$37,800.00 State
CARTERET CO. HS-2002U DIVISION	WBS 49300.3.24, FEDERAL NO. 1310010 SR 1310 (LENNOXVILLE ROAD) AT CARTERET AVENUE. FUNDS ARE NEEDED FOR CONSTRUCTION TO INSTALL CROSSWALK SIGNALIZATION.	\$25,000.00 Cost \$22,500.00 Fed. \$2,500.00 State
CRAVEN CO. HS-2002V REGIONAL	WBS 49300.1.25, FEDERAL NO. 4930001 NC 55 AT SR 1215 (SIMMONS STREET). FUNDS ARE NEEDED FOR PRELIMINARY ENGINEERING.	\$4,000.00 Cost \$3,600.00 Fed. \$400.00 State
CRAVEN CO. HS-2002W REGIONAL	WBS 49300.1.26, FEDERAL NO. 4930002 NC 55 AT SR 1309/1402 (GLENBURNIE ROAD). FUNDS ARE NEEDED FOR PRELIMINARY ENGINEERING.	\$4,000.00 Cost \$3,600.00 Fed. \$400.00 State
PITT CO. HS-2002X DIVISION	WBS 49300.1.27, FEDERAL NO. 4930003 SR 1725 (COUNTRY HOME ROAD) AT THE EXISTING CROSSWALK 600 FEET SOUTH OF DISTRICT PARK DRIVE. FUNDS ARE NEEDED FOR PRELIMINARY ENGINEERING.	\$1,000.00 Cost \$900.00 Fed. \$100.00 State
MULTIPLE COS. R-5782GH DIVISION	WBS 44912.3.23, FEDERAL NO. 0220107 ADA RAMPS (AMERICANS WITH DISABILITIES ACT) CURB RAMP UPGRADES AT VARIOUS LOCATIONS IN GREENE, JONES, AND LENOIR COUNTIES. FUNDS ARE NEEDED FOR CONSTRUCTION. STATE MATCH USES DIVISION CONTRACT RESURFACING FUNDS.	\$100,000.00 Cost \$80,000.00 Fed. \$20,000.00 State

TOWN/COUNTY PROJ. CATEGORY	PROJECT DESCRIPTION	ESTIMATED COST
	Division 2	
MULTIPLE COS. R-5782PA DIVISION	WBS 44912.3.22, FEDERAL NO. 0220107 ADA RAMPS (AMERCIANS WITH DISABILITIES ACT) CURB RAMP UPGRADES AT VARIOUS LOCATIONS IN CRAVEN AND PAMLICO COUNTIES. FUNDS ARE NEEDED FOR CONSTRUCTION. STATE MATCH USES DIVISION CONTRACT RESURFACING FUNDS.	\$300,000.00 Cost \$240,000.00 Fed. \$60,000.00 State
PITT CO. U-5730 REGIONAL	WBS 54021.1.1, FEDERAL NO. NHP-0013(045) US 13 (MEMORIAL DRIVE) AT NC 43 (5TH STREET). \$245,000.00 HAS PREVIOUSLY BEEN APPROVED FOR PRELIMINARY ENGINEERING. ADDITIONAL FUNDS ARE REQUESTED.	\$35,000.00 Cost \$28,000.00 Fed. \$7,000.00 State
BEAUFORT CO. W-5702I REGIONAL	WBS 44848.1.9, FEDERAL NO. HSIP-0264(065) US 264 AT NC 32. \$255,000.00 HAS PREVIOUSLY BEEN APPROVED FOR PRELIMINARY ENGINEERING. ADDITIONAL FUNDS ARE REQUESTED.	\$110,000.00 Cost \$99,000.00 Fed. \$11,000.00 State
MULTIPLE COS. W-5802E STATEWIDE	WBS 48947.3.6, FEDERAL NO. 0070238 US 70 BETWEEN NUNN STREET AND SR 1605 (FRIENDLY ROAD) IN MOREHEAD CITY (CARTERET COUNTY), AND NC 55 BETWEEN US 17 IN BRIDGETON (CRAVEN COUNTY), AND SR 1210 (1ST STREET) IN BAYBORO (PAMLICO COUNTY). \$840,000.00 HAS PREVIOUSLY BEEN APPROVED FOR CONSTRUCTION. FUNDS NEED TO BE DECREASED (\$640,000.00). WORK ASSOCIATED WITH THIS WBS IS COMPLETE. THIS WBS WILL BE CLOSED.	(\$640,000.00) Cost (\$576,000.00) Fed. (\$64,000.00) State

TOWN/COUNTY PROJ. CATEGORY	PROJECT DESCRIPTION	ESTIMATED COST
	Division 3	
BRUNSWICK CO. B-5629 DIVISION	WBS 45584.1.1, FEDERAL NO. BRZ-1515(011) REPLACE BRIDGE #40 OVER MILLS CREEK ON SR 1515. \$463,002.00 HAS PREVIOUSLY BEEN APPROVED FOR PRELIMINARY ENGINEERING. ADDITIONAL FUNDS ARE NEEDED TO COVER EXPENDITURES THAT HAVE OR WILL EXCEED THE PREVIOUSLY AUTHORIZED BUDGET.	\$75,000.00 Cost \$60,000.00 Fed. \$15,000.00 State
DUPLIN CO. B-5647 DIVISION	WBS 45602.2.1, FEDERAL NO. BRZ-1135(011) REPLACE BRIDGE #52 OVER ROCK FISH CREEK ON SR 1135. FUNDS ARE NEEDED FOR FULL RIGHT OF WAY.	\$60,000.00 Cost \$48,000.00 Fed. \$12,000.00 State
DUPLIN CO. B-5647 DIVISION	WBS 45602.1.2, FEDERAL NO. BRZ-1135(011) REPLACE BRIDGE #52 OVER ROCK FISH CREEK ON SR 1135. \$286,000.00 HAS PREVIOUSLY BEEN APPROVED FOR PRELIMINARY ENGINEERING. ADDITIONAL FUNDS ARE REQUESTED.	\$150,000.00 Cost \$120,000.00 Fed. \$30,000.00 State
SAMPSON CO. B-6049 DIVISION	WBS 48324.1.1, FEDERAL NO. BRZ-1206(011) REPLACE BRIDGE #72 OVER GREAT COHARIE CREEK ON SR 1206. \$321,000.00 HAS PREVIOUSLY BEEN APPROVED FOR PRELIMINARY ENGINEERING. ADDITIONAL FUNDS ARE REQUESTED.	\$150,000.00 Cost \$120,000.00 Fed. \$30,000.00 State
DUPLIN/ PENDER COS. I-5940 STATEWIDE	WBS 45883.3.GV1, FEDERAL NO. STBGIM-0040(075) I-40 FROM EAST OF THE DUPLIN COUNTY LINE (MILEMARKER 360) TO WEST OF US 117 (MILEMARKER 389.5). \$38,159,499.00 HAS PREVIOUSLY BEEN APPROVED FOR CONSTRUCTION. ADDITIONAL FUNDS ARE REQUESTED.	\$500,000.00 Cost \$400,000.00 Fed. \$100,000.00 State

TOWN/COUNTY PROJ. CATEGORY	PROJECT DESCRIPTION	ESTIMATED COST
	Division 3	
DIVISIONWIDE CO. R-5783G R-5783H DIVISION	WBS 44913.3.8, FEDERAL NO. 4491301 ADA RAMPS (AMERICANS WITH DISABILITIES ACT) CURB RAMP UPGRADES AT VARIOUS LOCATIONS DIVISIONWIDE; R-5783G AND R-5783H ARE COMBINED FOR LETTING. FUNDS ARE NEEDED FOR CONSTRUCTION. STATE MATCH USES DIVISION CONTRACT RESURFACING FUNDS.	\$2,000,000.00 Cost \$1,800,000.00 Fed. \$200,000.00 State
NEW HANOVER CO. U-5702 STATEWIDE	WBS 50113.1.FS1, FEDERAL NO. NHPP-0132(009) NC 132 FROM SR 2048 (GORDON ROAD) TO US 421 (CAROLINA BEACH ROAD) IN WILMINGTON. \$820,000.00 HAS PREVIOUSLY BEEN APPROVED FOR PRELIMINARY ENGINEERING. FUNDS NEED TO BE DECREASED (\$365,575.00). WORK ASSOCIATED WITH THIS WBS IS COMPLETE. THIS WBS WILL BE CLOSED.	(\$365,575.00) Cost (\$292,460.00) Fed. (\$73,115.00) State
BRUNSWICK CO. W-5601GA STATEWIDE	WBS 50138.3.184, FEDERAL NO. HSIP-0017(158) US 17 AND SR 1165 (THOMASBORO ROAD)/SR 1304 (PEA LANDING ROAD). \$3,150,000.00 HAS PREVIOUSLY BEEN APPROVED FOR CONSTRUCTION. ADDITIONAL FUNDS ARE REQUESTED.	\$500,000.00 Cost \$450,000.00 Fed. \$50,000.00 State
BRUNSWICK CO. W-5703H STATEWIDE	WBS 44849.3.8, FEDERAL NO. HSIP-0017(169) US 17 (OCEAN HIGHWAY) AND SR 1303 (HICKMAN ROAD) AND US 17 AND S. MIDDLETON DRIVE. \$2,100,000.00 HAS PREVIOUSLY BEEN APPROVED FOR CONSTRUCTION. ADDITIONAL FUNDS ARE REQUESTED.	\$200,000.00 Cost \$180,000.00 Fed. \$20,000.00 State
NEW HANOVER CO. W-5703R REGIONAL	WBS 44849.3.18, FEDERAL NO. HSIP-0132(013) NC 132 (SOUTH COLLEGE ROAD) AND BRAGG DRIVE. \$625,000.00 HAS PREVIOUSLY BEEN APPROVED FOR CONSTRUCTION. ADDITIONAL FUNDS ARE REQUESTED.	\$324,000.00 Cost \$291,600.00 Fed. \$32,400.00 State

TOWN/COUNTY PROJ. CATEGORY	PROJECT DESCRIPTION	ESTIMATED COST
	Division 4	
WILSON CO. HS-2004O DIVISION	WBS 49306.1.16, FEDERAL NO. 1320011 SR 1320 (AIRPORT BOULEVARD) AT CHELSEA DRIVE, AND SR 1320 AT JETSTREAM DRIVE IN WILSON. \$10,000.00 HAS PREVIOUSLY BEEN APPROVED FOR PRELIMINARY ENGINEERING. ADDITIONAL FUNDS ARE REQUESTED.	\$10,000.00 Cost \$9,000.00 Fed. \$1,000.00 State
MULTIPLE COS. HS-2004R REGIONAL	WBS 49306.3.19, FEDERAL NO. HSIP-0258(034) US 258 BETWEEN THE PITT COUNTY LINE AND US 64 IN EDGECOMBE COUNTY; AND US 258 BETWEEN PRINCEVILLE IN EDGECOMBE COUNTY AND SR 1102 (MULLIN ROAD) IN HALIFAX COUNTY. FUNDS ARE NEEDED FOR CONSTRUCTION TO INSTALL LONG- LIFE PAVEMENT MARKINGS, SNOWPLOWABLE PAVEMENT MARKERS, AND RUMBLE STRIPES.	\$780,000.00 Cost \$702,000.00 Fed. \$78,000.00 State
EDGECOMBE CO. I-6041 STATEWIDE	WBS 47990.3.1, FEDERAL NO. 4799031 US 64 (FUTURE I-87), SR 1225 (KINGSBORO ROAD) TO NC 33. PAVEMENT REHABILITATION. FUNDS ARE NEEDED FOR CONSTRUCTION BASED ON THE ESTIMATE FROM THE 12-MONTH TENTATIVE LETTING LIST. THIS IS A TWO-YEAR CASH FLOW PROJECT WITH \$6,219,200.00 IN FY23 AND \$17,700,800.00 IN FY24, AND STATE MATCH OF \$1,554,800.00 IN FY23, AND \$4,425,200.00 IN FY24.	\$29,900,000.00 Cost \$23,920,000.00 Fed. \$5,980,000.00 State
EDGECOMBE CO. I-6041A STATEWIDE	WBS 47990.3.2, FEDERAL NO. 0087048 US 64 (FUTURE I-87). BRIDGE REHABILITATION FOR BRIDGES #320155, #320148, #320153, #320156, #320104, #320320, #320325, #320154, #320157 AND #320326. \$3,250,000.00 HAS PREVIOUSLY BEEN APPROVED FOR CONSTRUCTION. ADDITIONAL FUNDS ARE REQUESTED FOR LOW BID ADJUSTMENT.	\$750,000.00 Cost \$600,000.00 Fed. \$150,000.00 State

TOWN/COUNTY PROJ. CATEGORY	PROJECT DESCRIPTION	ESTIMATED COST
	Division 4	
EDGECOMBE CO. I-6042 STATEWIDE	WBS 47991.3.1, FEDERAL NO. 0087049 US 64 (FUTURE I-87) FROM NC 33 TO THE MARTIN COUNTY LINE. PAVEMENT REHABILITATION. FUNDS ARE NEEDED FOR CONSTRUCTION BASED ON THE ESTIMATE FROM THE 12-MONTH TENTATIVE LETTING LIST. THIS IS A TWO-YEAR CASH FLOW PROJECT WITH FEDERAL FUNDS OF \$4,570,400.00 IN FY23 AND \$11,189,600.00 IN FY24, AND STATE MATCH OF \$1,142,600.00 IN FY23, AND \$2,797,400.00 IN FY24.	\$19,700,000.00 Cost \$15,760,000.00 Fed. \$3,940,000.00 State
NASH CO. I-6045 STATEWIDE	WBS 47994.3.2, FEDERAL NO. NHPIM-087(044) US 64 (FUTURE I-87) FROM SR 1306 (SOUTH OLD FRANKLIN ROAD) TO SR 1603 (OLD CARRIAGE ROAD). PAVEMENT REHABILITATION. FUNDS ARE NEEDED FOR CONSTRUCTION BASED ON THE ESTIMATE FROM THE 12-MONTH TENTATIVE LETTING LIST. THIS IS A THREE-YEAR CASH FLOW PROJECT WITH FEDERAL FUNDS OF \$2,976,800.00 IN FY23, \$9,158,400.00 IN FY24, AND \$3,312,800.00 IN FY25, AND STATE MATCH OF \$744,200.00 IN FY25.	\$19,310,000.00 Cost \$15,448,000.00 Fed. \$3,862,000.00 State
EDGECOMBE CO. R-5784ED DIVISION	WBS 44914.1.24, FEDERAL NO. 4491403 ADA RAMPS (AMERICANS WITH DISABILITIES ACT) CURB RAMP UPGRADES AT VARIOUS LOCATIONS IN ROCKY MOUNT. FUNDS ARE NEEDED FOR PRELIMINARY ENGINEERING. STATE MATCH USES DIVISION CONTRACT RESURFACING FUNDS.	\$5,000.00 Cost \$4,000.00 Fed. \$1,000.00 State
NASH CO. R-5784EE DIVISION	WBS 44914.1.25, FEDERAL NO. 4491401 ADA RAMPS (AMERICANS WITH DISABILITIES ACT) CURB RAMP UPGRADES AT VARIOUS LOCATIONS IN MIDDLESEX, NASHVILLE, AND SPRING HOPE. FUNDS ARE NEEDED FOR PRELIMINARY ENGINEERING. STATE MATCH USES DIVISION CONTRACT RESURFACING FUNDS.	\$5,000.00 Cost \$4,000.00 Fed. \$1,000.00 State

TOWN/COUNTY PROJ. CATEGORY	PROJECT DESCRIPTION	ESTIMATED COST
	Division 4	
JOHNSTON CO. R-5784EF DIVISION	WBS 44914.1.26, FEDERAL NO. 4491402 ADA RAMPS (AMERICANS WITH DISABILITIES ACT) CURB RAMP UPGRADES AT VARIOUS LOCATIONS IN BENSON AND SMITHFIELD. FUNDS ARE NEEDED FOR PRELIMINARY ENGINEERING. STATE MATCH USES DIVISION CONTRACT RESURFACING FUNDS.	\$5,000.00 Cost \$4,000.00 Fed. \$1,000.00 State
HALIFAX CO. R-5784EG DIVISION	WBS 44914.1.27, FEDERAL NO. 4491404 ADA RAMPS (AMERICANS WITH DISABILITIES ACT) CURB RAMP UPGRADES AT VARIOUS LOCATIONS IN WELDON. FUNDS ARE NEEDED FOR PRELIMINARY ENGINEERING. STATE MATCH USES DIVISION CONTRACT RESURFACING FUNDS.	\$5,000.00 Cost \$4,000.00 Fed. \$1,000.00 State
JOHNSTON CO. W-5704S REGIONAL	WBS 44850.3.19, FEDERAL NO. HSIP-0042(077) INTERSECTION OF NC 42 AT NC 96. FUNDS ARE NEEDED FOR CONSTRUCTION FOR A ROUNDABOUT.	\$2,850,000.00 Cost \$2,565,000.00 Fed. \$285,000.00 State

TOWN/COUNTY PROJ. CATEGORY	PROJECT DESCRIPTION	ESTIMATED COST
	Division 5	
GRANVILLE CO. B-5320 DIVISION	WBS 46034.2.1, FEDERAL NO. BRZ-1139(4) REPLACE BRIDGE #96 OVER THE TAR RIVER ON SR 1139. \$300,000.00 HAS PREVIOUSLY BEEN APPROVED FOR RIGHT OF WAY AND UTILITIES. FUNDS NEED TO BE DECREASED (\$236,898.00). WORK ASSOCIATED WITH THIS WBS IS COMPLETE. THIS WBS WILL BE CLOSED.	(\$236,898.00) Cost (\$189,519.00) Fed. (\$47,379.00) State
WAKE CO. B-5321 DIVISION	WBS 46035.1.1, FEDERAL NO. BRZ-1153(7) REPLACE BRIDGE #374 OVER LITTLE BRANCH ON SR 1153. \$1,165,938.00 HAS PREVIOUSLY BEEN APPROVED FOR PRELIMINARY ENGINEERING. FUNDS NEED TO BE DECREASED (\$748,708.00). WORK ASSOCIATED WITH THIS WBS IS COMPLETE. THIS WBS WILL BE CLOSED.	(\$748,708.00) Cost (\$598,967.00) Fed. (\$149,741.00) State
WAKE CO. BL-0024 DIVISION	WBS 49608.3.1, FEDERAL NO. 3112001 SR 3112 (NW CARY PARKWAY) IN THE VICINITY OF BLACK CREEK IN CARY. FUNDS ARE NEEDED FOR CONSTRUCTION FOR SIDEWALK EXTENSIONS AND PEDESTRIAN CROSSING SAFETY IMPROVEMENTS.	\$4,762,500.00 Cost \$2,381,250.00 Fed. \$2,381,250.00 Local
FRANKLIN CO. BL-0053 DIVISION	WBS 50276.1.1, FEDERAL NO. 0520133 FRANKLIN COUNTY RAILS TO TRAILS FROM DOWNTOWN FRAKLINTON TRAIN DEPOT TO SR 1003 (PERRY'S CHAPEL ROAD) USING ABANDONED RAIL CORRIDOR IN FRANKLINTON. FUNDS ARE NEEDED FOR PRELIMINARY ENGINEERING.	\$450,000.00 Cost \$360,000.00 Fed. \$90,000.00 Local
WAKE CO. HL-0008G EXEMPT	WBS 49367.2.3, FEDERAL NO. 1375007 SR 1375 (LAKE WHELLER ROAD) AT SR 1393 (HILLTOP NEEDMORE ROAD). \$180,000.00 HAS PREVIOUSLY BEEN APPROVED FOR RIGHT OF WAY AND UTILITIES. ADDITIONAL FUNDS ARE REQUESTED.	\$610,000.00 Cost \$488,000.00 Fed. \$122,000.00 State

TOWN/COUNTY PROJ. CATEGORY	PROJECT DESCRIPTION	ESTIMATED COST
	Division 5	
WAKE CO. HL-0027 DIVISION	WBS 49612.1.1, FEDERAL NO. 1301013 SR 1301 (SUNSET LAKE ROAD) FROM US 401 TO SR 1431 (PRODUCTS ROAD) IN FUQUAY-VARINA. \$49,568.00 HAS PREVIOUSLY BEEN APPROVED FOR PRELIMINARY ENGINEERING. ADDITIONAL FUNDS ARE REQUESTED.	\$227,750.00 Cost \$182,200.00 Fed. \$45,550.00 Local
WAKE CO. HL-0027 DIVISION	WBS 49612.2.1, FEDERAL NO. 1301013 SR 1301 (SUNSET LAKE ROAD) FROM US 401 TO SR 1431 (PRODUCTS ROAD) IN FUQUAY-VARINA. FUNDS ARE NEEDED FOR FULL RIGHT OF WAY.	\$384,900.00 Cost \$307,920.00 Fed. \$76,980.00 Local
WAKE CO. HL-0027 DIVISION	WBS 49612.2.2, FEDERAL NO. 1301013 SR 1301 (SUNSET LAKE ROAD) FROM US 401 TO SR 1431 (PRODUCTS ROAD) IN FUQUAY-VARINA. FUNDS ARE NEEDED FOR UTILITIES.	\$575,000.00 Cost \$460,000.00 Fed. \$115,000.00 Local
WAKE CO. HL-0028 DIVISION	WBS 49613.3.1, FEDERAL NO. 0401307 US 401 AT SR 1404 (MILL CREEK DRIVE)/IDEAL LANE IN FUQUAY-VARINA. FUNDS ARE NEEDED FOR CONSTRUCTION FOR INTERSECTION IMPROVEMENTS.	\$1,402,268.00 Cost \$1,121,814.00 Fed. \$280,454.00 Local
WAKE CO. HL-0041 EXEMPT	WBS 49879.3.1, FEDERAL NO. 0401310 SR 2768 (JUDD PARKWAY) AT US 401 (SOUTH MAIN STREET) INTERSECTION IN FUQUAY-VARINA. FUNDS ARE NEEDED FOR CONSTRUCTION FOR TURN LANES. SPOT MOBILITY FUNDS WILL BE UTILIZED FOR THE STATE MATCHING FUNDS.	\$555,763.00 Cost \$444,610.00 Fed. \$111,153.00 State
WAKE CO. HL-0042 EXEMPT	WBS 49880.2.1, FEDERAL NO. 1110008 SR 1110/SR 5056 (JUDD PARKWAY) AT NC 55 (BROAD STREET) INTERSECTION IN FUQUAY-VARINA. CONSTRUCT DEDICATED TURN LANES ON SR 5056 LEG OF JUDD PARKWAY. FUNDS ARE NEEDED FOR FULL RIGHT OF WAY.	\$140,000.00 Cost \$112,000.00 Fed. \$28,000.00 Local

TOWN/COUNTY PROJ. CATEGORY	PROJECT DESCRIPTION	ESTIMATED COST
	Division 5	
WAKE CO. HL-0042 EXEMPT	WBS 49880.2.2, FEDERAL NO. 1110008 SR 1110/SR 5056 (JUDD PARKWAY) AT NC 55 (BROAD STREET) INTERSECTION IN FUQUAY-VARINA. CONSTRUCT DEDICATED TURN LANES ON SR 5056 LEG OF JUDD PARKWAY. FUNDS ARE NEEDED FOR UTILITIES.	\$260,000.00 Cost \$208,000.00 Fed. \$52,000.00 Local
WARREN CO. HS-2005O STATEWIDE	WBS 49309.1.16, FEDERAL NO. 4930901 US 1-158 AT SR 1237 (MASON DREWRY ROAD). FUNDS ARE NEEDED FOR PRELIMINARY ENGINEERING.	\$150,000.00 Cost \$135,000.00 Fed. \$15,000.00 State
PERSON CO. HS-2005P REGIONAL	WBS 49309.1.17, FEDERAL NO. 4930902 US 501 (DURHAM ROAD) AT NC 57 (HILLSBOROUGH ROAD). FUNDS ARE NEEDED FOR PRELIMINARY ENGINEERING.	\$5,000.00 Cost \$4,500.00 Fed. \$500.00 State
WAKE CO. HS-2005Q DIVISION	WBS 49309.1.18, FEDERAL NO. 4930903 SR 1142 (HUMIE OLIVE ROAD) AT BLAZING TRAIL DRIVE/DRIVEWAY ACCESS TO APEX FRIENDSHIP HIGH AND ELEMENTARY SCHOOLS. FUNDS ARE NEEDED FOR PRELIMINARY ENGINEERING.	\$5,000.00 Cost \$4,500.00 Fed. \$500.00 State
WAKE CO. HS-2005R DIVISION	WBS 49309.1.19, FEDERAL NO. 4930904 SR 3120 (MORRISVILLE PARKWAY) AT SR 3043 (FERSON ROAD/GREEN HOPE SCHOOL ROAD). FUNDS ARE NEEDED FOR PRELIMINARY ENGINEERING.	\$5,000.00 Cost \$4,500.00 Fed. \$500.00 State
WAKE CO. I-5111 SW/REG	WBS 42346.3.1, FEDERAL NO. IMNHF-040-4(139)301 I-40 FROM I-440 TO NC 42, COMBINED WITH I-4739. ADD 2 GENERAL PURPOSE LANES IN EACH DIRECTION. \$451,861,435.00 HAS PREVIOUSLY BEEN APPROVED FOR CONSTRUCTION. ADDITIONAL FUNDS ARE REQUESTED TO COMPLETE THE CONSTRUCTION PHASE.	\$30,000,000.00 Cost \$24,000,000.00 Fed. \$6,000,000.00 State

TOWN/COUNTY PROJ. CATEGORY	PROJECT DESCRIPTION	ESTIMATED COST
	Division 5	
WAKE CO. I-5700 STATEWIDE	WBS 50118.1.FS1, FEDERAL NO. NHPP-040-1(259)286 I-40 AND SR 3015 (AIRPORT BOULEVARD) INTERCHANGE. \$3,800,852.00 HAS PREVIOUSLY BEEN APPROVED FOR PRELIMINARY ENGINEERING. FUNDS NEED TO BE DECREASED (\$180,610.00). WORK ASSOCIATED WITH THIS WBS IS COMPLETE. THIS WBS WILL BE CLOSED.	(\$180,610.00) Cost (\$144,489.00) Fed. (\$36,121.00) State
WAKE CO. R-2721A STATEWIDE	WBS 37673.3.TAGV2, FEDERAL NO. 0540(041) FUTURE NC 540 - SOUTHERN WAKE FREEWAY FROM NC 55 BYPASS TO EAST OF SR 1152 (HOLLY SPRINGS ROAD). CONSTRUCT FREEWAY ON NEW LOCATION. \$129,953,000.00 IN GARVEE BONDS HAS PREVIOUSLY BEEN APPROVED FOR CONSTRUCTION. THIS PROJECT WILL NOW BE FUNDED WITH NATIONAL HIGHWAY PERFORMANCE PROGRAM FUNDS (NHP) AND THE UNUSED GARVEE BOND FUNDS WILL BE REMOVED. THIS AGENDA ENTRY INCLUDES THE FUNDING FOR BOTH THE DECREASE IN REMAINING GARVEE BOND FUNDS (\$116,670,000.00) AND THE INCREASE OF \$93,172,000.00 IN TRADITIONAL NATIONAL HIGHWAY PERFORMANCE PROGRAM FUNDS (NHP). THIS ENTRY ALSO MODIFIES THE CASH FLOW TO ACCOUNT FOR THE CONVERSION FROM GARVEE BOND FUNDS TO TRADITIONAL FUNDS. FEDERAL NHP FUNDS NEED TO BE INCREASED \$43,647,600.00 IN FY23. STATE MATCHING FUNDS NEED TO BE DECREASED (\$5,365,600.00) IN FY23. ADDITIONALLY, FEDERAL NHP FUNDS NEED TO BE DECREASED (\$6,178,000.00) ANNUALLY IN FY24 THROUGH FY33.	(\$23,498,000.00) Cost (\$17,623,500.00) Fed. (\$5,874,500.00) State

# TOWN/COUNTY PROJ. CATEGORY

#### PROJECT DESCRIPTION

#### ESTIMATED COST

#### Division 5

WAKE CO. R-2721B STATEWIDE WBS 37673.3.TAGV4, FEDERAL NO. NHP-0540(042) FUTURE NC 540 - SOUTHERN WAKE FREEWAY FROM EAST OF SR 1152 (HOLLY SPRINGS ROAD) TO EAST OF US 401. CONSTRUCT FREEWAY ON NEW LOCATION. \$135.053.000.00 IN GARVEE BONDS HAS PREVIOUSLY BEEN APPROVED FOR CONSTRUCTION. THIS PROJECT WILL NOW BE FUNDED WITH NATIONAL HIGHWAYPERFORMANCE PROGRAM FUNDS (NHP) AND THE UNUSED GARVEE BOND FUNDS WILL BE REMOVED. THIS AGENDA ENTRY INCLUDES THE FUNDING FOR BOTH THE DECREASE IN REMAINING GARVEE BONDS (\$95,070,000.00) AND THE INCREASE OF \$44,017,000.00 IN TRADITIONAL NATIONAL HIGHWAY PERFORMANCE PROGRAM FUNDS (NHP). THIS ENTRY ALSO MODIFIES THE CASH FLOW TO ACCOUNT FOR THE CONVERSION FROM GARVEE BOND FUNDS TO TRADITIONAL FUNDS. FEDERAL NHP FUNDS NEED TO BE INCREASED \$21,603,600.00 IN FY23. STATE MATCHING FUNDS NEED TO BE DECREASED (\$10.876.600.00) IN FY23, ADDITIONALLY. FEDERAL NHP FUNDS NEED TO BE DECREASED (\$6.178.000.00) ANNUALLY IN FY24 THROUGH FY33.

(\$51,053,000.00) Cost (\$38,289,750.00) Fed. (\$12,763,250.00) State

TOWN/COUNTY PROJ. CATEGORY	PROJECT DESCRIPTION	ESTIMATED COST
	Division 5	
WAKE CO. R-2828 STATEWIDE	WBS 35516.3.TAGV1, NHP-0540(043) FUTURE NC 540 - SOUTHERN WAKE FREEWAY/ TRIANGLE EXPRESSWAY SOUTHEAST EXTENSION (RALEIGH OUTER LOOP), EAST OF US 401 TO I-40. \$277,132,000.00 IN GARVEE BONDS HAS PREVIOUSLY BEEN APPROVED FOR CONSTRUCTION. THIS PROJECT WILL NOW BE FUNDED WITH NATIONAL HIGHWAY PERFORMANCE PROGRAM FUNDS (NHP) AND THE UNUSED GARVEE BOND FUNDS WILL BE REMOVED. THIS AGENDA ENTRY INCLUDES THE FUNDING FOR BOTH THE DECREASE IN GARVEE BONDS (\$277,132,000.00) AND THE INCREASE OF \$181,000,000.00 IN TRADITIONAL NATIONAL HIGHWAY PERFORMANCE PROGRAM FUNDS (NHP). THIS ENTRY ALSO MODIFIES THE CASH FLOW TO ACCOUNT FOR THE CONVERSION FROM GARVEE BOND FUNDS TO TRADITIONAL FUNDS. FEDERAL NHP FUNDSNEED TO BE INCREASED \$55,783,400.00 IN FY23. STATE MATCHING FUNDS NEED TO BE DECREASED (\$20,645,400.00) IN FY23. ADDITIONALLY, FEDERAL NHP FUNDS NEED TO BE DECREASED (\$13,127,000.00) ANNUALLY IN FY24 THROUGH FY33.	(\$96,132,000.00) Cost (\$72,099,000.00) Fed. (\$24,033,000.00) State
DURHAM CO. U-4724 DIVISION	WBS 39083.2.1, FEDERAL NO. STP-0505(024) SR 1158 (CORNWALLIS ROAD) FROM SR 2295 (SOUTH ROXBORO STREET) TO SR 1127 (CHAPEL HILL ROAD) IN DURHAM. FUNDS ARE NEEDED FOR FULL RIGHT OF WAY AND UTILITIES. THIS IS AN STI TRANSITION PROJECT.	\$500,000.00 Cost \$400,000.00 Fed. \$100,000.00 Local
WAKE CO. U-5118FB DIVISION	WBS 42379.2.33, FEDERAL NO. STPDA-0532(006) ARENDELL AVENUE ACCESS IMPROVEMENT PROJECT. NC 96 (ARENDELL AVENUE) AND SR 1001 (PEARCES ROAD) IN ZEBULON. \$39,000.00 HAS PREVIOUSLY BEEN APPROVED FOR RIGHT OF WAY. ADDITIONAL FUNDS ARE REQUESTED.	\$116,250.00 Cost \$93,000.00 Fed. \$23,250.00 Local

TOWN/COUNTY PROJ. CATEGORY	PROJECT DESCRIPTION	ESTIMATED COST
	Division 5	
WAKE CO. U-5307 STATEWIDE	WBS 47027.1.1, FEDERAL NO. NHS-0001(138) US 1 FROM I-540 TO SR 1909 (PURNELL ROAD)/ SR 1931 (HARRIS ROAD). \$13,000,000.00 HAS PREVIOUSLY BEEN APPROVED FOR PRELIMINARY ENGINEERING. ADDITIONAL FUNDS ARE REQUESTED.	\$1,600,000.00 Cost \$1,280,000.00 Fed. \$320,000.00 State
DURHAM CO. U-5516 REGIONAL	WBS 43610.1.1, FEDERAL NO. NHPP-0501(30) US 501 (ROXBORO ROAD) TO SR 1448 (LATTA ROAD)/ SR 1639 (INFINITY ROAD) IN DURHAM. \$1,310,000.00 HAS PREVIOUSLY BEEN APPROVED FOR PRELIMINARY ENGINEERING. FUNDS NEED TO BE DECREASED (\$173,234.00). WORK ASSOCIATED WITH THIS WBS IS COMPLETE. THIS WBS WILL BE CLOSED.	(\$173,234.00) Cost (\$138,587.00) Fed. (\$34,647.00) State
WAKE CO. U-6022 REGIONAL	WBS 47148.3.1, FEDERAL NO. 0507011 VARIOUS LOCATIONS IN FUQUAY-VARINA. FUNDS ARE NEEDED FOR CONSTRUCTION FOR TOWNWIDE ITS SIGNAL SYSTEM.	\$2,900,000.00 Cost \$2,320,000.00 Fed. \$580,000.00 State
VANCE CO. W-5805G STATEWIDE	WBS 48950.1.8, FEDERAL NO. 0001155 US 1 AT SR 1113 (LAKE LODGE ROAD). \$140,000.00 HAS PREVIOUSLY BEEN APPROVED FOR PRELIMINARY ENGINEERING. ADDITIONAL FUNDS ARE REQUESTED.	\$130,000.00 Cost \$117,000.00 Fed. \$13,000.00 State

TOWN/COUNTY PROJ. CATEGORY	PROJECT DESCRIPTION	ESTIMATED COST
	Division 6	
ROBESON CO. HB-0007 DIVISION	WBS 50347.1.1, FEDERAL NO. 1529011 REPLACE BRIDGES #299 AND #300 OVER SADDLE TREE SWAMP ON SR 1529. \$150,000.00 HAS PREVIOUSLY BEEN APPROVED FOR PRELIMINARY ENGINEERING. ADDITIONAL FUNDS ARE REQUESTED.	\$80,000.00 Cost \$64,000.00 Fed. \$16,000.00 State
CUMBERLAND CO. HS-2006A DIVISION	WBS 49312.3.2, FEDERAL NO. 1415005 SR 1415 (YADKIN ROAD) AT US 401 (SKIBO ROAD), AND AT SR 1437(SANTE FE DRIVE), AND AT SOUTHWICK DRIVE. FUNDS ARE NEEDED FOR CONSTRUCTION TO ADD SIGNALIZED PEDESTRIAN CROSSINGS AND UPGRADE SIGNALS.	\$455,000.00 Cost \$397,000.00 Fed. \$58,000.00 State
MULTIPLE COS. HS-2006W STATEWIDE	WBS 49312.1.27, FEDERAL NO. 4931201 US 401 IN CUMBERLAND COUNTY BETWEEN FAYETTEVILLE AND HARNETT COUNTY; US 401 IN HARNETT COUNTY BETWEEN CUMBERLAND COUNTY AND LILLINGTON, AND BETWEEN LILLINGTON AND WAKE COUNTY. FUNDS ARE NEEDED FOR PRELIMINARY ENGINEERING.	\$25,000.00 Cost \$22,500.00 Fed. \$2,500.00 State
CUMBERLAND CO. HS-2006X STATEWIDE	WBS 49312.1.28, FEDERAL NO. 4931201 US 401 (SKIBO ROAD) AT SR 1007 (ALL AMERICAN FREEWAY) NORTHBOUND AND SOUTHBOUND RAMPS. FUNDS ARE NEEDED FOR PRELIMINARY ENGINEERING.	\$50,000.00 Cost \$45,000.00 Fed. \$5,000.00 State
HARNETT CO. HS-2006Y DIVISION	WBS 49312.1.29, FEDERAL NO. 4931203 SR 1115 (BUFFALO LAKE ROAD) FROM NC 27 TO NC 87. FUNDS ARE NEEDED FOR PRELIMINARY ENGINEERING.	\$25,000.00 Cost \$22,500.00 Fed. \$2,500.00 State

TOWN/COUNTY PROJ. CATEGORY	PROJECT DESCRIPTION	ESTIMATED COST
	Division 6	
COLUMBUS CO. R-5749 DIVISION	WBS 53086.3.1, FEDERAL NO. NHP-0074(169) US 74/76 AT SR 1001 (HALLSBORO ROAD). \$10,691,721.00 HAS PREVIOUSLY BEEN APPROVED FOR CONSTRUCTION. FUNDS NEED TO BE DECREASED (\$658,468.00). WORK ASSOCIATED WITH THIS WBS IS COMPLETE. THIS WBS WILL BE CLOSED.	(\$658,468.00) Cost (\$526,775.00) Fed. (\$131,693.00) State
CUMBERLAND CO. U-4405B DIVISION	WBS 39049.1.FR3, FEDERAL NO. 0401(308) US 401 (RAEFORD ROAD) FROM EAST OF BUNCE ROAD TO EAST OF GLENSFORD DRIVE IN FAYETTEVILLE. \$375,000.00 HAS PREVIOUSLY BEEN APPROVED FOR PRELIMINARY ENGINEERING. ADDITIONAL FUNDS ARE REQUESTED.	\$200,000.00 Cost \$160,000.00 Fed. \$40,000.00 State
CUMBERLAND CO. W-5706O DIVISION	WBS 44852.2.15, FEDERAL NO. HSIP-2244(022) SR 2244 (JOHN MCMILLAN ROAD) AT SR 2252 (CHICKENFOOT ROAD). \$233,000.00 HAS PREVIOUSLY BEEN APPROVED FOR RIGHT OF WAY. ADDITIONAL FUNDS ARE REQUESTED.	\$77,000.00 Cost \$69,300.00 Fed. \$7,700.00 State
CUMBERLAND CO. W-5706O DIVISION	WBS 44852.3.15, FEDERAL NO. HSIP-2244(022) SR 2244 (JOHN MCMILLAN ROAD) AT SR 2252 (CHICKENFOOT ROAD). FUNDS ARE NEEDED FOR CONSTRUCTION FOR A ROUNDABOUT.	\$2,550,000.00 Cost \$2,295,000.00 Fed. \$255,000.00 State

TOWN/COUNTY PROJ. CATEGORY	PROJECT DESCRIPTION	ESTIMATED COST
	Division 7	
ROCKINGHAM CO. B-5721 DIVISION	WBS 45677.1.1, FEDERAL NO. BRZ-2177(001) REPLACE BRIDGE #780124 OVER THE MAYO RIVER ON SR 2177. \$815,000.00 HAS PREVIOUSLY BEEN APPROVED FOR PRELIMINARY ENGINEERING. ADDITIONAL FUNDS ARE REQUESTED.	\$50,000.00 Cost \$40,000.00 Fed. \$10,000.00 State
ROCKINGHAM CO. B-5721 DIVISION	WBS 45677.2.1, FEDERAL NO. BRZ-2177(001) REPLACE BRIDGE #780124 OVER THE MAYO RIVER ON SR 2177. \$188,000.00 HAS PREVIOUSLY BEEN APPROVED FOR RIGHT OF WAY AND UTILITIES. ADDITIONAL FUNDS ARE REQUESTED.	\$200,000.00 Cost \$160,000.00 Fed. \$40,000.00 State
ROCKINGHAM CO. B-5721 DIVISION	WBS 45677.3.1, BRZ-2177(001) REPLACE BRIDGE #780124 OVER THE MAYO RIVER ON SR 2177. FUNDS ARE NEEDED FOR CONSTRUCTION BASED ON THE ESTIMATE FROM THE 12-MONTH TENTATIVE LETTING LIST. THIS IS A THREE-YEAR CASH FLOW PROJECT WITH FEDERAL FUNDS OF \$1,104,000.00 IN FY23, \$1,812,000.00 IN FY24, AND \$124,000.00 IN FY25, AND STATE MATCH OF \$276,000.00 IN FY23, \$453,000.00 IN FY24, AND \$31,000.00 IN FY25.	\$3,800,000.00 Cost \$3,040,000.00 Fed. \$760,000.00 State
ORANGE CO. EB-5721 DIVISION	WBS 50417.3.1, FEDERAL NO. TAP-0708(107) ORANGE COUNTY BICYCLE ROUTE 1 FROM CLELAND DRIVE TO WILLOW DRIVE IN CHAPEL HILL. FUNDS ARE NEEDED FOR CONSTRUCTION TO UPGRADE THE EXISTING OFF-ROAD PATH AND CONSTRUCT NEW SECTION OF PATH.	\$1,398,232.00 Cost \$1,118,585.00 Fed. \$279,647.00 Local

TOWN/COUNTY PROJ. CATEGORY	PROJECT DESCRIPTION	ESTIMATED COST
	Division 7	
GUILFORD CO. EL-5101DR DIVISION	WBS 41823.3.24, FEDERAL NO. BGDA-0708(131) GREENSBORO DOWNTOWN GREENWAY, PHASE 2. MURROW BOULEVARD FROM LEE STREET TO FISHER AVENUE AND ALONG FISHER AVENUE FROM MURROW BOULEVARD TO EUGENE STREET. FUNDS ARE NEEDED FOR CONSTRUCTION TO REPLACE THE FAILING BRIDGE DECK AND CONSTRUCT A TRAILHEAD WITH A PARKING LOCATION TO ACCESS THE GREENWAY.	\$1,557,623.00 Cost \$1,246,098.00 Fed. \$311,525.00 Local
ALAMANCE CO. U-6015 DIVISION	WBS 47160.2.1, FEDERAL NO. STBG-0701(036) BURLINGTON-GRAHAM SIGNAL SYSTEM UPGRADE. \$3,405,000.00 HAS PREVIOUSLY BEEN APPROVED FOR RIGHT OF WAY AND UTILITIES. FUNDS NEED TO BE DECREASED (\$2,257,851.00). WORK ASSOCIATED WITH THIS WBS IS COMPLETE. THIS WBS WILL BE CLOSED.	(\$2,257,851.00) Cost (\$1,844,000.00) Fed. (\$413,851.00) State
GUILFORD CO. Z-5700GC DIVISION	WBS 44803.3.41, FEDERAL NO. RR-0710(038) RAILWAY-HIGHWAY SAFETY PROJECT AT OGDEN STREET AND NORFOLK SOUTHERN CROSSING #713 784A IN HIGH POINT. \$420,000.00 HAS PREVIOUSLY BEEN APPROVED FOR CONSTRUCTION. FUNDS NEED TO BE DECREASED (\$225,061.00). WORK ASSOCIATED WITH THIS WBS IS COMPLETE. THIS WBS WILL BE CLOSED.	(\$225,061.00) Cost (\$202,555.00) Fed. (\$22,506.00) State

TOWN/COUNTY PROJ. CATEGORY	PROJECT DESCRIPTION	ESTIMATED COST
	Division 8	
SCOTLAND CO. EB-5865 DIVISION	WBS 47321.1.1, FEDERAL NO. 1107021 SR 1107 (ATKINSON STREET) FROM US 401 BUSINESS (SOUTH MAIN STREET) TO WEST VANCE STREET IN LAURINBURG. FUNDS ARE NEEDED FOR PRELIMINARY ENGINEERING.	\$76,000.00 Cost \$60,800.00 Fed. \$15,200.00 Local
MULTIPLE COS. R-5788GA DIVISION	WBS 44918.3.14, FEDERAL NO. 0801032 ADA RAMPS (AMERICANS WITH DISABILITIES ACT) CURB RAMP UPGRADES AT VARIOUS LOCATIONS FOR POPULATIONS > 5000 IN CHATHAM AND RANDOLPH COUNTIES. \$333,880.00 AS PREVIOUSLY BEEN APPROVED FOR CONSTRUCTION. ADDITIONAL FUNDS ARE REQUESTED. STATE MATCH USES DIVISION CONTRACT RESURFACING FUNDS.	\$25,000.00 Cost \$20,000.00 Fed. \$5,000.00 State
MULTIPLE COS. R-5788HB DIVISION	WBS 44918.3.17, FEDERAL NO. 0801035 ADA RAMPS (AMERICANS WITH DISABILITIES ACT) CURB RAMP UPGRADES AT VARIOUS LOCATIONS FOR POPULATIONS < 5000 IN MOORE AND RICHMOND COUNTIES. \$69,110.00 HAS PREVIOUSLY BEEN APPROVED FOR CONSTRUCTION. ADDITIONAL FUNDS ARE REQUESTED. STATE MATCH USES DIVISION CONTRACT RESURFACING FUNDS.	\$6,000.00 Cost \$4,800.00 Fed. \$1,200.00 State
MULTIPLE COS. R-5788HJ DIVISION	WBS 44918.1.26, FEDERAL NO. 0801045 ADA RAMPS (AMERICANS WITH DISABILITIES ACT) CURB RAMP UPGRADES AT VARIOUS LOCATIONS FOR POPULATIONS > 5000 IN RANDOLPH AND CHATHAM COUNTIES. FUNDS ARE NEEDED FOR PRELIMINARY ENGINEERING. STATE MATCH USES DIVISION CONTRACT RESURFACING FUNDS.	\$16,500.00 Cost \$13,200.00 Fed. \$3,300.00 State

TOWN/COUNTY PROJ. CATEGORY	PROJECT DESCRIPTION	ESTIMATED COST
	Division 8	
MONTGOMERY CO. R-5788HK DIVISION	WBS 44918.1.27, FEDERAL NO. 0801046 ADA RAMPS (AMERICANS WITH DISABILITIES ACT) CURB RAMP UPGRADES AT VARIOUS LOCATIONS IN MONTGOMERY COUNTY. FUNDS ARE NEEDED FOR PRELIMINARY ENGINEERING. STATE MATCH USES DIVISION CONTRACT RESURFACING FUNDS.	\$3,350.00 Cost \$2,680.00 Fed. \$670.00 State
LEE CO. R-5788HL DIVISION	WBS 44918.1.28, FEDERAL NO. 0801047 ADA RAMPS (AMERICANS WITH DISABILITIES ACT) CURB RAMP UPGRADES AT VARIOUS LOCATIONS IN LEE COUNTY. FUNDS ARE NEEDED FOR PRELIMINARY ENGINEERING. STATE MATCH USES DIVISION CONTRACT RESURFACING FUNDS.	\$48,900.00 Cost \$39,120.00 Fed. \$9,780.00 State
HOKE CO. R-5788HM DIVISION	WBS 44918.1.29, FEDERAL NO. 0801048 ADA RAMPS (AMERICANS WITH DISABILITIES ACT) CURB RAMP UPGRADES AT VARIOUS LOCATIONS IN HOKE COUNTY. FUNDS ARE NEEDED FOR PRELIMINARY ENGINEERING. STATE MATCH USES DIVISION CONTRACT RESURFACING FUNDS.	\$6,500.00 Cost \$5,200.00 Fed. \$1,300.00 State

TOWN/COUNTY PROJ. CATEGORY	PROJECT DESCRIPTION	ESTIMATED COST
	Division 9	
DAVIDSON CO. B-5783 REGIONAL	WBS 45738.3.1, FEDERAL NO. NHP-0029(063) REPLACE BRIDGES #164 AND #168 OVER THE NORFOLK SOUTHERN RAILWAY TRACKS ON US 29/ US 70/I-85 BUSINESS. FUNDS ARE NEEDED FOR CONSTRUCTION BASED ON THE ESTIMATE FROM THE 12-MONTH TENTATIVE LETTING LIST. THIS IS A THREE-YEAR CASH FLOW PROJECT WITH FEDERAL FUNDS OF \$924,000.00 IN FY23, \$3,030,400.00 IN FY24, AND \$668,000.00 IN FY25, AND STATE MATCH OF \$231,000.00 IN FY23, \$757,600.00 IN FY24, AND \$167,000.00 IN FY25.	\$5,778,000.00 Cost \$4,622,400.00 Fed. \$1,155,600.00 State
ROWAN CO. EB-5619C DIVISION	WBS 56033.1.4, FEDERAL NO. 0914040 GRANTS CREEK GREENWAY FROM WILTSHIRE VILLAGE TO KELSEY SCOTT PARK IN SALISBURY. FUNDS ARE NEEDED FOR PRELIMINARY ENGINEERING.	\$368,000.00 Cost \$294,400.00 Fed. \$73,600.00 Local
ROWAN CO. HS-2009D DIVISION	WBS 49321.3.5, FEDERAL NO. 1007042 SR 1007 (JAKE ALEXANDAR BOULEVARD) AT MORLAN PARK ROAD. FUNDS ARE NEEDED FOR CONSTRUCTION TO INSTALL CONCRETE CHANNELIZATION FOR U-TURN LANE AND U-TURN BULB OUT.	\$400,000.00 Cost \$360,000.00 Fed. \$40,000.00 State
DIVISIONWIDE R-5789I DIVISION	WBS 44919.1.10, FEDERAL NO. 0918133 ADA RAMPS (AMERICANS WITH DISABILITIES ACT) CURB RAMP UPGRADES AT VARIOUS LOCATIONS DIVISIONWIDE. FUNDS ARE NEEDED FOR PRELIMINARY ENGINEERING. STATE MATCH USES DIVISION CONTRACT RESURFACING FUNDS.	\$150,000.00 Cost \$120,000.00 Fed. \$30,000.00 State
ROWAN CO. W-5709E REGIONAL	WBS 44855.1.5, FEDERAL NO. HSIP-0153(007) NC 153 (RICE STREET) AT SR 1197 (CANNON FARM ROAD/MT. MORIAH CHURCH ROAD) IN CHINA GROVE. \$250,000.00 HAS PREVIOUSLY BEEN APPROVED FOR PRELIMINARY ENGINEERING. ADDITIONAL FUNDS ARE REQUESTED.	\$30,000.00 Cost \$27,000.00 Fed. \$3,000.00 State

TOWN/COUNTY PROJ. CATEGORY	PROJECT DESCRIPTION	ESTIMATED COST
	Division 10	
CABARRUS CO. B-5808 REGIONAL	WBS 45762.1.1, FEDERAL NO. NHP-0029(062) REPLACE BRIDGES #250057 AND #250059 OVER IRISH BUFFALO CREEK ON US 29/US 601. \$1,020,000.00 HAS PREVIOUSLY BEEN APPROVED FOR PRELIMINARY ENGINEERING. ADDITIONAL FUNDS ARE REQUESTED.	\$50,000.00 Cost \$40,000.00 Fed. \$10,000.00 State
CABARRUS CO. B-5808 REGIONAL	WBS 45762.2.2, FEDERAL NO. NHP-0029(062) REPLACE BRIDGES #250057 AND #250059 OVER IRISH BUFFALO CREEK ON US 29/US 601. \$575,000.00 HAS PREVIOUSLY BEEN APPROVED FOR UTILITIES. ADDITIONAL FUNDS ARE REQUESTED.	\$325,000.00 Cost \$260,000.00 Fed. \$65,000.00 State
MECKLENBURG CO. C-5613BE EXEMPT	WBS 43735.3.9, FEDERAL NO. CMAQ-1003(158) ITS AND TRAFFIC MANAGEMENT UPGRADES ALONG MALLARD CREEK ROAD FROM HARRIS BOULEVARD TO GOVERNOR HUNT ROAD IN CHARLOTTE. \$158,000.00 HAS PREVIOUSLY BEEN APPROVED FOR CONSTRUCTION. ADDITIONAL FUNDS ARE REQUESTED.	\$14,974.00 Cost \$11,829.00 Fed. \$3,145.00 Local
UNION CO. EB-5819 DIVISION	WBS 44839.3.1, FEDERAL NO. TAPDA-1001(073) DOWNTOWN WAXHAW PEDESTRIAN AND BICYCLE FACILITY ENHANCEMENTS IN UNION COUNTY. \$382,969.00 HAS PREVIOUSLY BEEN APPROVED FOR PRELIMINARY ENGINEERING. ADDITIONAL FUNDS ARE REQUESTED TO MATCH THE AGREEMENT.	\$25,803.00 Cost \$25,803.00 Fed.
UNION CO. HL-0039A DIVISION	WBS 49860.3.5, FEDERAL NO. 1003186 RESURFACING IMPROVEMENTS ON NORTH CHARLOTTE AVENUE FROM WALNUT STREET TO NC 200 AND NEW TOWN ROAD FROM CUTHBERTSON ROAD TO ENNIS ROAD IN UNION COUNTY. \$1,643,000.00 HAS PREVIOUSLY BEEN APPROVED FOR CONSTRUCTION. FUNDS NEED TO BE REDUCED (\$25,000.00) AS REQUESTED. THIS PROJECT IS FUNDED WITH 100% COVID RELIEF FUNDS.	(\$25,000.00) Cost (\$25,000.00) Fed.

TOWN/COUNTY PROJ. CATEGORY	PROJECT DESCRIPTION	ESTIMATED COST
	Division 10	
UNION CO. HL-0039C DIVISION	WBS 49860.3.7, FEDERAL NO. 1003188 TRAFFIC SIGNAL LOOP REPLACEMENT AT VARIOUS LOCATIONS IN UNION COUNTY. \$164,000.00 HAS PREVIOUSLY BEEN APPROVED FOR CONSTRUCTION. ADDITIONAL FUNDS ARE NEEDED TO COVER EXPENDITURES THAT HAVE OR WILL EXCEED THE PREVIOUSLY AUTHORIZED BUDGET. THIS PROJECT IS USING 100% COVID RELIEF FUNDS.	\$25,000.00 Cost \$25,000.00 Fed.
MECKLENBURG CO. HS-2010L STATEWIDE	WBS 49291.1.12, FEDERAL NO. 4929102 SR 5901 (BILLY GRAHAM PARKWAY) FROM NC 49 (TRYON ROAD) TO I-85. FUNDS ARE NEEDED FOR PRELIMINARY ENGINEERING.	\$10,000.00 Cost \$9,000.00 Fed. \$1,000.00 State
CABARRUS CO. I-3802AA STATEWIDE	WBS 36780.3.3, FEDERAL NO. NHIMF-085-2(80)55 I-85 FROM NC 73 (EXIT 55) TO SR 2180 (LANE STREET) IN CABARRUS COUNTY. \$1,900,000.00 HAS PREVIOUSLY BEEN APPROVED FOR CONSTRUCTION. FUNDS NEED TO BE INCREASED \$622,000.00 TO REFLECT THE LOW BID RECEIVED. THIS IS AN STI TRANSITION PROJECT.	\$622,000.00 Cost \$497,600.00 Fed. \$124,400.00 State
MECKLENBURG CO. I-6052 STATEWIDE	WBS 48234.3.1, FEDERAL NO. NHPP-0064(180) I-277 (BROOKSHIRE FREEWAY) FROM WEST OF I-77 TO EAST OF I-77, BRIDGE REHABILITATION; COMBINED WITH 15BPR.35 (NC 16 NB OVER I-77 RAMP). FUNDS ARE NEEDED FOR CONSTRUCTION BASED ON THE ESTIMATE FROM THE 12-MONTH TENTATIVE LETTING LIST.	\$14,800,000.00 Cost \$11,840,000.00 Fed. \$2,960,000.00 State
DIVISIONWIDE R-5790 DIVISION	WBS 44920.1.1, FEDERAL NO. TAP-000S(892) ADA RAMPS (AMERICANS WITH DISABILITIES ACT) CURB RAMP UPGRADES AT VARIOUS LOCATIONS DIVISIONWIDE. \$410,000.00 HAS PREVIOUSLY BEEN APPROVED FOR PRELIMINARY ENGINEERING. ADDITIONAL FUNDS ARE REQUESTED. STATE MATCH USES DIVISION CONTRACT RESURFACING FUNDS.	\$92,000.00 Cost \$73,600.00 Fed. \$18,400.00 State

TOWN/COUNTY PROJ. CATEGORY	PROJECT DESCRIPTION	ESTIMATED COST
	Division 10	
UNION CO. U-6090 DIVISION	WBS 47884.1.1, FEDERAL NO. STBGDA-1003(168) SR 1344 (WEDDINGTON-MATTHEWS ROAD) AT SR 1345 (TILLEY MORRIS ROAD) IN WEDDINGTON. \$500,000.00 HAS PREVIOUSLY BEEN APPROVED FOR PRELIMINARY ENGINEERING. FUNDS NEED TO BE DECREASED (\$155,000.00) AS REQUESTED. SPOT SAFETY MATCHING FUNDS PREVIOUSLY APPROVED WILL BE REDUCED (\$54,000.00).	(\$155,000.00) Cost (\$101,000.00) Fed. (\$54,000.00) State
UNION CO. U-6090 DIVISION	WBS 47884.2.1, FEDERAL NO. STBGDA-1003(168) SR 1344 (WEDDINGTON-MATTHEWS ROAD) AT SR 1345 (TILLEY MORRIS ROAD) IN WEDDINGTON. \$350,000.00 HAS PREVIOUSLY BEEN APPROVED FOR RIGHT OF WAY AND UTILITIES. ADDITIONAL FUNDS ARE REQUESTED. SPOT SAFETY FUNDS WILL BE UTILIZED FOR THE STATE MATCH.	\$155,000.00 Cost \$101,000.00 Fed. \$54,000.00 State
UNION CO. W-5710AN DIVISION	WBS 44856.2.42, FEDERAL NO. HSIP-1009(024) SR 1009 (OLD CHARLOTTE HIGHWAY) AT WILLIAMS ROAD IN MONROE. \$300,000.00 HAS PREVIOUSLY BEEN APPROVED FOR RIGHT OF WAY AND UTILITIES. ADDITIONAL FUNDS ARE REQUESTED.	\$300,000.00 Cost \$270,000.00 Fed. \$30,000.00 State
UNION CO. W-5710AR DIVISION	WBS 44856.3.46, FEDERAL NO. 1004072 SR 1004 (LAWYERS ROAD) AND SR 1532 (INDIAN TRAIL-FAIRVIEW ROAD) NEAR FAIRVIEW. FUNDS ARE NEEDED FOR CONSTRUCTION FOR A ROUNDABOUT.	\$1,438,000.00 Cost \$1,294,200.00 Fed. \$143,800.00 State
UNION CO. W-5710AS DIVISION	WBS 44856.3.47, FEDERAL NO. 1514009 SR 1004 (LAWYERS ROAD) AND SR 1514 (ROCKY RIVER ROAD) NEAR INDIAN TRAIL. FUNDS ARE NEEDED FOR CONSTRUCTION FOR A ROUNDABOUT.	\$1,485,000.00 Cost \$1,336,500.00 Fed. \$148,500.00 State

TOWN/COUNTY PROJ. CATEGORY	PROJECT DESCRIPTION	ESTIMATED COST
	Division 11	
CALDWELL CO. U-4700CB STATEWIDE	WBS 35993.2.9, FEDERAL NO. NHP-0321(046) US 321 AT SR 1809/1952 (PINE MOUNTAIN ROAD). \$500,000.00 HAS PREVIOUSLY BEEN APPROVED FOR RIGHT OF WAY AND UTILITIES. ADDITIONAL FUNDS ARE REQUESTED.	\$270,000.00 Cost \$216,000.00 Fed. \$54,000.00 State

TOWN/COUNTY PROJ. CATEGORY	PROJECT DESCRIPTION	ESTIMATED COST
	Division 12	
LINCOLN CO. B-6042 REGIONAL	WBS 48327.1.1, FEDERAL NO. 0150047 REPLACE BRIDGE #26 OVER CSX RAILROAD ON NC 50. \$100,000.00 HAS PREVIOUSLY BEEN APPROVED FOR PRELIMINARY ENGINEERING. ADDITIONAL FUNDS ARE REQUESTED.	\$275,000.00 Cost \$220,000.00 Fed. \$55,000.00 State
LINCOLN CO. HS-2012F DIVISION	WBS 49331.1.7, FEDERAL NO. 4933101 SR 1360 (BETH HAVEN CHURCH ROAD) AT SR 1373 (WINGATE HILL ROAD/FORNEY HILL ROAD). FUNDS ARE NEEDED FOR PRELIMINARY ENGINEERING.	\$5,000.00 Cost \$4,500.00 Fed. \$500.00 State
MULTIPLE COS. R-2307B REGIONAL	WBS 37944.2.4, FEDERAL NO. STP-0150(036) NC 150 FROM SR 1902 (HARVEL ROAD) IN CATAWBA COUNTY TO I-77 IN IREDELL COUNTY (COMBINED WITH I-5717). \$86,923,416.00 HAS PREVIOUSLY BEEN APPROVED FOR RIGHT OF WAY. ADDITIONAL FUNDS ARE REQUESTED.	\$5,900,000.00 Cost \$4,720,000.00 Fed. \$1,180,000.00 State
CLEVELAND CO. R-5792AL DIVISION	WBS 44922.3.17, FEDERAL NO. 1229037 ADA RAMPS (AMERICANS WITH DISABILITIES ACT) CURB RAMP UPGRADES AT VARIOUS LOCATIONS FOR POPULATIONS < 5000 IN CLEVELAND COUNTY. FUNDS ARE NEEDED FOR CONSTRUCTION. STATE MATCH USES DIVISION CONTRACT RESURFACING FUNDS.	\$234,470.00 Cost \$187,576.00 Fed. \$46,894.00 State
GASTON CO. R-5792AM DIVISION	WBS 44922.3.18, FEDERAL NO. 1229038 ADA RAMPS (AMERICANS WITH DISABILITIES ACT) CURB RAMP UPGRADES AT VARIOUS LOCATIONS FOR POPULATIONS < 5000 IN GASTON COUNTY. FUNDS ARE NEEDED FOR CONSTRUCTION. STATE MATCH USES DIVISION CONTRACT RESURFACING FUNDS.	\$839,020.00 Cost \$671,216.00 Fed. \$167,804.00 State

TOWN/COUNTY PROJ. CATEGORY	PROJECT DESCRIPTION	ESTIMATED COST
	Division 12	
CLEVELAND CO. R-5792AQ DIVISION	WBS 44922.3.22, FEDERAL NO. 1229046 ADA RAMPS (AMERICANS WITH DISABILITIES ACT) CURB RAMP UPGRADES AT VARIOUS LOCATIONS FOR POPULATIONS > 5000 IN CLEVELAND COUNTY. FUNDS ARE NEEDED FOR CONSTRUCTION. STATE MATCH USES DIVISION CONTRACT RESURFACING FUNDS.	\$964,940.00 Cost \$771,952.00 Fed. \$192,988.00 State
GASTON CO. R-5792AR DIVISION	WBS 44922.3.23, FEDERAL NO. 1229043 ADA RAMPS (AMERICANS WITH DISABILITIES ACT) CURB RAMP UPGRADES AT VARIOUS LOCATIONS FOR POPULATIONS > 5000 IN GASTON COUNTY. FUNDS ARE NEEDED FOR CONSTRUCTION. STATE MATCH USES DIVISION CONTRACT RESURFACING FUNDS.	\$358,053.00 Cost \$286,442.00 Fed. \$71,611.00 State
LINCOLN CO. W-5601Q REGIONAL	WBS 50138.3.18, FEDERAL NO. HSIP-0016(60) NC 16 BUSINESS AT SR 1394 (NORTH PILOT KNOB ROAD) AND SR 1393 (HAGERSFERRY ROAD) AT SR 1394. \$950,000.00 HAS PREVIOUSLY BEEN APPROVED FOR CONSTRUCTION. ADDITIONAL FUNDS ARE REQUESTED.	\$390,000.00 Cost \$351,000.00 Fed. \$39,000.00 State
GASTON CO. W-5601R REGIONAL	WBS 50138.1.FR19, FEDERAL NO. HSIP-0274(8) NC 274 FROM SR 1443 (DAMERON ROAD) TO SR 1405 (RAMSEUR ROAD). \$100,000.00 HAS PREVIOUSLY BEEN APPROVED FOR PRELIMINARY ENGINEERING. ADDITIONAL FUNDS ARE NEEDED TO COVER EXPENDITURES THAT HAVE OR WILL EXCEED THE PREVIOUSLY AUTHORIZED BUDGET.	\$35,000.00 Cost \$31,500.00 Fed. \$3,500.00 State
CLEVELAND CO. W-5712H STATEWIDE	WBS 44858.3.8, FEDERAL NO. HSIP-0074(211) US 74 AT SR 1158 (BEAVER DAM CHURCH ROAD)/ SR 1315 (PLATO LEE ROAD). \$30,000.00 HAS PREVIOUSLY BEEN APPROVED FOR CONSTRUCTION. ADDITIONAL FUNDS ARE REQUESTED.	\$5,000.00 Cost \$4,500.00 Fed. \$500.00 State

TOWN/COUNTY PROJ. CATEGORY	PROJECT DESCRIPTION	ESTIMATED COST	
	Division 12		
CLEVELAND CO. Z-5800LE DIVISION	WBS 44806.3.11, FEDERAL NO. 2276001 RAILWAY-HIGHWAY GRADE CROSSING SAFETY PROJECT AT SR 2276 (DIXON DAIRY ROAD) AND NORFOLK SOUTHERN CROSSING #716 274G IN GROVER. \$575,000.00 HAS PREVIOUSLY BEEN APPROVED FOR CONSTRUCTION. FUNDS NEED TO BE DECREASED (\$314,474.00). WORK ASSOCIATED WITH THIS WBS IS COMPLETE. THIS WBS WILL BE CLOSED.	(\$314,474.00) Cost (\$283,027.00) Fed. (\$31,447.00) State	

TOWN/COUNTY PROJ. CATEGORY	ROJ.		
	Division 13		
BURKE CO. B-5869 REGIONAL	WBS 48063.1.FR1, FEDERAL NO. NHPP-0064(180) REPLACE BRIDGE #99 OVER NORFOLK SOUTHERN RAILROAD ON US 64/US 70 IN MORGANTON. \$1,100,000.00 HAS PREVIOUSLY BEEN APPROVED FOR PRELIMINARY ENGINEERING. ADDITIONAL FUNDS ARE REQUESTED.	\$50,000.00 Cost \$40,000.00 Fed. \$10,000.00 State	
BURKE CO. B-5869 REGIONAL	WBS 48063.3.1, FEDERAL NO. NHPP-0064(180) REPLACE BRIDGE #99 OVER NORFOLK SOUTHERN RAILROAD ON US 64/US 70 IN MORGANTON. FUNDS ARE NEEDED FOR CONSTRUCTION BASED ON THE ESTIMATE FROM THE 12-MONTH TENTATIVE LETTING LIST. THIS IS A THREE-YEAR CASH FLOW PROJECT WITH FEDERAL FUNDS OF \$4,729,600.00 IN FY23, \$6,594,400.00 IN FY24 AND \$4,036,000.00 IN FY25, AND STATE MATCH OF \$1,182,400.00 IN FY23, \$1,648,600.00 IN FY24, AND \$1,009,000.00 IN FY25.	\$19,200,000.00 Cost \$15,360,000.00 Fed. \$3,840,000.00 State	
BUNCOMBE CO. EB-5948 DIVISION	WBS 48239.3.1, FEDERAL NO. TAPDA-1302(086) SIDEWALK CONSTRUCTION ON ONTEORA BOULEVARD, LINCOLN AVENUE TO RALEIGH ROAD IN ASHEVILLE. \$572,000.00 HAS PREVIOUSLY BEEN APPROVED FOR CONSTRUCTION. ADDITIONAL FUNDS ARE REQUESTED TO BRING THE FUNDING UP TO THE ORIGINAL AUTHORIZED AMOUNT.	\$425,000.00 Cost \$340,000.00 Fed. \$85,000.00 Local	
BURKE CO. R-5793JA DIVISION	WBS 44923.1.20, FEDERAL NO. 1302106 ADA RAMPS (AMERICANS WITH DISABILITIES ACT) CURB RAMP UPGRADES AT VARIOUS LOCATIONS IN BURKE COUNTY. FUNDS ARE NEEDED FOR PRELIMINARY ENGINEERING. STATE MATCH USES DIVISION CONTRACT RESURFACING FUNDS.	\$20,000.00 Cost \$16,000.00 Fed. \$4,000.00 State	

TOWN/COUNTY PROJ. CATEGORY	PROJECT DESCRIPTION	ESTIMATED COST
	Division 13	
BUNCOMBE CO. R-5793JB DIVISION	WBS 44923.1.21, FEDERAL NO. 1302107 ADA RAMPS (AMERICANS WITH DISABILITIES ACT) CURB RAMP UPGRADES AT VARIOUS LOCATIONS IN BUNCOMBE COUNTY. FUNDS ARE NEEDED FOR PRELIMINARY ENGINEERING. STATE MATCH USES DIVISION CONTRACT RESURFACING FUNDS.	\$20,000.00 Cost \$16,000.00 Fed. \$4,000.00 State
MULTIPLE COS. R-5793KA DIVISION	WBS 44923.1.22, FEDERAL NO. 4492313 ADA RAMPS (AMERICANS WITH DISABILITIES ACT) CURB RAMP UPGRADES AT VARIOUS LOCATIONS FOR POPULATIONS < 5000 IN BURKE, MCDOWELL AND RUTHERFORD COUNTIES. FUNDS ARE NEEDED FOR PRELIMINARY ENGINEERING. STATE MATCH USES DIVISION CONTRACT RESURFACING FUNDS.	\$20,000.00 Cost \$16,000.00 Fed. \$4,000.00 State
MULTIPLE COS. R-5793KB DIVISION	WBS 44923.1.23, FEDERAL NO. 4492312 ADA RAMPS (AMERICANS WITH DISABILITIES ACT) CURB RAMP UPGRADES AT VARIOUS LOCATIONS FOR POPULATIONS > 5000 IN BUNCOMBE AND YANCEY COUNTIES. FUNDS ARE NEEDED FOR PRELIMINARY ENGINEERING. STATE MATCH USES DIVISION CONTRACT RESURFACING FUNDS.	\$20,000.00 Cost \$16,000.00 Fed. \$4,000.00 State
BUNCOMBE CO. U-4715B DIVISION	WBS 39079.3.4, FEDERAL NO. STP-1302(069) ASHEVILLE CITY WIDE SIGNAL IMPROVEMENTS. \$14,907,340.00 HAS PREVIOUSLY BEEN APPROVED FOR CONSTRUCTION. FUNDS NEED TO BE DECREASED (\$321,042.00). WORK ASSOCIATED WITH THIS WBS IS COMPLETE. THIS WBS WILL BE CLOSED.	(\$321,042.00) Cost (\$321,042.00) State
BUNCOMBE CO. W-5813G REGIONAL	WBS 48958.3.8, FEDERAL NO. 0070237 US 70 (TUNNEL ROAD) AT OLD CHUNNS COVE ROAD; US 74 ALTERNATE (S. TUNNEL ROAD) AT THE MAIN MALL ENTRANCE AND US 74 ALTERNATE AT THE LOWER MALL ENTRANCE IN ASHEVILLE. \$135,000.00 HAS PREVIOUSLY BEEN APPROVED FOR CONSTRUCTION. ADDITIONAL FUNDS ARE REQUESTED.	\$79,000.00 Cost \$71,100.00 Fed. \$7,900.00 State

TOWN/COUNTY PROJ. CATEGORY	PROJECT DESCRIPTION	ESTIMATED COST
	Division 14	
TRANSYLVANIA CO. BF-0002 EXEMPT	WBS 50701.1.1, FEDERAL NO. 5070101 ECUSTA TRAIL FROM THE TRANSYLVANIA COUNTY LINE TO LAMB CREEK. FUNDS ARE NEEDED FOR PRELIMINARY ENGINEERING.	\$1,000,000.00 Cost \$1,000,000.00 Fed.
CLAY CO. HS-2014F DIVISION	WBS 49336.3.7, FEDERAL NO. 1100039 SR 1100 (OLD HIGHWAY64 WEST) FROM 180 FEET SOUTHEAST OF SR 1135 NEAR BRASSTOWN. FUNDS ARE NEEDED FOR CONSTRUCTION TO WIDEN AND INSTALL GUARDRAIL.	\$320,000.00 Cost \$288,000.00 Fed. \$32,000.00 State
HAYWOOD CO. HS-2014K REGIONAL	WBS 49336.3.15, FEDERAL NO. 0019069 US 19 AT HOLSTON VILLAGE ROAD AND US 19 AT SR 1197 (GOLF COURSE ROAD). FUNDS ARE NEEDED FOR CONSTRUCTION TO UPGRADE THE INTERSECTIONS.	\$110,000.00 Cost \$99,000.00 Fed. \$11,000.00 State
MULTIPLE COS. HS-2014P REGIONAL	WBS 49336.3.17, FEDERAL NO. 00SS146 VARIOUS TWO-LANE SECONDARY AND PRIMARY ROUTES IN CHEROKEE, JACKSON, AND MACON COUNTIES. FUNDS ARE NEEDED FOR CONSTRUCTION TO INSTALL LONG LIFE PAVEMENT MARKINGS.	\$2,955,000.00 Cost \$2,659,500.00 Fed. \$295,500.00 State
HENDERSON CO. HS-2014Q REGIONAL	WBS 49336.3.18, FEDERAL NO. 0064221 33 INTERSECTIONS ALONG US 64 AND US 25 BUSINESS. FUNDS ARE NEEDED FOR CONSTRUCTION TO INSTALL LEADING PEDESTRIAN INTERVALS AND UPGRADE THE SIGNAL SYSTEM.	\$225,000.00 Cost \$202,500.00 Fed. \$22,500.00 State
MULTIPLE COS. HS-2014R REGIONAL	WBS 49336.3.19, FEDERAL NO. 00SS147 VARIOUS PRIMARY AND SECONDARY TWO-LANE ROADWAYS IN HENDERSON, HAYWOOD, JACKSON, POLK, AND TRANSYLVANIA COUNTIES. FUNDS ARE NEEDED FOR CONSTRUCTION TO INSTALL LONG LIFE PAVEMENT MARKINGS.	\$1,225,000.00 Cost \$1,102,500.00 Fed. \$122,500.00 State

TOWN/COUNTY PROJ. CATEGORY	PROJECT DESCRIPTION	ESTIMATED COST
	Division 14	
MULTIPLE COS. R-5794J DIVISION	WBS 44910.1.12, FEDERAL NO. 1420021 ADA RAMPS (AMERICANS WITH DISABILITIES ACT) CURB RAMP UPGRADES AT VARIOUS LOCATIONS FOR POPULATIONS < 5000 IN HENDERSON, POLK, AND TRANSYLVANIA COUNTIES. FUNDS ARE NEEDED FOR PRELIMINARY ENGINEERING. STATE MATCH USES DIVISION CONTRACT RESURFACING FUNDS.	\$20,000.00 Cost \$16,000.00 Fed. \$4,000.00 State
MULTIPLE COS. R-5794L DIVISION	WBS 44910.1.14, FEDERAL NO. 1420023 ADA RAMPS (AMERICANS WITH DISABILITIES ACT) CURB RAMP UPGRADES AT VARIOUS LOCATIONS FOR POPULATIONS < 5000 IN CHEROKEE, GRAHAM, CLAY, AND MACON COUNTIES. FUNDS ARE NEEDED FOR PRELIMINARY ENGINEERING. STATE MATCH USES DIVISION CONTRACT RESURFACING FUNDS.	\$20,000.00 Cost \$16,000.00 Fed. \$4,000.00 State
MULTIPLE COS. R-5794M DIVISION	WBS 44910.1.15, FEDERAL NO. 1420024 ADA RAMPS (AMERICANS WITH DISABILITIES ACT) CURB RAMP UPGRADES AT VARIOUS LOCATIONS FOR POPULATIONS > 5000 IN TRANSYLVANIA, HENDERSON, JACKSON AND HAYWOOD COUNTIES. FUNDS ARE NEEDED FOR PRELIMINARY ENGINEERING. STATE MATCH USES DIVISION CONTRACT RESURFACING FUNDS.	\$20,000.00 Cost \$16,000.00 Fed. \$4,000.00 State

TOWN/COUNTY PROJECT DESCRIPTION ESTIMATED PROJ. COST CATEGORY

#### Statewide

STATEWIDE CO. WBS 44907.1.25, FEDERAL NO. 00SS133 \$1,745,000.00 Cost C-5702D NC CLEAN ENERGY TECHNOLOGY CENTER. \$1,396,000.00 Fed. EXEMPT CONDUCT A CLEAN FUEL-ADVANCED TECHNOLOGY \$349,000.00 Local

OUTREACH AND AWARENESS PROGRAM IN ALL CMAQ-ELIGIBLE COUNTIES. \$1,512,500.00 HAS PREVIOUSLY BEEN APPROVED FOR PRELIMINARY

ENGINEERING. ADDITIONAL FUNDS ARE

REQUESTED.

ITEM M SUMMARY - 144 PROJECTS - (TOTAL FEDERAL AND STATE) \$16,820,027.00

# TRANSPORTATION PROGRAM STIP ADDITIONS

DIV	ISI/	10	<b>V</b> 5
-----	------	----	------------

BL-0089 WAKE <b>PROJ.CATEGORY</b> EXEMPT	US 401 (SOUTH SAUNDERS STREET), SR 1009 (LAKE WHEELER ROAD) TO NORTH OF DOROTHEA DRIVE IN RALEIGH. CONSTRUCT SHARED USE PATH.  PROJECT ADDED AT THE REQUEST FOR CAMPO.	CONSTRUCTION	FY 2024 - FY 2024 -	\$657,000 \$438,000 \$1,095,000	
BL-0091 WAKE PROJ.CATEGORY EXEMPT	HIGGINS GREENWAY, SHIRLEY DRIVE TO NORTH OF INTERSECTION OF WALNUT STREET AND SR 1300 (KILDAIRE FARM ROAD) IN CARY. COMPLETE A GAP OF GREENWAY TRAIL.  PROJECT ADDED AT THE REQUEST FOR CAMPO.	CONSTRUCTION	FY 2024 - FY 2024 -	\$1,936,000 \$515,000 \$2,451,000	
BL-0092 WAKE <b>PROJ.CATEGORY</b> EXEMPT	ALSTON RIDGE GREENWAY, ALSTON RIDGE GREENWAY TO BASS LAKE GREENWAY IN FUQUAY-VARINA. COMPLETE A GAP OF GREENWAY TRAIL.  PROJECT ADDED AT THE REQUEST FOR CAMPO.	CONSTRUCTION	FY 2024 - FY 2024 -	\$929,000 \$619,000 \$1,548,000	
BL-0093 WAKE PROJ.CATEGORY EXEMPT	UTLEY CREEK GREENWAY WEST, NC 55 AND HOLLY GLEN SUBDIVISION SIDEWALK IN HOLLY SPRINGS. COMPLETE A GAP OF GREENWAY TRAIL.  PROJECT ADDED AT THE REQUEST FOR CAMPO.	CONSTRUCTION	FY 2024 - FY 2024 -	\$1,920,000 <u>\$830,000</u> \$2,750,000	,
BL-0095 WAKE <b>PROJ.CATEGORY</b> DIVISION	SAUNDERS STREET, SAUNDERS STREET AT WEST CHATHAM STREET TO HINTON STREET IN APEX. CONSTRUCT SIDEWALK EXTENSIONS.  PROJECT ADDED AT THE REQUEST FOR CAMPO.	CONSTRUCTION	FY 2024 - FY 2024 -	. , ,	
HL-0119 WAKE PROJ.CATEGORY DIVISION	SR 1005 (SIX FORKS ROAD), ROWAN STREET TO SR 1827 (LYNN ROAD) IN RALEIGH. CONSTRUCT SIX-LANE MEDIAN DIVIDED AVENUE WITH SIDEWALKS. SEPERATED BIKEWAYS, RPOTECTED INTERSECTIONS, UPGRADED TRAFFIC SIGNALS AND UPGRADED TRANSIT STOPS.	CONSTRUCTION		\$14,000,000 \$14,000,000 \$28,000,000	

PROJECT ADDED AT THE REQUEST FOR CAMPO.

<sup>\*</sup> INDICATES FEDERAL AMENDMENT

# TRANSPORTATION PROGRAM STIP ADDITIONS

DIVISION 5 HL-0120 GRANVILLE PROJ.CATEGORY DIVISION	US 15, INTERSECTION OF US 15 AND SR 1129 (HESTER ROAD) IN CREEDMOOR. IMPROVE INTERSECTION.  PROJECT ADDED AT THE REQUEST FOR CAMPO.	ENGINEERING RIGHT-OF-WAY CONSTRUCTION	FY 2024 - \$64,000 (L) FY 2024 - \$258,000 (BGDA) FY 2024 - \$36,000 (L) FY 2024 - \$144,000 (BGDA) FY 2024 - \$343,000 (L) FY 2024 - \$1,373,000 (BGDA) \$2,218,000	4)
HL-0121 WAKE <b>PROJ.CATEGORY</b> DIVISION	NC 50, INTERSECTION OF NC 50 AND SR 1901 (OLD WEAVER TRAIL) IN CREEDMOOR. IMPROVE INTERSECTION.  PROJECT ADDED AT THE REQUEST FOR CAMPO.	ENGINEERING RIGHT-OF-WAY CONSTRUCTION	FY 2024 - \$53,000 (L) FY 2024 - \$213,000 (BGDAFY 2024 - \$21,000 (L) FY 2024 - \$82,000 (BGDAFY 2024 - \$155,000 (L) FY 2024 - \$622,000 (BGDAFY 2024 - \$1,146,000	4)
DIVISION 6 BL-0090 HARNETT PROJ.CATEGORY DIVISION	EAST MCLVER STREET, SOUTH WILMA STREET, EAST MCLVER STREET TO SOUTH WILMA STREET IN ANGIER. CONSTRUCT SIDEWALK EXTENSIONS AND INSTALL A CROSSWALK.  PROJECT ADDED AT THE REQUEST FOR CAMPO.	ENGINEERING RIGHT-OF-WAY CONSTRUCTION	FY 2024 - \$120,000 (BGDA FY 2024 - \$30,000 (L) FY 2024 - \$40,000 (BGDA FY 2024 - \$10,000 (L) FY 2024 - \$718,000 (BGDA FY 2024 - \$180,000 (L) \$1,098,000	<b>A</b> )
BL-0094 HARNETT <b>PROJ.CATEGORY</b> DIVISION	CONSTRUCT A MULTI-USE PATH ALONG NC 210 FROM HARNETT CENTRAL ROAD TO NORTH HARNETT PRIMARY SCHOOL ROAD.  PROJECT ADDED AT THE REQUEST FOR CAMPO.	ENGINEERING RIGHT-OF-WAY CONSTRUCTION	FY 2024 - \$29,000 (BGDA FY 2024 - \$11,000 (L) FY 2024 - \$7,000 (BGDA FY 2024 - \$3,000 (L) FY 2024 - \$404,000 (BGDA FY 2024 - \$146,000 (L) \$600,000	<b>A</b> )
DIVISION 10 TM-0042 MECKLENBURG PROJ.CATEGORY PUBLIC TRANS	CHARLOTTE AREA TRANSIT SYSTEM, PURCHASE ELECTRIC BUSES.  ADD PROJECT AT THE REQUEST OF THE MPO.	ACQUISITION	FY 2023 - \$871,000 (CMAC FY 2023 - \$1,393,000 (S) FY 2023 - \$475,000 (L) \$2,739,000	<b>ე</b> )

<sup>\*</sup> INDICATES FEDERAL AMENDMENT

# TRANSPORTATION PROGRAM STIP ADDITIONS

*M-0482 STATEWIDE PROJ.CATEGORY EXEMPT	VARIOUS, FEDERAL STATE TRANSPORTATION INNOVATION COUNCIL (STIC) INCENTIVE FUNDED PROJECTS  ADD PROJECT DUE TO AWARD OF FEDERAL STIC INCENTIVE PROGRAM FUNDING. DP FUNDS REPRESENT FEDERAL STIC INCENTIVE PROGRAM FUNDS.	IMPLEMENTATION	FY 2023 - \$100,000 (DP) FY 2023 - \$25,000 (S(M)) FY 2024 - \$100,000 (DP) FY 2025 - \$100,000 (DP) FY 2025 - \$25,000 (S(M)) FY 2026 - \$100,000 (DP) FY 2026 - \$100,000 (DP) FY 2026 - \$50,000 (S(M))		
* M-0557A STATEWIDE PROJ.CATEGORY STATEWIDE	STATEWIDE, HAZARD CHARACTERIZATION AND WARNING TOOLS.  ADD PROTECT FORMULA PLANNING FUNDING FOR RESILIENCE PROGRAM NOT PREVIOUSLY PROGRAMMED.	MITIGATION	FY 2023 - \$840,000 (PROTCT) FY 2024 - \$840,000 (PROTCT) FY 2025 - \$840,000 (PROTCT) FY 2026 - \$840,000 (PROTCT) \$3,360,000		
M-0557B STATEWIDE <b>PROJ.CATEGORY</b> STATEWIDE	STATEWIDE, HAZARD CORRIDOR VULNERABILITY ASSESSMENTS.  ADD PROTECT FORMULA PLANNING FUNDING FOR RESILIENCE PROGRAM NOT PREVIOUSLY PROGRAMMED.	MITIGATION	FY 2023 - \$350,000 (PROTCT) FY 2024 - \$350,000 (PROTCT) FY 2025 - \$350,000 (PROTCT) FY 2026 - \$350,000 (PROTCT) \$1,400,000		
M-0557C STATEWIDE <b>PROJ.CATEGORY</b> STATEWIDE	STATEWIDE, GEOTECHNICAL ASSET MANAGEMENT (GAM) DATABASE AND LANDSLIDE MITIGATION PLANNING  ADD PROTECT FORMULA PLANNING FUNDING FOR RESILIENCE PROGRAM NOT PREVIOUSLY PROGRAMMED.	MITIGATION	FY 2023 - \$560,000 (PROTCT) FY 2024 - \$560,000 (PROTCT) FY 2025 - \$560,000 (PROTCT) FY 2026 - \$560,000 (PROTCT) \$2,240,000		
STIP MODIFICATIONS					

#### STIP MODIFICATIONS

DI	V	ISI	О	Ν	4
----	---	-----	---	---	---

* I-6041	US 64 (FUTURE I-87), SR 1225 (KINGSBORO ROAD) TO	CONSTRUCTION	FY 2023 -	\$7,000,000	(HP)
EDGECOMBE	NC 33. PAVEMENT REHABILITATION.		FY 2023 -	\$774,000	(NHPIM)
PROJ.CATEGORY	COST INCREASE EXCEEDING \$2 MILLION AND 25%		FY 2024	\$22,126,000	(NHPIM)
STATEWIDE	THRESHOLDS. HP FUNDS REPRESENT FEDERAL			\$29,900,000	
	EARMARK FUNDS.				

<sup>\*</sup> INDICATES FEDERAL AMENDMENT

FY 2023 - \$17,000,000 (T)

FY 2024 - \$13,024,000 (T)

#### **REVISIONS TO THE 2020-2029 STIP**

## TRANSPORTATION PROGRAM STIP MODIFICATIONS

ח	IV	15	Ю	N	4

* I-6042	US 64 (FUTURE I-87), NC 33 TO MARTIN COUNTY LINE.	CONSTRUCTION	FY 2023 -	\$5,300,000	(HP)
EDGECOMBE	PAVEMENT REHABILITATION.		FY 2023 -	\$413,000	(NHPIM)
PROJ.CATEGORY	COST INCREASE EXCEEDING \$2 MILLION AND 25%		FY 2024 -	\$13,987,000	(NHPIM)
STATEWIDE	THRESHOLDS. HP FUNDS REPRESENT FEDERAL			\$19,700,000	
	EARMARK FUNDS.				

#### **DIVISION 5**

* B-5684	US 401 (CAPITAL BOULEVARD), REPLACE BRIDGE	RIGHT-OF-WAY	FY 2023 -	\$3,150,000 (	(BFP)
WAKE	910146 OVER CRABTREE CREEK IN RALEIGH.		FY 2024 -	\$3,150,000 (	(BFP)
PROJ.CATEGORY	COST INCREASE EXCEEDING \$2 MILLION AND 25%	UTILITIES	FY 2023 -	\$380,000 (	(BFP)
REGIONAL	THRESHOLDS.	CONSTRUCTION	FY 2024 -	\$1,180,000 (	(BFP)
			FY 2025 -	\$7,034,000 (	(BFP)
			FY 2026	\$3,386,000 (	(BFP)
				\$18,280,000	

#### **DIVISION 6**

R-5705A

HARNETT

PROJ.CATEGORY	TO ALLOW ADDITIONAL TIME FOR UTILITY	FY 2025 -	\$21,904,000 (T)	
DIVISION	RELOCATION AND TO COORDINATE LETTING WITH R-	FY 2026 -	\$17,168,000 (T)	
	5705B, DELAY CONSTRUCTION FROM FY 23 TO FY 24.	FY 2027	\$7,104,000 (T)	
			\$76,200,000	

CONSTRUCTION

NC 55, JUST SOUTH OF SR 1532 (OAK GROVE CHURCH RIGHT-OF-WAY

ROAD) TO NC 210. PART ON NEW LOCATION.

U-4405B	US 401 (RAEFORD ROAD), EAST OF BUNCE ROAD TO	CONSTRUCTION	FY 2024 -	\$3,240,000	(BGANY)
CUMBERLAND	EAST OF GLENSFORD DRIVE.		FY 2025 -	\$8,896,000	(BGANY)
PROJ.CATEGORY	TO COORDINATE LETTING WITH U-4405A, DELAY		FY 2026 -	\$7,156,000	(BGANY)
DIVISION	CONSTRUCTION FROM FY 23 TO FY 24.		FY 2027	\$3,807,000	(BGANY)
				\$23,099,000	

#### **DIVISION 7**

RX-2007B	SR 1120 (MOUNT WILLING ROAD), NORFOLK	CONSTRUCTION	FY 2024 -	\$800,000 (RR)
ORANGE	SOUTHERN RAILROAD CROSSING 735145T NEAR			\$800,000
PROJ.CATEGORY	EFLAND. INSTALL ACTIVE WARNING DEVICES.			
DIVISION	TO ALLOW ADDITIONAL TIME FOR DESIGN, DELAY			
	CONSTRUCTION FROM FY 23 TO FY 24.			

<sup>\*</sup> INDICATES FEDERAL AMENDMENT

# TRANSPORTATION PROGRAM STIP MODIFICATIONS

* U-5532 GUILFORD PROJ.CATEGORY DIVISION	VARIOUS, GREENSBORO URBAN AREA MPO: BICYCLE, PEDESTRIAN, AND TRANSPORTATION ALTERNATIVES PROGRAM (TAP)-ELIGIBLE PROJECTS <u>COST INCREASE EXCEEDING \$2 MILLION AND 25% THRESHOLDS.</u>	ENGINEERING RIGHT-OF-WAY CONSTRUCTION	FY 2023 - FY 2024 - FY 2024 -	\$80,000 \$20,000 \$400,000 \$100,000 \$50,000 \$4,500,000 \$512,400 \$1,253,100 \$12,000 \$2,800,000 \$700,000 \$10,427,500	(BGDA) (L) (BGDA) (L) (BGANY) (BGDA) (TAANY) (L) (L) (BGDA) (L)
DIVISION 8 EB-5868 LEE PROJ.CATEGORY DIVISION	WOODLAND STREET, EVERGREEN LANE TO GLOBE STREET IN SANFORD. CONSTRUCT SIDEWALK.  TO ALLOW ADDITIONAL TIME FOR PLANNING AND DESIGN, DELAY PE FROM FY 21 to FY 23; RIGHT-OF-WAY and UTILITIES FROM FY 23 TO FY 24 AND CONSTRUCTION FROM FY 23 TO FY 25.	ENGINEERING RIGHT-OF-WAY UTILITIES CONSTRUCTION	FY 2023 - FY 2024 - FY 2024 - FY 2024 - FY 2024 - FY 2025 - FY 2025 -	\$93,000 \$23,000 \$89,000 \$22,000 \$80,000 \$20,000 \$884,000 \$221,000 \$1,432,000	(TA5200) (L) (TA5200) (L) (TA5200) (L) (TA5200) (L)
DIVISION 9 BL-0034 ROWAN PROJ.CATEGORY EXEMPT	US 70 / US 601 (JAKE ALEXANDER BOULEVARD), WEST OF KELSEY SCOTT PARK GREENWAY TO END OF SALISBURY MALL GREENWAY/CAROLINA THREAD TRAIL. CONSTRUCT SIDEWALK. TO ALLOW ADDITIONAL TIME FOR PLANNING, DELAY RIGHT-OF-WAY FROM FY 23 TO FY 24.	RIGHT-OF-WAY CONSTRUCTION	FY 2024 - FY 2024 - FY 2025 - FY 2026 - FY 2026 -	\$72,000 \$18,000 \$139,000 \$35,000 \$344,000 \$86,000 \$694,000	(CMAQ) (L) (CMAQ) (L) (CMAQ) (L)
DIVISION 10 B-5990 MECKLENBURG PROJ.CATEGORY DIVISION	SR 1138 WESTBOUND, REPLACE BRIDGE 590001 OVER SUGAR CREEK.  TO ALLOW ADDITIONAL TIME FOR PLANNING AND DESIGN, DELAY RIGHT-OF-WAY FROM FY 23 TO FY 24 AND CONSTRUCTION FROM FY 24 TO FY 26.	RIGHT-OF-WAY UTILITIES CONSTRUCTION	FY 2024 - FY 2024 - FY 2026 - FY 2027 -	\$174,000 \$174,000 \$2,023,000 \$1,104,000 \$3,475,000	(BFP) (BFP) (BFP) (BFP)

<sup>\*</sup> INDICATES FEDERAL AMENDMENT

# TRANSPORTATION PROGRAM **STIP MODIFICATIONS**

DIV	'ISIC	<b>DN</b> 1	0
-----	-------	-------------	---

* HS-2010K STANLY PROJ.CATEGORY REGIONAL	NC 24/NC 27, LEONARD AVENUE. INSTALL AUDIBLE PEDESTRIAN SIGNALS.  ADD PROJECT BREAK AT THE REQUEST OF THE TRANSPORTATION MOBILITY AND SAFETY DIVISION.	CONSTRUCTION	FY 2023 - <sub>_</sub>	\$15,000 \$15,000	(HSIP)
TM-0041 MECKLENBURG PROJ.CATEGORY PUBLIC TRANS	CHARLOTTE AREA TRANSIT, REBUILD CATS MAIN TRANSIT HUB AT THE CHARLOTTE TRANSPORTATION CENTER IN UPTOWN CHARLOTTE.  ADD FUNDING IN FY 23 AT THE REQUEST OF THE MPO. DP REPRESENTS FEDERAL RAISE GRANT AWARD.	CAPITAL	FY 2023 - FY 2023	\$2,040,000 \$668,000 \$2,708,000	(CMAQ) (L)
* U-5874 MECKLENBURG PROJ.CATEGORY DIVISION	NORTH UNIVERSITY RESEARCH PARK I-85 OVERPASS, SR 2722 (LOUIS ROSE PLACE) TO DOUG MAYES PLACE. CONSTRUCT NEW ROUTE.  COST INCREASE EXCEEDING \$2 MILLION AND 25% THRESHOLDS.	CONSTRUCTION	FY 2023 - FY 2023 - FY 2023 -	. , ,	(BGANY) (BGDA) (L)
* U-5907 MECKLENBURG PROJ.CATEGORY DIVISION	DAVIDSON, POTTS-SLOAN-BEATTY CONNECTOR. CONSTRUCT ROADWAY ON NEW LOCATION. COST INCREASE EXCEEDING \$2 MILLION AND 25% THRESHOLDS.	ENGINEERING  RIGHT-OF-WAY  CONSTRUCTION	FY 2023 - FY 2023 - FY 2023 - FY 2025 - FY 2025 - FY 2023 - FY 2023 - FY 2027 - FY 2027 -	\$2,117,000	(BGDA) (BA) (L) (BA) (BGDA) (L) (BA) (T(DA)) (BGDA) (L)
DIVISION 11 BL-0002 CALDWELL PROJ.CATEGORY DIVISION	US 321A (MAIN STREET)/ HUDSON, CONSTRUCT PEDESTRIAN CROSSING IMPROVEMENTS FROM SR 1952 (CEDAR VALLEY ROAD) TO SR 1156 (LEGION ROAD).  TO ALLOW ADDITIONAL TIME FOR PLANNING AND DESIGN, DELAY RIGHT-OF-WAY FROM FY 23 TO FY 24 AND CONSTRUCTION FROM FY 23 TO FY 24.	RIGHT-OF-WAY CONSTRUCTION	FY 2024 - FY 2024 - FY 2024 - FY 2024 - FY 2025 - FY 2025 -	\$19,000 \$5,000 \$101,000 \$25,000 \$251,000 \$63,000 \$464,000	(L) (BGANY) (L) (BGANY)

<sup>\*</sup> INDICATES FEDERAL AMENDMENT

# TRANSPORTATION PROGRAM STIP MODIFICATIONS

D	V	S	0	N	1	1

EB-5806 CALDWELL PROJ.CATEGORY DIVISION	LENOIR, HOSPITAL AVENUE, HARPER AVENUE TO US 321 (BLOWING ROCK BOULEVARD). CONSTRUCT SIDEWALK.  TO ALLOW ADDITIONAL TIME FOR RIGHT-OF-WAY ACQUISITION, DELAY CONSTRUCTION FROM FY 22 TO FY 23.	CONSTRUCTION	FY 2023 - FY 2023 - FY 2023 - FY 2023 -	\$414,000 \$261,000 \$125,000 \$200,000 \$1,000,000	(BGANY) (BGDACV) (TADA) (L)
EB-5924 WATAUGA <b>PROJ.CATEGORY</b> EXEMPT	TOWN OF BLOWING ROCK, MIDDLE FORK GREENWAY, SECTION 1. CONSTRUCT GREENWAY. NC FLAP BLOWING ROCK 321(1).  TO ALLOW ADDITIONAL TIME FOR PLANNING AND DESIGN, DELAY RIGHT-OF-WAY FROM FY 22 TO FY 23 AND CONSTRUCTION FROM FY 23 TO FY 24.	RIGHT-OF-WAY CONSTRUCTION	FY 2023 - FY 2023 - FY 2024 - FY 2024 - FY 2024 -	\$73,000 \$17,000 \$1,624,000 \$245,000 \$145,000 \$2,104,000	(L) (FLAP) (L)
DIVISION 12 BL-0009 IREDELL PROJ.CATEGORY DIVISION	NC 152 (NORTH MAIN STREET), PINE STREET TO NORTH MAIN PARK. CONSTRUCT PEDESTRIAN IMPROVEMENTS.  TO ALLOW ADDITIONAL TIME FOR PLANNING AND DESIGN, DELAY RIGHT-OF-WAY FROM FY 24 TO FY 25 AND CONSTRUCTION FROM FY 25 TO FY 27.	ENGINEERING RIGHT-OF-WAY CONSTRUCTION	FY 2024 - FY 2024 - FY 2025 - FY 2025 - FY 2027 - FY 2027 -	\$110,000 \$28,000 \$493,000 \$124,000 \$585,000 \$147,000 \$1,487,000	(L) (BGDA)
EB-5935 CATAWBA PROJ.CATEGORY DIVISION	CLAREMONT, CONSTRUCT SIDEWALK ALONG CENTENNIAL BOULEVARD FROM NORTH LOOKOUT STREET TO MAIN STREET - (PHASE II).  TO ALLOW ADDITIONAL TIME FOR PLANNING AND DESIGN, DELAY CONSTRUCTION FROM FY 22 TO FY 24.	CONSTRUCTION	FY 2024 - FY 2024	\$480,000 \$120,000 \$600,000	(BGANY) (L)
* HS-2012F LINCOLN <b>PROJ.CATEGORY</b> DIVISION	SR 1360 (BETH HAVEN CHURCH ROAD), SR 1373 (WINGATE HILL ROAD/ FORNEY HILL ROAD). INSTALL ALL WAY STOP, UPGRADE SIGNS AND PAVEMENT MARKINGS, AND IMPROVE SHOULDERS.  ADD PROJECT BREAK AT THE REQUEST OF THE TRANSPORTATION MOBILITY AND SAFETY DIVISION.	CONSTRUCTION	FY 2023	\$25,000 \$25,000	(HSIP)

<sup>\*</sup> INDICATES FEDERAL AMENDMENT

# TRANSPORTATION PROGRAM **STIP MODIFICATIONS**

D	W	SI	0	N	11	2

TQ-9039	WESTERN PIEDMONT REGIONAL TRANSIT AUTHORITY,	CAPITAL	FY 2023 -	\$46,000	(L)
CATAWBA	CAPITAL PURCHASE OF SERVICE		FY 2023 -	\$185,000	(5310)
PROJ.CATEGORY	ADD FUNDING IN FY 24 AND FY 25 AT THE REQUEST		FY 2024 -	\$30,000	(L)
PUBLIC TRANS	OF THE MPO.		FY 2024 -	\$120,000	(5310)
			FY 2025 -	\$30,000	(L)
			FY 2025 -	\$120,000	(5310)
				\$531,000	. ,

### **DIVISION 13**

^ HS-2013L	NC 226, US 19 TO SR 1164/ SR 1250 (SNOW CREEK	CONSTRUCTION	FY 2023	\$925,000 (HSIP)
MITCHELL	ROAD) NEAR SPRUCE PINE. INSTALL GUARDRAIL.			\$925,000
PROJ.CATEGORY	ADD PROJECT BREAK AT THE REQUEST OF THE			
REGIONAL	TRANSPORTATION MOBILITY AND SAFETY DIVISION.			

* 1.10. 204214	CD 4425 (OLD FORT) CHCARLILL DOAD) CD 4402 TO CD CONCTRUCTION	EV 2022	¢747,000 /LICIE

* HS-2013M	SR 1135 (OLD FORT/ SUGARHILL ROAD), SR 1103 TO SR	CONSTRUCTION	FY 2023 -	\$717,000 (HSIP)
McDOWELL	1001 NEAR OLD FORT. INSTALL GUARDRAIL.			\$717,000
PROJ.CATEGORY	ADD PROJECT BREAK AT THE REQUEST OF THE			

PROJ.CATEGORY	ADD PROJECT BREAK AT THE REQUEST OF THE
DIVISION	TRANSPORTATION MOBILITY AND SAFETY DIVISION.

TRANSPORTATION MOBILITY AND SAFETY DIVISION.

TRANSPORTATION MOBILITY AND SAFETY DIVISION.

HS-2013N	SR 1006 (BOSTIC-SUNSHINE HIGHWAY), SR 1007 TO NC	CONSTRUCTION	FY 2024	\$951,000	(HSIP)
RUTHERFORD	226 NEAR BOSTIC. INSTALL GUARDRAIL.			\$951,000	
PROJ.CATEGORY	ADD PROJECT BREAK AT THE REQUEST OF THE				

**DIVISION 14** 

DIVISION

* B-6054E HAYWOOD <b>PROJ.CATEGORY</b> STATEWIDE	I-40, REPLACE BRIDGE 430142 OVER PIGEON RIVER.  ACCELERATE RIGHT-OF-WAY FROM FY 24 TO FY 23 AT THE REQUEST OF THE DIVISION.	RIGHT-OF-WAY UTILITIES CONSTRUCTION	FY 2025 -	\$50,000 \$5,000 \$7,656,000 \$13,316,000 \$6,335,000 \$3,793,000	(T) (T) (T) (T)
			FY 2026 -	\$3,793,000	(T)
				\$31,155,000	

<sup>\*</sup> INDICATES FEDERAL AMENDMENT

# TRANSPORTATION PROGRAM STIP MODIFICATIONS

D	I۱	/1	S	Ю	N	1	4
u		, ,	u	ı	14		-

* BL-0007	ECUSTA RAIL-TRAIL, KANUGA ROAD TO US 64/BATTLE	ENGINEERING	FY 2023 -	\$290,000	(BGDA)
HENDERSON	CREEK. CONSTRUCT MULTI-USE PATH.		FY 2023 -	\$73,000	(L)
PROJ.CATEGORY	COST INCREASE EXCEEDING \$2 MILLION AND 25%	CONSTRUCTION	FY 2023 -	\$4,470,000	(BGANY)
DIVISION	THRESHOLDS.		FY 2023 -	\$59,000	(BGDA)
			FY 2023 -	\$2,419,000	(CRPDA)
			FY 2023 -	\$1,737,000	(L)
				\$9,048,000	

### STIP DELETIONS

D	IV	IS	IO	N	1	n
_			$\mathbf{-}$			u

* P-5702	NORFOLK SOUTHERN MAIN LINE (TRACK MILEPOST	CONSTRUCTION	FY 2021 -	\$488,000 (T)
MECKLENBURG	376), ESTABLISH A NEW THOROUGHBRED BULK		FY 2021	\$488,000 (O)
PROJ.CATEGORY	TRANSFER (TBT) FACILITY IN CHARLOTTE.			\$976,000
DIVISION	REMOVE PROJECT AT THE REQUEST OF THE RAIL			

#### **DIVISION 12**

DIVISION.

* C-5606A	SR 2093 (BELLMONT MONUT HOLLY ROAD), EXISTING	CONSTRUCTION	FY 2022 -	\$102,000 (CMAQ)
GASTON	SIDEWALK AT THE CIRCLE K GAS STATION NEAR		FY 2022 -	\$25,000 (L)
PROJ.CATEGORY	BELMONT ABBEY COLLEGE TO THE EXISTING			\$127,000
EXEMPT	SIDEWALK AT MARGARETTE AVENUE. CONSTRUCT			
	SIDEWALK.			
	REMOVE PROJECT AT THE REQUEST OF THE MPO.			

### **DIVISION 13**

* B-5876	US 74, REPLACE BRIDGE 800083 AND BRIDGE 800084	CONSTRUCTION	FY 2023 -	\$3,513,000	(BGLT5)
RUTHERFORD	OVER SECOND BROAD RIVER.		FY 2024 -	\$4,675,000	(BGLT5)
PROJ.CATEGORY	DELETE PROJECT AT THE REQUEST OF THE		FY 2025	\$1,610,000	(BGLT5)
STATEWIDE	STRUCTURES MANAGEMENT UNIT. PROJECT TO BE			\$9,798,000	
	FUNDED UNDER THE STATE BRIDGE PROGRAM.				

<sup>\*</sup> INDICATES FEDERAL AMENDMENT

# TRANSPORTATION PROGRAM

# **ITEM N SUMMARY**

ADDITIONS 15 FROJECTS \$52,469,00	ADDITIONS	15 PROJECTS	\$52,489,000
-----------------------------------	-----------	-------------	--------------

MODIFICATIONS 26 PROJECTS

DELETIONS 3 PROJECTS \$10,901,000

44 PROJECTS \$41,588,000

SUMMARY: There are a total of 31 agreements for approval by the Board of Transportation.

#### Statewide

North Carolina Department of Public Safety – Emergency Management 11424 This is a reimbursement agreement with the North Carolina Department of Public Safety - Emergency Management to fund four (4) positions over a period of five (5) years, State Fiscal Years 2024 - 2028. The positions are needed to support continued project development and review/coordination of Department projects statewide. The Department shall reimburse the North Carolina Department of Public Safety - Emergency Management an amount not to exceed \$2,850,000 for a five (5) year period.

#### **Division 2**

Greenville Utilities Commission Pitt County W-5702M 44848.1.13 1000017756 The Project consists of the Construction of a roundabout at SR 1711 (Worthington Road) at SR 1709 (Corey Road). At the request of the Agency, the Department will design the relocation of the utility lines. The Agency shall reimburse the Department an estimated amount of \$9,639.07. The estimated cost of the design phase is \$19,278.14.

U.S. Department of Agriculture U.S. Forest Service Jones County 11439

The purpose of this agreement, and incorporated Financial Plan, is to document the voluntary contribution of funds from Department to the U.S. Forest Service to make improvements to an existing railroad bed to serve as the new U.S. Forest Service access to US 17 in Jones County. Funding for the work was funded under a previous agreement.

#### **Division 4**

Town of Smithfield Johnston County I-5972 44989.3.1 1000017704 This Project consists of interchange improvements at I-95 and US 70 Business. At the request of the Municipality the Department will install black coated traffic signal poles, interchange lighting and sidewalks. The Municipality shall be responsible for the costs of the black coated traffic signal poles and interchange lighting at a cost of \$105,000. This will be the full and complete participation. The Department will be responsible for sidewalk costs and the Municipality will be responsible for maintenance.

Town of Kenley Johnston County 53026.3.3 11428 This Project consists of designating the landscape responsibilities and maintenance to the Town of Kenly. The Department shall develop the landscape design, prepare plans and site and install the plantings. The Municipality shall assume maintenance of the plantings upon completion of the Project.

#### **Division 5**

City of Raleigh Wake County P-5715 46927.3.1 1000017735

Triangle J Council of Governments Durham County C-5605J 43725.4.2 11440

Triangle J Council of Governments Durham County C-5604SA 43714.4.2 11442

Town of Garner Wake County SM-6105E 50687 11438

Town of Wake Forest Wake County U-5118BA 42379.1.3 42379.3.3 11441 This Project consists of a grade separation of the CSX railroad at New Hope Church Road. At the request of the Municipality, the Department will relocate the water lines. The Municipality shall be responsible for their share of actual costs. The estimated cost to the Municipality is \$2,995,041.

This Project consists of the implementation of the Triangle TDM Plan, a joint effort of NCDOT, the Capital Area MPO, the Durham-Chapel Hill-Carrboro MPO, GoTriangle and the Triangle J Council of Governments. This supplemental agreement is to increase funding. The Department shall reimburse 80% of approved eligible expenses up to a new total of \$2,233,093. The Agency shall provide a new total 20% non-federal match of \$558,274 and all costs that exceed the new estimated cost of \$2,791,367.

This Project consists of the implementation of the Triangle TDM Plan, a joint effort of NCDOT, the Capital Area MPO, the Durham-Chapel Hill-Carrboro MPO, GoTriangle and the Triangle J Council of Governments. This supplemental agreement is to increase funding. The Department shall reimburse 80% of approved eligible expenses up to a new total of \$2,875,580. The Agency shall provide a new total 20% non-federal match of \$718,895 and all costs that exceed the new estimated cost of \$3,594,475.

The Project consists of constructing a traffic signal and associated widening at Bryan Road just south of US 70 Business. Construction will be accomplished by the Town or its designated representative in conjunction with other White Oak Road improvements required by various area developments. The Department will reimburse the Municipality eligible costs up to \$680,000. The Municipality shall be responsible for all costs exceeding \$680,000.

This Project consists of widening Ligon Mill Road from US 1A to a point north, approximately 1300 lf. This Supplemental Agreement is to reimburse an additional \$581,114 in STBG-DA funds. The Municipality shall provide the non-federal match of \$145,279, an additional local contribution of \$435,835, and all costs that exceed the total available funding of \$2,922,228.

#### **Division 6**

Town of Hope Mills Cumberland County U-3422 39001.3.1 1000017673 This Project consists of widening SR 1003 (Camden Road) from Fayetteville outer loop to multi-lanes. At the request of the Municipality the Department will install a sidewalk along the south side of SR 1003 (Camden Road). The Municipality shall provide \$100,614 towards the costs of the work, which will be their full and complete participation. The estimated cost of the Project is \$259,011.

City of Fayetteville Cumberland County 6.1026SM 6.2026SM 11433 The Municipal Operations Agreement (Schedule C) provides for the municipal operation of State-owned traffic signals at certain intersections on the State Highway System within or near the City of Fayetteville. The Department will pay the Municipality an annual approved amount for the traffic signals operation, maintenance, and administrative costs as per the Agreement.

City of Fayetteville Cumberland County 6.1026SM 6.2026SM 11434 The Municipal Operations Agreement (Schedule D) provides for the municipal operation of State-owned traffic signals at certain intersections on the State Highway System within or near the City of Fayetteville. The Department will pay the Municipality an annual approved amount for the traffic signals operation, maintenance, and administrative costs as per the Agreement.

City of Fayetteville Cumberland County U-4405A 39049.3.2 1000012084 This Project consists of Roadway Improvement on US 401 (Raeford Road) from West of Hampton Oaks Drive to East of Fairway Drive. At the request of the Municipality the Department will design a sidewalk and bus pads on US 401 from Old Raeford Road to East of Bunce Road. The Municipality shall provide \$353,551.30 towards the Project and all costs that exceed the total estimated cost. The estimated cost of the Project is \$701,739.96.

#### **Division 7**

City of Greensboro Guilford County C-5555E 45540.1.6 45540.2.6 45540.3.6 11430 This Project consists of the construction of a sidewalk along College Road and New Garden Road. This supplemental agreement is to reimburse 80% of eligible expenditures up to an additional \$172,000 from STBG-DA funds. The Municipality will provide the 20% non-federal match of \$43,000 and all costs that exceed the new total available funding of 1,405,189. This supplemental agreement also extends the completion date. The new completion date is 12/31/2023 in lieu of 7/26/2023.

### Division 7, cont.

City of Greensboro Guilford County HL-0048 49899.1.1 49899.2.1 49899.3.1 11445 The Project consists of adding pedestrian signals, upgrading wheelchair ramps, and upgrading traffic signal equipment at 30 intersections in Greensboro. The Municipality is responsible for all phases of the Project. The Supplemental Agreement provides an additional \$14,705 in STBG-DACV funds for the preliminary engineering phase, which will be reimbursed at a rate of 100%.

#### **Division 8**

Chatham County BL-0070 50557.3.1 1000017524 The project consists of installing pedestrian signals for crossings at Governors Drive and SR 1008 (Mt Carmel Church Road) and SR 1724 (Old Lystra Road) at US 15-501, and removal of existing crosswalk marking on SR 1008 (Mt Carmel Church Road) at Moring Drive/Village Park Drive and replacing with a high visibility crosswalk. The Department is responsible for the Project. The Department will use BGDA funding allocated to the County for 80% of the costs and will provide 10% of the non-federal match. The County shall provide the remaining 10% of non-federal match, or \$17,500 and all costs that exceed the total available funding of \$175,000.

Town of Pittsboro Chatham County R-5930A 48548.3.2 1000017368 This Project consists of the construction of the northern end of Chatham Park Way Project. The Department will manage all phases of the Project. Municipality has agreed to provide \$4,500,000 towards Project Costs. The Department will allow the \$4,500,000 participation to be offset by bonus allocation value of \$1,961,316, currently owed to the Municipality. The remaining \$2,538,684 will be provided by the Municipality in the form of right of way (ROW) donations and cash. The ROW value will be determined by appraisals conducted by the Department.

#### **Division 9**

City of Winston-Salem Forsyth County 34872.3.4 11149 This Project consists of the installation of traffic signal as US 421 NB/S. Main Street. Municipality will construct the project. The Department will review the traffic signal plans and inspect the traffic signal. The Department will reimburse the Municipality up to a maximum of \$134,000.

### Division 9, cont.

US Department of Transportation (USDOT) and City of Winston-Salem Forsyth County BL-0019 49481.1.1 49481.2.1 49481.3.1 11444 This Project consists of construction of a 1.2-mile Long Branch Trail Extension along the NCDOT Rail corridor from Martin Luther King, Jr. Drive to 25th Street, with a bike/ped bridge over Northwest Boulevard. USDOT has awarded a RAISE Grant to the City in the amount of \$6,000,000, along with the use of \$880,000 in other Federal Funding. The Municipality will be responsible for \$1,720,000.00 as the local match to the RAISE Grant and all costs that exceed total available funding of \$8,600,000.00

Town of Lewisville Forsyth County U-6154 48436.1.1 48436.2.1 48436.3.1 11365 This Project consists of converting the existing signalized intersection to a single lane roundabout at SR 1308 (Lewisville-Vienna Road) and SR 1348 (Robinhood Road) in Lewisville. This Supplemental Agreement is to increase funding. The Department will participate in an additional amount not to exceed \$1,225,188 (80%). The Municipality will provide a 20% non-federal match of \$306,297 and all costs that exceed the new total available funding of \$2,801,485.

Town of Lewisville Forsyth County U-5617 47082.1.1 47082.2.1 47082.3.1 11455 This Project consists widening of SR 1173 (Williams Road) from roundabout east of bridge over US 421 to west of roundabout at SR 1001 (Shallowford Road). This Supplemental Agreement is to increase funding and extend the completion date of the Project. The Department will participate in an additional amount not to exceed \$1,687,463 (80%). The Town will provide a 20% non-federal match of \$421,866 and all costs that exceed the new total available funding of \$3,604,009. The Municipality will complete the Project by December 31, 2024, in lieu of October 26, 2022.

#### **Division 10**

Charlotte Water Mecklenburg County C-5621 50146.3.1 1000017851 This Project consists of the construction of dual roundabouts near US 21 and Catawba. At the request of the Agency, the Department will relocate the water and sewer lines. The Agency shall reimburse the Department \$1,416,489 and all costs that exceed the estimated cost of the Project. The Department will provide up to \$432,362.63. The estimated cost of the Project is \$1,848,851.63.

#### **Division 12**

City of Newton Catawba County 50366 2024CPT.12.12.10181 11451 This Project consists of the replacement of existing road, sidewalks, and utilities on NC 16 Business northbound (College Ave) and East 1<sup>st</sup> St, and storm water improvements on East A Street in Newton. The Municipality shall perform the work. The Department will participate in project costs up to a maximum amount of \$330,000. The estimated cost of the Project is 8,457,795.

#### **Division 13**

City of Morganton Burke County B-5869 48063.3.1 1000013489 This Project consists of the replacement of bridge #99 over the Norfolk Southern Railroad on US 64/70 in Morganton. At the request of the Municipality the Department will construct sidewalks, form bridge rail liner, and vertical concrete barrier. The Municipality shall reimburse the Department actual costs of the additional work. The estimated cost to the Municipality is \$260,237. This agenda item supersedes the item that was approved by the BOT on Feb 8, 2023.

#### **Division 14**

Jackson Paper Jackson County R-5600 45818.3.1 1000017845 This Project consists of the construction of a driveway for the Jackson Paper Mill/Manufacturing along US 23 Business/SR 1432 (Skyland Drive) to west of Municipal Drive in Jackson County. The Paper Company shall reimburse the Department 100% of the total estimated cost of work. The estimated cost of the Project is \$38,501.54.

City of Hendersonville Henderson County EB-5963 48506.1.1 1000012485 The Project consists of pedestrian improvements from Barnwell Street to US 176 (Spartanburg Highway) in Henderson County. The Department will perform the design phase of the sidewalk along Grove Street and will utilize TAP funds allocated to the Municipality for 80% of the costs. The Municipality will provide 20% non-federal match of \$31,000 and all costs that exceed the total estimated cost. The estimated cost of the project is \$155,000.

### Division 14, cont.

United States Geological Survey (USGS) Henderson County 11437 This Project consists of monitoring the hydrologic and geomorphologic disturbances throughout the French Broad River Corridor during construction of the I-26 Connector for permit compliance requirements. Streamflow, water-quality and geomorphologic monitoring are ongoing and will continue until construction is completed in September of 2023. Supplemental funding in the amount of \$146,800 is needed to complete monitoring from April to September 30th of 2023. Funding provided by the Department is being partially matched by the USGS. The budget for the five-year period is \$2,000,400 (71.6%) from the Department and \$794,400 (28.4%) from USGS. The total budgeted cost is \$2,794,800.

Haywood County 36249.4950 1000017813

This Project consists of the design, fabrication, and installation of bike signs in various parts of Haywood County. The Department will perform the work. The County will reimburse the Department 100% of the actual cost of the Project. The estimated cost of the Project is \$4,000.

City of Brevard Transylvania County R-5799(L) 44984.3.2 1000013134 The Project consists of landscape installation within the Project scope limits of R-5799(L). The Department will perform the work. The Municipality shall maintain all landscape post construction. The Municipality shall be responsible for all landscaping costs that exceed 1.5% of the construction contract. The estimated cost of the Project is \$353,727. The estimated participation by the Municipality is \$117,000.

Town of Hayesville Clay County R-5863 47516.3.1 1000013760

This Project consists of road improvements along US 64 Business from SR 1307 (Main Street) to US 64, approximately 1.2 miles in Clay County. At the request of the Municipality, the Department will construct a sidewalk within the limits of the Project. The Municipality will reimburse the Department 5% of the total actual cost or an estimated \$387.29 for the sidewalk. The estimated cost of the Project is \$7,358.42.

SUMMARY: There are a total of 20 agreements for informational purposes only.

#### Division 2

City of Greenville Pitt County 36249.4657 1000017861 This Project consists of the revision of an existing traffic signal at US 264A (Greenville Blvd) at Mall Drive (02-0777) to include Emergency Vehicle Pre-Emption for eastbound traffic on US 264A (Greenville Blvd). The Department will review the traffic signal plans and inspect the traffic signal installation. The Municipality shall reimburse the Department 100% for the work. The estimated total reimbursement is \$5,000.

City of Greenville Pitt County 36249.4656 1000017860 This Project consists of the revision of an existing Traffic Signal at SR 1708 (Firetower Road) at Evans Drive/Ashcroft Drive (02-0869) to include Emergency Vehicle Pre-Emption for vehicles entering from Evans Drive. The Department will review the traffic signal plans and inspect the traffic signal installation. The Municipality shall reimburse the Department 100% for the work. The estimated total reimbursement is \$10,000.

Town of Emerald Isle Craven County 2RE.101615 11447 This Agreement is to provide "routine" and/or "clean up" mowing of the State maintained roadways within the corporate limits of the Municipality. The Municipality shall provide the equipment, labor, materials and traffic controls to perform the mowing. The Department shall pay the Municipality up to \$13,367.33

PCS Phosphat Company, Inc. Beaufort County 36249.4640 1000017702 This Project consists of the design review and inspection of a temporary traffic signal on NC 33/306 at Nutrien Haul Road (02-0948) designed and installed at their expense. The Developer will remove the signal once utilization is complete (approximately seven years). The Department will review the traffic signal plans and inspect the traffic signal installation. The Developer shall reimburse the Department 100% for the work. The estimated total reimbursement is \$35,000.

#### Division 3

Renaissance Lifestyles, LLC Brunswick County 36249.4643 1000017757 This Project consists of a signal medication at US 17 and SR 1438 (Lanvale Road). The Department will review the traffic signal plans and inspect the traffic signal installation. The Developer shall reimburse the Department 100% for the work. The estimated total reimbursement is \$50,000.

#### **Division 4**

Eastfield Associates, LLC Johnston County 36249.4602 1000017755 This Project consists of realigning the US 70A southbound approach during construction and providing temporary detection and signal head adjustments for vehicles using the new US 70A alignment. The Department will review the traffic signal plans and inspect the traffic signal installation. The Developer shall reimburse the Department 100% for the work. The estimated total reimbursement is \$5,000.

#### **Division 5**

Duke School Durham County 36249.4651 1000017852 The Project consists of the installation of a new signal at the intersection of the Duke School driveway and Erwin Road in Durham and signal communication with the existing intersection of Erwin Road at Cornwallis Road. The Department will review the traffic signal plans and inspect the traffic signal installation. The School shall reimburse the Department 100% for the work. The estimated total reimbursement is \$5,000.

KTJ 393, LLC Wake County 36249.4639 1000017639 This Project consists of a temporary and final signal for US 64 Bus at SR 1003 (05-1275), a signal upgrade for US 64 Bus at US 64 EB ramp (05-2162), a new signal for US 64 Bus and the future Eagle Rock Road Ext/Wake Tech Driveway, and also a signal communication plan. The Department will review the traffic signal plans and inspect the traffic signal installation. The Developer shall reimburse the Department 100% for the work. The estimated total reimbursement is \$15,000.

Castle Development Partners Wake County 36249.4647 1000017787 This Project consists of a signal upgrade to add pedestrian signalization on the south and west legs of the North Salem Street and Laura Duncan intersection in Apex, NC. The Department will review the traffic signal plans and inspect the traffic signal installation. The Developer shall reimburse the Department 100% for the work. The estimated total reimbursement is \$5,000.

#### Division 6

Town of Angier Harnett County U-5530PA 44111.1.17 44111.3.17 11446 This Project consists of construction of sidewalks on Hwy 210 and Park Street. This Supplemental Agreement is for additional time to complete the project. The Municipality shall complete the Project by 8/11/2023 in lieu of 3/25/2023.

#### Division 7

Town of Chapel Hill Orange County 7.1068SM 7.2068SM 11191 The Municipal Operations Agreement (Schedule C) provides for the municipal operation of State-owned traffic signals at certain intersections on the State Highway System within or near the Town of Chapel Hill. The Department shall pay the Municipality an annual approved amount for the traffic signals operation, maintenance, and administrative costs as per the Agreement.

#### **Division 9**

Kannapolis Crossing, LP Rowan County 36249.4586 1000016496 The Project consists of reviewing the signal/communication plans for the installation of three (3) new signals on SR 1221 (Old Beatty Ford Road) at I-85 NB Ramp; I-85 SB Ramp; and Kannapolis Crossing Driveway (Private). The Project will require the installation of wireless communications between the three (3) signals and fiber optic communications link between the signals and the I-85 ITS fiber. The Department will review the traffic signal plans and inspect the traffic signal installation. The Developer shall reimburse the Department 100% for the work. The estimated total reimbursement is \$15,000.

City of Lexington Davidson County 36249.4642 1000017733 The Project consists of the modification of the westbound approach of Signal #09-0917 (NC 8 at SR 1254 Brown Road). The Department will review the traffic signal plans and inspect the traffic signal installation. The Municipality shall reimburse the Department 100% for the work. The estimated total reimbursement is \$3,500.

#### Division 10

Beltway 77 Phase 1 Owner, LLC Mecklenburg County 36249.4641 1000017706 The Project consists of a review and inspection of traffic signal modification at Mt. Holly-Huntersville Road and Hambright Road in Huntersville. The Department will review the traffic signal plans and inspect the traffic signal installation. The Developer shall reimburse the Department 100% for the work. The estimated total reimbursement is \$6,000.

Caldwell Crossing, LLC Mecklenburg County 36249.4648 1000017801 The Project consists of a review and inspection of new metal strain pole traffic signal at the intersection of NC 115 (Old Statesville Road) and Coach Lane in Huntersville, NC. The Department will review the traffic signal plans and inspect the traffic signal installation. The Developer shall reimburse the Department 100% for the work. The estimated total reimbursement is \$6,000.

### Division 10, cont.

Kannapolis Industrial Owner Cabarrus County 36249.4619 1000017183 This Project consists of a signal installation at Kannapolis Parkway at Industrial Access and Signal Upgrades at NC 73 (Davidson Highway) at Amazon/New Site Access and NC 73 (Davidson Highway) at Kannapolis Parkway in Kannapolis. The Department will review the traffic signal plans and inspect the traffic signal installation. The Developer shall reimburse the Department 100% for the work. The estimated total reimbursement is \$18,000.

#### Division 12

Prestige Corporate Development, LLC Iredell County 36249.4425 1000017772 This Project consists of the installation of a temporary signal for interim construction phase at signal #12-1811. The Department will review the temporary traffic signal plans and inspect the traffic signal installation. The Developer shall reimburse the Department 100% for the work. The estimated total reimbursement is \$1,000.

NorthPoint Development, LLC Iredell County 36249.4645 1000017818

This Project consists of a modification of one existing signal #12-0958 at the intersection of SR 2158 (Old Mocksville Road) and SR 2437 (Wilson Park Road). The Department will review the traffic signal plans and inspect the traffic signal installation. The Developer shall reimburse the Department 100% for the work. The estimated total reimbursement is \$5,000.

Gaston Commerce Development, LLC Gaston County 36249.4644 1000017831 This Project consists of a modification of one existing signal #12-0335 at the intersection of NC 274 (Bessemer City Road) and SR 1135 (Shannon Bradley Road). The Department will review the traffic signal plans and inspect the traffic signal installation. The Developer shall reimburse the Department 100% for the work. The estimated total reimbursement is \$5,000.

Cleveland County School System Cleveland County 36249.4615 1000017069 This Project consists of an installation of one new signal at the intersection of NC 182 (E. Stage Coach Trail) and SR 1664) Shady Grove Road. The Department will review the traffic signal plans and inspect the traffic signal installation. The Agency shall reimburse the Department 100% for the work. The estimated total reimbursement is \$5,000.

# Municipal Street System Changes for the Powell Bill Program

# Additions to the State Highway System

Division	County	Municipality	Road	Termini	Length
5	Wake	Fuquay-Varina	SR 6108 Ext.; Judd Parkway	From NC 42 (West Academy Street) Northward for 0.60 miles to current Town of Fuquay-Varina's Corporate limit	0.60

File Name: WAKE\_2023\_04\_M001

Total Miles = 0.60

# Deletions to the State Highway System

Division	County	Municipality	Road	Termini	Length
5	Wake	Cary	SR 3068; Twyla Road North	From SR 3060 (Morrisville Parkway) Northward for 0.33 miles at current end of maintenance	0.33
5	Wake	Cary	SR 3036; Twyla Road North (stub)	From SR 3068 (Twyla Road North) Southward for 0.07 miles at current end of maintenance	0.07
	File Name:	WAKE_2023_04_M002			

Total Miles = 0.40

<u>No.</u>		<u>Page No.</u>
1	Preliminary Right of Way Plans	R-1 – R-3
2	Final Right of Way Plans	R-4 – R-8
3	Conveyance ROW Residue by Real Estate Agent and/or Auctioneer	R-9 – R-10
4	Approval of Conveyance of Highway Right of Way Residues by Division	R-11
5	Approval of Conveyance of Surplus Highway Right of Way	R-12
6	Approval of Conversion of Residual Area to Highway Right of Way	R-13
7	Approval of Advance Acquisition of Highway Right of Way – Approval of acquisition	R-14
8	Approval of Advance Acquisition of Highway Right of Way – Approval of settlement	R-15 – R-19

## **Preliminary Right of Way Plans**

The Preliminary Right of Way Plans for the below projects, including Secondary Roads and Industrial Access Roads, provide for the construction, design, drainage, and control of access as shown on the respective plans.

Based upon the recommendations of the Manager of the Right of Way Unit, the Board finds that such rights of way as shown on these preliminary plans and drawings, including existing public dedicated right of way, are for a public use and are necessary for the construction of said projects.

The rights of way for the location, construction, relocation, and control of access of highways embraced in the below projects shall be as shown in detail on the preliminary right of ways plans and drawings for said projects on file in the Right of Way Unit in the Department of Transportation in Raleigh.

The Board finds such right of way acquisition to be necessary and hereby authorizes the Right of Way Unit to acquire right of way on the below projects either by negotiation or by condemnation through the Attorney General's Office.

#### (Division 1)

Tyrrell County; I.D. No. HB-0001; Project No. 49475.2.1:

US 64 bridge #7 over the Alligator River.

Northampton County; I.D. No. BP1.R010; Project No. BP1.R010.2:

Bridge Replacement of Northampton Bridge #20 on SR 1504.

#### (Division 2)

Craven County; I.D. No. 2C.025082; Project No. . 2C.025082:

SR 1354 Gethsemane Church Rd.

Greene County; I.D. No. 2C.040039; Project No. . 2C.040039:

SR 1208 Sutton Rd.

# (Division 5)

Wake County; I.D. No. HL-0050; Project No. 50278.2.1:

SR 1349 Dillard Rd. from Village Tavern Rd. to SR 1319 Jones Franklin Rd.

#### (Division 7)

Guilford County; I.D. No. SM-5707G; Project No. 48907.2.1:

Intersection improvement at SR 2526 Summit Ave. and SR 2565 Hicone Rd.

**Preliminary Right of Way Plans-cont.** 

#### (Division 7)-cont.

Caswell County; I.D. No. BR-0069; Project No. 67069.2.1:

Bridge # 160001 on US 158/NC 86 over Country Line Creek.

Rockingham County; I.D. No. BR-0097; Project No. 67097.2.1:

Bridge # 780178 on SR 1929 Estes Rd. over US 29.

Alamance County; I.D. No. BR-0060; Project No. 67060.2.1:

Bridge # 14 on NC 87 over Cane Creek.

Rockingham County; I.D. No. BR-0096; Project No. 67096.2.1:

Replace bridge # 780176 on SR 1700 Fisher Hill Rd. over NC 14 & NC 87.

Guilford County; I.D. No. BP7.R006; Project No. BP7.R006.2:

Bridge # 225 over I-85 business on SR 1115 Rehobeth Church Rd.

Guilford County; I.D. No. SM-5707G; Project No. 48907.2.1:

Intersection improvement at SR 2526 Summit Ave. and SR 2565 Hicone Rd.

#### (Division 10)

Cabarrus County; I.D. No. BP10.R034; Project No. BP10.R034.2

Replace bridge # 120073 on SR 2416 Mount Olive Rd. over branch of Dutch Buffalo Creek.

Union County; I.D. No. BP10.R046; Project No. BP10.R046.2

Replace bridge # 890269 on SR 1004 West Lawyers Rd. over South Fork Crooked Creek.

Union County; I.D. No. BP10.R054; Project No. BP10.R054.2

Bridge # 108 over Norkett Branch on SR 1911 Leonard Morgan Rd.

Stanly County; I.D. No. BP10.R050; Project No. BP10.R050.2

Bridge # 208 over Rocky River on SR 1001 Love Mill Rd.

#### (Division 11)

Alleghany County; I.D. No. BR-0001; Project No. 67001.2.1:

Bridge # 30 on US 21 over Little River.

Ashe County; I.D. No. BP11.R007; Project No. BP11.R007.2

Bridge # 40269 on SR 1599 Big Peak Creek Rd. over Peak Creek

#### (Division 12)

Gaston County; I.D. No. BR-0019; Project No. 67019.2.1:

Bridge # 350056 on NC 275 over S. Fork Catawba River.

**Preliminary Right of Way Plans-cont.** 

## (Division 13)

Madison County; I.D. No. 17BP.13.R.156; Project No. 17BP.13.R.156: Bridge # 143 on SR 1151 Baltimore Branch Rd. over Big Pine Creek.

Rutherford County; I.D. No. BP13.R032; Project No. BP13.R032.2: Bridge # 159 on SR 1548 Old Ross Rd. over Hollands Creek.

Rutherford County; I.D. No. BP13.R002; Project No. BP13.R002.2: Bridge # 90 on SR 1762 New House Rd. over S. Fork Catawba River.

Rutherford County; I.D. No. BP13.R005; Project No. BP13.R005.2: Bridge # 293 on SR 1547 Old Ballpark Rd. over Hollands Creek.

Madison County; I.D. No. BP13.R019; Project No. BP13.R019.2: Bridge # 23 on SR 1530 Paint Fork Rd. over Paint Fork Creek.

Madison County; I.D. No. BP13.R024; Project No. BP13.R024.2: Bridge # 152 on SR 1318 Big Laurel Rd. over Spillcorn Creek.

Rutherford County; I.D. No. BP13.R004; Project No. BP13.R004.2: Bridge # 76 on SR 1576 Cherry Mountain St./Church Mountain Rd./E. High Rd. over Puzzle Creek.

Madison County; I.D. No. 17BP.13.R.183; Project No. 17BP.13.R.183: Bridge # 144 on SR 1151 Big Pine Rd. over Big Pine Creek.

Burke County; I.D. No. BR-0068; Project No. 67068.2.1: Bridge # 103 on NC 126 over Canoe Creek.

#### (Division 14)

Haywood County; I.D. No. B-5982; Project No. 47814.2.1: Bridge # 430095 on US 74 over Southern Railroad.

### **Final Right of Way Plans**

Right of way acquisition in accordance with the preliminary right of way plans on file in the Right of Way Unit has been determined to be necessary for public use and was authorized by the Board. Certain changes in the right of way have necessitated alteration of the preliminary right of way plans. Final plans have been prepared and provided for the construction, design, drainage, and control of access for these projects. The Board finds that such rights of way and control of access as shown on the final plans are for a public use and are necessary for construction. The sections of roads which were shown on the preliminary plans as sections of roads to be abandoned are hereby abandoned and removed from the State Highway System for Maintenance upon the completion and acceptance of the project.

The rights of way for the location, design and construction of highways embraced in the following projects shall be as shown in detail on the final plans for said projects as follows:

# (Division 5)

#### Project No. 44398.2.1; Wake County; I.D. No. U-5826:

SR 2000 Falls of Neuse Rd. from I-540 to SR 206 Durant Rd.

Grading, paving, drainage and signals. 1.207 miles total length. Fully controlled access in the area of the interchange.

## Project No. 50168.2.1; Wake County; I.D. No. U-5748:

US 401 Louisburg Rd. at SR 2044 Ligon Mill Rd./SR 2224 Mitchell Mill Rd. and SR 2006 Perry Creek Rd. Intersection improvement.

Grading, drainage, signals, structures and paving. 2.460 miles total length. Partial controlled access with access limited to points shown on the plans.

#### (Division 6)

#### Project No. 67073.2.1; Columbus County; I.D. No. BR-0073:

Bridge # 230005 on US 76 over Gapway Swamp.

Grading, drainage, paving and structure. 0.206 miles total length.

#### (Division 7)

#### Project No. 67041.2.1; Rockingham County; I.D. No. BR-0041:

Bridge # 780001 on SR 2817 Barnes St. over US 29.

Grading, drainage, paving, signals and structure. 0.492 miles total length. Partial control of access with access being limited to points as shown on the plans.

#### Project No. BP7.R006.2; Rockingham County; I.D. No. BP7.R006:

Bridge # 225 OVER i-85 Business on SR 1115 Rehobeth Church Rd.

Grading, drainage, paving, and structure. 0.241 miles total length.

#### (Division 10)

#### Project No. 45762.2.3; Cabarrus Counties; I.D. No. B-5808

Bridges # 57 & 59 over Irish Buffalo Creek on US 29/ US 601.

Grading, drainage, paving, structure and signals. 0.178 miles total length.

#### Final Right of Way Plans-cont.

## (Division 14)

#### Project No. 33838.2.2; Haywood County; I.D. No. B-4692:

Bridge # 283 on SR 1334 Forest Hwy 12/Patch Rd. over Wesley's Creek between SR 1336 Wesley Creek Rd. and SR 1380 Turkey Creek Rd.

Bridge replacement with pre-stressed concrete box beam superstructure on steel pile end bents and roadway approaches. 0.079 miles total length.

### Project No. 8.1943601; Haywood County; I.D. No. I-3100:

I-40 WBL from west of SR 1599 Holder Branch Rd. to west of I-40/SR 1200 Wiggins Rd. Interchange in Buncombe County.

Grading, paving, drainage, widening, culvert extension and rock catchment barrier. 2.628 miles total length. Fully controlled access project with access being limited to interchanges.

#### Project No. 8.1942902; Haywood County; I.D. No. R-2210A:

US 23 Business Asheville Rd. from Marshal St./Woodland Dr. in Waynesville to west of SR 1801 Jerry Liner Rd.

Grading, paving, drainage, culverts, retaining walls, guardrail, curb and gutter, signals and railroad crossing. 2.199 miles total length.

### Project No. 8.2941001; Haywood County; I.D. No. B-3660:

Bridge # 204 on SR 1334 Max Patch Rd. over Fines Creek.

Grading, paving, drainage, guardrail and structure. 0.218 miles total length.

#### Project No. 33088.2.2: Haywood County: I.D. No. B-3470:

Bridge # 163 over Pigeon River overflow on US 276.

Grading, paving, drainage, and structure. 0.133 miles total length.

#### Project No. 32920.2.2; Haywood County; I.D. No. B-3189:

Bridge # 272 on SR 1643 Bridge St. over Norfolk-Southern railroad.

Grading, paving, resurfacing, drainage, curb and gutter, sidewalk, retaining walls and structure. 0.052 miles total length.

#### Project No. 46282.2.1; Haywood County; I.D. No. I-5402:

I-40 from mile post 35 to mile post 36.

Paving and drainage. 0.229 miles total length. Fully controlled access project with access being limited to interchanges.

#### Project No. 17BP.14.R.128; Haywood County; I.D. No. DB14A-430020:

Bridge # 20 over Racoon Creek on SR 1809 East St./Sunnyside Rd. Grading, paving, drainage and culvert. 0.059 miles total length.

#### Project No. 17BP.14.R.128; Haywood County; I.D. No. DB14A-430310:

Bridge # 310 over Laurel Branch on SR 1348 Laurel Branch Rd.

Grading, paving, drainage and culvert. 0.056 miles total length.

#### Final Right of Way Plans-cont.

## (Division 14)-Cont.

# **Project No. 46138.2.1; Haywood County; I.D. No. W-5315:**

US 74 from exit 98 in Haywood County to 0.1 miles west of the Jackson-Haywood County line.

Median guardrail, drainage, grading and paving. 4.856 miles total length.

#### Project No. 17BP.14.R.128; Haywood County; I.D. No. DB14A-430314:

Bridge # 314 over Arrington Branch on SR 1355 Panther Creek Rd./Riverside Dr. Grading, paving, drainage and culvert. 0.045 miles total length.

# Project No. 44625.2.1; Haywood County; I.D. No. U-5888:

Intersection of US 23 Business N. Main St. and Walnut St. Grading, paving, drainage and culvert. 0.240 miles total length.

#### Project No. 45360.2.18; Haywood County; I.D. No. BD-5114R:

Bridge # 213 over Liner Creek on SR 1508 Glades Rd. Grading, paving, drainage and structure. 0.105 miles total length.

#### Project No. 45360.2.24; Haywood County; I.D. No. 17BP.14.R.131:

Bridge # 144 over Dutch Cove Creek on SR 1836 Chestnut Mountain Rd. Grading, paving, drainage and culvert. 0.044 miles total length.

#### Project No. 17BP.14.R.2; Haywood County; I.D. No. 17BP.14.R.2:

Bridge # 328 over Garrett Creek on SR 1311 Locust Grove Dr./Utah Mountain Connector Rd./Utah Mountain Rd.

Grading, paving, drainage, signing and culvert. 0.070 miles total length.

# Project No. 17BP.14.R.9; Haywood County; I.D. No. 17BP.14.R.9:

Bridge # 61 over Plott Creek on SR 1164 Green Valley Rd./Myatt Creek Rd. Grading, paving, drainage, signing and culvert. 0.027 miles total length.

#### Project No. 17BP.14.R.10; Haywood County; I.D. No. 17BP.14.R.10:

Bridge # 216 over Turkey Creek on SR 1380 Turkey Creek Rd.

Grading, paving, drainage, signing and culvert. 0.068 miles total length.

#### Project No. 17BP.14.R.21; Haywood County; I.D. No. 17BP.14.R.21:

Bridge # 194 over Ratcliffe Cove Branch on SR 1818 Asheville-Ratcliff Cove, Poison Cove Rd./Ratcliff Cove Rd.

Grading, paving, drainage, signing and structure. 0.046 miles total length.

### Project No. 17BP.14.R.39; Haywood County; I.D. No. 17BP.14.R.39:

Bridge # 162 over branch of Jonathan Creek on SR 1313 Connector 106 Rd./Hemphill Rd.

Grading, paving, drainage, signing and structure. 0.076 miles total length.

#### Project No. 17BP.14.R.40; Haywood County; I.D. No. 17BP.14.R.40:

Bridge # 356 over Bowen Branch on SR 1545 Sorrells Cove Rd.

Grading, drainage, culvert, guardrail, widening and resurfacing. 0.063 miles total length.

#### Final Right of Way Plans-cont.

## (Division 14)-Cont.

total length.

# Project No. 17BP.14.R.27; Haywood County; I.D. No. 17BP.14.R.27:

Bridge # 165 over Chambers Branch on SR 1513 Hyder Mountain Rd./Thickety Rd. Grading, paving, drainage, signing and structure. 0.112 miles total length.

#### Project No. 17BP.14.R.53; Haywood County; I.D. No. 17BP.14.R.53:

Bridge # 359 over unnamed tributary to pigeon River on SR 1531 Lee Rd. Grading, paving, drainage, signing and structure. 0.034 miles total length.

#### Project No. 17BP.14.R.42; Haywood County; I.D. No. 17BP.14.R.42:

Bridge # 214 over Fines Creek on SR 1334 Max Patch Rd.
Grading, paving, drainage, signing and structure. 0.045 miles total length.

# Project No. 17BP.14.R.55; Haywood County; I.D. No. 17BP.14.R.55:

Bridge # 321 over Conner Mill Branch on SR 1820 Pleasant Hill Rd. Grading, paving, drainage, signing and structure. 0.028 miles total length.

# Project No. 41786; Haywood County; I.D. No. N/A:

Sr 1940 Penland St. from 37' south of Birch St. to US 19-23 Main St. Grading, paving, drainage, erosion control, pavement marking, sidewalk, traffic control. 0.058 miles total length.

#### Project No. 40427.2.1; Haywood County; I.D. No. R-4904:

US Hwy 276 east of Waynesville on Waynesville Mountain. Realignment of existing roadway. 0.256 miles total length.

#### Project No. 43014.3.1; Haywood County; I.D. No. Z-4614A:

Intersection of Shackford Rd. and Norfolk Southern Railway tracks; crossing #720 318L. Grading, paving and drainage. 0.046 miles total length.

#### Project No. 17BP.14.R.5; Haywood County; I.D. No. 17BP.14.R.5:

Bridge # 350 over Dix Creek on SR 1106 Dix Creek Rd.

Grading, paving, drainage, signing and structure. 0.054 miles total length.

#### Project No. 17BP.14.R.174; Haywood County; I.D. No. 17BP.14.R.174:

Bridge # 401 over Little East Fork Pigeon River on SR 1236 Brown Hollow Rd. Grading, paving, drainage, signing and structure. 0.062 miles total length.

#### Project No. 17BP.14.R.177; Haywood County; I.D. No. 17BP.14.R.177:

Bridge # 237 over Sorrells Creek on SR 1129 Little East Fork Rd. Grading, drainage, paving, traffic control, bridge and retaining wall. 0.167 miles total length.

#### Project No. 17BP.14.R.176; Haywood County; I.D. No. 17BP.14.R.176:

Bridge # 276 over Burnette Creek on SR 1104 Burnette Cove Rd.

Grading, drainage, widening, cored slab bridge and pavement markings. 0.094 miles

#### Final Right of Way Plans-cont.

## (Division 14)-Cont.

# Project No. 17BP.14.R.175; Haywood County; I.D. No. 17BP.14.R.175:

Bridge # 430215 over Fines Creek on SR 1379 Sugar Cove Rd. Grading, paving, drainage, and structure. 0.137 miles total length.

## Project No. 47166.2.1; Haywood County; I.D. No. U-6055:

Intersection of NC 110 Pisgah Dr./Holtzclaw St. and Locust St. in the town of Canton. Grading, drainage, paving, curb and gutter. 0.150 miles total length.

## Project No. 47627.2.1; Haywood County; I.D. No. R-5864:

SR 1395 Cove Creek Rd., south of Cove Creek Gap in the Great Smokey Mountains National Park.

Grading, drainage, retaining wall. 0.099 miles total length.

#### Project No. 17BP.14.R.127; Jackson County; I.D. No. DB-14B-490182:

Bridge # 182 over John's Creek on SR 1747 John's Creek Rd. Grading, drainage, paving and structure. 0.065 miles total length.

### Approval of conveyance of Highway Right of Way Residues by Real Estate Agent and/or

#### **Auctioneer**

It is hereby resolved, based upon the recommendation of the Manager of the Right of

Way Unit, that the following highway right of way conveyances are approved:

#### (Division 6)

# Project 9.80002, Parcel 000, NC-87 Cumberland County

Conveyance of an approximate 0.190-acre area comprised of one (1) B-class residue, having a value of \$1,400.00 to **David H. Hasty and Wife Kimberlee A. Hasty** for the highest offer amount of **\$1,544.00**; no additional fees required. This residue was acquired for \$10.00 in 1986.

# (Division 7)

# Project U-2717, Parcel 072, High Point- SR 1113 (Kivett Drive) From Pendleton Street to US29/70 & I-85 Business

#### **Guilford County**

Conveyance of an approximate 0.410-acre area comprised of one (1) B-class residue, having a value of \$1,000.00 to **McKinley Terry** for the highest offer amount of **\$1,005.00**; no additional fees required. This residue was acquired for \$10.00 in 2003.

#### (Division 8)

# Project 8.15790, Parcel 061, Structures on US-220 Bypass from Sunset Avenue in Asheboro to a Point Approximately 2 Miles North of Asheboro Randolph County

Conveyance of an approximate 0.120-acre area comprised of one (1) B-class residue, having a value of \$600.00 to **Devin Lee Hodges** for the highest offer amount of **\$600.00**; no additional fees required. This residue was acquired for \$10.00 in 1961.

#### (Division 9)

Project U-4909, Parcel 045, Winston-Salem SR-2643 (Union Cross Road) From SR-2691 (Wallburg Road) to SR-2632 (Sedge Garden Road) Forsyth County

Conveyance of an approximate 0.140-acre area comprised of one (1) B-class residue, having a value of \$3,65.000 to **Tony Bernard Miller** for the highest offer amount of **\$3,838.00**; no additional fees required. This residue was acquired for \$7,000 in 2012.

Approval of conveyance of Highway Right of Way Residues by Real Estate Agent and/or Auctioneer-cont.

# (Division 10)

Project R-0211EC, Parcel 906, I-485 (Charlotte Outer Loop) at SR-3468 (Weddington Road). Construct Interchange (Combine with I-5507 and U-4714AB) Mecklenburg County

Conveyance of an approximate 0.270-acre area comprised of one (1) A-class residue, having a value of \$400,000.00 to **David Veldung** for the highest offer amount of **\$379,000.00**; no additional fees required. This residue was acquired for \$273,000.00 in 2009 as an advanced acquisition.

#### Approval of Conveyance of Highway Right of Way Residues

It is hereby resolved, based upon the recommendation of the Manager of the Right of

Way Unit, that the following highway right of way conveyances are approved:

#### (Division 7)

Project U-3109A, Parcel 160, NC-119 Relocation From I-40/I-85 to North of SR-1921 (Mebane Rogers Road / Stagecoach Road)

# **Alamance County**

Conveyance of an approximate 0.150-acre area comprised of one (1) C-class residue to **The Town of Mebane** for public use as added space to the Town's Public Works Campus. A reverter clause will be included in instrument so if this 0.150-acre area is no longer needed for public purposes, the town conveys the area back to the Department at no expense to the Department. The department acquired this residue for \$200.00 in 2015.

#### (Division 10)

Project R-3329/2559, Parcel 456A, US-74 Bypass from I-485 (Charlotte Outer Loop) to US-74 (Monroe Bypass)

#### **Union County**

Conveyance of an approximate 0.664-acre area comprised of one (1) B-class residue having a value of \$1,450.00 to Ronald D. Fowler and Catherine K. Fowler as part-settlement of their right of way claim on project R-3325/2559 parcel 455 & 456 for the appraised value of \$1,450.00. The Department acquired this residue for \$1,450.00 in 2015.

# (Division 14)

Project R-4047, Parcel 002, NC-209 From US-23 Business to North of SR-15231523 (Old Clyde Road)

#### **Haywood County**

Conveyance of an approximate 0.445-acre area comprised of one (1) B-class residue having a value of \$21,600.00 to K&HB Enterprises for no consideration as part-settlement of their right of way claim on project B-5898 parcel 010. The Department acquired this residue for \$12,250.00 in 2012.

Approval of Conveyance of Surplus Highway Right of Way

It is hereby resolved, based upon the recommendation of the Manager of the Right of Way Unit that the following highway right of way conveyances are approved:

# (Division 9)

Project U-2800, Parcel 041, Kernersville-SR-2601 (Macy Grove Road) From South of SR-4319 (Industrial Park Drive) to North of SR-1005 (East Mountain Street) in Kernersville

#### **Forsyth County**

Disposal of approximately 0.490-acre surplus right of way to **NP Piedmont Commerce Center, LLC**, for consideration of dedicated public right of way. This surplus area was acquired through a Deed for Highway Right of Way for \$8,817.99 in 2013.

Project I-2102, Parcel 004,005,006,014,& 015, Interstate-40 at SR-1101(Harper Road Exit 12) Interchange Approximately .9 Miles East of the Yadkin River Forsyth County

Disposal of approximately 0.265-acre surplus right of way to **Abattoir Properties, LLC**, for its enhanced appraised value of \$84,925.00. This surplus area was acquired through one (1) Consent Judgment, two (2) Fee Simple Deeds, and two Deeds for Highway Right of Way for a total of \$124,876.00 between 1992 and 2002.

# (Division 11)

Project R-0065, Parcel 087, Relocation of US-221 From +/- 2,100' South of NC-194 Thence in a Northernly Direction to a Point Near East City Limits of Jefferson Ashe County

Disposal of approximately 0.038-acre surplus right of way to **Rodney and Camille Morgan**, for its enhanced appraised value of \$3,350.00. This surplus area was acquired through a Consent Judgment for \$15.48 in 1979.

## Approval of Conversion of Residual Area to Highway Right of Way

It is hereby resolved, based upon the recommendation of the Manager of the Right of Way Unit that the following highway right of way conveyances are approved:

#### **Division 13)**

# Project I-2513AC, Parcel 113, I-26, 1-24 Widen to Six Lane Freeway Buncombe County

The Department was conveyed an 0.178-acre area from Archie Pittman, Jr. Et al. by General Warranty Deed during the construction of project 8.3191101 in 2001. The Department needs to convert the 0.178-acres to Highway Right of Way.

# Project I-2513AC, Parcel 144, I-26, 1-24 Widen to Six Lane Freeway Buncombe County

The Department was conveyed an 0.135-acre area from Ann Elizabeth Hall by General Warranty Deed during the construction of project U-2902 in 1998. The Department needs to convert 0.021-acres to Permanent Utility Easement. The remaining 0.048-acres will remain available for sale or future use by the Department.

# Project I-2513AC, Parcel 151, I-26, 1-24 Widen to Six Lane Freeway Buncombe County

The Department was conveyed an 0.202-acre area from Randy W. McDevitt Et. al. by General Warranty Deed during the construction of project I-2513A in 1998. The Department needs to convert the 0.202-acres to Highway Right of Way.

## **Advance Acquisition of Highway Right of Way**

Upon recommendation of the Manager of the Right of Way Unit, the Board has been requested to authorize the acquisition of the following properties through negotiation or condemnation for purposes of highway construction in order to prevent undue hardship on property owners or to protect the right of way corridor from development prior to regular project approval. The Board finds such acquisitions to be necessary, and hereby authorizes the Right of Way Branch to acquire said properties either by negotiation or by condemnation through the Office of the Attorney General.

## **APPROVAL TO ACQUIRE**

# (Division 5)

Wake County; I.D. No. P-5753; Project No. 48852.1.1:

CSX S-line from Raleigh to Virginia State line and CSX SA-line from Raleigh to Weldon.

Parcel(s)

902 501 N West Street, LLC

## **Advance Acquisition of Highway Right of Way**

Upon recommendation of the Manager of the Right of Way Unit, the Board has been requested to authorize the acquisition of the following properties through negotiation or condemnation for purposes of highway construction in order to prevent undue hardship on property owners or to protect the right of way corridor from development prior to regular project approval. The Board finds such acquisitions to be necessary, and hereby authorizes the Right of Way Branch to acquire said properties either by negotiation or by condemnation through the Office of the Attorney General.

## **APPROVAL OF SETTLEMENT**

# (Division 2)

Property of Angel Land, et vir I.D. No. R-5777C, Parcel 600 WBS 44648.2.4, F. A. Project N/A County of Craven Settlement for \$320,000.00

Property of Thomas H. Evans, heirs I.D. No. R-5777C, Parcel 601 WBS 44648.2.4, F. A. Project N/A County of Craven Settlement for \$30,000.00

Property of Lee Grant Henderson, heirs I.D. No. R-5777C, Parcel 602 WBS 44648.2.4, F. A. Project N/A County of Craven Settlement for \$30,000.00

Property of Tammy Kaye Satchell, et vir I.D. No. R-5777C, Parcel 603 WBS 44648.2.4, F. A. Project N/A County of Craven Settlement for \$85,000.00

Property of Linda Faye Pelham I.D. No. R-5777C, Parcel 605 WBS 44648.2.4, F. A. Project N/A County of Craven Settlement for \$60,000.00

Advance Acquisition of Highway Right of Way-cont.

### **APPROVAL OF SETTLEMENT-cont.**

#### (Division 2)-cont.

Property of Willie Bennett I.D. No. R-5777C, Parcel 606 WBS 44648.2.4, F. A. Project N/A County of Craven Settlement for \$123,050.00

Property of Floretha W. Bugg I.D. No. R-5777C, Parcel 607 WBS 44648.2.4, F. A. Project N/A County of Craven Settlement for \$98,000.00

Property of Patricia Adamson I.D. No. R-5777C, Parcel 608 WBS 44648.2.4, F. A. Project N/A County of Craven Settlement for \$269,000.00

Property of Patricia Adamson I.D. No. R-5777C, Parcel 608A WBS 44648.2.4, F. A. Project N/A County of Craven Settlement for \$75,000.00

Property of Willie Howard and Yvonne Edwards I.D. No. R-5777C, Parcel 610 WBS 44648.2.4, F. A. Project N/A County of Craven Settlement for \$112,000.00

Property of Mary Humprey Slade I.D. No. R-5777C, Parcel 614 WBS 44648.2.4, F. A. Project N/A County of Craven Settlement for 123,200.00

Property of Casper Edward Carter I.D. No. R-5777C, Parcel 615 WBS 44648.2.4, F. A. Project N/A County of Craven Settlement for \$160,000.00

Advance Acquisition of Highway Right of Way-cont.

## **APPROVAL OF SETTLEMENT-cont.**

# (Division 2)-cont.

Property of Trina L. Tiggs I.D. No. R-5777C, Parcel 616 WBS 44648.2.4, F. A. Project N/A County of Craven Settlement for \$168,250.00

Property of Hilda Harvey Petifer I.D. No. R-5777C, Parcel 618 WBS 44648.2.4, F. A. Project N/A County of Craven Settlement for \$239,000.00

Property of Lillie B. Clark and Walker Tarlton I.D. No. R-5777C, Parcel 619 WBS 44648.2.4, F. A. Project N/A County of Craven Settlement for \$112,125.00

Property of Effie Julia Sharpe Fair I.D. No. R-5777C, Parcel 620 WBS 44648.2.4, F. A. Project N/A County of Craven Settlement for \$53,000.00

Property of Amanda S. Williams I.D. No. R-5777C, Parcel 622 WBS 44648.2.4, F. A. Project N/A County of Craven Settlement for \$152,200.00

Property of Sarah B. Galbreath I.D. No. R-5777C, Parcel 623 WBS 44648.2.4, F. A. Project N/A County of Craven Settlement for \$102,000.00

Property of George Edward and Mary Brown I.D. No. R-5777C, Parcel 624 WBS 44648.2.4, F. A. Project N/A County of Craven Settlement for \$37,000.00

Advance Acquisition of Highway Right of Way-cont.

#### **APPROVAL OF SETTLEMENT-cont.**

# (Division 2)-cont.

Property of George Brown I.D. No. R-5777C, Parcel 625 WBS 44648.2.4, F. A. Project N/A County of Craven Settlement for \$92,000.00

Property of Marty Dean and Sueko Chinen Roberts I.D. No. R-5777C, Parcel 626 WBS 44648.2.4, F. A. Project N/A County of Craven Settlement for \$89,650.00

Property of Geraldine C. White, heirs I.D. No. R-5777C, Parcel 628 WBS 44648.2.4, F. A. Project N/A County of Craven Settlement for \$79,850.00

Property of Matthew S. Peterik I.D. No. R-5777C, Parcel 629 WBS 44648.2.4, F. A. Project N/A County of Craven Settlement for \$20,000.00

#### (Division 9)

Property of Carolyn Bledsoe I.D. No. R-2247D, Parcel 922 WBS 34409.2.27 F. A. Project N/A County of Forsyth Settlement for \$355,000.00

Property of Murlette Simmons I.D. No. R-2247D, Parcel 923 WBS 34409.2.27, F. A. Project N/A County of Forsyth Settlement for \$ 332,000.00

Property of John Lakeman I.D. No. R-2247D, Parcel 1020 WBS 34409.2.27, F. A. Project N/A County of Forsyth Settlement for \$ 420,000.00

### NCDOT April 2023 Board of Transportation Agenda

Advance Acquisition of Highway Right of Way-cont.

### **APPROVAL OF SETTLEMENT-cont.**

### (Division 9)-cont.

Property of Cameron Tucker I.D. No. R-2247D, Parcel 1028 WBS 34409.2.27, F. A. Project N/A County of Forsyth Settlement for \$ 490,000.00

Property of Rebecca Culler I.D. No. R-2247D, Parcel 1033 WBS 34409.2.27, F. A. Project N/A County of Forsyth Settlement for \$ 260,000.00

Property of Brandon Wall I.D. No. R-2247D, Parcel 905 WBS 34409.2.27, F. A. Project N/A County of Forsyth Settlement for \$ 490,000.00

Property of Randall Autrey
I.D. No. R-2247D, Parcel 1026
WBS 34409.2.27, F. A. Project N/A
County of Forsyth
Settlement for \$ 375,000.00

Thus far in Fiscal Year 2023 (FY2023), the Board has approved \$1,762,096,174 in highway maintenance allocations. An initial allocation of \$1,699,760,767 was approved on July 7, 2022 and three supplemental allocations, totaling \$62,335,407, have also been approved.

At this time, staff recommends allocating an additional \$16,175,688 for General Maintenance Reserve (Traditional GMR). The additional funds were made available after being approved for Legislative, Medical and Retirement increases. These funds will be distributed to the Divisions. Staff also recommends reducing Division Snow and Ice Operation funds by (\$25,009,501) and reallocating the funds to the Divisions as Traditional GMR. The recommended redistribution of funds from Emergency GMR to Traditional GMR is a result of mild winter weather and lower than anticipated snow and ice expenditures. This redistribution and transfer will allow the Divisions to better address the ongoing maintenance needs of the system.

Staff is also requesting approval to cashflow \$26,000,000 for Bridge Preservation. This cashflow request is project specific. The purpose of the recommended cashflow is to better align project funding with forecasted expenditures.

The allocation summary is detailed in Table 1 on Pages S2-3.

Table 1 – MAINTENANCE ALLOCATION SUMMARY

SCHEDULE I – GENERAL MAINTENANCE RESERVE (GMR)								
SCHEDULE I (a) – TRADITIONAL GMR	PREVIOUS ALLOCATIONS	SUPPLEMENTAL ALLOCATION	TOTAL ALLOCATION					
Cashflow Repayment Cashflow from Future Years	181,989,911 (121,326,607)	0	181,989,911 (121,326,607)					
Cashflow Repayment Subtotal	60,663,304	0	60,663,304					
Asset Maintenance and Operations	20,628,000	0	20,628,000					
Research and Development State and Federal Obligation	6,284,000 15,875,000	0	6,284,000 15,875,000					
Enterprise Programs Subtotal	42,787,000	0	42,787,000					
Division Distribution	426,688,127	41,185,189	467,873,316					
Traditional GMR Total	\$530,138,431	\$41,185,189	\$571,323,620					
SCHEDULE I (b) - EMERGENCY GMR								
Statewide Emergency Funds	45,741,502	0	45,741,502					
Division Snow and Ice Operations	60,000,000	(25,009,501)	34,990,499					
Emergency GMR Total	\$105,741,502	(\$25,009,501)	\$80,732,001					
General Maintenance Reserve Total	\$635,879,933	\$16,175,688	\$652,055,621					
SCHEDULE II – ROADSIDE ENVIRONMENTAL	PREVIOUS ALLOCATIONS	SUPPLEMENTAL ALLOCATION	TOTAL ALLOCATION					
Cashflow Repayment	13,813,029	0	13,813,029					
Asset Maintenance and Operations	5,061,743	0	5,061,743					
State and Federal Obligation	225,000	0	225,000					
Enterprise Programs Subtotal	5,286,743	0	5,286,743					
Division Distribution	99,824,850	0	99,824,850					
Roadside Environmental Total	\$118,924,622	<b>\$0</b>	\$118,924,622					

Table 1 – MAINTENANCE ALLOCATION SUMMARY CONTINUED

SCHEDULE III – CONTRACT RESURFACING	PREVIOUS ALLOCATIONS	SUPPLEMENTAL ALLOCATION	TOTAL ALLOCATION
Cashflow Repayment Cashflow from Future Years	399,593,670 (376,588,816)	0 0	399,593,670 (376,588,816)
Cashflow Repayment Subtotal	23,004,854	0	23,004,854
Asset Maintenance and Operations	13,755,019	0	13,755,019
Division Distribution	535,551,451	0	535,551,451
Contract Resurfacing Total	\$572,311,324	\$0	\$572,311,324
SCHEDULE IV - PAVEMENT PRESERVATION	PREVIOUS ALLOCATIONS	SUPPLEMENTAL ALLOCATION	TOTAL ALLOCATION
Cashflow Repayment Cashflow from Future Years	47,764,540 (44,405,272)	0	47,764,540 (44,405,272)
Cashflow Repayment Subtotal	3,359,268	0	3,359,268
Division Distribution	82,232,514	0	82,232,514
Pavement Preservation Total	\$85,591,782	\$0	\$85,591,782
SCHEDULE V – BRIDGE PROGRAM	PREVIOUS ALLOCATIONS	SUPPLEMENTAL ALLOCATION	TOTAL ALLOCATION
Cashflow Repayment	27,396,483	0	27,396,483
Central Distribution Division Distribution	164,500,698 86,816,245	0 0	164,500,698 86,816,245
Bridge Program Total	\$278,713,426	\$ <i>o</i>	\$278,713,426
SCHEDULE VI – BRIDGE PRESERVATION	PREVIOUS ALLOCATIONS	SUPPLEMENTAL ALLOCATION	TOTAL ALLOCATION
Central Distribution	35,337,544	0	35,337,544
Division Distribution  Project level Cookflow from EV2024	35,337,543	0 18,500,000	35,337,543
Project level Cashflow from FY2024 Project level Cashflow from FY2025	0	7,500,000	18,500,000 7,500,000
Bridge Preservation Total	\$70,675,087	\$26,000,000	\$96,675,087
GRAND TOTAL	\$1,762,096,174	\$42,175,688	\$1,804,271,862

### SCHEDULE I(a) – TRADITIONAL GENERAL MAINTENANCE RESERVE

**Total Allocation:** Staff recommends allocating an additional \$41,185,189 for Traditional General Maintenance Reserve (Traditional GMR).

**Legislative Increases**: On December 30, 2022, an additional \$16,175,688 was made available for General Maintenance Reserve after being approved for current year Legislative, Medical and Retirement increases. Staff recommends distributing these funds to the divisions based on anticipated need for the remainder of the fiscal year.

**Redistribution Transfer from Emergency GMR**: As a result of mild winter weather and lower than anticipated snow and ice expenditures this fiscal year, staff recommends transferring \$25,009,501 from Division Snow and Ice Operations (Emergency GMR) to Traditional GMR. Staff recommends distributing these funds to the divisions based on anticipated need for the remainder of the fiscal year.

Table 2 - Traditional General Maintenance Reserve

Division	Previous Allocations	Supplemental Allocation	Total Allocation
1	27,451,808	1,636,400	29,088,208
2	27,288,957	3,719,089	31,008,046
3	31,558,945	2,603,362	34,162,307
4	32,959,272	1,859,544	34,818,816
5	42,138,757	1,710,781	43,849,538
6	30,260,822	2,677,744	32,938,566
7	33,464,553	1,190,108	34,654,661
8	30,951,919	1,190,108	32,142,027
9	28,275,497	2,231,453	30,506,950
10	35,216,379	1,264,490	36,480,869
11	25,449,713	2,231,453	27,681,166
12	31,170,197	3,250,484	34,420,681
13	25,938,710	8,181,995	34,120,705
14	24,562,598	7,438,178	32,000,776
Subtotal	\$426,688,127	\$41,185,189	\$467,873,316
Cashflow Repayment	60,663,304	0	60,663,304
Asset Maintenance & Operations	20,628,000	0	20,628,000
Research and Development	6,284,000	0	6,284,000
State and Federal Obligation	15,875,000	0	15,875,000
Subtotal	\$103,450,304	\$0	\$103,450,304
Grand Total	\$530,138,431	\$41,185,189	\$571,323,620

# SCHEDULE I(b) - EMERGENCY GENERAL MAINTENANCE RESERVE

**Redistribution Transfer to Traditional GMR**: As a result of mild winter weather and lower than anticipated snow and ice expenditures incurred this fiscal year, staff recommends transferring \$25,009,501 from Division Snow and Ice Operations (Emergency GMR) to Traditional GMR.

**Table 3 – Emergency General Maintenance Reserve** 

Division	Previous Allocations	Supplemental Allocation	Total Allocation
1	1,430,140	(1,117,365)	312,775
2	1,415,762	(1,113,480)	302,282
3	878,602	(845,904)	32,698
4	2,384,266	(1,901,214)	483,052
5	5,514,550	(3,120,789)	2,393,761
6 7	1,098,441	(893,327)	205,114
	7,125,822	(414,975)	6,710,847
8	2,009,529	(1,508,760)	500,769
9	6,587,253	(4,637,600)	1,949,653
10	3,586,970	(1,266,618)	2,320,352
11	9,017,418	(1,782,728)	7,234,690
12	2,629,198	(1,839,199)	789,999
13	8,565,125	(1,751,832)	6,813,293
14	7,756,924	(2,815,710)	4,941,214
Subtotal	\$60,000,000	(\$25,009,501)	\$34,990,499
Cashflow Repayment	0	0	0
Asset Maintenance & Operations	0	0	0
Research and Development	0	0	0
State and Federal Obligation	0	0	0
Statewide Emergency Funds	45,741,502	0	45,741,502
Subtotal	\$45,741,502	\$ <i>o</i>	\$45,741,502
Grand Total	\$105,741,502	(\$25,009,501)	\$80,732,001

### **SCHEDULE VI - BRIDGE PRESERVATION**

**Cashflow**: At this time, staff recommends cashflowing \$26,000,000 for Bridge Preservation. This cashflow request is project specific. The purpose of the recommended cashflow is to align project funding with forecasted expenditures on three projects.

### Cashflow detail for Schedule VI - Bridge Preservation

15BPR.20 Henderson Co. Division 14	WBS 15BPR Expenditure level WBS: 15BPR.20  Structure Rehabilitation: Bridge #112 and Bridge #108 over Green River on I-26 / US 74 in Henderson County.  Construction spending has not occurred as quickly as originally anticipated on this project; therefore, the Department is requesting to cashflow funds to better align funding with forecasted expenditures. Current funding available in FY2023 will be decreased (\$8,000,000) and made available for other projects. The \$8,000,000 will be cash flowed from FY2024.
15BPR.46 Dare Co. Division 1	WBS 15BPR Expenditure level WBS: 15BPR.46  Bridge Preservation: Bridge #12 over Roanoke Sound on US 64 in Dare County.  Construction spending has not occurred as quickly as originally anticipated on this project; therefore, the Department is requesting to cashflow funds to better align funding with forecasted expenditures. Current funding available in FY2023 will be decreased (\$15,000,000) and made available for other projects. \$8,000,000 will be cash flowed from FY2024 and \$7,000,000 will be cash flowed from FY2025.
15BPR.47 Nash Co. & Edgecombe Co. Division 4	WBS 15BPR Expenditure level WBS: 15BPR.47  Bridge Preservation: Bridge # 51 over Tar River on NC 97 and Bridge #345 over Tar River on SR 1537 (Daniel Street) in Edgecombe County; and Bridge #39 over Tar River on SR 1714 (Bethlehem Road) and Bridge #123 over US 64 on SR 1670 (First Street Extension / Red Oak Highway) in Nash County.  Construction spending has not occurred as quickly as originally anticipated on this project; therefore, the Department is requesting to cashflow funds to better align funding with forecasted expenditures. Current funding available in FY2023 will be decreased (\$3,000,000) and made available for other projects. \$2,500,000 will be cash flowed from FY2024 and \$500,000 will be cash flowed from FY2025.

**Table 4 – Bridge Preservation** 

Division	Previous Allocations	Supplemental Allocation	Total Allocation
1	2,512,006	0	2,512,006
2	2,220,308	0	2,220,308
2 3	2,614,274	0	2,614,274
4	2,517,106	0	2,517,106
5	3,101,697	0	3,101,697
5 6 7	1,932,353	0	1,932,353
	2,618,397	0	2,618,397
8	2,202,771	0	2,202,771
9	2,129,409	0	2,129,409
10	2,879,827	0	2,879,827
11	2,360,640	0	2,360,640
12	2,319,537	0	2,319,537
13	3,110,379	0	3,110,379
14	2,818,839	0	2,818,839
Subtotal	\$35,337,543	\$0	\$35,337,543
Cashflow Repayment	0	0	0
Project Level Cashflow from FY2024	0	18,500,000	18,500,000
Project Level Cashflow from FY2025	0	7,500,000	7,500,000
Central Distribution	35,337,544	0	35,337,544
Subtotal	\$35,337,544	\$26,000,000	\$61,337,544
Grand Total	\$70,675,087	\$26,000,000	\$96,675,087

# **Item S Summary:**

3 actions totaling an additional allocation of \$42,175,688

There are no Comprehensive Transportation Plans to be presented for approval at the April 6, 2023 Board of Transportation Meeting.

There will be no Item V for the April 6, 2023 Board of Transportation Meeting.



# Final 2024 -2033 STIP

Kevin Lacy, P.E. April 5, 2023

# 2024 -2033 STIP Overall Goals

Develop fiscally constrained STIP

Produce 2024-2033 STIP using current STIP project list with transparent process

Have an opportunity to fund new projects in P7 scoring (2026-2035 STIP)

Ensure process is grounded in state/federal requirements

# 2024 -2033 STIP Development (Framework)

Only includes projects funded in 2020 -2029 STIP

Projects selected for funding using one of two approaches:

- 1. Delivery Projects programmed first
  - Currently scheduled for construction in FY 2024-26; ROW underway; or has federal grant
- 2. P3-P4-P5 Evaluation (Seniority Approach) programmed second

Opportunity to swap projects & project schedules

- NCDOT and MPO/RPO(s) must agree to swaps
- Cost of project(s) swapped in must be within 10% of those being swapped out
- Projects can swap to a lower STI category (cascade down only)















2024-2033

2023

June 2023

NORTH CAROLINA DEPARTMENT OF TRANSPORTATION



April 2023 - Present to BOT Proposed Final 2024-2033 STIP

# **—** April 2022

Draft 2024 - 2033 STIP released

# **— July 2022**

SL 2022-74; Additional revenue appropriated

# — August 2022

Revised Draft 2024-2033 STIP released Includes new revenues

# June 2023

Final 2024-2033 STIP to be adopted by BOT

# - Sept 2023

Final 2024-2027 STIP to be approved by FHWA

# Final STIP Funding Availability

# Several factors affected funding availability for the Final STIP:

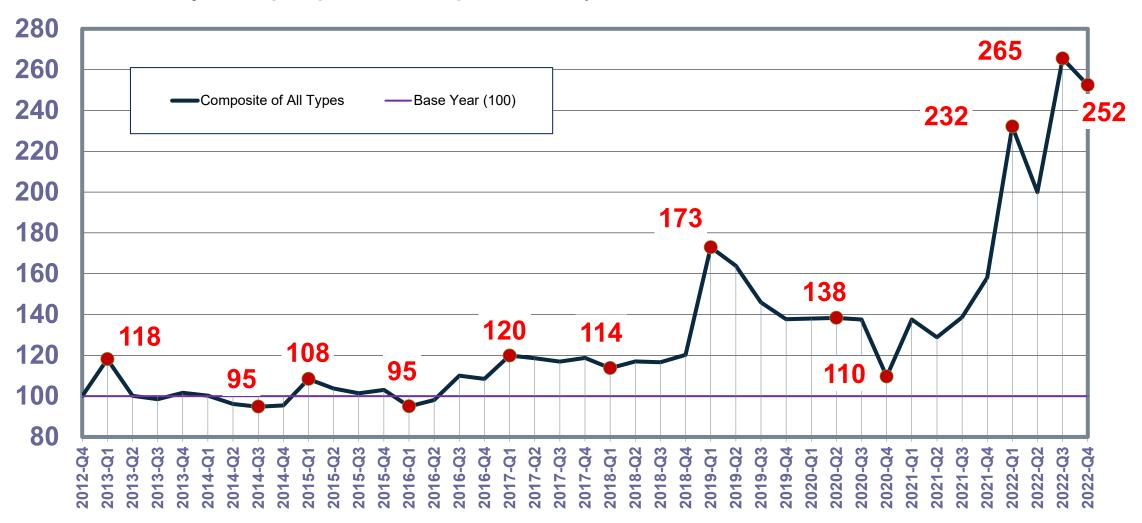
• Federal and State Revenue forecasts were lowered

Difference Final & Dr		2024	2025	2026	2027	2028	2029	2030	2031	2032	2033	Total
Endoral	\$	(33.20)	(34.60)	(61.00)	(61.00)	(61.00)	(61.00)	(61.00)	(61.00)	(61.00)	(61.00)	(555.80)
Federal	%	-2.2%	-2.2%	-3.8%	-3.8%	-3.8%	-3.8%	-3.8%	-3.8%	-3.8%	-3.8%	-3.5%
Ctata	\$	33.00	64.10	20.10	(26.60)	43.85	31.31	(17.68)	(77.82)	(141.68)	(186.97)	(258.39)
State	%	1.5%	2.7%	0.8%	-1.0%	1.7%	1.2%	-0.6%	-2.7%	-4.8%	-6.1%	-1.0%

- Contract awards for projects continue to come in higher than STIP estimates
- More mature estimates regularly higher than preliminary estimates
- Covering overdrafts on existing active projects
- Several new economic development projects were programmed in some Divisions (which hits their Division Needs bucket)
- Updated variance calculation ("lookback law") incorporated FY 2022 authorizations

# Rolling Construction Cost Index

(2012 is base year, purple line equals 100)



# 2024 -2033 STIP Funding Availability Comparison

	Draft 2024 -2033 STIP (August 2022)	Final 2024 -2033 STIP (March 2023)
Available Funding for Programming	\$37.0B*	\$36.3B*
Amount Reserved for Inflation	\$4.2B	\$4.1B
Amount Available for Programming Projects	\$32.8B	\$32.2B

<sup>\*</sup> Includes latest state consensus revenue forecast, including sales tax revenue + federal funds

# Final STIP Project Impacts

With the funding availability changes, the Draft STIP was no longer fiscally constrained and therefore some schedule changes are needed for the Final STIP:

- Most projects remain on schedule
- However, some project changes are necessary

	Re	mains Scheduled fo	Delayed to Preliminary Engineering Only (Will be Re -Prioritized)		
Construction Schedule →	No Change	nge 1 Year Delay 2 Year Delay 3, 4, or 5 Year Delay			
Projects Selected as Delivery Project or Seniority Approach	688*	41	8	3	16

Note that these numbers do NOT include delays due to delivery or projects involved in swaps

-8

<sup>\*</sup>Includes accelerations needed to meet STI law fiscal constraints

# Process Improvements

# Cost estimates updated on a regular basis

- 7 months prior to beginning ROW acquisition
- 13 months prior to Let
- Minimum every 24 months

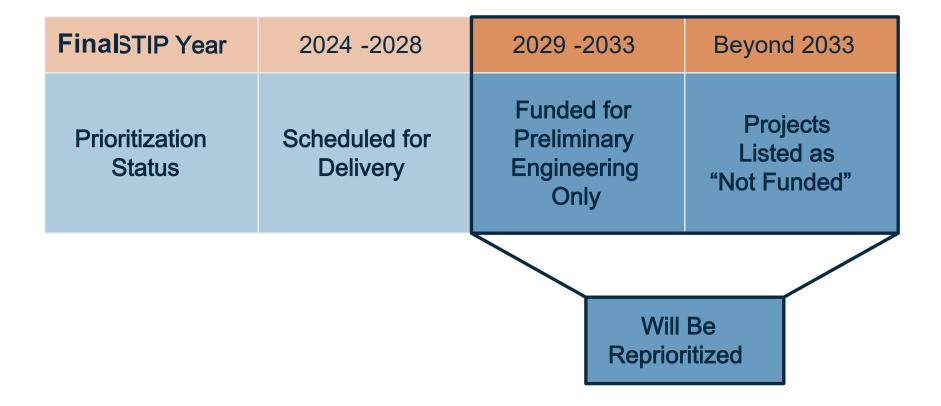
Reviewing cost estimate practices to ensure estimates are as accurate as possible at the current stage in preliminary engineering

Working on a policy that will reduce the opportunity for cost increases in a project to affect the STIP as a whole

Overdraft policy – projects cannot exceed amount authorized unless they receive approval from Chief's office

# Prioritization Status in 2024

# -2033 STIP



# **Next Steps**

Review proposed Final STIP

Request BOT approval of Final STIP in June

MPOs approve TIPs following BOT approval

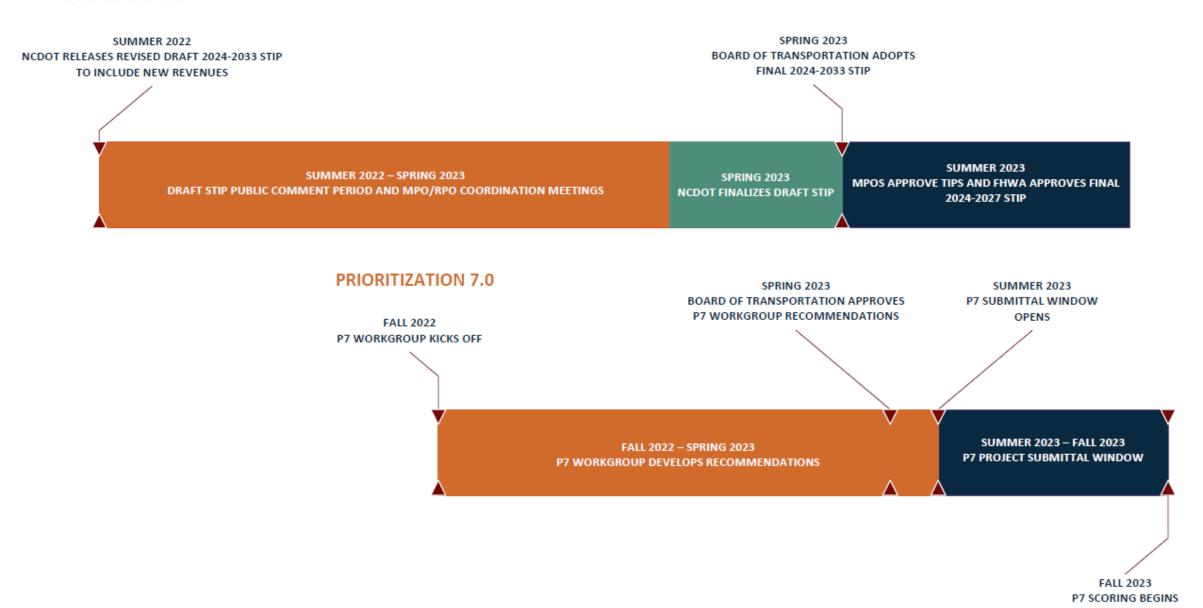
• Takes several months depending on MPO meeting schedule

FHWA approves Final STIP by September 30, 2023 following BOT and MPO approvals

• Current STIP ends on September 30, 2023

# 2024-2033 STIP Programming/P7.0 Timeline

### **PROGRAMMING**



# Thank You!



# North Carolina Department of Transportation Materials and Tests Unit – Product Evaluation Program Innovative Technologies and Products Awareness Report April 5<sup>th</sup>, 2023



# PRODUCT INNOVATION – Left Turn Calming Speed Bump



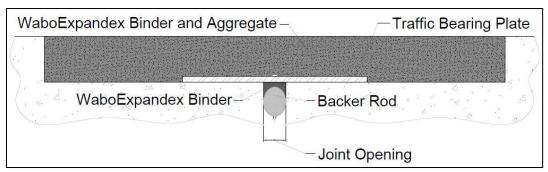
A Left Turn Calming Speed Bump installed as a left-turn wedge kit – image from TreeTop website

The Left Turn Calming Speed Bump is manufactured by TreeTop Products out of Batavia, Illinois. It is currently under evaluation and listed on the Approved Products List (APL) as NP23-9222. The TreeTop Left Turn Calming Speed Bump is a high visibility traffic calming and channelization device. It comes with longer and thicker hardware, as well as two rows of hardware installation locations for a guaranteed longer lasting installation. It can be installed to either partially or fully harden the centerline, as a left- or right-turn wedge, or as a bike channelization installation. It comes in four different lengths, can be installed in either one- or two-way traffic, and has a 15-year breakage guarantee. For more information, please visit: www.TreeTopProducts.com/traffic-calming

# PRODUCT HIGHLIGHT – WaboExpandex with Bearing Plate

The WaboExpandex with Bearing Plate manufactured by Watson Bowman ACME out of Amherst, New York. It has been accepted for a field trial and is listed on the APL as NP22-9208. The WaboExpandex with Bearing Plate system is an asphalt plug Joint for small movement bridge decks. The system consists of a backer rod, binder, bearing plate, and asphalt overlay. The product seals small movement bridge decks with the flexibility to overlay the bridge deck with asphalt. For more information, please visit:

https://www.watsonbowmanacme.com/products/wabo-expandex



CAD cross-section diagram of the WaboExpandex with Bearing Plate placed at a bridge deck joint — image from Watson Bowman ACME product data sheet

\$1,070,000 (FLAP)

# TRANSPORTATION PROGRAM

STIP ADDITIONS

* FF-0001	NC 12, HATTERAS AND OCRACOKE ISLAND FERRY	ENGINEERING	
DARE	RAMP AND DOCK IMPROVEMENTS.	CONSTRUCTION	
HYDE	ADD NEW FEDERAL LANDS ACCESS PROJECT.		

FY 2026 - \$2,430,000 (FLAP) \$3.500,000

FY 2023 -

HF-0008 NC 615 (MARSH CAUSEWAY), HQ/ VC ENTRACE ROAD CONSTRUCTION FY 2025 - \$700,000 (FLAP)
CURRITUCK TO WEST OF KNOTTS ISLAND ROAD. IMPROVE \$700,000
PROJ.CATEGORY CORRIDOR AT VARIOUS LOCATIONS.

EXEMPT ADD NEW FEDERAL LANDS ACCESS PROJECT.

**DIVISION 1** 

**PROJ.CATEGORY** 

**EXEMPT** 

**DIVISION 5**HI-0023 I-885, I-40 TO 0.4 MILES NORTH OF TW ALEXANDER CONSTRUCTION FY 2024 - \$3,300,000 (NHPIM)

DURHAM DRIVE. PAVEMENT REHABILITATION. \$3,300,000

PROJ.CATEGORY PROGRAMMED TO REFLECT THE LATEST

\$3,300,000

STATEWIDE PROGRAMMED TO REPLECT THE LATEST INTERSTATE MAINTENANCE PRIORITIZATION.

 DIVISION 9

 HE-0014
 SR 1104 OLD LINWOOD ROAD, CONSTRUCT NEW
 ENGINEERING
 FY 2023 - \$400,000 (T)

 DAVIDSON
 ACCESS ROAD NORTH OF SR 1254 (BROWN STREET)
 UTILITIES
 FY 2024 - \$10,000 (T)

 PROJ.CATEGORY
 AND IMPROVEMENTS TO SR 1104 (OLD LINWOOD
 CONSTRUCTION
 FY 2024 - \$4,590,000 (T)

 DIVISION
 ROAD).
 FY 2025 - \$4,000,000 (T)

ADD ECONOMIC DEVELOPMENT PROJECT AT

REQUEST OF DIVISION.

FY 2025 - \$4,000,000 (1)
\$9,000,000

 DIVISION 10

 BL-0080
 HUNTERSVILLE, CONSTRUCT GREENWAY CULVERT
 CONSTRUCTION
 FY 2025 - \$2,600,000 (TADA)

 MECKLENBURG
 UNDER US 21.
 FY 2025 - \$650,000 (L)

These items are for informational purposes only and subject to future NC Board of Transportation approval. It is anticipated that these items will be considered for NC Board of Transportation approval in 30 days.

<sup>\*</sup> INDICATES FEDERAL AMENDMENT

n	W	IS	<b></b>	N	1	Λ
.,	ıv			IV	- 1	.,

BL-0081 MECKLENBURG PROJ.CATEGORY DIVISION	LEBANON ROAD AND MARGARET WALLACE ROAD, MARGARET WALLACE ROAD TO GRISTMILL LANE. CONSTRUCT SIDEWALK. IDLEWILD ROAD TO LEBANON ROAD. CONSTRUCT SIDEWALK.  ADD PROJECT AT THE REQUEST OF THE MPO.	ENGINEERING RIGHT-OF-WAY CONSTRUCTION	FY 2024 - FY 2024 - FY 2026 - FY 2026 - FY 2027 - FY 2027 -	\$87,000 \$106,000 \$27,000 \$865,000	(TADA) (L) (TADA) (L) (TADA) (L)
BL-0083 MECKLENBURG PROJ.CATEGORY DIVISION	SUGAR CREEK ROAD, RUMPLE ROAD TO NEVIN ROAD, ROMAN ROAD TO GRAHAM STREET. CONSTRUCT SIDEWALK. INSTALL PEDESTRIAN IMPROVEMENTS AT SOFLEY ROAD.  ADD PROJECT AT THE REQUEST OF THE MPO.	RIGHT-OF-WAY CONSTRUCTION	FY 2025 - FY 2025 - FY 2026 - FY 2026 -	\$309,000 \$2,048,000	(TADA) (L) (TADA) (L)
BL-0084 MECKLENBURG PROJ.CATEGORY DIVISION	ALBEMARLE ROAD, REDMAN ROAD TO CENTRAL AVENUE. INSTALL SIDEWALK. WILORA LAKE ROAD, ALBEMARKLE ROAD TO 100 FEET NORTH OF BARR DRIVE. CONSTRUCT SIDEWALK AND PEDESTRIAN IMPROVEMENTS AT VARIOUS INTERSECTIONS.  ADD PROJECT AT THE REQUEST OF THE MPO.	CONSTRUCTION	FY 2026 - FY 2026		(TADA) (L)
BL-0096 MECKLENBURG PROJ.CATEGORY DIVISION	BEATY STREET, NC 115 (NORTH MAIN STREET) TO SR 2158 (GRIFFITH STREET). CONSTRUCT SHARED USE PATH.  ADD PROJECT AT THE REQUEST OF THE MPO.	ENGINEERING RIGHT-OF-WAY CONSTRUCTION	FY 2024 - FY 2024 - FY 2026 - FY 2026 - FY 2028 - FY 2028 -	\$132,000 \$361,000 \$240,000 \$1,537,000	(TADA) (L) (TADA) (L) (TADA) (L)
HE-0015 CABARRUS PROJ.CATEGORY DIVISION	NC 49, PRINCE CIRCLE TO WEST OF GENERAL SERVICES DRIVE SW. CONVERT EXISTING FULL ACCESS CROSSOVER TO REDUCED CONFLICT INTERSECTION WITH LEFTOVERS AND SIGNALIZED UTURN LEFTOVERS.  ADD ECONOMIC DEVELOPMENT PROJECT AT THE REQUEST OF THE DIVISION.	CONSTRUCTION	FY 2023	\$2,000,000 \$2,000,000	(T)

<u>These items are for informational purposes only and subject to future NC Board of Transportation approval. It</u> is anticipated that these items will be considered for NC Board of Transportation approval in 30 days.

### **STIP ADDITIONS**

DIVISION 10 HL-0111 MECKLENBURG PROJ.CATEGORY EXEMPT	BEATY STREET, MAIN STREET INTERSECTION. IMPROVE INTERSECTION. ADD PROJECT AT THE REQUEST OF THE MPO.	ENGINEERING RIGHT-OF-WAY CONSTRUCTION	FY 2025 - FY 2025 - FY 2027 - FY 2027 - FY 2029 - FY 2029 -	\$215,000 \$143,000 \$203,000 \$136,000 \$1,645,000 \$1,097,000 \$3,439,000	(CMAQ) (L) (CMAQ) (L) (CMAQ) (L)
HL-0112 MECKLENBURG PROJ.CATEGORY DIVISION	DEARMON ROAD, BENFIELD ROAD TO BROWNE ROAD. CONSTRUCT COMPLETE STREET IMPROVEMENTS.  ADD PROJECT AT THE REQUEST OF THE MPO.	CONSTRUCTION	FY 2024 - FY 2024	\$5,486,000 \$10,189,000 \$15,675,000	(BGDA) (L)
HL-0113 MECKLENBURG PROJ.CATEGORY EXEMPT	LANCASTER HIGHWAY, PROVIDENCE ROAD W. INTERSECTION. IMPROVE INTERSECTION.  ADD PROJECT AT THE REQUEST OF THE MPO.	CONSTRUCTION	FY 2026 - FY 2026	\$1,185,000 \$508,000 \$1,693,000	(CMAQ) (L)
HL-0115 UNION PROJ.CATEGORY REGIONAL	NC 16 (NORTH BROOME STREET), NORTH CHURCH STREET TO NC 75. WIDEN TO THREE LANES, IMRPOVE INTERSECTIONS, ADD SIDEWALKS, AND UPGRADE EXISTING PEDESTRIAN FACILITIES. ADD PROJECT AT THE REQUEST OF THE MPO.	ENGINEERING RIGHT-OF-WAY CONSTRUCTION	FY 2025 - FY 2025 - FY 2027 - FY 2027 - FY 2029 - FY 2029 -	\$369,000 \$92,000 \$414,000 \$103,000 \$2,479,000 \$620,000 \$4,077,000	(BGDA) (L) (BGDA) (L) (BGDA) (L)
HL-0116 UNION <b>PROJ.CATEGORY</b> EXEMPT	BONDS GROVE CHURCH ROAD, WAXAHAW MARVIN ROAD INTERSECTION. CONSTRUCT ROUNDABOUT. ADD PROJECT AT THE REQUEST OF THE MPO.	ENGINEERING RIGHT-OF-WAY CONSTRUCTION	FY 2024 - FY 2024 - FY 2026 - FY 2026 - FY 2028 - FY 2028 -	\$350,000 \$88,000 \$476,000 \$119,000 \$3,542,000 \$885,000 \$5,460,000	(CMAQ) (L) (CMAQ) (L) (CMAQ) (L)

<u>These items are for informational purposes only and subject to future NC Board of Transportation approval. It is anticipated that these items will be considered for NC Board of Transportation approval in 30 days.</u>

<b>DIVISION</b>	10
-----------------	----

* HL-0117 UNION PROJ.CATEGORY EXEMPT	NC 218, LOVE MILL ROAD INTERSECTION. CONSTRUCT ROUNDABOUT.  ADD PROJECT AT THE REQUEST OF THE MPO.	ENGINEERING RIGHT-OF-WAY CONSTRUCTION	FY 2023 - \$6 FY 2024 - \$21 FY 2024 - \$9 FY 2026 - \$1,64 FY 2026 - \$70	0,000 (CMA 0,000 (L) 6,000 (CMA 2,000 (L) 4,000 (CMA 5,000 (L)	(Q)
HL-0118 MECKLENBURG PROJ.CATEGORY REGIONAL	STUMPTOWN ROAD, ABERFELD ROAD TO NC 115. WIDEN ROADWAY.  ADD PROJECT AT THE REQUEST OF THE MPO.	ENGINEERING RIGHT-OF-WAY CONSTRUCTION	FY 2025 - \$35 FY 2025 - \$1,58 FY 2025 - \$39 FY 2027 - \$3,42 FY 2027 - \$85	8,000 (BGD 7,000 (L) 4,000 (BGD 6,000 (L) 4,000 (BGD 6,000 (L) 5,000	)A)
* TL-0030 UNION <b>PROJ.CATEGORY</b> EXEMPT	INDIAN TRAIL, INSTALL TYPE TWO ELECTRIC VEHICLE CHARGERS AT CROOKED CREEK PARK, CHESTNUT SQUARE PARK, AND CROSSINGS PATH PARK.  ADD PROJECT AT THE REQUEST OF THE MPO.	CONSTRUCTION	FY 2023 - \$46 FY 2023 - \$11	8,000 (CRP <u>7,000</u> (L) 5,000	DA)
TL-0031 UNION PROJ.CATEGORY EXEMPT	UNION COUNTY TRANSPORTATION, LOW EMISSION ALTERNATIVE FUEL CONVERSION (MOTOR POOL FACILITY).  ADD PROJECT AT THE REQUEST OF THE MPO.	CONSTRUCTION	FY 2024 - \$4	0,000 (CRP <u>0,000</u> (L) 0,000	'DA)
* TL-0032 MECKLENBURG PROJ.CATEGORY EXEMPT	CATS, INSTALL ELECTRIC BUS CHARGERS AT NORTH DAVIDSON AND SOUTH TRYON BUS GARAGES.  ADD PROJECT AT THE REQUEST OF THE MPO.	CONSTRUCTION	FY 2023 - \$1,63	6,000 (CRP <u>7,000</u> (L) 3,000	DA)

<u>These items are for informational purposes only and subject to future NC Board of Transportation approval. It is anticipated that these items will be considered for NC Board of Transportation approval in 30 days.</u>

n	W	IS	n	N	13	)
.,	ıv		. ,	14		_

BL-0082 IREDELL PROJ.CATEGORY DIVISION	NC 115, FAIRVIEW ROAD TO WATERLYNN ROAD. CONSTRUCT SHARED USE PATH.  ADD PROJECT AT THE REQUEST OF THE MPO.	ENGINEERING RIGHT-OF-WAY CONSTRUCTION	FY 2025 - \$172,000 (TADA) FY 2025 - \$172,000 (L) FY 2027 - \$350,000 (TADA) FY 2027 - \$350,000 (L) FY 2029 - \$1,914,000 (TADA) FY 2029 - \$1,915,000 (L) \$4,873,000	
HL-0114 IREDELL PROJ.CATEGORY DIVISION	LANGTREE ROAD, PIN OAK LANE TO MOUNT MOURNE LOOP. WIDEN ROADWAY. ADD PROJECT AT THE REQUEST OF THE MPO.	ENGINEERING	FY 2024 - \$873,000 (BGDA) FY 2024 - \$218,000 (L) \$1,091,000	
DIVISION 13 * BL-0076 RUTHERFORD PROJ.CATEGORY DIVISION	RICEVILLE ROAD, US 70 TO NORTH OF THE VA HOSPITAL DRIVEWAY. IMPROVE SIDEWALKS. ADD PROJECT AT THE REQUEST OF THE MPO.	CONSTRUCTION	FY 2023 - \$830,000 (TADA) FY 2023 - \$208,000 (L) \$1,038,000	
BL-0077 BUNCOMBE <b>PROJ.CATEGORY</b> DIVISION	SWANNANOA GREENWAY, BLEACHERY ROAD TO GLENDALE DRIVE. CONSTRUCT GREENWAY.  ADD PROJECT AT THE REQUEST OF THE MPO.	CONSTRUCTION	FY 2028 - \$2,500,000 (BGDA) FY 2028 - \$625,000 (L) \$3,125,000	
BL-0079 BUNCOMBE <b>PROJ.CATEGORY</b> DIVISION	TEXAS ROAD, REPLACE EXISTING HIGHWAY BRIDGE WITH PEDESTRIAN BRIDGE.  ADD PROJECT AT THE REQUEST OF THE MPO.	CONSTRUCTION	FY 2024 - \$153,000 (BGDA) FY 2024 - \$38,000 (L) \$191,000	
DIVISION 14 BL-0078 HENDERSON PROJ.CATEGORY DIVISION	ECUSTA TRAIL, US 64 TO TRANSYLVANIA COUNTY LINE. CONSTRUCT GREENWAY. ADD PROJECT AT THE REQUEST OF THE MPO.	CONSTRUCTION	FY 2027 - \$10,467,000 (BGDA) FY 2027 - \$2,616,000 (L) \$13,083,000	

<u>These items are for informational purposes only and subject to future NC Board of Transportation approval. It</u> is anticipated that these items will be considered for NC Board of Transportation approval in 30 days.

DIV	'ISI	NC	14
-----	------	----	----

HF-0006	US 64, DRY FALLS RECREATION AREA. IMPROVE	ENGINEERING	FY 2024 -	\$500,000	(FLAP)
MACON	PARKING AREA, CONSTRUCT PEDESTRIAN BRIDGE,	CONSTRUCTION	FY 2026 -	\$500,000	(FLAP)
PROJ.CATEGORY	AND CONSTRUCT OBSERVATION PLATFORM.			\$1,000,000	
EXEMPT	ADD NEW FEDERAL LANDS ACCESS PROJECT.				

* HF-0007	SR 1286/ SR 1383 (TSALI ROAD), NC 28 TO END OF	ENGINEERING	FY 2023 -	\$150.000	(FLAP)
CDALIAM	7.	CONCEDUCTION	EV 2005		,
GRAHAM	MAINTENANCE. RESURFACE AND REPAIR CORRIDOR.	CONSTRUCTION	FY 2025	\$1,050,000	(FLAP)
SWAIN	ADD NEW FEDERAL LANDS ACCESS PROJECT.			\$1,200,000	
•	TIPE THE TENER TO BE TO THE TENER TO THE TEN			Ÿ · ,= • • ,• • •	
PROJ.CATEGORY					

ST	Α.	TC	A/I	_
<b>&gt;</b> I	Δ		w	 _

**EXEMPT** 

* M-556	STATEWIDE, ADVANCED RIGHT-OF-WAY ACQUISITION	RIGHT-OF-WAY	2023	\$5,000,000 (T)
STATEWIDE	ACCOUNT. REVOLVING ACCOUNT TO FUND		2024	\$1,000,000 (T)
PROJ.CATEGORY	ADVANCED RIGHT-OF-WAY ACQUISITION. FUNDS TO			\$6,000,000
STATEWIDE	BE REPAID FROM THE STIP PROJECT AT THE TIME			
	THE PROJECT IS FUNDED.			

ADD PROJECT AT THE REQ	<b>UEST OF THE RIGHT-OF-</b>
WAY BRANCH.	

TC-0020	NCDOT, MODIFYING THE FEDERAL FUNDS RECEIVED	CAPITAL	FY 2023 -	\$350,000	(S)
STATEWIDE	FROM FTA ADMINISTERED BY IMD BASED ON FY 23,		FY 2023 -	\$100,000	(L)
PROJ.CATEGORY	FY 24 GRANTS.		FY 2023 -	\$1,000,000	(5309)
PUBLIC TRANS	ADD PROJECT AT THE REQUEST OF THE INTEGRATED		FY 2024 -	\$300,000	(S)

3	ADD PROJECT AT THE REQUEST OF THE INTEGRATED	FY 2024 -	\$300,000	(S)
	MOBILITY DIVISION.	FY 2024 -	\$300,000	(L)
		FY 2024 -	\$2,200,000	(5309)
			\$4,250,000	•

## **STIP MODIFICATIONS**

* U-47410K	PIEDMONT REGIONAL GREENWAY, WINSTON-SALEM -	RIGHT-OF-WAY	FY 2023 -	\$720,000 (I	ADA)
FORSYTH	PIEDMONT REGIONAL GREENWAY		FY 2023	\$180,000 (L	.)
PROJ.CATEGORY	ADD SEGMENT "OK" NOT PREVIOUSLY PROGRAMMED			\$900,000	
DIVISION	AT THE REQUEST OF THE MPO.				

<u>These items are for informational purposes only and subject to future NC Board of Transportation approval. It is anticipated that these items will be considered for NC Board of Transportation approval in 30 days.</u>

### **STIP MODIFICATIONS**

DI	VI	SI	O	Ν	1
----	----	----	---	---	---

* R-5808	US 158, SR 1002 (ACORN HILL ROAD) TO PASQUOTANK	CONSTRUCTION	FY 2023 -	\$197,000	(NHP)
GATES	COUNTY LINE. MODERNIZE ROADWAY.		FY 2024 -	\$11,032,000	(NHP)
PROJ.CATEGORY	COST INCREASE EXCEEDING \$2 MILLION AND 25%		FY 2025 -	\$7,486,000	(NHP)
DIVISION	THRESHOLDS.		FY 2026 -	\$985,000	(NHP)
				\$19,700,000	

**DIVISION 2** 

* HS-2002X	SR 1725 (COUNTY HOME ROAD), AT EXISTING	CONSTRUCTION	FY 2023	\$35,000 (HSIP)
PITT	CROSSWALK JUST SOUTH OF DISTRICT PARK DRIVE			\$35,000
DRO I CATEGORY	IN GREENVILLE INSTALL RECTANGULAR RAPID			

DIVISION FLASHING BEACONS.

ADD PROJECT BREAK AT THE REQUEST OF THE TRANSPORTATION MOBILITY AND SAFETY DIVISION.

**DIVISION 3** 

B-5647	SR 1135 (PROVIDENCE CHURCH ROAD), REPLACE	RIGHT-OF-WAY	FY 2023 -	\$60,000	(BGOFF)
DUPLIN	BRIDGE 300052 OVER ROCKFISH CREEK.	UTILITIES	FY 2023 -	\$25,000	(BGOFF)
PROJ.CATEGORY	ADD UTILITIES IN FY 23 NOT PREVIOUSLY	CONSTRUCTION	FY 2024 -	\$1,140,000	(BGOFF)
DIVISION	PROGRAMMED.		FY 2025 -	\$360,000	(BGOFF)
				\$1,585,000	

DIVISION 4

DIVISION 4				
* HS-2004T	US 158, US 158 FROM EASTERN LITTLETON TOWN	CONSTRUCTION	FY 2023	\$230,000 (HSIP)
HALIFAX	LIMITS AND 0.15 MILES WEST OF SR 1432 (EVERETTS			\$230,000
PROJ.CATEGORY	SCHOOL ROAD). INSTALL RUMBLE STRIPES WITH SIX-			
REGIONAL	INCH PAVEMENT MARKINGS.			

<u>ADD PROJECT BREAK AT THE REQUEST OF THE</u>
TRANSPORTATION MOBILITY AND SAFETY DIVISION.

<u>These items are for informational purposes only and subject to future NC Board of Transportation approval. It is anticipated that these items will be considered for NC Board of Transportation approval in 30 days.</u>

\$301,000 (HSIP)

\$301.000

# **REVISIONS TO THE 2020-2029 STIP** TRANSPORTATION PROGRAM

### STIP MODIFICATIONS

CONSTRUCTION

**DIVISION 4** 

\* HS-2004U NASH WILSON **PROJ.CATEGORY REGIONAL** 

NC 58, NC 58 FROM NORTHERN STATONSBURG TOWN LIMITS TO 0.3 MILES NORTH OF SR 1622 (EVANSDALE ROAD) IN WILSON COUNTY. NC 58 FROM SOUTH OF

SR 1314 (THOMPSON CHAPEL CHURCH ROAD) IN WILSON COUNTY TO SOUTHERN NASHVILLE TOWN LIMIT IN NASH COUNTY, NC 58 FROM SOUTH OF SR 1004 (TAYLORS STORE ROAD) TO SOUTHERN CASTALIA TOWN LIMIT IN NASH COUNTY. INSTALL RUMBLE STRIPES WITH SIX-INCH PAVEMENT MARKINGS.

ADD PROJECT BREAK AT THE REQUEST OF THE TRANSPORTATION MOBILITY AND SAFETY DIVISION.

\* HS-2004V **EDGECOMBE** WAYNE WILSON PROJ.CATEGORY **REGIONAL** 

NC 111, NC 111 FROM WAYNE/DUPLIN COUNTY LINE TO SR 1727 (DOLLARD TOWN ROAD), NC 111 FROM US 70 BYPASS OVERPASS TO NC 222. NC 111/NC 222 FROM FREMONT LIMITS TO SR 1513 (RED HILL ROAD). NC 111/NC 222 FROM STANTONSBURG LIMITS TO SARATOGA LIMITS. NC 111 FROM NC 222 IN WILSON

COUNTY TO SR 1344 (SARA LEE ROAD) IN

EDGECOMBE COUNTY. NC 111 FROM PRINCEVILLE TO EDGECOMBE/MARTIN COUNTY LINE. INSTALL RUMBLE STRIPS WITH SIX-INCH PAVEMENT MARKINGS.

ADD PROJECT BREAK AT THE REQUEST OF THE TRANSPORTATION MOBILITY AND SAFETY DIVISION.

\* HS-2004X HALIFAX NASH **PROJ.CATEGORY** 

**REGIONAL** 

(CASTALIA ROAD) IN NASH COUNTY TO NC 561 IN HALIFAX COUNTY. INSTALL RUMBLE STRIPS. ADD PROJECT BREAK AT THE REQUEST OF THE TRANSPORTATION MOBILITY AND SAFETY DIVISION.

NC 43, NC 43 FROM 0.5 MILES NORTH OF SR 1425

CONSTRUCTION FY 2023 - \$2,161,000 (HSIP) \$2.161.000

FY 2023 -

CONSTRUCTION FY 2023 -\$361,000 (HSIP) \$361,000

These items are for informational purposes only and subject to future NC Board of Transportation approval. It is anticipated that these items will be considered for NC Board of Transportation approval in 30 days.

### **STIP MODIFICATIONS**

DIVISION 5 * HL-0006 WAKE PROJ.CATEGORY EXEMPT	US 401, SR 1393 (HILLTOP-NEEDMORE ROAD) / SR 2751 (HILLTOP ROAD) / SR 2752 (AIR PARK ROAD) INTERSECTION AND SR 1375 (LAKE WHEELER ROAD) INTERSECTION IN FUQUAY-VARINA. CONVERT TO REDUCED-CONFLICT INTERSECTIONS AND REALIGN SR 2751 TO INTERSECT OPPOSITE SR 1375.  ACCELERATE RIGHT-OF-WAY FROM FY 24 TO FY 23 TO ALIGN WITH PROJECT SCHEDULE.	RIGHT-OF-WAY  UTILITIES  CONSTRUCTION	FY 2023 - FY 2024 - FY 2025 - FY 2026 - FY 2023 - FY 2025 - FY 2026 - FY 2027 -	\$2,133,000 \$267,000 \$100,000 \$100,000 \$509,000 \$10,593,000 \$10,647,000 \$5,660,000 \$30,009,000	(NHPBA) (NHPBA) (NHPBA) (NHPBA) (NHPBA) (NHPBA) (NHPBA) (NHPBA)
HL-0008C WAKE PROJ.CATEGORY EXEMPT	NC 50 (BENSON ROAD), SR 2812 (TIMBER DRIVE) INTERSECTION IN GARNER. INTERSECTION IMPROVEMENTS.  TO ALLOW ADDITIONAL TIME FOR PLANNING AND DESIGN, DELAY CONSTRUCTION FROM FY 23 TO FY 24.	CONSTRUCTION	FY 2024	\$525,000 \$525,000	(BA)
HL-0008H WAKE PROJ.CATEGORY EXEMPT	SR 1371 / SR 1375 (LAKE WHEELER ROAD), SR 1375 (SIMPKINS ROAD) / NON-SYSTEM (SIMPKINS FARM LANE) INTERSECTION. INTERSECTION IMPROVEMENTS.  TO ALLOW ADDITIONAL TIME FOR PLANNING AND DESIGN, DELAY CONSTRUCTION FROM FY 23 TO FY 24.	CONSTRUCTION	FY 2024 - FY 2025	\$18,000 \$1,732,000 \$1,750,000	(BA) (BA)
* HL-0028  WAKE PROJ.CATEGORY EXEMPT	US 401, SR 1404 (MILL CREEK DRIVE) / IDEAL LANE IN FUQUAY-VARINA. IMPROVE INTERSECTION. <u>DELETE RIGHT-OF-WAY ACQUISITION AT THE REQUEST OF DIVISION.</u>	CONSTRUCTION	FY 2023 - FY 2023 - FY 2024 - FY 2024 -	\$10,000 \$2,000 \$992,000 \$248,000 \$1,252,000	(BGDA) (L) (BGDA) (L)
HL-0031 WAKE PROJ.CATEGORY DIVISION	SR 1007 (POOLE ROAD), SR 2233 (SMITHFIELD ROAD). UPGRADE INTERSECTION.  TO ALLOW ADDITIONAL TIME FOR PLANNING AND DESIGN, DELAY CONSTRUCTION FROM FY 23 TO FY 24.	CONSTRUCTION	FY 2024 - FY 2024 - FY 2025 - FY 2025 -	\$3,000 \$14,000 \$336,000 \$1,347,000 \$1,700,000	(S) (BGDA) (S) (BGDA)

<u>These items are for informational purposes only and subject to future NC Board of Transportation approval. It is anticipated that these items will be considered for NC Board of Transportation approval in 30 days.</u>

### **STIP MODIFICATIONS**

DIVISION 5 HL-0033 WAKE PROJ.CATEGORY DIVISION	(SR 3126) AIRPORT BOULEVARD, GARDEN SQUARE LANE TO SR 1637 (CHURCH STREET) IN MORRISVILLE. CONSTRUCT ROADWAY ON NEW LOCATION.  TO ALLOW ADDITIONAL TIME FOR PLANNING AND DESIGN, DELAY CONSTRUCTION FROM FY 23 TO FY 24.	UTILITIES CONSTRUCTION	FY 2023 - FY 2023 - FY 2024 - FY 2025 - FY 2025 - FY 2026 - FY 2026 -	\$60,000 \$40,000 \$2,540,000 \$635,000 \$5,008,000 \$1,252,000 \$932,000 \$233,000 \$10,700,000	(BGDA) (L) (BGDA) (L) (BGDA) (L) (BGDA) (L)
HL-0050 WAKE <b>PROJ.CATEGORY</b> DIVISION	SR 1349 (DILLARD DRIVE), VILLAGE TAVERN ROAD TO SR 1319 (JONES FRANKLIN ROAD) IN RALEIGH. INSTALL TWO WAY LEFT TURN LANE.  TO ALLOW ADDITIONAL TIME FOR PLANNING AND DESIGN, DELAY CONSTRUCTION FROM FY 23 TO FY 24.	RIGHT-OF-WAY CONSTRUCTION	FY 2023 - FY 2023 - FY 2024 - FY 2024 -	\$64,000 \$110,000 \$406,000 \$692,000 \$1,272,000	(S) (BGDA) (S) (BGDA)
HS-2005O WARREN PROJ.CATEGORY STATEWIDE	US 1 / US 158, US 1 / US 158 AT SR 1237 (MASON DREWRY ROAD). INTERSECTION REALIGNMENT.  ADD PROJECT BREAK AT REQUEST OF TRANSPORTATION MOBILITY AND SAFETY DIVISION.	UTILITIES CONSTRUCTION	FY 2024 - FY 2024 -	\$80,000 \$335,000 \$415,000	(HSIP) (HSIP)
HS-2005P PERSON PROJ.CATEGORY REGIONAL	US 501, US 501 AT NC 57 (HILLSBOROUGH ROAD). INSTALL TRAFFIC SIGNAL.  ADD PROJECT BREAK AT REQUEST OF TRANSPORTATION MOBILITY AND SAFETY DIVISION.	CONSTRUCTION	FY 2024	\$260,000 \$260,000	(HSIP)
HS-2005Q WAKE PROJ.CATEGORY DIVISION	SR 1142 (HUMIE OLIVE ROAD), SR 1142 (HUMIE OLIVE ROAD) AT BLAZING TRAIL DRIVE/DRIVEWAY ACCESS TO APEX FRIENDSHIP HIGH AND ELEMENTARY SCHOOLS. INSTALL TRAFFIC AND PEDESTRIAN SIGNALS.  ADD PROJECT BREAK AT REQUEST OF	CONSTRUCTION	FY 2024	\$130,000 \$130,000	(HSIP)

<u>These items are for informational purposes only and subject to future NC Board of Transportation approval. It is anticipated that these items will be considered for NC Board of Transportation approval in 30 days.</u>

TRANSPORTATION MOBILITY AND SAFETY DIVISION.

<sup>\*</sup> INDICATES FEDERAL AMENDMENT

### **STIP MODIFICATIONS**

HS-2005R WAKE PROJ.CATEGORY DIVISION	SR 3120 (MORRISVILLE PARKWAY), SR 3120 (MORRISVILLE PARKWAY) AT SR 3043 (FERSON ROAD) / GREEN HOPE SCHOOL ROAD. IMPROVE PEDESTRIAN CROSSING.  ADD PROJECT BREAK AT REQUEST OF TRANSPORTATION MOBILITY AND SAFETY DIVISION.	CONSTRUCTION	FY 2024	\$50,000 \$50,000	(HSIP)
* U-4726HO DURHAM <b>PROJ.CATEGORY</b> DIVISION	CARPENTER - FLETCHER ROAD, WOODCROFT PARKWAY (CITY MAINTAINED ) TO SR 1945 (ALSTON AVENUE). CONSTRUCT BIKE LANES AND SIDEWALKS. ADD RIGHT-OF-WAY IN FY 23 NOT PREVIOUSLY PROGRAMMED.	RIGHT-OF-WAY CONSTRUCTION	FY 2023 - FY 2023 - FY 2024 - FY 2024 -	\$22,000 \$5,000 \$6,305,000 \$1,576,000 \$7,908,000	(L) (BGANY)
DIVISION 6 EB-6030 CUMBERLAND PROJ.CATEGORY DIVISION	US 401 BYPASS (SKIBO ROAD), CONSTRUCT SIDEWALK FROM RICHWOOD COURT TO NC 24 (BRAGG BOULEVARD). <u>TO ALLOW ADDITIONAL TIME FOR PLANNING AND</u> <u>DESIGN, DELAY CONSTRUCTION FROM FY 23 TO FY 24.</u>	RIGHT-OF-WAY CONSTRUCTION	FY 2023 - FY 2023 - FY 2024 - FY 2024 -	\$60,000 \$15,000 \$360,000 \$90,000 \$525,000	(L) (TADA)
* HI-0017 ROBESON <b>PROJ.CATEGORY</b> STATEWIDE	US 74 (FUTURE I-74), US 74 (FUTURE I-74) FROM THE SCOTLAND COUNTY LINE TO I-74/US 74 BUSINESS. PAVEMENT REHABILITATION.  COST INCREASE EXCEEDING \$2 MILLION AND 25% THRESHOLDS.	CONSTRUCTION	FY 2023 - FY 2023 - FY 2024 - FY 2024 -	\$479,000 \$541,000 \$2,717,000 \$3,063,000 \$6,800,000	(NHFP) (NHPIM) (NHFP) (NHPIM)
* HS-2006W CUMBERLAND HARNETT <b>PROJ.CATEGORY</b> STATEWIDE	US 401, BETWEEN FAYETTEVILLE AND HARNETT COUNTY (MILEPOST 20 - 27.7), BETWEEN CUMBERLAND COUNTY AND LILLINGTON (MILEPOST 0 - 9.5), AND BETWEEN LILLINGTON AND WAKE COUNTY (MILEPOST 12.5 - 22.1). INSTALL RUMBLE STRIPES WITH PAVEMENT MARKINGS AND RAISED PAVEMENT MARKERS.  ADD PROJECT BREAK AT THE REQUEST OF THE TRANSPORTATION MOBILITY AND SAFETY DIVISION.	CONSTRUCTION	FY 2023	\$975,000 \$975,000	(HSIP)

<u>These items are for informational purposes only and subject to future NC Board of Transportation approval. It is anticipated that these items will be considered for NC Board of Transportation approval in 30 days.</u>

DIVISION 5

<sup>\*</sup> INDICATES FEDERAL AMENDMENT

### **STIP MODIFICATIONS**

DIVISION 6 * HS-2006Y HARNETT PROJ.CATEGORY DIVISION	SR 1115 (BUFFALO LAKE ROAD), FROM NC 27 TO NC 87. INSTALL RUMBLE STRIPES WITH PAVEMENT MARKINGS AND RAISED PAVEMENT MARKERS.  ADD PROJECT BREAK AT THE REQUEST OF THE TRANSPORTATION MOBILITY AND SAFETY DIVISION.	CONSTRUCTION	FY 2023	\$235,000 \$235,000	(HSIP)
DIVISION 7 B-5716 ROCKINGHAM PROJ.CATEGORY DIVISION	SR 1138 (LINDSEY BRIDGE ROAD), REPLACE BRIDGE 780140 OVER DAN RIVER. <u>TO ALLOW ADDITIONAL TIME FOR PLANNING AND</u> <u>DESIGN, DELAY CONSTRUCTION FROM FY 23 TO FY 24.</u>	RIGHT-OF-WAY CONSTRUCTION	FY 2023 - FY 2024 - FY 2025 - FY 2026 -	\$610,000 \$741,000 \$4,277,000 \$1,083,000 \$6,711,000	(BGOFF) (BGOFF) (BGOFF)
B-5722 ROCKINGHAM <b>PROJ.CATEGORY</b> DIVISION	SR 1169 (ISLAND DRIVE), REPLACE BRIDGE 780277 OVER BEAVER CREEK. <u>TO ALLOW ADDITIONAL TIME FOR PLANNING AND</u> <u>DESIGN, DELAY CONSTRUCTION FROM FY 23 TO FY 24.</u>	RIGHT-OF-WAY CONSTRUCTION	FY 2023 - FY 2024 - FY 2025	\$200,000 \$752,000 \$1,248,000 \$2,200,000	(BGOFF) (BGOFF) (BGOFF)
I-5955A GUILFORD <b>PROJ.CATEGORY</b> STATEWIDE	I-40, SOUTH BUFFALO CREEK BRIDGE EAST OF US 220 (FREEMAN MILL ROAD) TO EAST OF SR 3037 / SR 4240 (EAST GATE CITY BOULEVARD) IN GREENSBORO. REHABILITATE BRIDGES 400678, 400367, 400364, 400357, 400349, 400348, 400340, 400339, 400336, 400329, 400327, 400299, 400291, AND 400285.  ADD SEGMENT "A" NOT PREVIOUSLY PROGRAMMED AT THE REQUEST OF THE DIVISION.	CONSTRUCTION	FY 2024 - FY 2025 - FY 2026	\$101,000 \$7,546,000 \$2,453,000 \$10,100,000	(NHPIM) (NHPIM) (NHPIM)
TG-6811B ALAMANCE PROJ.CATEGORY PUBLIC TRANS	ALAMANACE COUNTY TRANSPORTATION, FUNDING FOR PREVENTIVE MAINTENANCE.  MODIFY FUNDING IN FY 24, FY 25, FY 26, FY 27 AND FY 28 AT THE REQUEST OF THE MPO.	CAPITAL	FY 2024 - FY 2024 - FY 2025 - FY 2026 - FY 2026 - FY 2027 - FY 2027 - FY 2028 - FY 2028 -	\$10,000 \$40,000 \$10,000 \$40,000 \$10,000 \$40,000 \$40,000 \$10,000 \$40,000 \$250,000	(L) (5307) (L) (5307) (L) (5307) (L) (5307) (L) (5307) (L) (5307)

<u>These items are for informational purposes only and subject to future NC Board of Transportation approval. It is anticipated that these items will be considered for NC Board of Transportation approval in 30 days.</u>

<sup>\*</sup> INDICATES FEDERAL AMENDMENT

#### **STIP MODIFICATIONS**

DIVISION 7 TO-5214 ALAMANCE PROJ.CATEGORY PUBLIC TRANS	ALAMANACE COUNTY TRANSPORTATION, OPERATING FOR ALAMANCE COUNTY TRANSPORTATION IN THE BURLINGTON URBAN AREA - THROUGH NCDOT MODIFY FUNDING IN FY 23, FY 24, FY 25, FY 26, FY 27 AND FY 28 AT THE REQUEST OF THE MPO.	OPERATIONS	FY 2023 - FY 2024 - FY 2024 - FY 2025 - FY 2026 - FY 2026 - FY 2027 - FY 2027 - FY 2028 - FY 2028 -	\$340,000 (L) \$680,000 (5307) \$805,000 (L) \$805,000 (5307) \$805,000 (5307) \$805,000 (5307) \$805,000 (5307) \$805,000 (L) \$805,000 (5307) \$805,000 (5307) \$805,000 (L) \$805,000 (5307)
* U-5532E GUILFORD <b>PROJ.CATEGORY</b> DIVISION	VARIOUS, BIG TREE WAY-WENDOVER AVENUE TO ELKHOUND TRAIL; SHELBY DRIVE-BIG TREE WAY TO EDITH LANE; HEWITT STREET-NORWOLK STREET TO MERRITT DRIVE; BRIDFORD PARKWAY AND HORNADAY ROAD-WENDOVER AVENUE TO EXISTING WEST OF NICHOLAS ROAD.  ADD SEGMENT "E" NOT PREVIOUSLY PROGRAMMED AT THE REQUEST OF THE MPO.	CONSTRUCTION	FY 2023 - FY 2023	\$1,949,000 (TADA) \$487,000 (L) \$2,436,000
* U-5532F GUILFORD <b>PROJ.CATEGORY</b> DIVISION	VARIOUS, HOLDEN ROAD SIDEWALK (1) HOLDEN ROAD FROM WALKER AVENUE TO SPRING GARDEN STREET - BOTH SIDES, 2) HOLDEN ROAD FROM DARDEN ROAD TO VANDALIA ROAD - WEST SIDE, 3) HOLDEN ROAD FROM MADISON AVENUE TO WALKER AVENUE - BOTH SIDES, 4) RANKIN ROAD / MARTIN AVENUE SOUTH SIDE OF RANKIN ROAD FROM SUMMIT AVENUE TO MARTIN AVENUE.  ADD SEGMENT "F" NOT PREVIOUSLY PROGRAMMED AT THE REQUEST OF THE MPO.	CONSTRUCTION	FY 2023 - FY 2023	\$1,518,000 (TADA) \$380,000 (L) \$1,898,000
* U-5532G GUILFORD <b>PROJ.CATEGORY</b> DIVISION	VARIOUS, SIDEWALK IMPROVEMENTS AT VARIOUS LOCATIONS IN GREENSBORO.  ADD SEGMENT "G" NOT PREVIOUSLY PROGRAMMED AT THE REQUEST OF THE MPO.	CONSTRUCTION	FY 2023 - FY 2023	\$920,000 (TADA) \$230,000 (L) \$1,150,000

#### **STIP MODIFICATIONS**

* ( Gl <b>PF</b>	IVISION 7 J-5532H JILFORD ROJ.CATEGORY VISION	VARIOIUS, NORTH SIDE OF SEMINOLE DRIVE FROM JOSEHPINE BOYD STREET; NORTH SIDE OF WHIPPOORWILL DRIVE FROM PENNYDALE DRIVE TO JANE STREET; AND NORTH SIDE OF WEST BESSEMER AVENUE FROM GRECADE STREET TO HILL STREET ADD SEGMENT "H" NOT PREVIOUSLY PROGRAMMED AT THE REQUEST OF THE MPO.	CONSTRUCTION	FY 2023 - FY 2023 -	\$536,000 \$134,000 \$670,000	,
Gl <b>PF</b>	J-5532I JILFORD ROJ.CATEGORY VISION	VARIOUS, HOLDEN ROAD FROM MADISON AVENUE TO FRIENDLY AVENUE; COTSWOLD AVENUE FROM BATTLEGROUND AVENUE TO COTSWOLD TERRACE (NORTH SIDE); GREENBRIAR ROAD FROM CHURCH STREET TO ELM STREET (NORTH SIDE); AND SWING ROAD FROM MARKET STREET TO BURNT POPLAR ROAD.  ADD SEGMENT "I" NOT PREVIOUSLY PROGRAMMED AT THE REQUEST OF THE MPO.	ENGINEERING RIGHT-OF-WAY CONSTRUCTION	FY 2023 - FY 2023 - FY 2023 - FY 2023 - FY 2023 - FY 2023 -	\$65,000 \$16,000 \$320,000 \$80,000 \$934,000 \$234,000 \$1,649,000	(TADA) (L) (TADA) (L) (TADA) (L)
AL PF	6017 AMANCE ROJ.CATEGORY VISION	NC 54 (EAST HARDEN STREET), NC 49 (EAST ELM STREET) IN GRAHAM. INTERSECTION IMPROVEMENTS.  TO ALLOW ADDITIONAL TIME FOR PLANNING AND DESIGN, DELAY CONSTRUCTION FROM FY 23 TO FY 24.	CONSTRUCTION	FY 2026	\$21,000 \$1,703,000 \$376,000 \$2,100,000	(T) (T) (T)
* E FC <b>PF</b>	IVISION 9 BL-0020 DRSYTH ROJ.CATEGORY VISION	DEPOT STREET, US 311 (MAIN STREET) TO SR 1992 (SULLIVANTOWN ROAD) IN WALKERTOWN. CONSTRUCT SIDEWALK. <u>DELETE RIGHT-OF-WAY AT THE REQUEST OF DIVISION.</u>	CONSTRUCTION	FY 2023 - FY 2023 -	\$383,000 \$96,000 \$479,000	(BGDA) (L)
FC <b>PF</b>	EB-5956 DRSYTH ROJ.CATEGORY VISION	SR 1992 (SULLIVANTOWN ROAD), US 311 AT HARLEY DRIVE TO WALKERTOWN HIGH/MIDDLE SCHOOL IN WALKERTOWN. INSTALL BICYCLE AND PEDESTRIAN FACILITIES AND CONSTRUCT SIDEWALK.  DELETE RIGHT-OF-WAY AT THE REQUEST OF DIVISION.	CONSTRUCTION	FY 2023 - FY 2023 -	\$448,000 \$112,000 \$560,000	(BGDA) (L)

<u>These items are for informational purposes only and subject to future NC Board of Transportation approval. It</u> is anticipated that these items will be considered for NC Board of Transportation approval in 30 days.

DIVISION 7

<sup>\*</sup> INDICATES FEDERAL AMENDMENT

#### **STIP MODIFICATIONS**

DIVISION 9 HE-0009 ROWAN PROJ.CATEGORY DIVISION	NC 152, INTERSECTION WITH PROPOSED ACCESS ROAD EAST OF I-85 / US 601 IN CHINA GROVE. WIDEN PAVEMENT AND CONSTRUCT ROUNDABOUT. TO ALLOW ADDITIONAL TIME FOR PLANNING AND DESIGN, DELAY CONSTRUCTION FROM FY 23 TO FY 24.	CONSTRUCTION	FY 2024 - FY 2025 - FY 2026 -	\$2,894,000	(T)
HL-0016 FORSYTH <b>PROJ.CATEGORY</b> EXEMPT	US 311 (MAIN STREET), SR 1977 (PINE HALL ROAD) IN WALKERTOWN. REALIGN INTERSECTION AND ADD AUXILIARY TURN LANES.  TO ALLOW ADDITIONAL TIME FOR PLANNING AND DESIGN, DELAY RIGHT-OF-WAY FROM FY 23 TO FY 24 AND CONSTRUCTION FROM FY 23 TO FY 24.	RIGHT-OF-WAY CONSTRUCTION	FY 2024 - FY 2024 - FY 2024 - FY 2024 -		(L) (BGDA)
* I-5950 DAVIDSON <b>PROJ.CATEGORY</b> STATEWIDE	I-85, I-285 / US 29 / US 52 / US 70 TO NORTH OF US 64. PAVEMENT REHABILITATION.  COST INCREASE EXCEEDING \$2 MILLION AND 25% THRESHOLDS.	CONSTRUCTION		\$16,717,000 \$11,540,000 \$28,257,000	,
DIVISION 10 B-6046 STANLY PROJ.CATEGORY DIVISION	SR 1917 (BETHLEHEM CHURCH ROAD), REPLACE BRIDGE 830102 OVER LONG CREEK. <u>TO ALLOW ADDITIONAL TIME FOR UTILITY</u> <u>RELOCATION, DELAY CONSTRUCTION FROM FY 23 TO</u> <u>FY 24.</u>	CONSTRUCTION	FY 2024 - FY 2025 -	\$291,000 \$1,409,000 \$1,700,000	(BGOFF) (BGOFF)
* EB-5969 MECKLENBURG PROJ.CATEGORY DIVISION	NC 51 MULTI-USE PATH, TRADE STREET TO INDEPENDENCE POINTE PARKWAY. CONSTRUCT MULTI-USE PATH ON SOUTH SIDE OF NC 51.  ADD PRELIMINARY ENGINEERING AND RIGHT-OF-WAY AT THE REQUEST OF THE MPO. TO REFLECT THE LATEST DELIVERY SCHEDULE, DELAY	ENGINEERING RIGHT-OF-WAY CONSTRUCTION	FY 2023 - FY 2023 - FY 2025 - FY 2025 - FY 2027 - FY 2027 -	\$371,000 \$93,000 \$692,000 \$173,000 \$860,000 \$77,000	(L) (TADA) (L) (TAANY)
* HS-2010L MECKLENBURG <b>PROJ.CATEGORY</b> STATEWIDE	CONSTRUCTION FROM FY 25 TO FY 27.  SR 5901 (BILLY GRAHAM PARKWAY), NC 49 (TRYON ROAD) TO I-85. INSTALL GUARDRAIL.  ADD PROJECT BREAK AT THE REQUEST OF THE TRANSPORTATION MOBILITY AND SAFETY DIVISION.	CONSTRUCTION	FY 2027 -	\$234,000 \$2,500,000	(L)

<sup>\*</sup> INDICATES FEDERAL AMENDMENT

#### **DIVISION 10**

* I-5715 MECKLENBURG <b>PROJ.CATEGORY</b> STATEWIDE	I-77, NC 73 INTERCHANGE. UPGRADE EXISTING INTERCHANGE TO SPLIT DIAMOND CONFIGURATION. COST INCREASE EXCEEDING \$2 MILLION AND 25% THRESHOLDS.	RIGHT-OF-WAY	FY 2023 - FY 2024 - FY 2025 - FY 2026 - FY 2027 -	\$1,164,000 \$7,019,000 \$7,019,000 \$1,899,000 \$1,899,000	(NHP) (NHP) (NHP) (NHP) (NHP)
		UTILITIES	FY 2023 - FY 2024 -	\$1,500,000 \$1,500,000	(NHP) (NHP)
		CONSTRUCTION	FY 2026 - FY 2027 - FY 2028 -	\$618,000 \$28,124,000 \$22,985,000 \$10,073,000 \$83,800,000	(NHP) (NHP) (NHP) (NHP)
* I-6052 MECKLENBURG PROJ.CATEGORY STATEWIDE	I-277 (BROOKSHIRE FREEWAY), WEST OF I-77 TO EAST OF I-77. BRIDGE REHABILITATION.  COST INCREASE EXCEEDING \$2 MILLION AND 25% THRESHOLDS.	CONSTRUCTION	FY 2023 - FY 2023 - FY 2023 - FY 2024 - FY 2024 - FY 2024 -	\$4,084,000 \$2,390,000 \$597,000 \$4,466,000 \$2,610,000 \$653,000 \$14,800,000	(NHFP) (BGDA) (S(M)) (NHFP) (BGDA) (S(M))
P-5750A ANSON <b>PROJ.CATEGORY</b> REGIONAL	CSX SF LINE, CONSTRUCT SIDING EXTENSION IN POLKTON.  REMOVE RIGHT-OF-WAY AT THE REQUEST OF THE RAIL DIVISION.	CONSTRUCTION	FY 2024 - FY 2024 - FY 2025 - FY 2025 - FY 2026 - FY 2026 -	\$1,145,000 \$3,520,000 \$1,584,000 \$4,868,000 \$471,000 \$1,449,000 \$13,037,000	(DP) (T) (DP) (T) (DP) (T)

ח	W	ISI	n	N	10	١
	·v		. ,	14		

* R-2632AB	NC 73, NC 115 TO SR 2693 (DAVIDSON-CONCORD	RIGHT-OF-WAY	FY 2023 -	\$184,000	(NHP)
MECKLENBURG	ROAD). WIDEN TO MULTI-LANES.		FY 2024 -	\$2,213,000	(NHP)
PROJ.CATEGORY	COST INCREASE EXCEEDING \$2 MILLION AND 25%		FY 2025 -	\$2,213,000	(NHP)
REGIONAL	THRESHOLDS.		FY 2026 -	\$2,030,000	(NHP)
			FY 2027 -	\$1,660,000	(NHP)
		UTILITIES	FY 2023 -	\$2,550,000	(NHP)
			FY 2024 -	\$2,550,000	(NHP)
		CONSTRUCTION	FY 2026 -	\$493,000	(NHP)
			FY 2026 -	\$73,000	(BGDA)
			FY 2026 -	\$18,000	(S(M))
			FY 2027 -	\$20,655,000	(NHP)
			FY 2027 -	\$3,047,000	(BGDA)
			FY 2027 -	\$762,000	(S(M))
			FY 2028 -	\$16,708,000	(NHP)
			FY 2028 -	\$2,464,000	(BGDA)
			FY 2028 -	\$616,000	(S(M))
			FY 2029 -	\$9,331,000	(NHP)
			FY 2029 -	\$1,376,000	(BGDA)
			FY 2029 -	\$344,000	(S(M))
			AFTER FY 2029 -	\$2,122,000	(NHP)
			AFTER FY 2029 -	\$313,000	(BGDA)
			AFTER FY 2029 -	\$78,000	(S(M))
				\$71,800,000	
U-4913A	SR 3174) (IDLEWILD ROAD), SR 3175 (STALLINGS	RIGHT-OF-WAY	FY 2026 -	\$750,000	(T)
MECKLENBURG	ROAD) TO I-485. WIDEN ROADWAY.	UTILITIES	FY 2026 -	\$250,000	(T)
PROJ.CATEGORY	SEGMENT U-4913 INTO SEGMENTS A AND B AT THE	CONSTRUCTION	FY 2028 -	\$2,200,000	(T)
DIVISION	REQUEST OF THE DIVISION.		FY 2029 -	\$2,200,000	(T)
				\$5,400,000	
U-4913B	SR 3174 / SR 1501 (IDLEWILD ROAD), I-485 TO SR 1524	RIGHT-OF-WAY	AFTER FY 2029 -	\$14,886,000	(T)
MECKLENBURG	(STEVENS MILL ROAD). WIDEN ROADWAY.	UTILITIES	AFTER FY 2029 -	\$636,000	(T)
UNION	SEGMENT U-4913 INTO SEGMENTS A AND B AT THE	CONSTRUCTION	AFTER FY 2029 -		(T)
	REQUEST OF THE DIVISION.		<u>.</u> _	\$37,022,000	· /
				,	

DIVISION 10 U-5108 MECKLENBURG PROJ.CATEGORY TRANSITION	NORTHCROSS DRIVE EXTENSION, NC 73 IN HUNTERSVILLE TO WESTMORELAND ROAD IN CORNELIUS. CONSTRUCT ROAD ON NEW LOCATION. TO ALLOW ADDITIONAL TIME FOR UTILITY RELOCATION, DELAY CONSTRUCTION FROM FY 23 TO FY 24.	CONSTRUCTION	FY 2024 - FY 2024 - FY 2025 - FY 2025 - FY 2026 - FY 2026 - FY 2026 - FY 2027 - FY 2027 - FY 2027 -	\$1,163,000 \$176,000 \$41,000 \$7,578,000 \$1,144,000 \$268,000 \$3,959,000 \$598,000 \$140,000 \$703,000 \$106,000 \$24,000 \$15,900,000	(BGANY) (L) (S(M)) (BGANY) (L) (S(M)) (BGANY) (L) (S(M)) (BGANY) (L) (S(M))
U-5808 UNION <b>PROJ.CATEGORY</b> DIVISION	SR 1362 (CHESTNUT LANE CONNECTOR), SR 1367 (MATTHEWS INDIAN TRAIL ROAD) TO SR 1368 (GRIBBLE ROAD). CONSTRUCT ROAD ON NEW LOCATION. INTERSECTION OF US 74 AND EXISTING SR 1362 (CHESTNUT LANE CONNECTOR). CONSTRUCT INTERSECTION IMPROVEMENTS.  TO ALLOW ADDITIONAL TIME FOR UTILITY RELOCATION, DELAY CONSTRUCTION FROM FY 23 TO FY 24.	UTILITIES CONSTRUCTION	FY 2023 - FY 2024 - FY 2025 - FY 2026 - FY 2027 -	1 - , - ,	(T) (T) (T) (T) (T)
U-5873 MECKLENBURG <b>PROJ.CATEGORY</b> EXEMPT	NC 115, POTTS STREET. CONSTRUCT IMPROVEMENTS.  TO ALLOW ADDITIONAL TIME FOR PLANNING AND DESIGN, DELAY CONSTRUCTION FROM FY 23 TO FY 24.	CONSTRUCTION	FY 2024 - FY 2024 - FY 2025 - FY 2025 - FY 2026 - FY 2026 -	\$377,000 \$94,000 \$2,061,000 \$515,000 \$295,000 \$74,000 \$3,416,000	(CMAQ) (S(M)) (CMAQ) (S(M)) (CMAQ) (S(M))
U-5906 MECKLENBURG PROJ.CATEGORY	SR 2195 (TORRENCE CHAPEL ROAD), SR 5544 (WEST CATAWBA AVENUE). INTERSECTION IMPROVEMENTS.  TO ALLOW ADDITIONAL TIME FOR PLANNING AND DESIGN, DELAY CONSTRUCTION FROM EX 22 TO EX 24	CONSTRUCTION	FY 2024 - FY 2025 - FY 2026 -	\$577,000 \$1,994,000 \$1,009,000	(T(DA)) (T(DA))

<u>These items are for informational purposes only and subject to future NC Board of Transportation approval. It</u> is anticipated that these items will be considered for NC Board of Transportation approval in 30 days.

DESIGN, DELAY CONSTRUCTION FROM FY 23 TO FY 24.

DIVISION

FY 2027 - \$161,000 (T(DA)) \$3,741,000

DIVISION	10
U-6087	

U-6087 UNION PROJ.CATEGORY DIVISION	POTTER ROAD AT WESLEY CHAPEL ROAD. CONSTRUCT ROUNDABOUT. TO ALLOW ADDITIONAL TIME FOR PLANNING AND DESIGN, DELAY CONSTRUCTION FROM FY 23 TO FY 24.	CONSTRUCTION	FY 2024 - FY 2024 - FY 2024 - FY 2024 -	\$1,006,000 \$262,000 \$319,000 \$293,000 \$1,880,000	(CMAQ) (BGDA) (L) (S(M))
U-6092 MECKLENBURG <b>PROJ.CATEGORY</b> EXEMPT	DAVIDSON-CONCORD ROAD AT ROBERT WALKER DRIVE. CONSTRUCT ROUNDABOUT.  TO ALLOW ADDITIONAL TIME FOR RIGHT-OF-WAY ACQUISITION, DELAY CONSTRUCTION FROM FY 23 TO FY 24.	RIGHT-OF-WAY CONSTRUCTION	FY 2023 - FY 2023 - FY 2024 - FY 2024 - FY 2025 -	\$515,000 \$130,000 \$966,000 \$1,011,000 \$494,000 \$3,116,000	(CMAQ) (L) (CMAQ) (BGDA) (L)
W-5710AD UNION PROJ.CATEGORY DIVISION	SR 1005 (LANDSFORD ROAD), SR 1937 (OLD PAGELAND MARSHVILLE ROAD). INSTALL AN ALL WAY STOP.  ADD PROJECT BREAK AT THE REQUEST OF THE TRANSPORTATION MOBILITY AND SAFETY DIVISION.	CONSTRUCTION	FY 2024	\$30,000 \$30,000	(HSIP)
W-5710AH UNION <b>PROJ.CATEGORY</b> REGIONAL	NC 200 (LANCASTER HIGHWAY), SR 1137 (POTTER ROAD). CONSTRUCT SAFETY IMPROVEMENTS.  ADD PROJECT BREAK AT THE REQUEST OF THE TRANSPORTATION MOBILITY AND SAFETY DIVISION.	CONSTRUCTION	FY 2024	\$2,200,000 \$2,200,000	(HSIP)
W-5710AN UNION <b>PROJ.CATEGORY</b> DIVISION	SR 1009 (OLD CHARLOTTE HIGHWAY), WILLIAMS ROAD IN MONROE. CONSTRUCT SAFETY IMPROVEMENTS.  ADD PROJECT BREAK AT THE REQUEST OF THE TRANSPORTATION MOBILITY AND SAFETY DIVISION.	CONSTRUCTION	FY 2024	\$570,000 \$570,000	(HSIP)
W-5710AO CABARRUS <b>PROJ.CATEGORY</b> DIVISION	SR 1002 (OLD SALISBURY CONCORD ROAD), SR 2400 (IRISH POTATO ROAD) NEAR KANNAPOLIS. CONSTRUCT SAFETY IMPROVEMENTS.  ADD PROJECT BREAK AT THE REQUEST OF THE TRANSPORTATION MOBILITY AND SAFETY DIVISION.	CONSTRUCTION	FY 2024	\$1,000,000 \$1,000,000	(HSIP)

<sup>\*</sup> INDICATES FEDERAL AMENDMENT

וח	/ISI	ON	11

R-5913B SURRY YADKIN PROJ.CATEGORY HWY FUNDS	US 21 BUSINESS, BRIDGE #850021 OVER YADKIN RIVER. REHABILITATE STRUCTURE AND WIDEN SIDEWALKS.  TO ALIGN PROJECT SCHEDULE WITH R-5913A, DELAY CONSTRUCTION FROM FY 23 TO FY 25.	CONSTRUCTION	FY 2025 - FY 2026 -	\$266,000 \$1,134,000 \$1,400,000	(HFB) (HFB)
U-4700CB CALDWELL <b>PROJ.CATEGORY</b> STATEWIDE	US 321, SR 1809/1952 (PINE MOUNTAIN ROAD). UPGRADE INTERSECTION TO REDUCED CONFLICT INTERSECTION - WITHIN THE LIMITS OF U-4700 C. TO ALLOW ADDITIONAL TIME FOR RIGHT-OF-WAY ACQUISITION, DELAY CONSTRUCTION FROM FY 23 TO FY 24.	CONSTRUCTION	FY 2024 - FY 2025 - FY 2026 -	\$735,000 \$5,109,000 \$3,356,000 \$9,200,000	(NHP) (NHP) (NHP)
U-4700CC CALDWELL PROJ.CATEGORY STATEWIDE	US 321, SR 1108 (MISSION ROAD). UPGRADE INTERSECTION TO REDUCED CONFLICT INTERSECTION - WITHIN THE LIMITS OF U-4700 C. TO ALLOW ADDITIONAL TIME FOR RIGHT-OF-WAY ACQUISITION, DELAY CONSTRUCTION FROM FY 23 TO FY 24.	CONSTRUCTION	FY 2024 - FY 2025 - FY 2026	\$556,000 \$3,813,000 \$1,531,000 \$5,900,000	(NHP) (NHP) (NHP)
U-6033 CALDWELL PROJ.CATEGORY DIVISION	US 64/ NC 18, SR 1142 (CALLICO ROAD) INTERSECTION. CONSTRUCT INTERSECTION IMPROVEMENTS. ADD UTILITIES AT THE REQUEST OF THE DIVISION.	UTILITIES CONSTRUCTION	FY 2023 - FY 2023 - FY 2024 - FY 2025 -	\$450,000 \$22,000 \$1,556,000 \$668,000 \$2,696,000	(T) (T) (T) (T)
DIVISION 12 BL-0033 GASTON PROJ.CATEGORY EXEMPT	NC 274 (TRYON COURTHOUSE ROAD), PINE SPRINGS DRIVE TO TRYON ELEMENTARY SCHOOL. CONSTRUCT SIDEWALK ON WEST SIDE OF ROADWAY FROM PINE SPRINGS TO COURT TERRACE. INSTALL MID-BLOCK CROSSWALK AND CONSTRUCT SIDEWALK ON EAST	ENGINEERING RIGHT-OF-WAY	FY 2023 - FY 2023 - FY 2024 - FY 2024 -	\$150,000 \$38,000 \$40,000 \$10,000	(CMAQ) (L) (CMAQ) (L)
	SIDE OF ROADWAY TO TRYON ELEMENTARY SCHOOL.  DELAY CONSTRUCTION FROM FY 24 TO FY 25. THIS IS  A CORRECTION TO AN AMENDMENT THAT WAS  APPROVED IN NOVEMBER 2022.	CONSTRUCTION	FY 2025 - FY 2025 - FY 2026 - FY 2026 -	\$801,000 \$200,000 \$358,000 \$90,000 \$1,687,000	(CMAQ) (L) (CMAQ) (L)

<sup>\*</sup> INDICATES FEDERAL AMENDMENT

#### **STIP MODIFICATIONS**

DIVISION 12 EB-5828 CATAWBA PROJ.CATEGORY DIVISION	CENTENNIAL BOULEVARD, NORTH OXFORD STREET TO NORTH LOOKOUT STREET. CONSTRUCT SIDEWALK.  TO ALLOW ADDITIONAL TIME FOR PLANNING AND DESIGN, DELAY RIGHT-OF-WAY FROM FY 22 TO FY 23 AND CONSTRUCTION FROM FY 23 TO FY 24.	RIGHT-OF-WAY CONSTRUCTION	FY 2023 - FY 2023 - FY 2024 - FY 2024 -	\$25,000 \$6,000 \$433,000 \$108,000 \$572,000	(L) (BGANY)
W-5712R LINCOLN <b>PROJ.CATEGORY</b> DIVISION	SR 1003 (BUFFALO SHOALS ROAD), SR 1343 (IVEY CHURCH ROAD). CONSTRUCT SAFETY IMPROVEMENTS.  ADD PROJECT BREAK AT THE REQUEST OF THE TRANSPORTATION MOBILITY AND SAFETY DIVISION.	CONSTRUCTION	FY 2025	\$625,000 \$625,000	(HSIP)
W-5712U CLEVELAND <b>PROJ.CATEGORY</b> REGIONAL	NC 150, MILEPOST 19.3 TO GASTON COUNTY LINE AND FROM THE CLEVELAND COUNTY LINE TO MILEPOST 1.2. CONSTRUCT SAFETY IMPROVEMENTS.  ADD PROJECT BREAK AT THE REQUEST OF THE TRANSPORTATION MOBILITY AND SAFETY DIVISION.	CONSTRUCTION	FY 2025	\$625,000 \$625,000	(HSIP)
DIVISION 13 B-5876 RUTHERFORD PROJ.CATEGORY STATEWIDE	US 74, REPLACE BRIDGE 800083 AND BRIDGE 800084 OVER SECOND BROAD RIVER. TO REFLECT THE LATEST DELIVERY SCHEDULE, DELAY CONSTRUCTION FROM FY 23 TO FY 25.	CONSTRUCTION	FY 2025 - FY 2026 - FY 2027 -	\$3,513,000 \$4,675,000 \$1,610,000 \$9,798,000	
BL-0006 BUNCOMBE PROJ.CATEGORY DIVISION	CONSTRUCT PEDESTRIAN IMPROVEMENTS AT VARIOUS LOCATIONS WITHIN THE CITY OF ASHEVILLE (PRIMARILY WITHIN SCHOOL ZONES).  TO REFLECT THE LATEST DELIVERY SCHEDULE, DELAY PRELIMINARY ENGINEERING FROM FY 23 TO FY 26 AND CONSTRUCTION FROM FY 25 TO FY 26.	ENGINEERING CONSTRUCTION	FY 2026 - FY 2026 - FY 2026 - FY 2026 -	\$60,000 \$15,000 \$600,000 \$150,000 \$825,000	(BGDA)
EB-5547B BUNCOMBE PROJ.CATEGORY DIVISION	BLACK MOUNTAIN RIVERWALK GREENWAY, CONSTRUCT MULTI-USE PATH FROM BLACK MOUNTAIN AVENUE TO THE INTO THE OAKS TRAIL. TO ALLOW ADDITIONAL TIME FOR PLANNING AND DESIGN, DELAY RIGHT-OF-WAY FROM FY 22 TO FY 23 AND CONSTRUCTION FROM FY 23 TO FY 24.	RIGHT-OF-WAY CONSTRUCTION	FY 2023 - FY 2023 - FY 2024 - FY 2024 -	\$4,000 \$1,241,000	(BGANY)

<sup>\*</sup> INDICATES FEDERAL AMENDMENT

#### **STIP MODIFICATIONS**

DIVISION 13 * EB-5774A BUNCOMBE PROJ.CATEGORY DIVISION	NC 251 (RIVERSIDE DRIVE) WOODFIN GREENWAY, US 19/23/70 (EXIT 25) TO THE MILLS AT RIVERSIDE. CONSTRUCT MULTI-USE PATH.  SEGMENT EB-5774 INTO SEGMENTS A AND B AT THE REQUEST OF THE DIVISION AND MPO.	RIGHT-OF-WAY CONSTRUCTION	FY 2023 - \$1,911,000 (CRPDA) FY 2023 - \$1,495,000 (TADA) FY 2023 - \$853,000 (L) FY 2025 - \$4,808,000 (BGDA) FY 2025 - \$1,202,000 (L) \$10,269,000
EB-5774B BUNCOMBE <b>PROJ.CATEGORY</b> DIVISION	BEAVERDAM CREEK GREENWAY, THE MILLS AT RIVERSIDE TO US 25. CONSTRUCT MULTI-USE PATH. SEGMENT EB-5774 INTO SEGMENTS A AND B AT THE REQUEST OF THE DIVISION AND MPO.	RIGHT-OF-WAY CONSTRUCTION	FY 2025 - \$176,000 (BGDA) FY 2025 - \$310,000 (TADA) FY 2025 - \$122,000 (L) FY 2026 - \$2,000,000 (BGANY) FY 2026 - \$690,000 (L)  FY 2026 - \$690,000 (L)
EB-5821 BUNCOMBE PROJ.CATEGORY DIVISION	REEMS CREEK GREENWAY, CONSTRUCT MULTI-USE PATH ALONG REEMS CREEK CORRIDOR FROM WESTERN EDGE OF TOWN OF WEAVERVILLE TO KARPEN SOCCER FIELDS  TO REFLECT THE LATEST DELIVERY SCHEDULE, DELAY PRELIMINARY ENGINEERING FROM FY 23 TO FY 29 AT THE REQUEST OF THE MPO.	ENGINEERING	FY 2029 - \$480,000 (BGDA) FY 2029 - \$120,000 (L) \$600,000
EB-5823 BUNCOMBE <b>PROJ.CATEGORY</b> DIVISION	BENT CREEK GREENWAY, CONSTRUCT MULTI-USE PATH FROM HOMINY CREEK RIVER PARK TO WESTERN NC FARMERS MARKET.  TO REFLECT THE LATEST DELIVERY SCHEDULE, DELAY PRELIMINARY ENGINEERING FROM FY 23 TO FY 29 AT THE REQUEST OF THE MPO.	ENGINEERING	FY 2029 - \$320,000 (BGDA) FY 2029 - \$80,000 (L) \$400,000

#### **STIP MODIFICATIONS**

DIVISION 13 EB-5831 BUNCOMBE PROJ.CATEGORY DIVISION	COXE AVENUE, PATTON AVENUE TO SHORT COXE AVENUE. IMPROVE BICYCLE AND PEDESTRIAN INFRASTRUCTURE.  TO REFLECT THE LATEST DELIVERY SCHEDULE, DELAY PRELIMINARY ENGINEERING FROM FY 22 TO FY 23.	ENGINEERING RIGHT-OF-WAY CONSTRUCTION	FY 2023 - \$420,000 (BGDA) FY 2023 - \$300,000 (TADA) FY 2024 - \$180,000 (L) FY 2024 - \$60,000 (L) FY 2025 - \$76,000 (BGDA) FY 2025 - \$1,247,000 (BGDA) FY 2025 - \$332,000 (L) FY 2026 - \$3,893,000 (BGAN) FY 2026 - \$973,000 (L) FY 2027 - \$3,037,000 (BGAN) FY 2027 - \$759,000 (L) FY 2028 - \$546,000 (BGAN) FY 2028 - \$12,200,000 (L)	) ) (Y) (Y)
HL-0013 BUNCOMBE PROJ.CATEGORY DIVISION	9TH STREET, REPLACE BRIDGE 100522 OVER TOMAHAWK BRANCH IN BLACK MOUNTAIN.  TO ALLOW ADDITIONAL TIME FOR RIGHT-OF-WAY ACQUISITION. DELAY CONSTRUCTION FROM FY 23 TO FY 24.	RIGHT-OF-WAY CONSTRUCTION	FY 2023 - \$96,000 (BGAN) FY 2023 - \$24,000 (L) FY 2024 - \$288,000 (BGAN) FY 2024 - \$256,000 (BGDA) FY 2024 - \$136,000 (L) \$800,000	Ý)
* BL-0007 HENDERSON PROJ.CATEGORY DIVISION	ECUSTA RAIL-TRAIL, KANUGA ROAD TO US 64/BATTLE CREEK. CONSTRUCT MULTI-USE PATH.  COST INCREASE EXCEEDING \$2 MILLION AND 25% THRESHOLDS.	ENGINEERING CONSTRUCTION	FY 2023 - \$290,000 (BGDA) FY 2023 - \$73,000 (L) FY 2023 - \$4,470,000 (BGAN) FY 2023 - \$2,318,000 (BGDA) FY 2023 - \$160,000 (TADA) FY 2023 - \$1,737,000 (L) \$9,048,000	Y)
EB-5945 HAYWOOD <b>PROJ.CATEGORY</b> DIVISION	TOWN OF CANTON, CHAMPION DRIVE, NORTH CANTON ROAD TO THICKETY ROAD. CONSTRUCT MULTI-USE PATH.  TO REFLECT THE LATEST DELIVERY SCHEDULE, DELAY RIGHT-OF-WAY FROM FY 22 TO FY 23.	RIGHT-OF-WAY	FY 2023 - \$307,000 (BGDA) FY 2023 - \$77,000 (L) \$384,000	

#### STIP MODIFICATIONS

D	IV	ISI	О	Ν	۱1	4

 EB-5946
 TOWN OF MILLS RIVER, NC 280, FRENCH BROAD
 ENGINEERING
 FY 2026 - \$300,000 (TADA)

 HENDERSON
 RIVER TO NC 191 (HAYWOOD ROAD). CONSTRUCT
 FY 2026 - \$75,000 (L)
 \$375,000

DIVISION TO REFLECT THE LATEST DELIVERY SCHEDULE,
DELAY PRELIMINARY ENGINEERING FROM FY 23 TO

FY 26.

\* HS-2014F SR 1100 (OLD HIGHWAY 64 WEST), SR 1135 (SETTAWIG CONSTRUCTION FY 2023 - \$129,000 (HSIP)

CLAY ROAD) NEAR BRASSTOWN. WIDEN AND INSTALL FY 2024 - \$191,000 (HSIP) PROJ.CATEGORY GUARDRAIL. \$320,000

DIVISION <u>DELETE RIGHT-OF-WAY ACQUISITION AT THE</u>

REQUEST OF THE TRANSPORTATION MOBILITY AND

**SAFETY DIVISION.** 

HS-2014P INSTALL LONG LIFE PAVEMENT MARKINGS ALONG CONSTRUCTION FY 2024 - \$2,955,000 (HSIP) CHEROKEE VARIOUS PRIMARY AND SECONDARY ROUTES. \$2,955,000

JACKSON <u>DELAY CONSTRUCTION FROM FY 23 TO FY 24. THIS IS</u>

MACON <u>A CORRECTION TO AN AMENDMENT THAT WAS</u>

PROJ.CATEGORY APPROVED IN JANUARY 2023.
REGIONAL

R-5865 US 276, US 64 TO AVERY CREEK TRAIL HEAD. WIDEN ENGINEERING FY 2023 - \$5,770,000 (FLAP)

TRANSYLVANIA TO 3-LANES WITH BICYCLE LANES. NC FLAP DOT FY 2023 - \$680,000 (S(M)) **PROJ.CATEGORY** 276(1). \$6,450,000

EXEMPT **DELETE CONSTRUCTION. ADD FUNDING TO** 

PRELIMINARY ENGINEERING AT THE REQUEST OF THE DIVISION AND EASTERN FEDERAL LANDS.

<b>DIVISION</b>	14
-----------------	----

U-5839 HAYWOOD PROJ.CATEGORY DIVISION	US 276 (RUSS AVENUE), US 23/74 TO US 23 BUSINESS (MAIN STREET). UPGRADE CORRIDOR.  TO ALLOW ADDITIONAL TIME FOR PLANNING AND DESIGN, DELAY CONSTRUCTION FROM FY 23 TO FY 24.	ENGINEERING	FY 2023 - FY 2024 - FY 2025 - FY 2026 - FY 2027 - FY 2028 - FY 2029 -	\$222,000 \$222,000 \$222,000 \$222,000 \$222,000 \$222,000 \$222,000	(T) (T) (T) (T) (T) (T)
		BUILD NC ROW	AFTER FY 2029 - FY 2023 - FY 2024 - FY 2025 - FY 2026 - FY 2027 - FY 2028 - FY 2029 -	\$1,110,000 \$186,000 \$186,000 \$186,000 \$186,000 \$186,000	(T) (T) (T) (T) (T) (T) (T)
		CONSTRUCTION	AFTER FY 2029 - FY 2024 - FY 2025 - FY 2026 - FY 2027 -	\$930,000 \$243,000 \$9,848,000 \$8,739,000	(T) (T) (T) (T) (T)
W-5714E JACKSON <b>PROJ.CATEGORY</b> REGIONAL	US 64, SR 1119 (SAPPHIRE POSTOFFICE ROAD) AT CHRYSLER CURVE NEAR SAPPHIRE. CONSTRUCT SAFETY IMPROVEMENTS.  ADD PROJECT BREAK AT THE REQUEST OF THE TRANSPORTATION MOBILITY AND SAFETY DIVISION.	CONSTRUCTION	FY 2024 - <sub>_</sub>	\$975,000 \$975,000	(HSIP)
STATEWIDE TA-6665 STATEWIDE PROJ.CATEGORY PUBLIC TRANS	STATEWIDE, 5311 CAPITAL PROJECTS FOR RURAL AREAS  MODIFY FUNDING IN FY 23, FY 24 AT THE REQUEST OF THE INTEGRATED MOBILITY DIVISION.	CAPITAL	FY 2023 - FY 2023 - FY 2023 - FY 2024 - FY 2024 - FY 2024 -	\$5,850,000 \$1,200,000 \$23,000,000 \$10,000,000 \$10,000,000 \$42,000,000 \$92,050,000	(S) (L) (5311) (S) (L) (5311)

<b>STATEWIDE</b>	
TC-0021	

TC-0021 STATEWIDE PROJ.CATEGORY PUBLIC TRANS	NCDOT, 5339 STATEWIDE RURAL  MODIFY FUNDING IN FY 23, FY 24 AT THE REQUEST OF THE INTEGRATED MOBILITY DIVISION.	CAPITAL	FY 2023 - FY 2023 - FY 2024 - FY 2024 -	. , ,	(L) (5339) (S) (L)
TM-0027 STATEWIDE PROJ.CATEGORY PUBLIC TRANS	NCDOT, 5311 ADMINISTRATIVE FUNDS FOR FTA GRANTS  MODIFY FUNDING IN FY 24 AT THE REQUEST OF THE INTEGRATED MOBILITY DIVISION.	ADMINISTRATIVE	FY 2024 - FY 2024 -	\$988,000 \$2,868,000 \$15,428,000 \$3,200,000 \$3,200,000 \$26,000,000 \$51,684,000	(L) (5311) (S) (L)
TM-0028 STATEWIDE PROJ.CATEGORY PUBLIC TRANS	NCDOT, 5311 OPERATING FUNDS FOR FTA GRANTS  MODIFY FUNDING IN FY 24 AT THE REQUEST OF THE INTEGRATED MOBILITY DIVISION.	OPERATIONS	FY 2023 - FY 2023 - FY 2024 - FY 2024 - FY 2024 -	\$647,000 \$647,000 \$1,000,000 \$6,600,000 \$6,600,000 \$15,494,000	(5311) (S) (L)
TM-0031 STATEWIDE PROJ.CATEGORY PUBLIC TRANS	NCDOT, RTAP STATEWIDE FUNDS FOR FTA GRANTS  MODIFY FUNDING IN FY 24 AT THE REQUEST OF THE INTEGRATED MOBILITY DIVISION.	ADMINISTRATIVE	FY 2023 - FY 2024 -	\$698,000 \$650,000 \$1,348,000	(RTAP) (RTAP)
TU-0011 STATEWIDE PROJ.CATEGORY PUBLIC TRANS	NCDOT, NCDOT-IMD SECTION 5304 PROGRAM FUNDS TO SUPPORT THE INTEGRATED MOBILITY DIVISION URBAN TRANSIT TECHNICAL ASSISTANCE ACTIVITIES.  MODIFY FUNDING IN FY 24 AT THE REQUEST OF THE INTEGRATED MOBILITY DIVISION.	PLANNING ADMINISTRATIVE	FY 2024 - FY 2023 -	\$1,700,000 \$370,000 \$2,070,000	(5303) (5303)

•	^	۲F۱	~~	 _

TU-0016	LINK TRANSIT, PLANNING FOR TRANSIT SYSTEM	PLANNING	FY 2023 -	\$600,000	(L)
STATEWIDE	MANAGEMENT.		FY 2023 -	\$2,400,000	(5307)
PROJ.CATEGORY	MODIFY FUNDING IN FY 23, FY 24 AT THE REQUEST OF		FY 2024 -	\$250,000	(L)
PUBLIC TRANS	THE INTEGRATED MOBILITY DIVISION.		FY 2024 -	\$1,000,000	(5307)
			FY 2025 -	\$45,000	(L)
			FY 2025 -	\$185,000	(5307)
			FY 2026 -	\$45,000	(L)
			FY 2026 -	\$185,000	(5307)
			FY 2027 -	\$45,000	(L)
			FY 2027 -	\$185,000	(5307)
			FY 2028 -	\$45,000	(L)
			FY 2028	\$185,000	(5307)
				\$5 170 000	

#### STIP DELETIONS

n	I١	/1	C	IO	N	7

* EL-4828B	MORGAN CREEK GREENWAY, PHASE 2 - WEST OF	RIGHT-OF-WAY	FY 2023 -	\$623,000	(TADA)
ORANGE	MORGAN CREEK TO PIEDMONT EMC UTILITY		FY 2023 -	\$550,000	(L)
PROJ.CATEGORY	EASEMENT IN CARRBORO. CONSTRUCT GREENWAY	CONSTRUCTION	FY 2024 -	\$647,000	(BGDA)
EXEMPT	AND CONNECTIONS.		FY 2024 -	\$550,000	(L)
	DELETE PROJECT AT THE REQUEST OF MPO.			\$2,370,000	

#### **INCORRECT STIP NUMBER WAS PREVIOUSLY USED.**

DIVISION 10					
	М	<b>\/</b>  C	וחוי	NI 4	$\mathbf{n}$
		VIZ	SIC JI	<b>V</b>	

HS-2010I	NC 16 (PROVIDENCE ROAD), SR 1307 (BONDS GROVE	RIGHT-OF-WAY	FY 2024 -	\$120,000	(HSIP)
UNION	CHURCH ROAD) INTERSECTION NEAR MARVIN. WIDEN	UTILITIES	FY 2024 -	\$120,000	(HSIP)
PROJ.CATEGORY	ROAD, ADD TURN LANE, AND INSTALL TRAFFIC	CONSTRUCTION	FY 2025 -	\$495,000	(HSIP)
REGIONAL	SIGNAL.		FY 2026 -	\$364,000	(HSIP)
	DELETE PROJECT AT THE REQUEST OF THE DIVISION.		_	\$1,099,000	,

<u>DELETE PROJECT AT THE REQUEST OF THE DIVISION.</u> WORK TO BE ACCOMPLISHED UNDER U-5769AA.



#### **NORTH CAROLINA**

Department of Transportation



















# NC DIVISION OF MITIGATION SERVICES BIENNIAL BUDGET STATE FISCAL YEARS 2023/24 and 2024/25

Jim Stanfill, Deputy Director
NC Division of Mitigation Services, NCDEQ

**April 5, 2023** 

### WHAT WE DO









A Mitigation Solution for Development Provide Mitigation <u>Assistance</u>

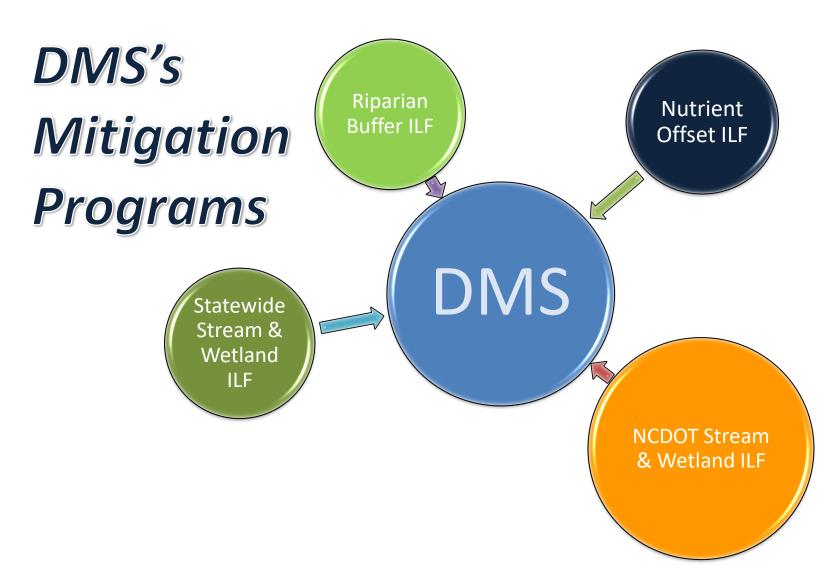
Stream
Wetland
Riparian Buffer
Nutrient Offset

Focus Mitigation Investments

To Benefit NC's
Natural
Resources

Partner with Stakeholders

Landowners
Contractors
Engineers
Governments



### **DMS Private Sector Customers:**

CVS/pharmacy















































**BELL**SOUTH<sup>®</sup>



























**Walmart** 





































### **Public Sector Customers:**











Take the easy way out.







MAYO RIVER

CLIFFS OF THE NEUSE STATE PARK























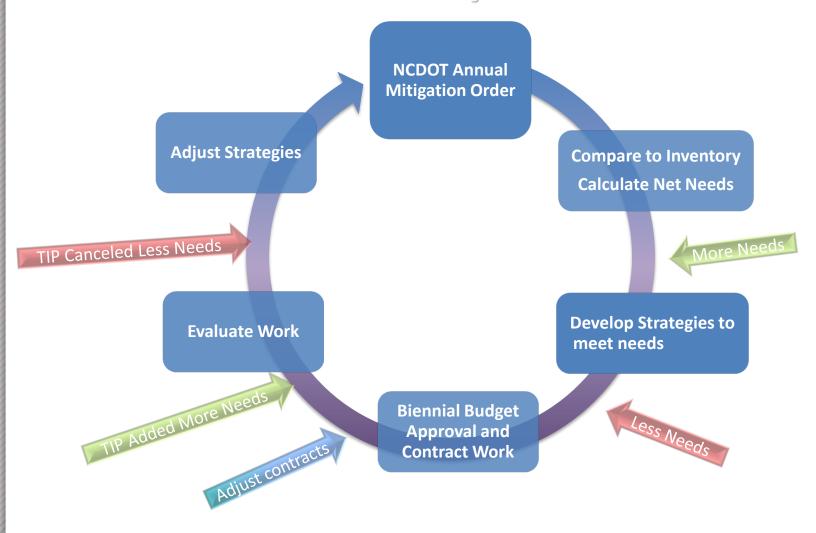


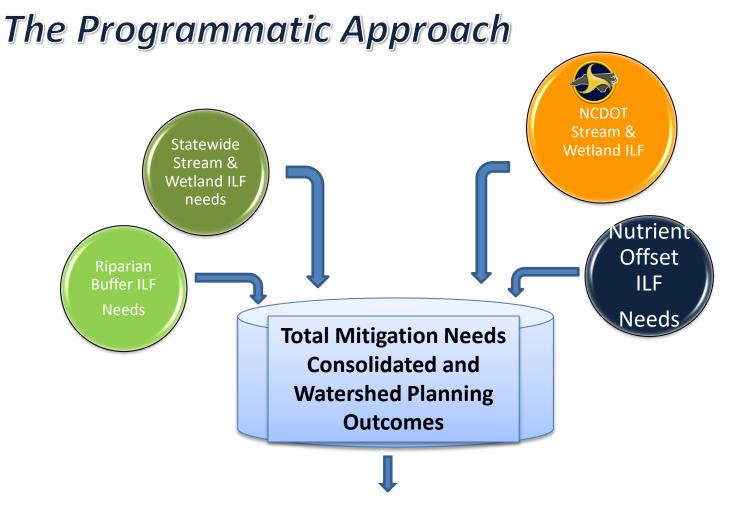
**Rocky Mount High School** 

### WHAT WE DO FOR NCDOT

- Provides off-site mitigation for NCDOT transportation projects
- Simplifies and speeds up the permit process
- Gives NCDOT Assurance on Permit Issuance related to mitigation
- DMS becomes responsible for NCDOT's mitigation requirements
- DMS uses watershed planning to locate projects for highest environmental benefit for the State of North Carolina

### How the NCDOT ILF Operates





Procure fewer, bigger, better, more cost-effective multi-credit projects

### **SUCCESS**

### Since inception in 2003:

- More than 1,300 NCDOT projects assisted
- Satisfied over 2,100 mitigation permit requirements
- <u>0 delays</u> on NCDOT projects due to mitigation.



### **Progress since FY2021:**

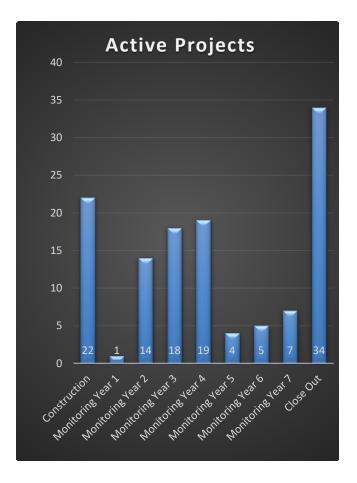
- 149 NCDOT Transportation Projects assisted
- 234 mitigation requirements satisfied covering:
  - ✓ 120,881 Stream credits
  - ✓ 202 Riparian wetland credits
  - √ 82 Nonriparian wetland credits
- Achieved 100% compliance rate for streams and wetlands
- Initiated new projects:
  - ✓ 54,191 Stream credits
  - ✓ 95 Riparian wetland credits
  - √ 4 Nonriparian wetland credits

### **Biennial Budget 2023/24 and 2024/25**

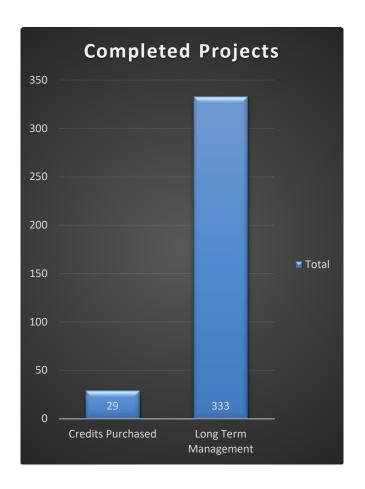


### **NCDOT ILF Project Pipeline**

124 Active

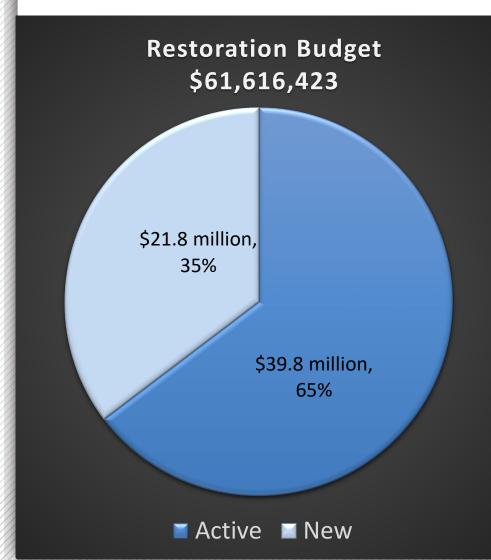


362 Completed



124 Active NCDOT ILF Projects

New Projects – New Orders for STIP





### **Summary**

Administration	\$7,390,974	10%
Restoration	\$61,616,424	85%
Long Term Management	\$2,217,000	3%
Planning Framework	\$1,320,000	2%

### **Biennial Total**

\$72,544,398

Note: Biennial budget reflects operating requirements of Code of Federal Regulations as agreed with the USACE, Wilmington District





















# NORTH CAROLINA CLEAN TRANSPORTATION PLAN



NCDOT Board of Transportation Meeting April 6, 2023

### **Executive Orders**

### EO 80 (2018)

Reduce economy wide emissions by 40% below 2005 levels by 2025

Increase total number of registered ZEVs to at least **80,000 by 2025** 

Reduce energy consumption in state-owned buildings by 40% below 2002-2003 levels

### EO 246 (2022)

Reduce economy wide emissions by 50% below 2005 levels by 2030 and achieve net-zero emission no later than 2050

Increase total number of registered ZEVs to at least 1.25 million by 2030

Increase the sale of passenger ZEVs so that **50% of in-state sales** are zero emission by 2030

### EO 271 (2022)

Propose a NC Advanced Clean Trucks rule by May 2023

Develop and prioritize statewide complementary strategies

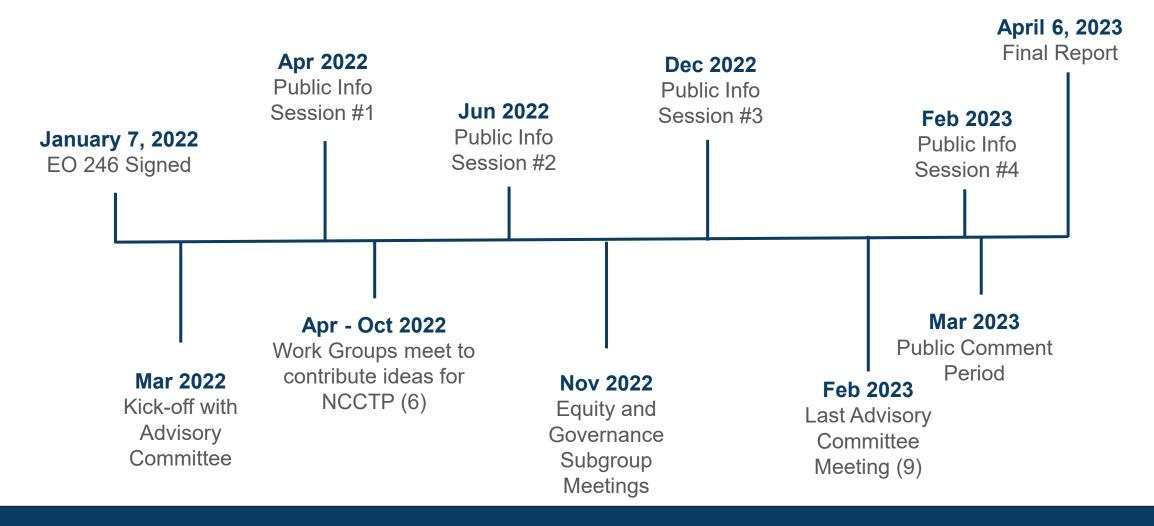
Complete a ZEV infrastructure needs assessment

### Plan Purpose

The Clean Transportation Plan is the state of North Carolina's Plan. The Plan is in support of Executive Order 246. The plan should:

- Be a plan for all of North Carolina, not just for NCDOT
- Advocate for public, private, and non-profit participation
- Consider all layers of governance
- Focus on equitable outcomes

### Project Timeline













### Light Duty ZEV

- Focus on light duty vehicle transition
- Vehicle availability and consumer education
- Incentives and affordable financing options

### Medium/HD ZEV

- Builds off the multistate M/HD MOU
- Environmental Justice outreach to impacted communities
- Includes low-carbon fuels

### **Fleet Transition**

Work Group Topic Areas

- Public entities (state and local fleets)
- Private entities
- School buses

### Vehicle Miles Traveled

- Builds off existing VMT Task Force
- Includes transit, bikeped, passenger rail and other non-vehicle transportation modes

# Clean Transportation Infrastructure

- EV Charging Infrastructure
- Alternative fuels infrastructure
- mapping, siting and identification of gaps

### Work Group Recap



The work group meetings were organized around six cross-cutting themes:

Equitable Access to Clean Mobility Options

Education and Outreach

Incentives and Financing

**Economic and Workforce Development** 

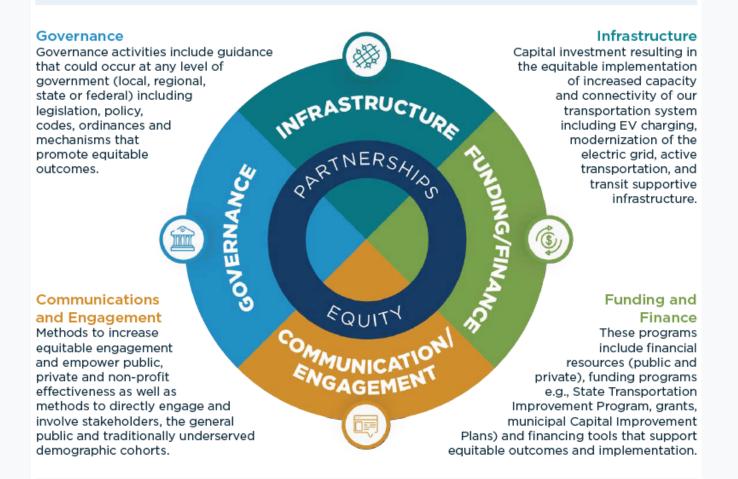
**Health Impacts** 

**Policies and Programs** 

# Focus Areas

#### **Partnerships**

Bringing government, industry, advocates and the public together to advance clean transportation solutions.



#### **Equity**

Improving access to clean transportation and equitable outcomes for all with a focus on traditionally underserved populations.

# Governance

Guidance that could occur at any level of government (local, regional, state, federal) including legislation, policy codes, ordinances, and mechanisms that promote equitable outcomes.





# Create a dedicated clean transportation team

#### State Action

N.C. Dept of Transportation should establish a **Clean Transportation Team** to:

- Advance the implementation of the NCCTP
- Track and communicate implementation of the NCCTP objectives
- Track and report annually on key metrics
- Apply for and support disbursement of applicable federal grant programs
- Collaborate and support all NCDOT business units and other state agencies with clean transportation implementation
- Convene and facilitate the Clean Transportation Interagency Task Force
- Convene and support public stakeholder work groups
- Include traditionally underserved communities on transportation priorities
- Serve as a **conduit** between work groups and Interagency Task Force
- Continue to **identify** and **remove barriers** to clean transportation implementation and align statewide initiatives

#### **Supporting Strategy**

The new Clean Transportation Team will lead, support or partner in the remaining key recommendations as appropriate.



### Align statewide policy through a Clean Transportation Interagency Task Force

#### **State Action**

N.C. Dept of Transportation will convene a **Clean Transportation Interagency Task Force** comprised of representatives from the Governor's Office, N.C. Dept of Environmental Quality, N.C. Dept of Commerce, N.C. Dept of Health and Human Services, N.C. Dept of Administration and other organizations as appropriate, to:

- 1. Clarify **responsibilities**, **resources** and **coordination** needs to implement NCCTP strategies
- 2. Encourage agencies to align related policies
- 3. Remove barriers to implementation of the NCCTP recommendations

The task force will support the Clean Transportation Team's efforts to implement key recommendations, as appropriate, and will:

- Promote efforts to identify and support traditionally underserved communities and ensure their inclusion in clean transportation opportunities
- Continue **modernization of procurement procedures** and support state efforts to transition to ZEVs, such as the school bus replacement process and the N.C. Dept of Administration's efforts to **transition the state motor fleet to ZEVs**
- Review existing policies to identify potential conflicts and opportunities
- Anticipate emerging needs and recommend new policies to achieve statewide goals and equitable outcomes



# Increase equitable outcomes in transportation planning projects

#### **State Action**

N.C. Dept of Transportation and the Clean Transportation Interagency Task Force will work to **enhance existing environmental justice efforts** and **promote equitable outcomes** by doing the following:

- Involve environmental justice partners to inform implementation of the NCCTP
- Identify **equity metrics** to incorporate into projects and promote accountability. This includes metrics for 1) target population identification, 2) investment decision-making and 3) progress-tracking and 4) program impact assessment
- Track progress on CTP goals and objectives in coordination with the MPO and RPOs
- Partner and consult with CBOs, stakeholder groups, and appropriate experts when developing equity metrics

#### **Supporting Strategy**

Supporting partners will be asked to:

- Assist with creating **new** engagement and decision-making processes
- Partner with healthcare, economic development and workforce training institutions to align initiatives
- Work with communities to listen to and address concerns with NCCTP-related investments
- Explore the creation of zero-emission delivery zones



# Ensure access and affordability to clean transportation

#### **State Action**

NCDOT will develop policies and programs that promote access and affordability to clean transportation options and will prioritize infrastructure investments for traditionally underserved communities.

- Address Justice40\* targets and include access and affordability into federal procurement processes
- Incorporate access and affordability of charging and fueling infrastructure in ZEV infrastructure needs assessment
- Pursue competitive grant resources under the "Grants for Charging and Fueling Infrastructure" federal grant program
- Provide technical assistance and partnership to businesses and small fleet owners to assist the transition to zero-emission vehicles (ZEV)

#### **Supporting Strategy**

The Clean Transportation Team and NCCTP Work Groups will continue researching ways to:

- Create incentives and advantages for clean transportation projects proposed in traditionally underserved communities
- Deploy rebates, incentives or other support for traditionally underserved populations
- Provide technical support for local communities and employers to secure grants and funding to support clean transportation advancements

<sup>\*</sup>The Justice40 Initiative is a government-wide initiative to ensure 40% of program/project benefits reach traditionally underserved communities as determined by the Justice40 census tract



# Evaluate and update project prioritization programs

**State Action** 

NCDOT will work with the agency's existing Strategic Prioritization Office (SPOT) work group to **refine the project evaluation process** to include opportunities identified in the NCCTP.

- Review best practices for how greenhouse gas (GHG) emission evaluations are used in prioritization processes
- Evaluate how Regional and Division prioritization processes can improve equity, VMT per capita reduction and climate and health impacts
- Research project evaluation and funding prioritization programs
- Research the Strategic Transportation Investments (STI) Law
  normalization process to evaluate the benefits and program delivery
  requirements of providing a higher percentage of funding for nonhighway projects that meet transportation needs and promote clean
  transportation strategies.
- Coordinate with MPOs and RPOs to align with NCCTP goals

**Supporting Strategy** 

The NCCTP work groups will continue researching the best ways to:

- Review land use policies to support multimodal travel modes
- Remove barriers to funding standalone multimodal projects



# Partner with utilities to promote clean transportation

#### **State Action**

The Clean Transportation Interagency Task Force will partner with **electric utilities** to promote **clean energy and clean transportation** options.

- Provide updates to N.C. Utilities Commission (NCUC) regarding implementation of NCCTP and facilitate ongoing coordination between NCUC and utilities
- Partner with electric utilities to encourage statewide access to—and funding for—clean energy and clean transportation infrastructure

#### **Supporting Strategy**

Create **best practices and updated policies** to facilitate, expedite, and standardize clean transportation and utility-related infrastructure:

- Develop a clearinghouse of best practices and resources
- Work with the energy sector to participate in strategy development and power requirements
- Work with the North Carolina Building Code Council to establish building codes that support deployment
- **Expand** existing utility programs that promote the growth of **charging infrastructure**
- Enhance energy storing infrastructure to support electrification
- Identify specific needs and opportunities to expand charging infrastructure for medium- and heavy-duty vehicles

# **Funding and Finance**

Financial resources (public and private), funding programs (e.g., TIP, grants, CIP), and financing tools that support equitable outcomes and implementation.



# Funding and Finance Activity



### Maximize existing funding to support clean transportation outcomes

#### **State Action**

N.C. Dept of Transportation and N.C. Dept of Environmental Quality will evaluate **current funding programs** to **maximize funding potential** to support the goals of Executive Orders 80, 246 and 271.

- Prioritize funding incentives and advantages for clean transportation projects
- Work with interagency task force and other stakeholders to notify traditionally underserved communities of funding opportunities
- Prioritize investments in electric vehicles (EVs) and supportive infrastructure for discretionary funding opportunities
- Explore investments in infrastructure for medium- and heavy-duty vehicles
- Incorporate strong requirements for workforce development and Justice40 into application process for federal programs

#### **Supporting Strategy**

 Provide technical assistance for traditionally underserved communities to navigate the funding application process and secure funding

# Funding and Finance Activity



### Evaluate new funding that advances clean transportation outcomes

#### **State Action**

N.C. Dept of Transportation and Clean Transportation Interagency Task Force will evaluate applicable federal funding opportunities under the **Inflation Reduction Act (IRA)** and **Infrastructure Investment and Jobs Act (IIJA)** to further NCCTP strategies.


- Work with the Office of State Budget and Management (OSBM) and Governor's Office to track and pursue funding opportunities
- Prioritize and pursue funding opportunities
- Evaluate discretionary funding opportunities to advance priorities identified in the NCCTP
- Work with partners to provide technical support to small businesses, local governments and fleet owners

#### **Supporting Strategy**

- Partner with "green banks" and other financial institutions to support implementation of NCCTP priorities
- Identify effective funding strategies to promote small and disadvantaged business electrification
- Identify financial incentive options for leasing or buying new or used clean transportation technology and infrastructure
- Pursue financial policies that support removing high-emitting,
   older vehicles from the road
- Develop incentive programs for developments or projects that support the use of non-gas vehicle travel
- Provide technical support to local communities and employers to secure grants
- Identify funding for agencies to hire and retain employees to administer clean transportation and related funds

# Infrastructure

Capital investment resulting in the increased capacity and connectivity of our transportation system including EV charging, modernization of electric grid, active transportation and transit supportive infrastructure and equitable implementation.



# Infrastructure Activity

### Timeframe: Near- to Mid-Term

# Evaluate and deploy clean transportation infrastructure to support all types of fleet vehicles and applications

#### **State Action**

NCDOT is developing a zero-emission vehicle (ZEV) infrastructure needs assessment as part of Executive Order (E.O.) 271. This assessment will evaluate the charging and fueling needs to support the goals of E.O. 271 and the achievement of at least 1.25 million registered ZEVs in NC as called for in E.O. 246

- Evaluate the number, type, distribution, and cost of chargers and other fueling stations needed to achieve North Carolina's ZEV goals
- The assessment will strive to identify the greatest opportunities to expand the charging network in traditionally underserved communities
- Consider infrastructure needs of larger vehicles
- Invest in charging infrastructure for current and planned park and ride facilities

#### **Supporting Strategy**

- Consider infrastructure needs of residents in multi-unit dwellings and for consumers lacking off-street parking
- Create a process for continued statewide planning of clean vehicle charging and fueling infrastructure
- Fund, prioritize and support transition of school and transit bus fleets to clean transportation alternatives
  - Continue seeking funding opportunities to replace school buses with zero- to low-emission alternatives
  - NCDOT Integrated Mobility Unit will advocate for transit electrification and multimodal options

# Infrastructure Activity

Timeframe: Near- to Mid-Term

## Expand transportation demand management strategies

#### **State Action**

NCDOT should support and promote the transportation demand management programs outlined in the **vehicle miles traveled (VMT) reduction toolkit**, including:

- Expanding infrastructure for non-motorized mobility, rail and public transit
- Increasing access to broadband to facilitate working from home and other travel choices (including support from the NC Dig Once Policy)
- Implementing planned complete streets elements
- Incentivizing state employees for using VMT-reducing modes of travel

#### **Supporting Strategy**

 Improve quality of crash data and exposure data for rural and urban contexts

# Communication and Engagement

Methods to increase equitable engagement and empower public, private, and non-profit effectiveness as well as methods to directly engage and involve stakeholders, general public and traditionally underrepresented demographic cohorts.



# Communication and Engagement Activity



# Establish a coordinated clean transportation communication strategy

#### **State Action**

NCDOT and the Clean Transportation Interagency Task Force will seek dedicated funding opportunities to support a **coordinated communication strategy**. This strategy will include:

- Identifying resources, staff and partnerships to develop and implement an education and awareness campaign
- Developing tailored and accessible messaging for traditionally underserved communities
- Coordinating with each state agency to include clean transportation initiatives within their annual public involvement plans

#### **Supporting Strategy**

- Develop training materials to further educate and engage stakeholders
- Develop publicly available tools and dashboards that improve transparency and access to information
- Work with non-profit advocacy groups to connect clean transportation messaging and resources with a diversity of demographic cohorts
- Promote and provide outreach for electric vehicle (EV) demonstrations and promotional events

#### **Cash Flow Projection**

### DMS Biennial Budget State Fiscal Years (SFY) 2023 / 24 and 2024 / 25

### **Summary**

				SFY 202	23 /	24						SFY 20	24 /	25			
	C	uarter #1	(	Quarter #2	(	Quarter #3	(	Quarter #4	(	Quarter #5	(	Quarter #6	Q	uarter #7	C	Quarter #8	
Line Item*	07	//22 - 09/22	1	0/22 - 12/22	O'	1/23 - 03/23	0	4/23 - 06/23	0	7/23 - 09/23	10	)/23 - 12/23	01	/24 - 03/24	04	1/24 - 06/24	Total
Administration																	
Salaries	\$	754,432	\$	754,432	\$	754,432	\$	754,432	\$	792,154	\$	792,154	\$	792,154	\$	792,154	\$ 6,186,345
Operating	\$	149,074	\$	149,074	\$	149,074	\$	149,074	\$	155,093	\$	149,074	\$	149,074	\$	155,093	\$ 1,204,629
Restoration	\$	5,646,038	\$	12,990,474	\$	8,970,653	\$	7,168,621	\$	4,579,279	\$	3,379,633	\$ 1	0,481,970	\$	8,399,757	\$ 61,616,424
Long-Term Manangement	\$	252,000	\$	252,000	\$	252,000	\$	350,000	\$	252,000	\$	252,000	\$	252,000	\$	355,000	\$ 2,217,000
Planning Framework	\$	-	\$	80,000	\$	90,000	\$	160,000	\$	210,000	\$	260,000	\$	270,000	\$	250,000	\$ 1,320,000

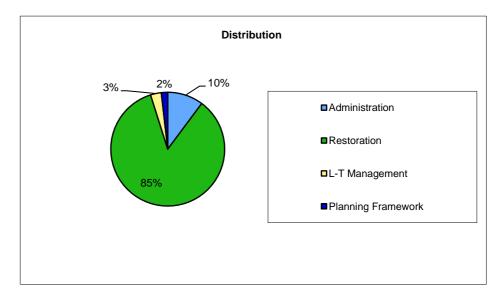
	Total (by Quarter)	\$	6,801,544	\$ 14,225,980	\$ 10,216,159	\$ 8,582,127	\$ 5,988,526	\$ 4,832,861	\$ 11,945,197	\$ 9,952,004	\$	72,544,398
--	--------------------	----	-----------	---------------	---------------	--------------	--------------	--------------	---------------	--------------	----	------------

Total (Annual) \$ 39,825,809 \$ 32,718,589 \$ 72,544,398

#### Summary

Administration	\$ 7,390,974
Restoration	\$ 61,616,424
L-T Management	\$ 2,217,000
Planning Framework	\$ 1,320,000

**Biennial Total** \$ 72,544,398



Note: Biennial budget reflects operating requirements of Code of Federal Regulations as agreed with the USACE, Wilmington District

<sup>\*</sup> See individual linetabs for details

# **Salary and Operating Expenses**

DMS Biennial Budget State Fiscal Years (SFY) 2023 / 24 and 2024 / 25

			SFY 20	23 /	/ 24						SFY 20	24 /	25			
Salary & Operations	Quarter #1	Qı	uarter #2	Q	uarter #3	Q	uarter #4	C	Quarter #5	Q	uarter #6	Q	uarter #7	Q	uarter #8	Total
Salaries	\$754,432	\$	754,432	\$	754,432	\$	754,432		\$792,154	\$	792,154	\$	792,154	\$	792,154	\$ 6,186,345
Operations	\$149,074	\$	149,074	\$	149,074	\$	149,074		\$155,093		\$149,074	\$	149,074	\$	155,093	\$ 1,204,629
Salary & Operations Total	\$ 903,506	\$	903,506	\$	903,506	\$	903,506	\$	947,247	\$	941,228	\$	941,228	\$	947,247	\$ 7,390,974

### **Restoration Summary**

DMS Biennial Budget State Fiscal Years (SFY) 2023 / 24 and 2024 / 25

		SFY 20	23 / 24			SFY 20	)24 / 25		
	Quarter #1	Quarter #2	Quarter #3	Quarter #4	Quarter #5	Quarter #6	Quarter #7	Quarter #8	Total
Design-Bid-Build	\$294,382	\$268,806	\$164,660	\$8,500	\$1,000	\$0	\$0	\$0	\$ 737,348
Design-Build	\$0	\$665,971	\$0	\$0	\$0	\$0	\$0	\$0	\$ 665,971
Full Delivery <sup>2</sup>	\$4,939,515	\$1,881,825	\$8,459,581	\$7,006,750	\$4,436,452	\$3,241,000	\$10,171,540	\$8,267,859	\$ 48,404,523
Monitoring/Maintenance	\$412,140	\$173,871	\$346,411	\$153,371	\$141,827	\$138,633	\$310,429	\$131,898	\$ 1,808,582
Actual cost adjustment for in-lieu payments <sup>1</sup>		\$10,000,000							\$ 10,000,000
Restoration Summary Total	\$ 5,646,038	\$ 12,990,474	\$ 8,970,653	\$ 7,168,621	\$ 4,579,279	\$ 3,379,633	\$ 10,481,970	\$ 8,399,757	\$ 61,616,424

Note: Currently, there are 5 active design-bid-build contracts, 1 active Design-Build contracts, 83 active full delivery contracts and 9 monitoring contracts.

The term **restoration** is used to describe stream and wetland restoration activities, monitoring, maintenance, land, and special studies. Contained under this heading are 98 active contracts that are in design, construction, monitoring or research development in our state's 17 river basins.

<sup>&</sup>lt;sup>1</sup> These numbers are placeholder estimates to be approved on an individual project basis with the NCDOT Environmental Analysis Unit. Such costs are associated with NCDOT payments into the Wetlands Restoration Program (WRP) for mitigation associated with multiple TIPs that were constructed between 1999 and 2008. Significant mitigation amounts were accepted by the WRP and paid by the NCDOT before sufficient data was available related to the actual cost of mitigation and agreements were put in place for cost recovery that would not exceed the actual cost of producing the mitigation. Procedures for reconciling such costs are documented through the Environmental Analysis Unit.

<sup>&</sup>lt;sup>2</sup>Includes potential Mitigation Bank Purchases

# **Design-Bid-Build Contracts**

				SFY 20	)23 / 24			SFY 20	)24 / 25					
Current Contracts	<b>S</b>				Quarter #1	Quarter #2	Quarter #3	Quarter #4	Quarter #5	Quarter #6	Quarter #7	Quarter #8	Total	Count
Contract Number	Site Name	Division	County	Consultant										
Contract #006741	Millstone Creek (Ken-Cox)	8	Randolph	NCSU	\$77,382	\$10,806	\$0	\$0	\$1,000	\$0	\$0	\$0	\$89,18	8 1
Contract #d16051k	Clarks Creek	8	Montgomery	KCI	\$0	\$0	\$13,160	\$0	\$0	\$0	\$0	\$0	\$13,160	0 2
	Sub	total Des	ign-Bid-Bui	ld - Current Contracts	\$77,382	\$10,806	\$13,160	\$0	\$1,000	\$0	\$0	\$0	\$102,34	8

		SFY 20	23 / 24			SFY 20	24 / 25		
Design-Bid-Build - New Contracts to be awarded SFY 2023/24 / SFY 2024/25	Quarter #1	Quarter #2	Quarter #3	Quarter #4	Quarter #5	Quarter #6	Quarter #7	Quarter #8	Total
Design	\$17,000	\$34,000	\$25,500	\$8,500	\$0	\$0	\$0	\$0	\$85,000
Construction	\$0	\$224,000	\$126,000	\$0	\$0	\$0	\$0	\$0	\$350,000
Millstone Creek (Ken-Cox) Construction	\$200,000	\$0	\$0	\$0	\$0	\$0	\$0	\$0	\$200,000
Acquisition <sup>1</sup>	\$0	\$0	\$0	\$0	\$0	\$0	\$0	\$0	\$0
Subtotal Design-Bid-Build - New Contracts	\$217,000	\$258,000	\$151,500	\$8,500	\$0	\$0	\$0	\$0	\$635,000

		SFY 20	23 / 24			SFY 20	24 / 25		
Design-Bid-Build Total	Quarter #1	Quarter #2	Quarter #3	Quarter #4	Quarter #5	Quarter #6	Quarter #7	Quarter #8	Total
	\$294,382	\$268,806	\$164,660	\$8,500	\$1,000	\$0	\$0	\$0	\$737,348

# **Design-Build**

					SFY 2023 / 24					SFY 20	024 / 25		
Design-Build - Pa	sign-Build - Payments for New Contracts					Quarter #2	Quarter #3	Quarter #4	Quarter #5	Quarter #6	Quarter #7	Quarter #8	Total
Contract Number	Site Name	Division	County	Provider									
Contract #006256	Big Harris	12	Cleveland	Wildlands Engineering, Inc.	\$0	\$665,971	\$0	\$0	\$0	\$0	\$0	\$0	\$665,971
		TOLA	   <del>Design-b</del>	una Current Contracts	\$0	\$665,971	\$0	\$0	\$0	\$0	\$0	\$0	\$665,971

2023 - 2024 DMS Biennial Budget 4 of 13

2

# **Full Delivery Contracts**

						SFY 20	)23 / 24			SFY 20	24 / 25			
Full Delivery - Curre	nt Contracts				Quarter #1	Quarter #2	Quarter #3	Quarter #4	Quarter #5	Quarter #6	Quarter #7	Quarter #8	Total	Count
Contract Number	Site Name	Division	County	Provider										
Contract #006832	Alliance Headwaters	4	Johnston	Restoration Systems, LLC	\$0	\$0	\$47,026	\$0	\$0	\$0	\$47,025	\$0	\$94,051	4
Contract # 007531	Apple Valley Project	14	Henderson	Resource Environmental Solutions, LLC	\$0	\$0			\$0	\$0	\$18,130	\$0	\$36,260	5
Contract #7529	Arabia Bay	8	Hoke	Restoration Systems, LLC	\$0	\$0	\$15,040	\$0	\$0	\$0	\$15,040	\$0	\$30,080	6
Contract #7610	Banner Branch	9	Stokes	Water & Land Solutions	\$0	\$0	\$69,300	\$0	\$0	\$0	\$69,300	\$0	\$138,600	7
Contract # 007530	Banner Farm Mitigation Site	14	Henderson	Wildlands Engineering, Inc.	\$0	\$0	\$83,974	\$0	\$0	\$0	\$83,974	\$0	\$167,948	8
Contract #7418	Barefoot	3	Sampson	EBX Neuse I, LLC (RES)	\$0	\$0	\$20,100	\$0	\$0	\$0	\$20,100	\$0	\$40,200	9
Contract #7516	Bear Swamp	6	Robeson	Ecosystem Planning & Restoration, LLC	\$0	\$0	\$16,060	\$0	\$0	\$0	\$16,060	\$0	\$32,119	10
Contract #7875-01	Big Branch Site	12	Alexander	Michael Baker Engineering, Inc	\$547,500	\$0	\$0	\$912,500	\$36,500	\$0	\$182,500	\$0	\$1,679,000	11
Contract #007415	Blair Creek	14	Clay	Michael Baker Engineering, Inc	\$0	\$0	\$29,175	\$0	\$0	\$0	\$29,175	\$0	\$58,350	12
Contract #5012	Bowl Basin	3	Onslow	KCI Associates of NC	\$0	\$0	\$0	\$52,920	\$0	\$0	\$0	\$0	\$52,920	13
Contract #416886104-02	Bowser's Branch	6	Cumberland	KCI Technologies, Inc.	\$67,125	\$0	\$0	\$469,875	\$0	\$0	\$335,625	\$134,250	\$1,006,875	14
Contract # 0301-01	Bridgefork Dairy	12	Cleveland	Wildlands Engineering, Inc.	\$359,121	\$0	\$179,560	\$0	\$0	\$0	\$71,824	\$0	\$610,505	15
Contract #005792	Browns Summit Creek	7	Guilford	Michael Baker Engineering, Inc	\$0	\$0	\$0	\$0	\$193,017	\$0	\$0	\$0	\$193,017	16
Contract #006829	Buckwater	7	Orange	Wildlands Engineering, Inc.	\$0	\$0	\$86,674	\$0	\$0	\$0	\$86,674	\$0	\$173,347	17
Contract # 007617	Bug Headwaters Site	11	Wilkes	Wildlands Engineering, Inc.	\$0	\$0	\$49,495	\$0	\$0	\$0	\$49,495	\$0	\$98,990	18
Contract #7878-01	Bull Chute Site	8	Randolph	Clearwater Mit. Solutions	\$0	\$0	\$57,800	\$0	\$0	\$0	\$57,880	\$0	\$115,680	19
Contract #005794	Candy Creek	7	Guilford	Wildlands Engineering, Inc.	\$0	\$0	\$0	\$0	\$553,325	\$0	\$0	\$0	\$553,325	20
Contract # 007731	Carpenter Bottom	12	Gaston	Wildlands Engineering, Inc.	\$0	\$0	\$33,669	\$0	\$0	\$0	\$33,669	\$0	\$67,338	21
Contract #007186	Catbird Site	9	Davie	Environmental Banc & Exchange, LLC	\$0	\$0	\$11,648	\$0	\$0	\$0	\$11,648	\$0	\$23,296	22
Contract #7424	Catfish Pond	5	Durham	Wildlands Engineering, Inc.	\$0	\$0	\$34,613	\$0	\$0	\$0	\$34,613	\$0	\$69,226	23
Contract #006598	Cedar Branch	8	Randolph	KCI Associates of NC	\$0	\$0	\$10,320	\$0	\$0	\$0	\$0	\$0	\$10,320	24
Contract #20190201-01	Cool Run	3	Brunswick	Clearwater Mitigation Solutions, LLC	\$161,796	\$0	\$80,898	\$0	\$0	\$0	\$32,359	\$0	\$275,054	25
Contract # 0304-01	Cornbread Valley	14	Macon	Wildlands Engineering, Inc.	\$0	\$468,863	\$0	\$312,575	\$285,965	\$0	\$154,514	\$0	\$1,221,916	26
Contract #200203-01	Cow Branch	6	Columbus	Freese and Nichols, Inc.	\$0	\$0	\$348,406	\$139,363	\$0	\$0	\$69,681	\$0	\$557,450	27
Contract #416888198-01	Cow Tail	6	Columbus	Water & Land Solutions, LLC	\$102,500	\$0	\$0	\$717,500	\$0	\$0	\$512,500	\$205,000	\$1,537,500	28
Contract #7746	Cowford	3	Onslow	EBX Neuse I, LLC (RES)	\$0	\$0	\$32,733	\$0	\$0	\$0	\$32,733	\$0	\$65,466	29
Contract #7879-01	Cross Creek Ranch Site	8	Montgomery	Wildlands Engineering, Inc.	\$0	\$0	\$90,674	\$0	\$0	\$0	\$90,674	\$0	\$181,349	30
Contract #7910	Dales Creek Site	13	Buncombe	KCI Technologies, Inc.	\$0	\$0	\$17,500	\$0	\$0	\$0	\$17,500	\$0	\$35,000	31
Contract # 007608	Double H Farms	11	Alleghany	Wildlands Engineering, Inc.	\$0	\$0	\$46,040	\$0	\$0	\$0	\$46,040	\$0	\$92,080	32

# **Full Delivery Contracts (page 2)**

						SFY 202	23 / 24			SFY 20	24 / 25			
Full Delivery - Curre	nt Contracts (continued	l)			Quarter #1	Quarter #2	Quarter #3	Quarter #4	Quarter #5	Quarter #6	Quarter #7	Quarter #8	Total	Count
Contract Number	Site Name	Division	County	Provider										1
Contract #006827	Dry Creek	5	Durham	Wildlands Engineering, Inc.	\$0	\$0	\$56,478	\$0	\$0	\$0	\$56,478	\$0	\$112,956	33
Contract #006825	Edwards-Johnson	4	Johnston	Water & Land Solutions	\$0	\$0	\$23,457	\$0	\$0	\$0	\$0	\$117,284	\$140,740	34
Contract # 200301-02	Falcon Site	14	Macon	Wildlands Engineering, Inc.	\$0	\$0	\$631,362	\$0	\$252,545	\$0	\$126,272	\$0	\$1,010,179	35
Contract #006997	Fletcher Site	14	Henderson	EW Solutions, LLC	\$0	\$0	\$79,830	\$0	\$0	\$0	\$79,830	\$0	\$159,660	36
Contract #7616	Greenbrier Stream Restoration Site	11	Yadkin	Ecosystem Planning and Restoration, LLC	\$0	\$0	\$14,260	\$0	\$0	\$0	\$14,260	\$0	\$28,520	37
Contract #007417	Groundhog Hollow	12	Alexander	Environmental Banc & Exchange, LLC	\$0	\$0	\$30,400	\$0	\$0	\$0	\$30,400	\$0	\$60,800	38
Contract #007006	Harrell Stream and Wetland Site	14	Jackson	EW Solutions, LLC	\$0	\$0	\$16,947	\$0	\$0	\$0	\$16,947	\$0	\$33,894	39
Contract #200301-01	Haunted Creek	14	Macon	KCI Technologies, Inc.	\$0	\$0	\$340,069	\$0	\$136,027	\$0	\$68,014	\$0	\$544,110	40
Contract # 007619	Honey Mill Mitigation Site	11	Surry	Wildlands Engineering, Inc.	\$0	\$0	\$31,541	\$0	\$0	\$0	\$31,541	\$0	\$63,082	41
Contract #007181	Horne Creek Tributaries	11	Surry	Water & Land Solutions, LLC	\$0	\$0	\$30,717	\$0	\$0	\$0	\$30,717	\$0	\$61,434	42
Contract #7605	Hornpipe	2	Lenoir	Water & Land Solutions	\$0	\$0	\$27,900	\$0	\$0	\$0	\$27,900	\$0	\$55,800	43
Contract #007180	Key Mill Site	11	Surry	Wildlands Engineering, Inc.	\$0	\$0	\$37,000	\$0	\$0	\$0	\$37,000	\$0	\$74,000	44
Contract #416886104-01	Kinlaw	6	Cumberland	Environmental Banc & Exchange, LLC	\$99,708	\$0	\$0	\$697,955	\$0	\$0	\$498,540	\$199,416	\$1,495,619	45
Contract #006826	Lake Wendell	4	Johnston	Water & Land Solutions	\$0	\$0	\$26,304	\$0	\$0	\$0	\$0	\$131,521	\$157,825	46
Contract #7877-01	Liberty Rock	8	Randolph	Wildlands Engineering, Inc.	\$0	\$0	\$143,210	\$0	\$0	\$0	\$57,284	\$0	\$200,494	47
Contract #007187	Little Sebastian Site	11	Surry	Environmental Banc & Exchange, LLC	\$0	\$0	\$25,322	\$0	\$0	\$0	\$25,322	\$0	\$50,644	48
Contract #006828	Lochill Farm	7	Orange	Michael Baker Engineering, Inc.	\$0	\$0	\$26,568	\$0	\$0	\$0	\$26,568	\$0	\$53,136	49
Contract #006897	Lone Hickory	11	Yadkin	Wildlands Engineering, Inc.	\$0	\$0	\$83,754	\$0	\$0	\$0	\$83,754	\$0	\$167,508	50
Contract # 007620	Lyon Hills Mitigation Site	11	Wilkes	Wildlands Engineering, Inc.	\$0	\$0	\$33,820	\$0	\$0	\$0	\$33,820	\$0	\$67,641	51
Contract #7423	McClenny Acres	4	Wayne	Wildlands Engineering, Inc.	\$0	\$0	\$96,878	\$0	\$0	\$0	\$96,878	\$0	\$193,757	52
Contract #007184	Meadow Brook Site	11	Yadkin	Ecosystem Planning and Restoration, LLC	\$0	\$0	\$21,420	\$0	\$0	\$0	\$21,420	\$0	\$42,840	53
Contract # 8012-01	Middendorf Springs	10	Anson	Freese and Nichols, Inc.	\$0	\$0	\$713,550	\$475,700	\$475,700	\$0	\$237,850	\$0	\$1,902,800	54
Contract #006898	Mill Dam Creek	11	Yadkin	KCI Associates of NC	\$0	\$0	\$55,994	\$0	\$0	\$0	\$55,994	\$0	\$111,988	55
Contract #007185	Mockingbird Site	9	Davie	Environmental Banc & Exchange, LLC	\$0	\$0	\$34,105	\$0	\$0	\$0	\$34,105	\$0	\$68,210	56
Contract # 007536	Monkey Wall Project	13	Mitchell	Resource Environmental Solutions, LLC	\$0	\$0	\$33,113				\$33,113	\$0	\$66,226	
Contract #7909	Morgan Branch Site		Buncombe	KCI Technologies, Inc.	\$998,284	\$998,284	\$665,523					\$0	\$3,660,375	
Contract #7867	Oak Hill Dairy		Gaston	Wildlands Engineering, Inc.	\$0	\$0	\$126,574				·	\$0	\$177,203	
Contract #200205-01	Oakley's Bend	5	Person	KCI Associates of NC	\$339,225	\$0	\$565,375						\$1,243,826	
Contract #007532	Owen Farms	14	Transylvania	HDR Engineering, Inc.	\$0	\$0	\$41,513	\$0	\$0	\$0	\$41,513	\$0	\$83,026	

# **Full Delivery Contracts (page 3)**

						SFY 20	23 / 24			SFY 20	24 / 25			
ull Delivery - Curre	ent Contracts (continued	)			Quarter #1	Quarter #2	Quarter #3	Quarter #4	Quarter #5	Quarter #6	Quarter #7	Quarter #8	Total	Count
ontract Number	Site Name	Division	County	Provider		Ī				-				1
ontract #006824	Pen Dell	4	Johnston	Water & Land Solutions	\$0	\$0	\$23,278	\$0	\$0	\$0	\$0	\$116,389	\$139,667	62
ontract #7744	Perry Hill	7	Orange	Wildlands Engineering, Inc.	\$0	\$0	\$49,725	\$0	\$0	\$0	\$49,725	\$0	\$99,450	63
ontract #7526	Phantom Mill	7	Alamance	Restoration Systems, LLC	\$0	\$0	\$32,776	\$0	\$0	\$0	\$32,776	\$0	\$65,552	64
ontract #7907-01	Pierce Terrace	1	Gates	Restoration Systems, LLC	\$385,875	\$0	\$192,938	\$0	\$0	\$0	\$77,175	\$0	\$655,988	65
ontract #7514	Rough Horn II	6	Columbus	KCI Associates of NC	\$41,223	\$0	\$41,223	\$0	\$0	\$0	\$41,223	\$0	\$123,669	66
ontract # 007534	Round Hill Branch	13	Buncombe	KCI Associates of NC	\$0	\$0	\$16,145	\$0	\$0	\$0	\$16,145	\$0	\$32,290	67
ontract #7527	Sandy Branch	8	Chatham	Wildlands Engineering, Inc.	\$0	\$0	\$26,600	\$0	\$0	\$0	\$26,600	\$0	\$53,200	68
ontract #7425	Sassarixa Swamp	4	Johnston	Wildlands Engineering, Inc.	\$0	\$0	\$80,901	\$0	\$0	\$0	\$80,901	\$0	\$161,803	69
ontract #007189	Seniard Creek	14	Henderson	EW Solutions, LLC	\$0	\$0	\$30,000	\$0	\$0	\$0	\$30,000	\$0	\$60,000	70
ontract #007190	Shake Rag Branch	13	Madison	Wildlands Engineering, Inc.	\$0	\$0	\$46,469	\$0	\$0	\$0	\$46,469	\$0	\$92,938	71
ontract #7515	Shaws Run	6	Columbus	Restoration Systems, LLC	\$0	\$0	\$15,180	\$0	\$0	\$0	\$15,180	\$0	\$30,360	72
ontract #0303-01	Six Runs	3	Sampson	Environmental Banc & Exchange, LLC	\$263,710	\$0	\$131,855	\$0	\$0	\$0	\$52,742	\$0	\$448,307	73
ontract #7525	Slingshot	7	Rockingham	Restoration Systems, LLC	\$0	\$0	\$25,789	\$0	\$0	\$0	\$25,789	\$0	\$51,577	74
ontract #7606	Sliver Moon II	2	Craven	Restoration Systems, LLC	\$0	\$0	\$44,250	\$0	\$0	\$0	\$17,700	\$0	\$61,950	75
ontract #007183	Stewarts Creek Tributaries	11	Surry	Ecosystem Planning and Restoration, LLC	\$0	\$0	\$62,365	\$0	\$0	\$0	\$62,365	\$0	\$124,730	76
ontract #006830	Stony Fork	4	Johnston	KCI Associates of NC	\$0	\$0	\$39,747	\$0	\$0	\$0	\$39,747	\$0	\$79,493	77
ontract #7745	Strawberry Hill	4	Johnston	EBX Neuse I, LLC (RES)	\$0	\$0	\$41,495	\$0	\$0	\$0	\$41,495	\$0	\$82,989	78
ontract #006746	Tar River Headwater Wetlands	5	Person	Mogensen Mitigation, Inc.	\$0	\$0	\$0	\$30,500	\$0	\$0	\$0	\$0	\$30,500	79
ontract # 0301-02	Tiger Falls	12	Cleveland	Restoration Systems, LLC	\$903,770	\$0	\$0	\$645,550	\$258,220	\$0	\$129,110	\$0	\$1,936,650	80
ontract #007535	UT to Rush Fork	14	Haywood	Michael Baker Engineering, Inc	\$0	\$0	\$20,820	\$0	\$0	\$0	\$20,820	\$0	\$41,640	81
ontract #200104-01	Valle Crucis Site	11	Watauga	Restoration Systems, LLC	\$284,678	\$284,678	\$189,785	\$189,785	\$0	\$0	\$94,893	\$0	\$1,043,819	82
ontract #005999	Vile Creek	11	Alleghany	Wildlands Engineering, Inc.	\$0	\$0	\$168,450	\$0	\$0	\$0	\$0	\$0	\$168,450	83
ontract #007188	Warren Wilson College	13	Buncombe	Restoration Systems, LLC	\$0	\$0	\$72,086	\$0	\$0	\$0	\$72,086	\$0	\$144,172	84
ontract #007182	Whittier Creek	11	Surry	Michael Baker Engineering, Inc	\$0	\$0	\$17,880	\$0	\$0	\$0	\$17,880	\$0	\$35,760	85
ontract #7874-01	Yarbro Site	12	Lincoln	KCI Technologies, Inc.	\$0	\$0	\$603,006	\$402,004	\$402,004	\$0	\$201,002	\$0	\$1,608,016	86
		Subtotal	Full Delive	ry - Current Contracts	\$4,554,515	\$1,751,825	\$7,364,581	\$5,711,750	\$2,819,452	\$0	\$5,572,540	\$903,859	\$28,678,523	ı

# **Full Delivery Contracts (page 4)**

		SFY 20	23 / 24			SFY 20	24 / 25		
Full Delivery - Payments for New Contracts to be Awarded SFY 2023 / 24 / SFY 2024 / 25 (Includes Bank Credit Purchases)					Quarter #8	Total			
Subtotal Full Delivery - Payments for New Contracts	\$385,000	\$130,000	\$1,095,000	\$1,295,000	\$1,617,000	\$3,241,000	\$4,599,000	\$7,364,000	\$19,726,000

		SFY 20	23 / 24			SFY 20	24 / 25		
Full Delivery Total	Quarter #1	Quarter #2	Quarter #3	Quarter #4	Quarter #5	Quarter #6	Quarter #7	Quarter #8	Total
	\$4 030 515	¢1 991 925	\$9.450.591	\$7 006 75 <b>0</b>	\$4.436.452	\$2 241 000	\$10 171 5 <i>1</i> 0	\$9.267.950	\$48,404,523
	\$4,939,515	\$1,881,825	\$8,459,581	\$7,006,750	\$4,436,452	\$3,241,000	\$10,171,540	\$8,267,859	,

# Monitoring / Maintenance, Repair and Equipment Contracts

Monitoring<sup>5</sup>

						SFY 20	23 / 24			SFY 20	24 / 25			_
Monitoring - Current	Contracts				Quarter #1	Quarter #2	Quarter #3	Quarter #4	Quarter #5	Quarter #6	Quarter #7	Quarter #8	Total	
Contract Number	Site Name	Division	County	Consultant										
Contract #7683	Mud Lick Creek	8	Chatham	Axiom Environmental	\$4,133	\$0	\$4,133	\$0	\$0	\$4,133	\$8,267	\$0	\$20,667	87
Contract #MLC-20210430	Mud Lick Creek	8	Chatham	Michael Baker International	\$1,999	\$0	\$1,999	\$0	\$1,999	\$0	\$1,999	\$2,998	\$10,993	88
Contract #006617	Crooked Creek II	10	Union	Wildlands Engineering, Inc.	\$27,638	\$0	\$0	\$0	\$0	\$0	\$0	\$0	\$27,638	89
Contract #006844	Little Pine III	11	Alleghany	Wildlands Engineering, Inc.	\$16,867	\$0	\$0	\$0	\$0	\$0	\$0	\$0	\$16,867	90
Contract #004661	Big Harris	12	Cleveland	Western Carolina Univ.	\$5,000	\$12,000	\$8,000	\$8,000	\$8,000	\$8,000	\$0	\$0	\$49,000	9
Contract #LP082819	Little Pine II	11	Alleghany	Equinox	\$0	\$0	\$8,000	\$0	\$0	\$0	\$8,000	\$0	\$16,000	92
Contract #WBRR010521	UT West Branch Rocky River	10	Mecklenburg	Environmental Banc & Exchange, LLC	\$0	\$0	\$7,500	\$0	\$0	\$0	\$7,500	\$0	\$15,000	93
DIT Tracking# 200729-000 RFQ 16-4237377656	DMA Development	Multiple	Statewide	Timmons	\$178,080	\$0	\$0	\$0	\$0	\$0	\$0	\$0	\$178,080	94
ITS-400774-000 Renewal 2	Property Data GIS COGO & DB updates	Multiple	Statewide	Timmons	\$9,371	\$9,371	\$9,371	\$9,371	\$0	\$0	\$0	\$0	\$37,485	5 95
		Subtota	al Monitorir	ng - Current Contracts	\$243,088	\$21,371	\$39,003	\$17,371	\$9,999	\$12,133	\$25,765	\$2,998	\$371,730	,

						SFY 20	23 / 24			SFY 20	24 / 25		
Monitoring - New Co	ntracts to be awa	arded SFY 2023	3 / 24 / SFY	2024 / 25	Quarter #1	Quarter #2	Quarter #3	Quarter #4	Quarter #5	Quarter #6	Quarter #7	Quarter #8	Total
Millstone Monitoring <sup>2</sup>					\$0	\$0	\$0	\$0	\$0	\$0	\$6,000	\$0	\$6,000
Research / Development <sup>6</sup>	Statewide	Multiple	Statewide	Undetermined	\$60,000	\$60,000	\$60,000	\$60,000	\$60,000	\$60,000	\$60,000	\$60,000	\$480,000
OcuMap <sup>7</sup>	Statewide	Multiple	Statewide	Reality IMT	\$0	\$0	\$0	\$2,500	\$0	\$0	\$0	\$2,400	\$4,900
DMA Data Portal	Statewide	Multiple	Statewide	Timmons	\$25,000	\$25,000	\$25,000		\$0	\$0	\$0	\$0	\$75,000
Monitoring Application and CRM database <sup>8</sup>	Statewide	Multiple	Statewide	Undetermined	\$50,000	\$50,000	\$50,000	\$50,000	\$50,000	\$50,000	\$50,000	\$50,000	\$400,000
Property Data GIS COGO & DB updates	GIS work	Multiple		Timmons	\$50,000 \$7,000	\$7,000	\$50,000			\$6,000	\$6,000		\$52,000
		Suk	ototal Mon	toring- New Contracts	\$142,000	\$142,000	\$142,000	\$119,500	\$116,000	\$116,000	\$122,000	\$118,400	\$1,017,900

		SFY 20	)23 / 24			SFY 20	24 / 25		
Monitoring - Total	Quarter #1	Quarter #2	Quarter #3	Quarter #4	Quarter #5	Quarter #6	Quarter #7	Quarter #8	Total
					_				
	\$385,088	\$163,371	\$181,003	\$136,871	\$125,999	\$128,133	\$147,765	\$121,398	\$1,389,630

### Monitoring / Maintenance, Repair and Equipment Contracts (page 2)

#### **Maintenance, Repair and Equipment**

_						SFY 20	23 / 24			SFY 20	024 / 25			_
Maintenance, Repa	ir and Equipment - Curre	ent Conti	racts		Quarter #1	Quarter #2	Quarter #3	Quarter #4	Quarter #5	Quarter #6	Quarter #7	Quarter #8	Total	1
Contract Number	Site Name	Division	County	Consultant										1
Contract LPC-20211029	Little Pine II - Invasives	11	Alleghany	Equinox	\$840	\$0	\$420	\$0	\$840	\$0	\$420	\$0	\$2,520	)
Contract WBRR4769	UT West Branch Rocky River- Invasives	10	Mecklenburg	Davey Resource Group, Inc	\$8,232	\$0	\$5,488	\$0	\$5,488	\$0	\$2,744	\$0	\$21,952	2
Contract CC-20200730	Crooked Creek II - Invasives	10	Union	Michael Baker Engineering, Inc.	\$3,980	\$0	\$0	\$0	\$0	\$0	\$0	\$0	\$3,980	D
	Maintenance, Repair and	d Equipm	nent - Curre	ent Contracts Subtotal	\$13,052	\$0	\$5,908	\$0	\$6,328	\$0	\$3,164	\$0	\$28,452	<u>,</u>

						SFY 20	23 / 24			SFY 20	24 / 25		
Maintenance, Repa	aintenance, Repair and Equipment - New Contracts to be awarded <sup>3</sup>			arded <sup>3</sup>	Quarter #1	Quarter #2	Quarter #3	Quarter #4	Quarter #5	Quarter #6	Quarter #7	Quarter #8	Total
Maintenance Various	Multiple	Multiple	various	TBD	\$8,000	\$8,000	\$8,000	\$8,000	\$8,000	\$8,000	\$8,000	\$8,000	\$64,000
Repair Various	Multiple	Multiple	various	TBD	\$0	\$0	\$150,000	\$0	\$0	\$0	\$150,000	\$0	\$300,000
Gauges and Equipment <sup>4</sup>	Multiple	Multiple	various	TBD	\$6,000	\$2,500	\$1,500	\$8,500	\$1,500	\$2,500	\$1,500	\$2,500	\$26,500
	Maintenance,	Repair and Equi	pment - No	ew Contracts Subtotal	\$14,000	\$10,500	\$159,500	\$16,500	\$9,500	\$10,500	\$159,500	\$10,500	\$390,500

		SFY 20	23 / 24			SFY 20	24 / 25		
Maintenance, Repair and Equipment - Total	Quarter #1	Quarter #2	Quarter #3	Quarter #4	Quarter #5	Quarter #6	Quarter #7	Quarter #8	Total
	¢27.052	\$10,500	<b>\$165,408</b>	\$16,500	\$15,828	\$10,500	\$162,664	\$10.500	\$418,952
	\$27,052	\$10,500	\$165,408	\$16,500	\$15,828	\$10,500	\$162,664	\$10,500	\$418,952

		SFY 20	23 / 24			SFY 20	24 / 25		
Monitoring / Maintenance, Repair and Equipment - Total	Quarter #1	Quarter #2	Quarter #3	Quarter #4	Quarter #5	Quarter #6	Quarter #7	Quarter #8	Total
	\$412,140	\$173,871	\$346,411	<b>\$153,371</b>	\$141,827	\$138,633	\$310,429	\$131,898	\$1,808,582

<sup>&</sup>lt;sup>1</sup>Includes any new or remaining DBB acquisitions and/or property work.

2023 - 2024 DMS Biennial Budget 10 of 13 3/1/2023

<sup>&</sup>lt;sup>2</sup>New Monitoring is based on projects currently in design or construction.

<sup>&</sup>lt;sup>3</sup>Based on current and historical expected maintenance and repair cost data

<sup>&</sup>lt;sup>4</sup>Equipment costs based on maintenance required for existing gauges

<sup>&</sup>lt;sup>6</sup>Research and monitoring projects are currently be developed to address the ability to detect changes in water quality parameters within the 7 year monitoring period. Projects currently in development include:

A-Efficacy of detecting changes in surface water temperature changes pre and post restoration.

B-Predicting pre and post restoration changes in nutrient loading by coupling water quality and quantity models that have been calibrated with measured pre and post construction data.

C-Evaluating the ecological effect of pond removal in restoration when ponds are sinks or sources.

D-develop and build WQ database for more efficient data housing and analysis. Also must have product to treack WQ trends as part of climate change actions required by the department.

<sup>&</sup>lt;sup>7</sup>OcuMap is a cloud-based 360-degree geovideo mapping platform.

<sup>&</sup>lt;sup>8</sup>Develop tool to to standardize mitigation reports and present the data in an immersive and interactive fashion, using GIS, drones and 360 video. Result in reduction in file storage, reduced staff time for file review and field visits, reduction in regulatory site visits, expedited credit release/closeout and improve consistency of regulatory valuation.

### **Summary of Long-Term Management Costs**

DMS Biennial Budget State Fiscal Years (SFY) 2023 / 24 and 2024 / 25

		SFY 20	23 / 24			SFY 20	24 / 25		
	Quarter #1	Quarter #2	Quarter #3	Quarter #4	Quarter #5	Quarter #6	Quarter #7	Quarter #8	Total
L-T Management	\$252,000	\$252,000	\$252,000	\$350,000	\$252,000	\$252,000	\$252,000	\$355,000	\$ 2,217,000

#### NOTES:

The budget is based on the number of projects currently in long-term management, the number of projects (approximately 50) that are expected to be closed out and transferred into long-term management in SFY 2023 / 24 and SFY 2024 / 25, and the Standard Operation Procedures agreed to by NCDEQ and NCDOT. Includes Long-Term Manager salary (37.5%), administration, legal and project monitoring cost.

## **NCDOT ILF Projects Entering Long-term Management in 2023**

DMS#	Fund	Site Name	County	Area (ac)	Perimeter (If)
100127	2984	Morgan Branch	Buncombe	38.25	41,348
100136	2984	Yarbro Site	Lincoln	33.06	17,255
100151	2984	Middendorf	Anson	73.08	42,995
100170	2984	Six Runs	Sampson	30.94	14,427
100171	2984	Bridgefork Dairy	Cleveland	42.92	23,676
100172	2984	Tiger Falls	Cleveland	35.99	19,303
100175	2984	Cornbread Valley	Macon	18.37	18,551
100196	2984	Cow Branch	Columbus	34.40	7,430
100203	2984	Falcon	Macon	19.00	15,600
100204	2984	Haunted Creek	Macon	12.79	4,755
100205	2984	Valle Crucis	Watauga	13.28	10,867
100206	2984	Oakley's Bend	Person	47.39	12,751
94687	2984	Crooked Creek #2	Union	54.94	8,948
100647	2984	Cow Tail	Columbus	59.60	9,599
92762	2984	Clarks Creek	Montogmery	24.70	17,847
100649	2984	Bowsers Branch	Cumberland	25.00	10,867
100648	2984	Kinlaw	Cumberland	29.00	9,750

TOTAL 592.71 285,971

### **CFR Planning Framework**

Watershed Planning budgets traditionally focus on finding adequate, cost effective mitigation projects that will provide the optimal environmental returns for the state's mitigation investments. The 2023/2025 biennial budget includes funding to finalize and utilize the updated River Basin Restoration Priority (RBRP) plans. The Division has improved its River Basin Restoration Priority (RBRP) processes to realize cost efficiencies and to improve the utility of planing products. The updated process emphasizes functional analyses at variable spatial scales and data will be used to further support LWP updates and develop new watershed plans within high impact Service Areas based upon TIP prioritization.

Current Watershed Plans		SFY 20	23 / 24			SFY 2	024 / 25		
(active contracts)*	Quarter #1	Quarter #2	Quarter #3	Quarter #4	Quarter #5	Quarter #6	Quarter #7	Quarter #8	Total
Watersheds	\$0	\$0	\$0	\$0	\$0	\$0	\$0	\$0	\$0
Subtotal - Project Development Current Contracts Projected Cost		\$0	\$0	\$0	\$0	\$0	\$0	\$0	\$0

Project Development - New Contracts	SFY 2023 / 24				SFY 2024 / 25				
Projected Cost	Quarter #1	Quarter #2	Quarter #3	Quarter #4	Quarter #5	Quarter #6	Quarter #7	Quarter #8	Total
RBRP and existing LWP updates	\$0	\$60,000	\$60,000	\$60,000	\$60,000	\$60,000	\$60,000	\$60,000	\$420,000
Establish new Watershed Plans	\$0	\$0	\$0	\$70,000	\$120,000	\$170,000	\$180,000	\$160,000	\$700,000
Develop Statewide Dataset (Hydrology, Pop/Development Projections or Natural Resource)	\$0	\$20,000	\$30,000	\$30,000	\$30,000	\$30,000	\$30,000	\$30,000	\$200,000
Subtotal - Project Development - New Contracts	\$0	\$80,000	\$90,000	\$160,000	\$210,000	\$260,000	\$270,000	\$250,000	\$1,320,000

	SFY 2023 / 24				SFY 2024 / 25				
CFR Planning Framework - TOTAL	Quarter #1	Quarter #2	Quarter #3	Quarter #4	Quarter #5	Quarter #6	Quarter #7	Quarter #8	Total
	\$0	\$80,000	\$90,000	\$160,000	\$210,000	\$260,000	\$270,000	\$250,000	\$1,320,000



# SPOT April BOT Update

Strategic Prioritization Office of Transportation (SPOT)

April 5, 2023

# Today's Topics

- Workgroup Update
- Update on Modal Allocation (Normalization) Discussions
- Upcoming Topics
- Questions & Open Discussion



Recent and Upcoming Activities

#### Recent Activities:

- In-Person Meeting: March 14
- Virtual Meeting: March 28

### **Upcoming Activities:**

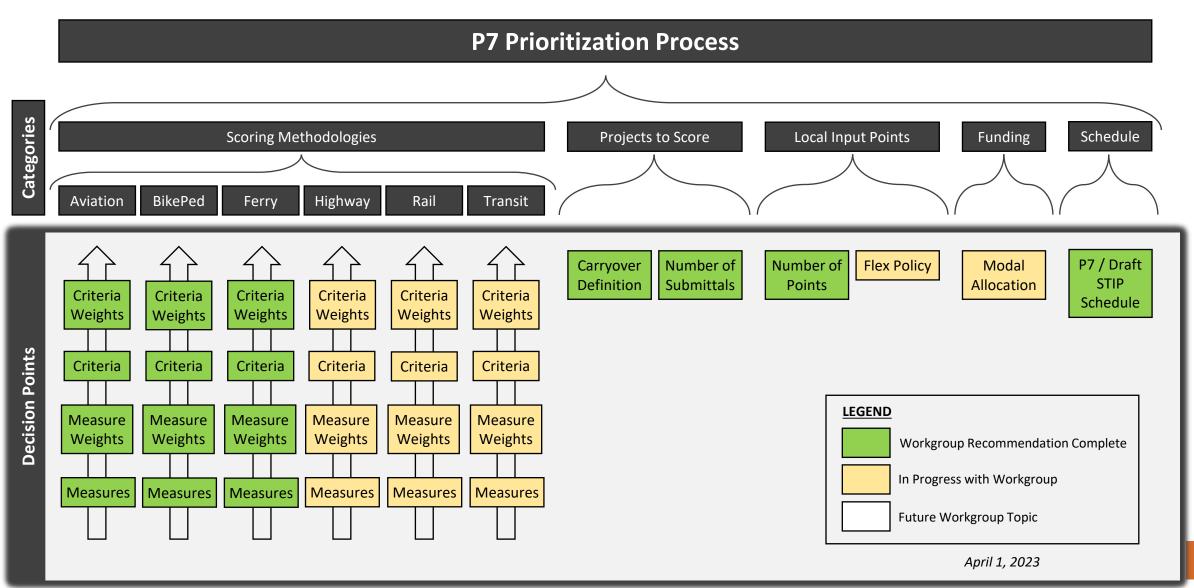
- In-Person Meeting: April 11
- Virtual Meeting: April 20
- In-Person Meeting: May 9



### Consensus Log

Decision Point / Topic  Date		Description of Consensus Decision / Notes	Prioritization Process Category	
Resiliency – Statewide Model Segment Analysis	1/24/23	Do not pursue for P7	Scoring - Highway	
Socio-Economic Analysis – IMD Equity and	1/24/23	Incorporate TDI into SPOT Online for testing;	Scoring - All	
Transportation	1/24/23	implementation TBD	Scoring - All	
Socio-Economic Analysis – Socio-Economic	1/24/23	Add new data sets	Scoring - All	
Geospatial Analysis	1/24/23	Add new data sets	Scoring - All	
Highway Criteria – Accessibility/Connectivity	1/24/23	Coordinate with Planning	Scoring - Highway	
Highway Criteria – Multimodal	1/24/23	Coordinate with Planning	Scoring - Highway	
Carryover Definition	1/24/23	Continue using P6 definition	Projects to Score	
Number of Submittals	1/24/23	Continue using P6 formula	Projects to Score	
Number of Local Input Points	1/24/23	Continue using P6 formula	Local Input Points	
TDI Implementation	2/14/23	Use only for testing in Highway and BikePed	Scoring - All	
Carryover of P6 Submittals	2/14/23	2 P6 submittals to be included with Carryovers	Projects to Score	
Ferry Scoring	2/14/23	Use P6 Methodology with updated SITs	Scoring - Ferry	
Aviation Scoring	2/14/23	Use P6 Methodology with updated SITs	Scoring - Aviation	
Economic Competitiveness Models	2/14/23	Continue TREDIS; explore the use of other outputs	Scoring - Highway	
Normalization / Modal Allocation	Underway	Consensus on 4/11	Funding	
Points of Interest	3/14/23	Do not pursue relative Points of Interest	Scoring - Bike/Ped	
Points of Interest	3/14/23	Continue with manual employment data entry	Scoring - Bike/Ped	
TDI Implementation	3/14/23	Use a two-mile buffer for highway projects	Scoring - Highway	
Bike and Ped Scoring	3/14/23	Utilize P6 Methodology	Scoring - Bike/Ped	
Transit Scoring	Underway	Continue discussion 4/11	Scoring - Transit	
Highway Scoring	Underway	Continue discussion 4/11	Scoring - Highway	
Flex Policy	Underway	Consensus on 4/11	Flex Polixy	

#### Consensus Graphic

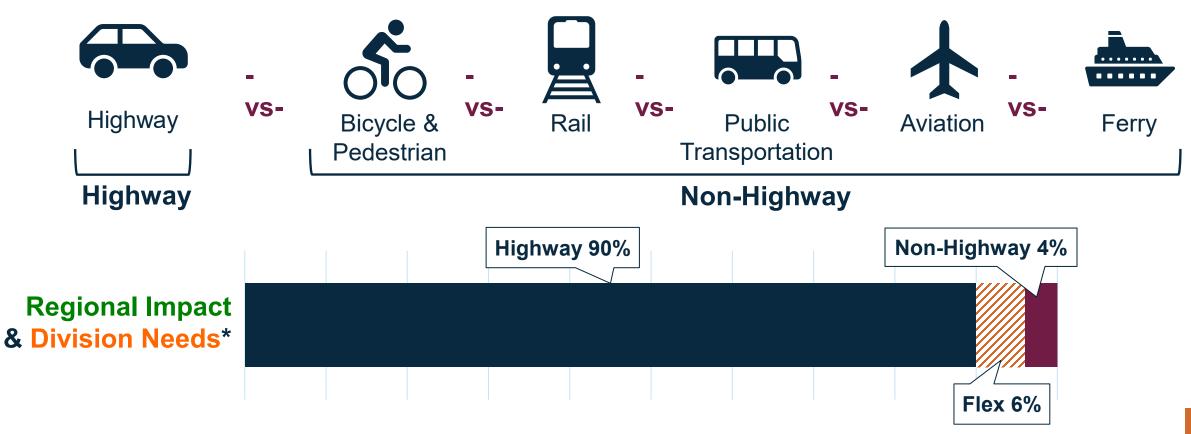


# Update on Modal Allocation Discussions

#### Modal Allocation

#### Background and Current Process

- Challenge: Intent of STI legislation is to fund best transportation projects, regardless
  of mode; but different criteria and weights are used in each mode
- Modal Allocation = Split of funds between Highway & Non -Highway Projects



\*Statewide Mobility – No modal allocation, competition based only on quantitative

#### **Modal Allocation**

Recap of Recent Workgroup Discussions and Next Steps

- Workgroup discussed the 4% minimum percentage for non -highway projects
  - Some advocated for 6% or greater while others expressed reservations
- The Workgroup was split on altering the 90% minimum percentage for highway projects
  - Some advocated for retaining given current needs and cost increases
  - Some advocated for lowering to address non -highway issues
- The Workgroup will have further discussions at the next in -person meeting (April 11)

# Upcoming Topics

#### **Upcoming Topics**

Upcoming Topics

- Modal Allocation
  - Finalizing in April
- Rail Modernization Scoring
  - Support new Specific Improvement Type (SIT)
- Transit Facilities
- Highway, Transit, and Rail scoring
  - Criteria
  - Weights
  - Measures



# Questions & Open Discussion

Strategic Prioritization Office of Transportation (SPOT) SPOT@ncdot.gov

# RESOLUTION FOR CHIEF JOHN D. PARRISH BRIDGE

**WHEREAS,** Former Police Chief John D. Parrish was born in Chowan County on Nov. 15, 1938 and he joined the Edenton Police Department on Dec. 3, 1961; and

**WHEREAS,** Parrish served the Edenton Police Department from 1961 until his retirement in 1988 for a total of 27 years of service. Parrish had many roles during his career, including serving as police chief for 20 years during his time with the town; and

**WHEREAS,** Parrish's service to the community extended beyond his time with the Edenton Police Department. He was also a Navy veteran, a member of the Edenton Lions Club, and instructor for various law enforcement training schools; and

**WHEREAS,** Parrish's efforts were recognized by the Town of Edenton and his fellow officers when he was awarded the "Outstanding Leadership and Dedication to the Edenton Police Department as Chief" in 1974 and named "Law Enforcement Officer of the Year" in 1983; and

WHEREAS, the Town of Edenton and Parrish's family wish to honor Parrish's service; and

**WHEREAS,** that the Town of Edenton's Mayor and Town Council support naming a bridge in honor of Parrish.

#### NOW, THEREFORE, BE IT RESOLVED:

That the North Carolina Board of Transportation names the bridge on NC 17 Business (West Queen Street) that crosses Pembroke Creek in Edenton the *Chief John D Parrish Bridge*.

That appropriate signs will be erected at a suitable time.

Adopted this the 6<sup>th</sup> day of April 2023 by the North Carolina Board of Transportation.

muchael S. Fox

# RESOLUTION FOR FIREMAN HENRY SMITH BRIDGE

WHEREAS, Benjamin Henry Smith was born Aug. 15, 1915, in Rocky Mount, N.C.; and

**WHEREAS,** Smith served as a volunteer fireman with the Edenton Fire Department and was the state license examiner; and

**WHEREAS,** on Nov. 27, 1947, while returning to the Edenton Fire Department after responding to a fire, Smith was killed instantly in a traffic crash; and

**WHEREAS,** the Chowan County Emergency Responder Memorial Committee has requested that the Edenton Town Council support the proposed dedication in honor and memory of Smith; and

**WHEREAS**, the Edenton Town Council agrees with the committee that such recognition is deserved; and

**WHEREAS,** the Town of Edenton respectfully supports the request that a bridge be dedicated in honor and memory of Smith.

#### NOW, THEREFORE, BE IT RESOLVED:

That the North Carolina Board of Transportation names the bridge on NC 17 Business (West Queen Street) that crosses Filberts Creek in Edenton the *Fireman Henry Smith Bridge*.

That appropriate signs will be erected at a suitable time.

Adopted this the 6<sup>th</sup> day of April 2023 by the North Carolina Board of Transportation.

muchael 5. Fox

# RESOLUTION FOR CAROLINA NIVERSITY NATIONAL CHAMPIONS

WHEREAS, the North Carolina State University women's cross country team was awarded its second NCAA team title on Nov. 19, 2022; and

WHEREAS, two of the Wolfpack's top finishers earned All-America honors; and

WHEREAS, the Wolfpack finished with three runners in the top 15 out of more than 250 runners in the championship; and

WHEREAS, this is the fourth national championship won by the Wolfpack women's cross country team, including the team's 1979 and 1980 Association of Intercollegiate Athletics for Women championships (pre-NCAA titles); and

WHEREAS, this championship meets the criteria to obtain championship signs.

NOW, THEREFORE, BE IT RESOLVED:

That the North Carolina Board of Transportation congratulates Coach Laurie Henes and honors the NC State 2022 Women's Cross Country National Champions.

That appropriate signs will be erected at a suitable time.

Adopted this the 6th day of April 2023 by the North Carolina Board of Transportation.

muchael S. tox

# [ransporta] EPARTMEN

# DR. DOCK J JORDAN AND CARRIE THOMAS JORDAN HIGHWAY

**WHEREAS,** Dock Jackson Jordan (1866-1943) served North Carolina Central University for more than 27 years as its first professor of history and founding chairman of the university's history department; and

WHEREAS, Jordan started the first "colored" summer schools in Durham County and taught English and government; and

**WHEREAS,** he previously served as dean at North Carolina Agricultural and Technical State University, where he also directed the National Teachers Training School, conducting training workshops for black educators throughout the United States; and

**WHEREAS,** Jordan worked with W.E.B. Du Bois and Carter G. Woodson for the advancement of African-American education and served as president of Edward Waters University and Kittrell College; and

**WHEREAS,** Jordan stood against white supremacy at the turn of 20th century, in an era where lynching and terrorism of black people was common; his actions resulted in retribution from government officials and agencies; and

**WHEREAS,** Jordan was a lawyer who earned bachelor's, master's and law degrees from Allen University in Columbia, S.C.; later in life, he also earned bachelor's and master's degrees from Columbia University; and

WHEREAS, Jordan's wife, Carrie Thomas Jordan (1870-1968), served as supervisor of black public schools in Durham, N.C., between 1923 and 1926. Jordan discovered a system with inadequate facilities, and she raised funds through community rallies and food sales to construct 12 new schools for African-American children, including the Russell School, which is the only Rosenwald school still remaining in Durham; and

**WHEREAS,** though black children had been relegated to a curriculum which taught them cooking, farming and sewing, Carrie Thomas Jordan rewrote the curriculum, using textbooks from white schools to focus on spelling, geography and nature; and

**WHEREAS,** from 1923 until 1926, Jordan was a "Jeanes supervisor," mentoring and supporting rural schoolteachers in Durham, under the auspices of the Jeanes Foundation; and

**WHEREAS,** Jordan was a speaker in 1902 at the Negro Young People's Christian and Educational Congress in Atlanta, where she advocated for the establishment of vocational training courses in the South to help African-American youth improve their employment opportunities; and

**WHEREAS,** the Jordans were distinguished by their commitment to political advocacy, social justice, civil rights and service to mankind. Their life's work was impactful, historic and transformational; and

**WHEREAS,** that in appreciation for their distinguished service to the citizens of North Carolina and Durham, the Durham City Council requests that a road be honorarily designated in their name.

#### NOW, THEREFORE, BE IT RESOLVED:

That the North Carolina Board of Transportation honorarily designates Fayetteville Street (SR 1118) from Lawson Street to Timothy Avenue in Durham as the *Dr. Dock J Jordan and Carrie Thomas Jordan Highway*.

That appropriate signs will be erected at a suitable time.

Adopted this the 6<sup>th</sup> day of April 2023 by the North Carolina Board of Transportation.

uncharl 5. Fox

#### **DMV COMMITTEE MEETING AGENDA**



# BOARD OF TRANSPORTATION APRIL 5<sup>TH</sup>, 2023

TIME: IMMEDIATELY AFTER THE WORK SESSION

LOCATION: ROOM 150

Members of the Board will participate in person or via Microsoft Teams.

Торіс	PRESENTER	Тіме
Welcome		
Call to Order		
Roll Call	Billy Clarke, Chair	5 Mins
Declaration of Quorum		
Approval of 12/1 Meeting Minutes		
Opening remarks, Introduction	Deputy Commissioner Tim Hayworth	3 Mins
DMV Virtual Training Section Update	Lethia Williams	30 Mins
Answer Questions	Lethia Williams	10 Mins
Other Discussion	Billy Clarke, Chair	10 Mins
Adjourn	Billy Clarke, Chair	1 Min

DMV Meeting Agenda April 5th, 2023



# NC DMV COMMITTEE MEETING MINUTES

MEETING CALLED BY	Billy Clarke
BOARD ATTENDEES	Melvin Mitchell, Pat Molamphy, Chuck McGrady, Meagan Phillips, Lisa Mathis, Tony Lathrop, Chairman Fox

#### **AGENDA TOPICS**

CALL TO ORDER     BILLY CLARKE	
DISCUSSION SUMMARY	Roll Call  Declaration of Quorum  Approval of previous meeting minutes. (May 4th Minutes, and September 7th Minutes)
ACTIONS TAKEN	Approval of previous minutes by Chuck McGrady, second by Pat Molamphy

# 2. DMV Peak Season Update Presentation Michael Newsome, Director of Driver Services Introduction of Jennifer Keel, Director of Vehicle Services PPT Presentation Overview of active DMV projects (Contact Center Automation, eCrash Replacement, Electronic Insurance Verification, Automated Hearing Solution, myDMV Portal to Paylt Platform) Paylt Platform) Overview of future DMV projects (Driver License Replacement, Mobile Driver License) ACTIONS TAKEN No actions taken

3. Final Words / Adjourn BILLY CLARKE	
DISCUSSION SUMMARY	<ul> <li>Meeting adjourned at 3:00 pm</li> <li>Motion to Adjourn by Pat Molamphy, second by Meagan Phillips</li> </ul>
ACTIONS TAKEN	No actions taken



# Virtual Training Section Update

Lethia Williams, Lead Instructor Virtual Training Section

5 April 2023

Connecting people, products and places safely and efficiently with customer focus, accountability and environmental sensitivity to enhance the economy and vitality of North Carolina

### **Virtual School Bus Class**

#### **History**

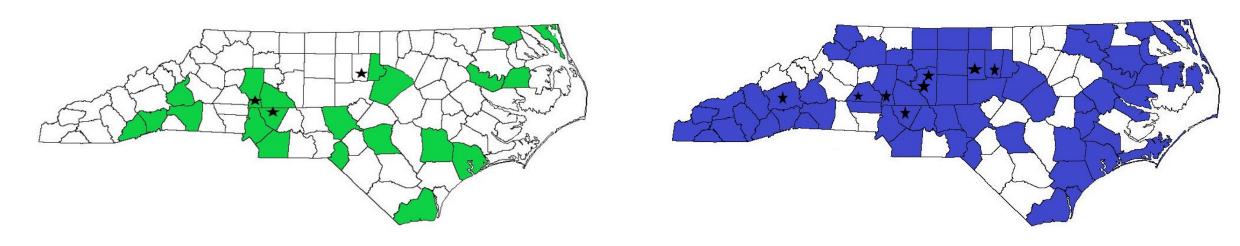
- ☐ Conceptualized in April of 2020
- Development began in June of 2020
- ☐ First pilot class was taught in September of 2020 (with Wake County Public Schools)
- ☐ Virtual Training Section was established in March of 2021
- ☐ The Virtual Bus Class was launched statewide in March of 2021



#### **Growth**

June 2021 --24 districts

December 2022 – 73 districts

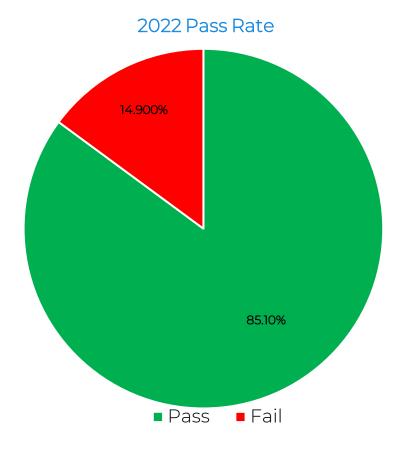




City School Systems

#### **Statistics 2022**

- ☐ 26 classes held
- ☐ 2321 students
- ☐ Pass Rate: 85.1%



#### What We Have Learned

#### **Successes**

- ☐ Almost tripled the school district participation ☐ Including 14 of the 15 largest school districts
- Revised curriculum to meet Entry Level Driver Training requirements (effective 7 Feb 2022)
- ☐ Highly Efficient
  - □5 Virtual Instructors trained roughly half as many drivers as 63 traditional
  - □Classes are currently approximately 50% of capacity


#### Challenges

- Internet infrastructure
  - ■Worked with school districts to establish hybrid classes
- Overwhelming administrative tasks
  - ■Added an Administrative Specialist to free Virtual Instructors for field work
- Access to technology
  - ☐ Worked with school districts to provide Chromebooks, etc. to students without access
- Resistance to change
  - Multiple information sessions to address concerns and show effectiveness

# Restricted Instruction Permit for Driver's Ed Instructors

#### **History**

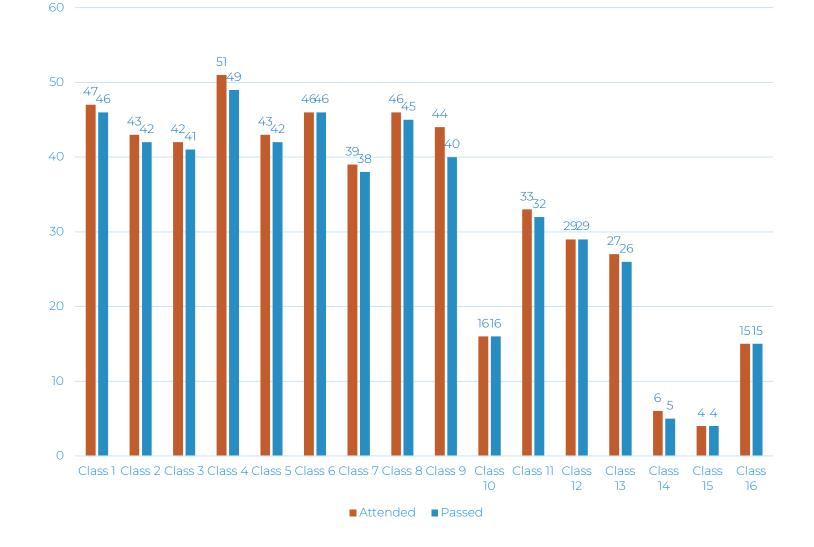
- NC General Statute change
  - ☐ Summer 2022 session
  - Allow Commercial Driver's Education Instructors to perform medical and vision screenings for Driver's Education students (under 18) and issue Restricted Instruction Permits
- Developed a virtual class to deliver training to instructors across the state
- ☐ Launched the training in September 2022
- □ Total of 16 classes offered through December 2022
- ☐ Transitioned class to asynchronous with a launch of March 2023



#### Commercial Eye Exam Class

#### **Statistics**

- 531 attended class
- 516 passed and been certified
- **9**7.1%



# Commercial Driver's Education Instructor Renewal Class

#### Development

- ☐ Commercial Driver's Education Instructors are required to have 64 hours of Continuing Education every 4 years
- ☐ Renewal Class provides 40 hours of credit
- ☐ Pilot class held October 10-14
  - 8 students-all completed and passed

- ☐ Three classes scheduled for 2023
  - ☐ April 17-21
  - □ July 17-21
  - October 16-20
- Offering monthly Continuing
  - Education classes
    - ☐ Small 1-2 hours each
    - ☐ Different topics each month
    - ☐ Planning to launch Summer/Fall 2023

# Commercial Driver's Education Instructor Initial Class

#### Development

- 80 Hour class required to become certified instructor
- 40 hours of classroom instruction and 40 hours of Behind the Wheel Instruction
- ☐ Traditionally taught fully in person
- ☐ Virtual option will replace the 40 hours of classroom instruction with a virtual class

- Working with SBTS, the curriculum for both In Person and Virtual revised and updated
- ☐ Initial pilot class March 20-24 in conjunction with SBTS District 1
  - □7 Virtual slots/7 in person slots
  - □Class full and closed
- ☐ Additional pilot class offered June 12-16
  - ■21 Virtual spots filled of 42 available
  - ■Week 2 BTW options in 6 locations across the state
    - Rocky Mount, Greensboro, Castle Hayne, Morganton, Greenville, Monroe

# Remote Testing Initiative

#### **Development**

- ☐ Current CDL testing for School Bus drivers is administered in person via paper tests
  - Each student can test 3 times
- Extremely inefficient
  - More than 1700 testing sessions (2022)
  - □DEPS 2-4 hours per session
- Potential for human error
  - ☐ Hand graded, scores are keyed into SADLS
- ☐ Requirements for testing are set by FMCSA

- ☐ Other states (California) have received permission from FMCSA to administer CDL testing remotely
  - ■Working with FMCSA to ensure our program will meet their requirements
- Evaluating numerous third-party testers to understand our options for remote testing and how we can deploy it

#### **Contact Us**

Lethia Williams

lbwilliamsl@ncdot.gov

910-214-8333

Tim Hayworth

tphayworth1@ncdot.gov

919-615-7005







in NCDOT



► NCDOTcommunications



(f) @NCDOT



ncdotcom



ncdot\_comm

Thank you!



# ECONOMIC DEVELOPMENT AND INTERGOVERNMENTAL RELATIONS (EDIR) COMMITTEE MEETING AGENDA

# BOARD OF TRANSPORTATION APRIL 5, 2023

TIME: IMMEDIATELY FOLLOWING THE WORK SESSION

**LOCATION: ROOM EIC** 

Members of the Board will participate in person or via Microsoft Teams.

Торіс	PRESENTER	Тіме
Welcome		
Call to Order		
Roll Call		
Declaration of Quorum	Brad Lail, Chair	5 mins
Approval of September 2022 & December 2022 Meeting Minutes		
Opening remarks		
TREDIS Update	Brian Wert, Strategic Prioritization Manager	20 mins
Project Ranger Update	Tim Anderson – Division Engineer, Division 13	20 mins
Q&A / Other Discussion	Brad Lail, Chair	10 mins
Adjourn	Brad Lail, Chair	5 mins



#### **ECONOMIC DEVELOPMENT AND INTERGOVERNMENTAL** RELATIONS (EDIR) COMMITTEE - MEETING MINUTES

LOCATION: Rm EIC / Microsoft TEAMS **DATE:** 09/07/22 **TIME:** 2:45PM Meeting

MEETING CALLED BY	Stephen Rosenburgh, Vice Chair
BOARD ATTENDEES	Andy Wells, Dirk Cody, Grady Hunt, Landon Zimmer, Merrie Jo Alcoke, Leo Daughtry

#### **AGENDA TOPICS**

	ALL, DECLARATION OF QUORUM, NON-CONFLICT STATEMENT AND CONSIDERATION OF THE INUTES – VICE CHAIR STEPHEN ROSENBURGH	
	Vice Chair Rosenburgh called the meeting to order at approximately 2:46pm on September 7, 2022. Vice Chair Rosenburgh confirmed committee members attendance through roll call and declared a quorum.	
DISCUSSION SUMMARY	Vice Chair Rosenburgh read the non-conflict/ethics statement and asked if there were any known conflicts or appearances of conflicts of interest.	
	Vice Chair Rosenburgh stated the meeting minutes were distributed prior to the meeting, and if there are no additions or corrections, the Vice Chair would accept a motion that the minutes from the May 4, 2022, meeting be approved as submitted.	
	Vice Chair Rosenburgh asked for a motion to approve the May 4, 2022, meeting minutes.	
ACTIONS TAKEN	Board Member Cody made a motion to approve the minutes and Board Member Wells provided the second. The May 4, 2022, minutes were approved unanimously.	
2. OPENING REMARKS – VIC	E CHAIR STEPHEN ROSENBURGH	
DISCUSSION SUMMARY	Vice Chair Rosenburgh welcomed everyone.	
ACTIONS TAKEN	NONE TAKEN	
3. NORTH CAROLINA PORTS	OVERVIEW – BRIAN CLARK, EXECUTIVE DIRECTOR OF NC PORTS	
	A presentation providing an overview of the North Carolina Ports was presented by Brian Clark, Executive Director of NC Ports.	
DISCUSSION SUMMARY	Highlights of the presentation included:	
	"Fast Facts" Overview and Financial Summary at Statewide level	
	<ul> <li>Two (2) deep water terminals and one (1) inland port serving the Carolinas</li> </ul>	



# ECONOMIC DEVELOPMENT AND INTERGOVERNMENTAL RELATIONS (EDIR) COMMITTEE - MEETING MINUTES

- 5,000+ container gate moves per week
- 300,000 TEU annually
- 4.39M tons of general cargo per year
- 1,000 ship calls annually
- Financial Summary FY 22
  - \$68M Annual Revenue
  - \$20M+ Annual Cash generation
  - \$3.7M Profit
  - 220 direct employees
- Overview of access, capacity, accommodations, services, etc. for each port Wilmington, Morehead City, and Charlotte
- NC Ports Rankings (2021 Container Port Performance Index)
  - #1 in North America for Ports under 500,000 TEUs annually
  - o #4 in North America
  - o #49 Globally (out of 370 ports)
- Discussed recent and upcoming expansions, improvements, and new technologies implemented
  - Container Yard Expansion Master Plan
  - South Gate Container Complex
  - Refrigerated Container Yard
- Provided details on the Wilmington Harbor Navigation Improvement Project
- Referenced several Cape Fear Industrial sites and NC Ports engagement in over 19 Statewide Economic Development projects in FY 22
- Provided details on recently announced projects
  - The two-Phase Cold Summit Development project announced in August 2021
  - Port City Logistics project announced in August 2022
- Goals moving forward
  - Continued growth of cargo volumes
  - Expand global coverage of vessel services
  - Engage and support state-wide economic development projects
  - Develop talent pipeline
  - Build the NC Ports brand

Q & A followed the presentation.



# ECONOMIC DEVELOPMENT AND INTERGOVERNMENTAL RELATIONS (EDIR) COMMITTEE - MEETING MINUTES

ACTIONS TAKEN	NONE TAKEN
4. ADJOURNMENT	
ACTIONS TAKEN	Vice Chair Rosenburgh asked for a motion to adjourn the September 7, 2022, meeting.  Board member Andy Wells made the motion to adjourn the meeting and Board member Dirk Cody provided the second. The meeting was adjourned unanimously.

Meeting adjourned at 3:32pm



#### **ECONOMIC DEVELOPMENT AND INTERGOVERNMENTAL** RELATIONS (EDIR) COMMITTEE - MEETING MINUTES

LOCATION: Microsoft TEAMS Meeting / **DATE:** 12/01/22 **TIME:** 2:15PM

Board Room

MEETING CALLED BY	Stephen Rosenburgh, Vice Chair
BOARD ATTENDEES	Merrie Jo Alcoke, Grady Hunt, Andy Wells, Landon Zimmer

#### **AGENDA TOPICS**

	ALL, DECLARATION OF QUORUM, NON-CONFLICT STATEMENT AND CONSIDERATION OF THE TING MINUTES – VICE CHAIR STEPHEN ROSENBURGH
DISCUSSION SUMMARY	Vice Chair Rosenburgh called the meeting to order at approximately 2:19pm on December 1, 2022. Vice Chair Rosenburgh confirmed committee members attendance through roll call and declared a quorum.
	Vice Chair Rosenburgh read the non-conflict/ethics statement and asked if there were any known conflicts or appearances of conflicts of interest.
	Vice Chair Rosenburgh stated the meeting minutes were distributed prior to the meeting, and if there are no additions or corrections, the Vice Chair would accept a motion that the minutes from the September 7, 2022, be approved as submitted.
ACTIONS TAKEN	Vice Chair Rosenburg asked for a motion to approve the September 7, 2022, meeting minutes. Board Member Wells made a motion to approve the minutes and Board Member Hunt provided the second.
	No Role Call for approval of September 7, 2022, meeting minutes. Will be included for approval in the April 2023 meeting.
2. OPENING REMARKS – VICE	CHAIR STEPHEN ROSENBURGH
DISCUSSION SUMMARY	Vice Chair Rosenburgh welcomed everyone and introduced presenters Mr. John Dillard and Mr. Norris Tolson
ACTIONS TAKEN	None taken
3. PRESENTATION(S) – CCX (ROCKY MOUNT INTERMODAL FACILITY) UPDATE: JOHN DILLARD, RESIDENT VP STATE GOVERNMENT AFFAIRS – CSX AND NORRIS TOLSON, CEO AND PRESIDENT – CAROLINA GATEWAYS PARTNERSHIP	
DISCUSSION SUMMARY	A presentation providing an update on the CCX Intermodal Facility in Rocky Mount was presented by Mr. John Dillard, Resident VP of State Government Affairs for CSX and Mr. Norris Tolson, CEO and President of the Carolina Gateways Partnership
	Highlights of the presentation(s) included:



# ECONOMIC DEVELOPMENT AND INTERGOVERNMENTAL RELATIONS (EDIR) COMMITTEE - MEETING MINUTES

#### **Brief CSX Company Overview**

- Company profile
  - 193 Years in Operation
  - o 20k employees
  - o 20k Route Mile Rail Network
    - 2.7M Internodal Units
- Business mix
  - o 66% Merchandise
  - o 18% Coal
  - 18% Intermodal
- Operations
  - Major Commodities
  - Select Sites
    - i.e. Kingsboro
  - Short Line partners
- Intermodal transportation
  - International and Domestic
  - 30+ terminals
    - Started out serving mid-west
    - Continue to focus on Core Triangle
  - Committed to sustainable operations

#### Why Rocky Mount?

- CCX is strategically located in core triangle on CSX network
- Perfectly positioned to reach 5M+ consumers within 120-mile radius
- Located five miles off I-95 and 60 miles NE of Raleigh metro via Interstate and freeways
- Provides convenient truck access to local and regional markets
- CSX CCX Advantage
  - Comprehensive supply chain solution
  - Truck competitive transit / seamless shipping experience
  - o Most sustainable US Class I Railroad
- Terminal Operations
  - Opened in Oct 2021 with state-of-the-art freight handling
  - Three wide-span cranes with 110k lift capacity
    - First cranes on network to be operated completely remotely
  - XGate in-gate kiosk, automated inspection, and mobile app
    - Have already extended gate hours (Open until midnight 7 days/week)
- New Developments
  - Steady improvements & gains
  - Continue to market opportunities that exist here
  - Economic Development opportunities in Eastern NC



# ECONOMIC DEVELOPMENT AND INTERGOVERNMENTAL RELATIONS (EDIR) COMMITTEE - MEETING MINUTES

	Carolina Gateway Partnership
	3-man team working 89 projects
	<ul> <li>49 of which with an active or extremely active status</li> </ul>
	<ul> <li>Anticipate close on site within 30 – 60 days for extremely</li> </ul>
	active projects
	NC is flush with potential projects, likely driven by EV vehicles
	<ul> <li>New projects in NC – considerable value of investment and large</li> </ul>
	employment generators
	Partnership has 4 main "economic engines" in eastern NC
	CCX is driving force
	<ul> <li>Drastic increase in inquires since CCX opened</li> </ul>
	Major factor in logistics negotiation
	Working with NC Ports to market NC Logistics Highway
	CCX drove this concept
	Shovel ready projects
	O Gliover ready projects
	Q & A followed the presentation(s).
	Q & A followed the presentation(s).
ACTIONS TAKEN	None taken
4. ADJOURNMENT	
	Quorum no longer existed as presentations ended so there was no motion to adjourn
ACTIONS TAKEN	the December 1, 2022, meeting.
ACTIONS TAKEN	
	No action taken

Meeting ended at 3:07pm



# **Project Ranger**

Project Status Update Tim Anderson, P.E., Division Engineer, Division 13

Connecting people, products and places safely and efficiently with customer focus, accountability and environmental sensitivity to enhance the economy and vitality of North Carolina

## Project Ranger HE-0001

#### **Economic Impacts**

#### Pratt and Whitney:

- Construct 1 Million square foot facility in Biltmore Park West
- Create 800 new jobs
  - o SUPPORTS 1,264 TOTAL DIRECT, INDIRECT, INDUCED JOBS
  - o \$74M IN NEW PAYROLL
  - o ANNUAL TAX IMPACTS: \$2.5M LOCAL |\$6.1M NC | \$23M US
- Invest \$650 million in real and business personal property
- Provide an average wage of \$68K annually (\$32.69 hourly).
- Aligns with Buncombe County 2025 Strategic Plan Goals for increasing average wages and total employment.

#### **Regional Impacts**

- Based on Pratt and Whitney's job creation plans, 800 out of the 800 proposed jobs qualify for the jobs incentive in the Buncombe County Economic Development Incentive Policy (greater than \$20.90 per hour, or \$43,472 per year).
- All 800 jobs exceed the 2020 "living wage" published by Just Economics (greater than \$15.50 per hour, or \$32,240 per year) for a full-time living-wage employee without health insurance.
- Community College is offering several technical courses, including CNC Machining 101, Machining Fundamentals, and a Certified Production Technician Program.
- On-site 20,000 square foot AB Tech training center dedicated to manufacturing technology.

#### **Partnership**

- Joint economic development effort between:
  - North Carolina Department of Commerce: economic development incentives (\$30M)
  - A-B Tech: customized training and training center
  - Golden Leaf Foundation: bridge infrastructure for access to NC 191
  - Biltmore Farms: land grant
  - Economic Development Coalition (EDC): project management
  - Community Betterment Foundation (CBF): grant administration
  - Buncombe County: economic development incentives
  - NCDOT
  - Appalachian Regional Commission (\$2.5 M for access Roadway)
  - US Economic Development Administration (\$2 M for access Roadway)
  - French Broad River MPO

# Pratt and Whitney Construction Status

7

#### Project Ranger

**Pratt and Whitney Asheville Plant** 



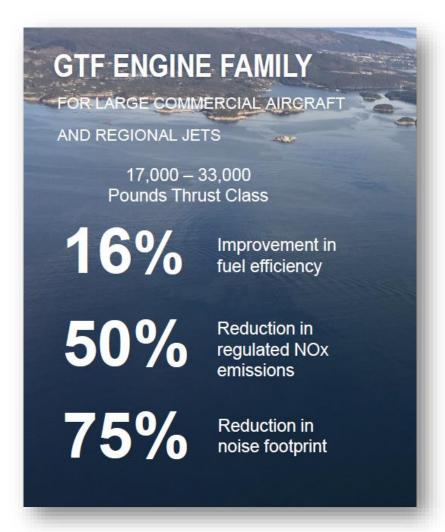
#### **Facility Status**

Pratt and Whitney:

- The first phase is 95% completed
- The company is currently installing and qualifying machinery across the site
- Production planned to start in May

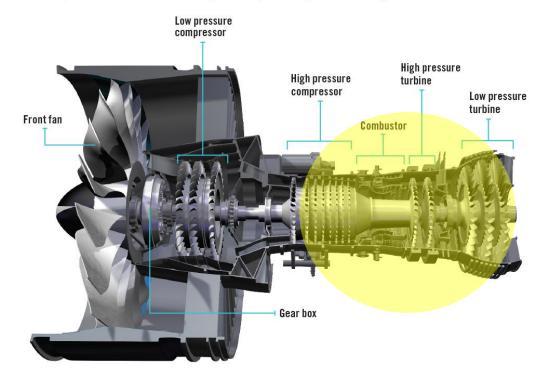
## Pratt and Whitney The Product

#### **Geared Turbofan (GTF) Engine**



#### **Pratt & Whitney geared turbofan**

A geared turbofan engine has a gearbox between the front fan and the shaft to the engine core, so that the speed of the front fan can be decoupled from the speed of the core. This way, the engine can safely drive a larger fan and push a larger volume of air, while the low-pressure compressor and turbine blades spin faster, boosting fuel efficiency.



Project Ranger

ncdot.gov

## The Challenge

Getting to the Site

#### **Site Constraints**

- Bordered by I-26
  - Currently in an active construction project (I-4700) to widen I-26 to 8 lanes
  - There is a mountain between I-26 and the Site
- Bordered by the French Broad River
  - Mountain River
  - Heavy Tourism Component
  - No bridge to the site from NC 191 at the beginning of the project
- Bordered by the Historic Biltmore Estate on the East
- Bordered by the Blue Ridge Parkway
  - National Treasure
  - Significant Right of Way
  - View Shed Protection Standards
  - No Commercial Access Allowed
  - County Overlay District to control development in the vicinity of the parkway





### **Connecting People Places and Products**

#### **Initial Site Access**

- Biltmore Farms constructed a bridge across the French Broad River and an access road to the site.
  - Golden Leaf Funds utilized for the bridge
  - Bridge constructed to accommodate a 4 lane roadway, pedestrian and bicycle infrastructure
- Bridge and roadway project began February 23, 2021
- Bridge and roadway were added to the State System during the March NCDOT Board Meeting.
- Total cost of the bridge was just under \$15M and the roadway portion was \$3.5M.







### **NCDOT's Project**

#### I-26 Access for the Site

- NCDOT committed to constructing an interchange project to provide a much needed East/West connection from I-26 to NC 191 and access to the site.
- The project consists of constructing an interchange on I-26, and approximately 0.5 miles of secondary road and sidewalk to complete the connection to NC 191 and connect the Pratt Whitney site to I-26.
- Initial construction budget of \$30M.
- Timeline for delivery is Fall of 2025

#### **I-26 Access Challenges**


- I-26 is currently being widened through this area.
- Bifurcated section of I-26 has very stringent environmental commitments as part of the permit for I-4700
- The Parkway Staff has a very focused mission and were included as part of the merger process.
- The only viable location for an interchange is mountainous, and initial reviews indicate substantial rock within the grading pattern.
- Material Cost Escalation
  - o We have pulled in Appalachian Resource Commission funding and we are seeking Economic Development Administration funding to help offset some of the material escalation costs.
  - Regularly researching value engineering options to defray costs and keep the project on schedule.
- Bat Moratorium





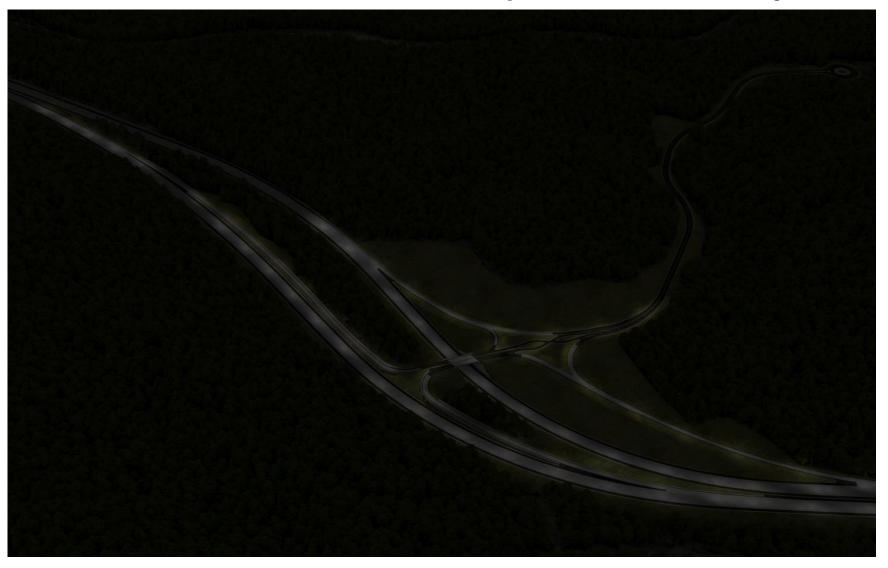
- Affected species: Northern Long-Eared Bat and Gray Bat
- Restricts tree clearing operations and night work
- Prohibited from clearing trees between March 14<sup>th</sup> and November 15th





Can you guess what is in the box?

**View Shed Visualizations Required for the Parkway** 



#### **View Shed Visualizations Required for the Parkway**



## **Design Options**

#### I-26 Access for the Site

• Several options were considered for the interchange design.







• Site constraints and recognition that the East side of the interstate will not develop (Historic Biltmore Estate) required a unique solution.



#### **Selection Benefits**

- Left lane entrance/exit on the westbound approach reduces the foot print of the project and keeps us within existing right of way beside the Biltmore Estate.
- NCDOT and FHWA collaborated on the left exits to ensure that the design met federal standards and the Interstate Access Request was approved.
- Diverging Diamond Interchange on the bridge reduces projected congestion and reduces the need for signalization to one intersection.
- Diverging Diamond design also increases the efficiency of the interchange.

#### **Current Status**

- We completed the merger process January 25, 2023.
  - The merger team was very diligent and completed merger in 18 months (typically 24 to 48 months).
    - Shout out to John Jamison, Unit Manager, Environmental Policy Unit, and his team with NCDOT and Donnie Brew, Preconstruction & Environment Engineer with FHWA.
    - Their work to keep all parties focused and at the table was instrumental in reducing merger time
- The design firm is working on 65% plans and focusing on strategic items on the project.
- An application for an individual permit for the project will be submitted by the end of the month, with anticipation of the permit by mid-summer.
- If the current plan for delivery is successful, It is anticipated the project will be completed by Fall of 2025.

#### **Special Appreciation**

- McCray Coates, P.E., Project Manager for the first part of this project.
- Brendan Merithew, P.E., Division Project Team Lead who is carrying the project to let.
- Nathan Moneyham, P.E., Division Construction Engineer for diligent work to reduce the impacts and keep the project on schedule.
- Merger Team for a fast turnaround with some very complex issues.
- Chief Chris People's office for supporting innovative approaches to delivery and strategy sessions.
- Donnie Brew FHWA
- John Jamison and his outstanding Environmental Policy Unit team.
- Tim Love, Buncombe County Manager's office for slide info.
- Tom Sri, with Raytheon for the aerial photo of the site.

## Questions?

Thank you!

### **Contact Us**

Tim Anderson, P.E., Division Engineer

twanderson@ncdot.gov

828-250-3000











NCDOTcommunications



ncdot\_comm



# **Economic Competitiveness in the Prioritization Process**

Strategic Prioritization Office of Transportation (SPOT)

April 5, 2023

#### **Today's Topics**

- Review of Highway Criteria and Weights
- Current Methodology
- Review of Economic Models
- Additional Tredis Outputs
- Questions & Open Discussion



## Review of Highway Criteria and Weights

#### **Highway Criteria and Weights**

**Legislative Context** 

Per § 136-189, scoring includes:

- Criteria:
  - Quantitative Criteria (data-driven) all funding categories
  - Qualitative Criteria/ Local Input- Regional and Division funding categories
- 0 to 100 scale
- Selection of projects in ranked order
- Workgroup flexibility in determining the methodology used to calculate criteria

Legislation lists the highway quantitative criteria names as:

Congestion	Benefit/Cost	Safety	Freight	Economic Competitiveness
Accessibility/ Connectivity	Multimodal	Lane Width	Shoulder Width	Pavement Score

#### **Highway Criteria and Weights**

**Historic Statewide Mobility Weights** 

Statewide Mobility (Out of 100 Pts)	P3.0	P4.0	P5.0	P6.0 Mobility	P6.0 Modernization
Congestion	30%	30%	30%	30%	10%
Benefit/Cost	30%	25%	25%	25%	
Safety	10%	15%	10%	10%	25%
Economic Competitiveness	10%	10%	10%	10%	
Freight		15%	25%	25%	25%
Multimodal	20%	5%			
Lane Width					10%
Shoulder Width					20%
Pavement Condition					10%

# **Current Methodology**

# **Highway Criteria - Economic Competitiveness**

**Purpose** – Measure the economic benefits the transportation project is expected to provide in economic activity Gross Domestic Product (GDP) and jobs over 10 years

		Statewide Mobility	Regional Impact	Division Need
CALCULATIONS	Score Equation	50% * [	% County Econ] + 50% * [% )	lobs]

		Description	Units	Data Source
MEASURES & DATA	[% County Econ]	% Change in county economy over 10 Years		TREDIS Economic Impact Model
	[% Jobs]	% Change in long term jobs	-	TREDIS Economic Impact Model

# Review of Economic Models

# **Models Advantages and Limitations**

### **TREDIS**

## • Model Advantages

- Capable of Economic Impact Assessment
- Capable of Benefit Cost Analysis
- Access available online and excel import enabled

### Model Limitations

- Economic impacts reported in aggregated sectors
- Due to model complexity can be perceived as a black box
- Moderately costly subscription service

# REMI TranSight

## Model Advantages

- Capable of Economic Impact Assessment
- Capable of producing outputs for Benefit Cost Analysis

### Model Limitations

- Economic impacts reported at highly aggregated sectors
- Due to model complexity can be perceived as a black box
- Very costly software rental or ownership service
- Access constricted to limited number of computers (no online platform available)

# **Models Advantages and Limitations**

### **IMPLAN**

## Model Advantages

- Capable of Economic Impact Assessment
- Leading provider of economic impact data and analytical software
- Relatively affordable subscription
- Access available online and excel import enabled
- Batch upload capable

### • Model Limitations

 Requires a TREDIS, REMI, or a separate model to be developed for benefit cost analyses for transportation projects

### RIMS II

## Model Advantages

- Capable of Economic Impact Assessment
- Affordable for analyses occurring in one region (\$275 to purchase multipliers in one region)
- Affordable for analyses pertaining to one sector (\$75 to purchase multipliers for each industry)

### Model Limitations

- Requires a TREDIS, REMI, or a separate model to be developed for benefit cost analyses
- Expensive for analyses that span multiple regions or industries

# **Summary Table**

Criteria / Software	REMI-TranSight	TREDIS	IMPLAN	RIMS II	AASHTO Redbook
Model Features					
Batch Processing for Multiple Projects		X	X		
Import From Excel		X	X		
Export to Excel	X	Χ	X		
Analysis Method Used					
Input - Output	X	Χ	X	X	
General Equilibrium	X				X
Benefit Cost Analysis	X	Χ			
Industry Aggregation / Economic Linkages					
Number Industries	70	536	546	372	
Geography Scale					
National dimension	X	Χ	X		
State(s)	X	Χ	X	X	
County(ies)	X	Χ	X	X	
Sub-county - Corridor/Zip Codes	Possible	Χ	Χ		
Regional geographic interaction	X	Partial	X		
<b>Economic Factors</b>					
Output (Sales and inventory change)	X	Χ	Χ	X	
Employment	X	Χ	X	X	X
Income	X	Χ	X	X	
Value Added	X	Χ	Χ	X	
Productivity Change	X	Χ	Χ		X
Fiscal Impacts	X	Χ	Χ	X	
Social Benefits	X	Χ	X		
Transportation Factors					
Performance: VHT, VMT, Speeds, Flow	X	Χ			Χ
Charges: tolls, fares, fuel prices, taxes	X	X			X
Operating costs	X	X			,
Accessibility / Connectivity	X	X			
Time Saved	X	X			X
Safety	X	X			X
Environmental Factors - Emission	X	X			,
Freight Flow	X	X			

# **Additional Tredis Outputs**

# What is NCDOT Doing Now?



## **Travel Model/Simulation:**

(Change in) VMT and VHT



## **TREDIS:**

% Change in County Economy, % Change in Long-Term Jobs



Mobility Projects (Roadway Widening, Intersection/Interchange Improvements, Access Management):

Statewide Mobility			Regional Impact	Division Needs		
30%	Congestion	20%	Benefit-Cost	15%	Benefit-Cost	
25%	Benefit-Cost	20%	Congestion	15%	Congestion	
25%	Freight	10%	Accessibility/Connectivity	10%	Safety	
10%	<b>Economic Competitiveness</b>	10%	Freight	5%	Accessibility/Connectivity	
10%	Safety	10%	Safety	5%	Freight	

# What Kinds of Metrics Can TREDIS Produce?



## **Benefit-Cost**

- Vehicle Operating Cost
- Business Time & Reliability
- Personal Time & Reliability
- Safety Cost
- Consumer Surplus (Induced Trips)
- Shipper/Logistics Costs
- Business Productivity (Market Access)
- Environmental (Emissions)
- BCA Ratios

# Financial Impact

- Tax Impacts
- Federal, State, Local
- Estimates of Revenue by Source

# **Economic Impact**

- Impacts from:
  - Construction
  - Long-Term Performance Gains
- Metrics: Business Output, Value Added, Jobs, Labor Income
- Impacts by Industry and Occupation
- Quality of Job Impacts

# Equity

- Baseline Conditions: Poverty, Income, Race & Ethnicity
- Coming Soon: Benefit/Impact Distribution by Region

To see sample reports: <u>Sample Reports | TREDIS</u> Additional guidance: <u>Technical Docs | TREDIS</u>

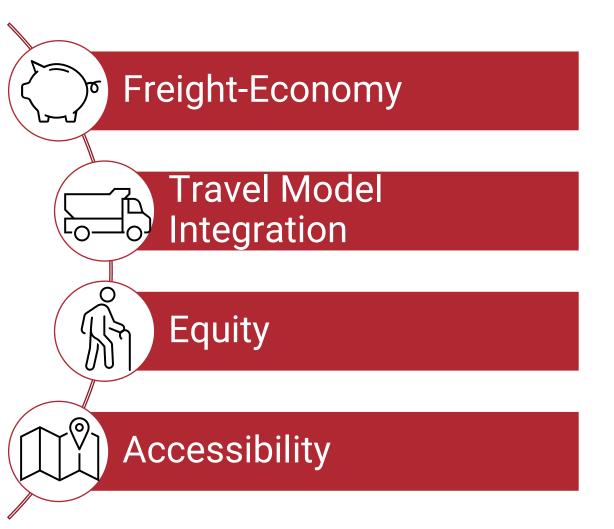
# What additional opportunities might exist for TREDIS & SPOT?



- Consider economic impacts not only on individual counties, but statewide or by district, to measure broader impacts on non-project area economy using multi-county regions or multiple region models.
- Leverage benefit-cost functionality, rather than conducting separate BCA outside TREDIS
  - Travel time savings, travel cost savings
  - Safety benefits
- Refine travel model inputs to capture changes in travel time reliability and congestion costs (%VMT in congestion, e.g., V/C>0.8), particularly for freight, which is critical to economic competitiveness
- Incorporate additional benefit categories not currently captured in SPOT, like environmental benefits
- Consider distributional/equity effects e.g., prioritizing areas with greater economic or social disadvantage
  - (Note: this may be addressed by other efforts inside NCDOT like the Transportation
     Disadvantage Index or the current accessibility project on which EBP and VHB are working now)

# Where is TREDIS developing in the future?





# **Development Path:**

- Offer further detail when capturing the regional economy and its interactions
  - With demographic populations
  - With other regions (explicit supply chain effects)
- Enhance accessibility options for capturing improved connectivity
- Support more natural translation of Travel Demand Models and data into TREDIS
- Show how project performance impacts sociodemographic populations of interest

# What's next?



From our experience, any process of refining prioritization should start with key questions, and then consider tools and data options.

Here are some example guiding questions:

- Has NCDOT heard from stakeholders that there are key dimensions or goals missing from SPOT? Unintended biases?
- Where are there opportunities to build efficiently on the existing model flow used by NCDOT to incrementally enhance coverage of key issues?
- Do potential new criteria add information that can help differentiate projects (rather than being very correlated with existing metrics)?
- Can TREDIS help facilitate other metric calculations using the data you are already providing it?

We'd love to discuss more – just let us know!



# **Questions & Open Discussion**

Strategic Prioritization Office of Transportation (SPOT)
SPOT@ncdot.gov

# PRATIMENT OF TRANSPORT

## FINANCE COMMITTEE MEETING AGENDA

# BOARD OF TRANSPORTATION APRIL 5, 2023

**TIME: 10:30AM** 

LOCATION: ROOM 150 (BOARD ROOM), RALEIGH, NC 27601

Members of the Board will participate in-person or via Microsoft Teams.

Торіс	Presenter	Тіме
Welcome Call to Order Roll Call Declaration of Quorum Approval of March 1, 2023 Meeting Minutes Opening remarks	Tony Lathrop, Chair	10:30am
Current Economic Conditions	Dr. Michael Walden, Distinguished Professor Emeritus at North Carolina State University and President of Walden Economic Consulting, LLC	10:35am
Financial Update	Stephanie King, CFO	10:55am
Consensus Revenue	Amna Cameron, Deputy Director - Office of Strategic Initiatives & Program Support	11:05am
Toll Credit Program Implementation	Leigh Wing, Assistant Director of Planning and Programming	11:15am
Adjourn		



DATE: March 1, 2023 TIME: 10:30 AM LOCATION: Rm 150 (Board Room) Raleigh

MEETING CALLED BY	Chair Tony Lathrop
BOARD ATTENDEES	Chair Tony Lathrop, Vice Chair Chuck McGrady, Grady Hunt, Andy Wells, Stephen Rosenburgh, Megan Phillips, and Leo Daughtry

### **AGENDA TOPICS**

Call to Order, Declaration of Quo Minutes – Chairman Tony Lathro	rum, Non-Conflict Statement and Approval of the November 2, 2022, Meeting
	Chair Lathrop called the meeting to order, conducted a roll call of members present, and declared a quorum was present.
DISCUSSION SUMMARY	Chair Lathrop read the non-conflict/ethics statement and asked if there were any known conflicts or appearances of conflicts of interest.
	Chair Lathrop stated the meeting minutes were distributed prior to the meeting, and if there are no additions or corrections, the Chair would accept a motion that the minutes from the November 2, 2022, meeting be approved as submitted.
	Chair Lathrop asked for a motion to approve the November 2, 2022, meeting minutes.
ACTIONS TAKEN	Board member Rosenburgh made the motion to approve the minutes and Daughtry provided the second.
	Chair Lathrop asked for a voice vote, and the November 2, 2022, minutes were approved unanimously.
2. STIFF Status – Treasurer Folwell	and Jeff Smith Co-CIO & Director of Fixed Income
	Treasurer Folwell briefly discussed the current standing of the State pension and the State Health Plan and touched on the STIF.
DISCUSSION CHIMMA DV	Mr. Smith then led the discussion on the STIF Status. As of January 31st, 2023, the Treasurer's office is currently managing \$51.1B in the STIF with a current annualized net cash return of 2.67%. The STIF is made up of US Treasuries, US Agencies, and Repurchase Agreements.
DISCUSSION SUMMARY	Mr. Smith pointed out that the current rate is not as high as one would expect due to investments still being held till maturity. As investments mature and funds are reinvested, we should most likely see an increase in returns.
	Mr. Smith also mentioned that because the STIF is short-term funds, the Treasurer's office adopts a more conservative approach in managing these funds.



ACTIONS TAKEN	NONE TAKEN
---------------	------------

### 3. FINANCIAL UPDATE - STEPHANIE KING, CFO

Mrs. King started discussing the revenues. Revenues are 3.9% lower than forecasted for the year. Motor Fuel Tax, Highway Use Tax, and DMV Fees are in alignment with forecast. NCDOT optimized FHWA billings, which will be realized in future periods due to receiving Obligational Authority in February.

FYTD expenditures are 11.3% less than forecast but nearly 22% higher as compared to SFY 22. Construction expenditures picked up in the last two months taking advantage of the mild weather; however, the largest variances remain in Construction (\$286M) & Maintenance (\$225M) due to material and labor issues. The largest variances in Maintenance are Mobility & Modernization and Bridge Program.

We continue to work with SAS and Ernst & Young on our forecast data to properly model current and future projects. We are transitioning away from the Short-Term Forecast implemented last year. Some challenges remain in predictive modeling with economic factors applied for the Long-Term modeling. DOT has transitioned to the Hybrid Modeling approach this month. The Hybrid Forecast leverages the best information from the Short-Term and Long-Term Forecasts to create a project-level forecast that best represents NCDOT's expectations for future payouts. As of February 2023, payout curves for 28 active projects were modified to create the Hybrid forecast using actual project specific payouts.

The biennial consensus revenue forecast for the Highway Fund and Trust Fund was released. Revised revenues align with the Apr 22 forecast, anticipating overcollections of 0.4% among the two funds. Total revenue for both funds is projected to rise from \$4.79B in FY23 to \$5.16B FY24 and \$5.64B in FY25. Under S.L. 2022-74, sales tax will help increase revenues by \$207M in FY23; \$419M in FY24 and \$643M in FY25. In addition, MFT and HUT collections are projected to grow in both years of the biennium. Also, DMV fees will increase in FY25.

An issue on the federal level was brought to our attention in early February. There is a contract authority (funding) discrepancy between two key Federal DOT systems in an amount of \$3.5B. This issue is prior to the Infrastructure Investment & Jobs Act. John Sullivan will speak more on this later.

Mrs. King mentioned that the 24 Month Cash Forecast graph (slide 9) has been updated with a little more insight. Cash Balance is expected to meet the statutory target in January 2024. This is a goal that legislation wanted NCDOT to reach. However, the cash is projected to bounce back up in February. You will see a line that forecasts what the cash balance would look like if our expenditures continue to remain 11% under our target spend. However, this dotted line is just

#### **DISCUSSION SUMMARY**



	informational and we plan to update this line each month as we calculate our FYTD expenditure variance.					
ACTIONS TAKEN	NONE TAKEN					
4. OSBM PARTNERSHIP – NICK NORBOGE	4. OSBM PARTNERSHIP – NICK NORBOGE, PRINCIPAL TRANSPORTATION FINANCE ANALYST, OSBM					
	Mr. Norboge presented on OSBM's partnership with NCDOT. OSBM is the primary fiscal advisor to the Governor of North Carolina. OSBM prepare and recommend the Governor's budget as well as administers the budget passed by the General Assembly. OSBM is comprised of 6 divisions: Budget Development, Budget Execution, Demographic and Economic Analysis, IT services, Business Office, and Internal Audit.					
DISCUSSION SUMMARY	The Budget Development team – OSBM develops the Governor's \$25B budget. Then they conduct objective research and analysis, formulate options to support the Governor's priorities and finally they meet with agencies like NCDOT to review state-funded programs.					
	The Budget Execution team – OSBM ensures a balanced budget, finds solutions if/when problems arise in the current year budget, meets with agency leadership on high-profile issues, interprets law and guiding policies, and develops base budget and conducts end of year activities.					
	The Demographic and Economic Analysis team – OSBM forecasts and monitors GF revenue and Medicaid expenditures, produces estimates and projections for the states 10.5M population, analyzes high impact, high visibility regulations, performs policy analysis, and circulates census and State data.					
ACTIONS TAKEN	NONE TAKEN					
5. FEDERAL PRE-IIJA APPORTIONMENT –	John Sullivan, Division Administrator, FHWA					
DISCUSSION SUMMARY	Mr. Sullivan discussed the major disconnect in Pre-BIL Contract Authority balances between two key DOT financial management systems. DOT's accounting system of record (Delphi) and the Federal Highway Administration's grants management system (FMIS) have a discrepancy of \$3.5B with FMIS having a balance of \$4.7B and Delphi having a balance of \$1.2B. This issue is prior to the Infrastructure Investment & Jobs Act. The discrepancy dates to FY 2005 and prior fiscal years.					
	The impact to North Carolina for Pre IIJA-Funding is \$75.7M. This is lower than other states due to NCDOT aggressively billing the older funding sources. If justified, NCDOT may obligate up to 5% of the \$75.7 million. In other words, NCDOT has a \$3.8M allowance to close projects and prevent lapsing federal dollars. Resolution requires Congressional Action for a correction.					
ACTIONS TAKEN	NONE TAKEN					
6. Adjournment						



ACTIONS TAKEN	Chair Lathrop asked for a motion to adjourn the March 1, 2023, meeting.
	Board member McGrady made the motion to adjourn the meeting and Board member Rosenburgh provided the second.
	Chair Lathrop asked for a voice vote and the vote to adjourn was unanimous.



# Financial and Spend Plan Update As of February 2023

Stephanie King, Chief Financial Officer

Finance Committee Meeting April 2023

Connecting people, products and places safely and efficiently with customer focus, accountability and environmental sensitivity to enhance the economy and vitality of North Carolina

ncdot.gov

# **Executive Summary**

# The Fast Five



Revenues



- Revenues are within -3.2% of the forecast for the year.
- DOT is making efforts to increase FHWA billings over the next 3-4 months by about \$5 million weekly.
- Transfers were made to the Turnpike Authority from the HF and HTF; totaling \$14.0M.
- Cash as a percentage of commitments in February 2023 is 28%; compared to 30% in February 2022.
- Per S&P as of 3/6/23 Real GDP growth for 2023 is forecasted to move from 0.7% to 1.0%; measured YOY.



**Expenditures** 



- FYTD expenditures are 10.4 less than forecast but 19% higher as compared to SFY 22.
- Largest variances remain in Construction (\$310M) & Maintenance (\$209M) due to material and labor issues.
- Mobility & Modernization and Bridge Program showing the largest difference in Maintenance.



**Budget Update** 



- The Governor's recommended budget has been released; This includes our list of expansion requests.
- The House's version of the budget has been released. DOT met with various Committee members on expansion requests and other questions.
- We hope to start the negotiation process to reach a final version prior to July 1.



**Toll Credit Program** 



- NCDOT is implementing a FHWA allowable Toll Credit Program as a tool to fund certain projects, billing FHWA 100% of the cost.
- This is not more funding or revenue for the agency, but a programming tool that will offer flexibility.
- Focus will be to enhance the ability to request more August Redistribution.

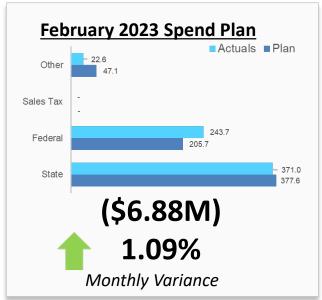


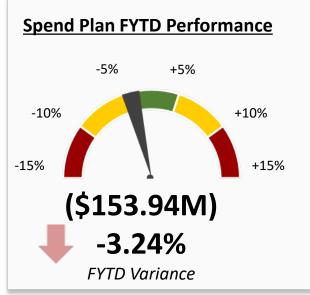
**General Updates** 

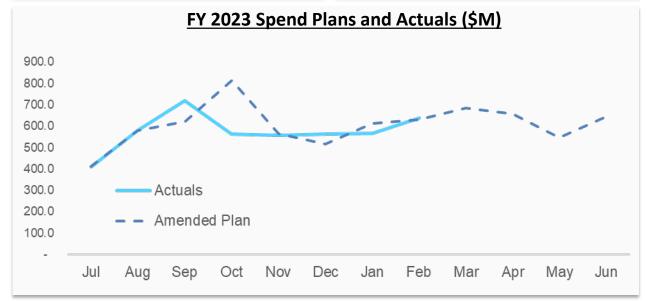


- DOT continues to use the Hybrid Modeling approach this month.
- Draft spend plan will be presented at the May 3<sup>rd</sup> FC meeting for a vote for consideration in June.
- Spend Plan performance audit is underway, anticipating an April completion date.

## Revenues







### **Revenue Commentary**

- FYTD revenues are close to target with a negative variance of 3.2%.
- Motor Fuel Taxes, Highway Use, DMV Fees, and Sales taxes are closely in alignment with the spend plan forecast.
- FHWA Federal Aid Revenue includes
   GARVEE debt service reimbursement of
   \$129.3M. The transfer and payment was
   forecast for March creating a variance due
   to timing.
- In addition, DOT is making efforts to increase FHWA billings over the next 3-4 months by about \$5 million weekly.

# ncdot.gov

# **Expenses**







### **Expense Commentary**

- Overall negative FYTD variance to spend plan is -10.4% or \$-546.4M; attributable to Construction and Maintenance.
- Total monthly expenditures (-3.2%) are in line with forecast partly due to positive variances in Mobility Modernization and Contract Resurfacing.
- FYTD overall Construction and Maintenance expenditures continue to fall behind forecast due to labor and material shortages.
- Overall expenditures are up YOY, increasing by 19.0%

## ncdot.gov

# **Financial Highlights**

**Cash Balance** 

\$2,394M

Highway Trust

Other\*: Fund: Fund: \$1.401m

\$973m \$20m

**FY23 FCST Avg. Monthly Expenditures** 

\$630M

**Days Cash On Hand** 

115.6

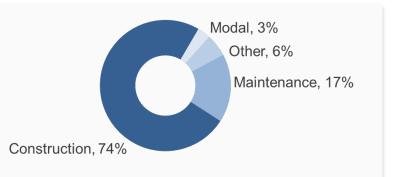
Last Month: 114.8

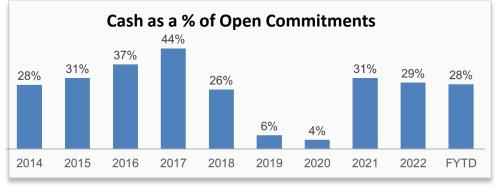


**Open Commitments** 

\$8,454M

Last Month: \$8,393M





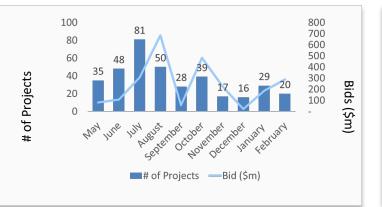
**New Active Projects** 

**February** 

**20 Projects** 

\$286.9M

(Bid Amounts)



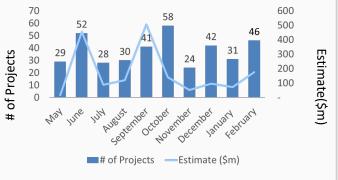
# **Accepted Projects**

*February* 

**46 Projects** 

\$175.3M

(Estimate to Date)



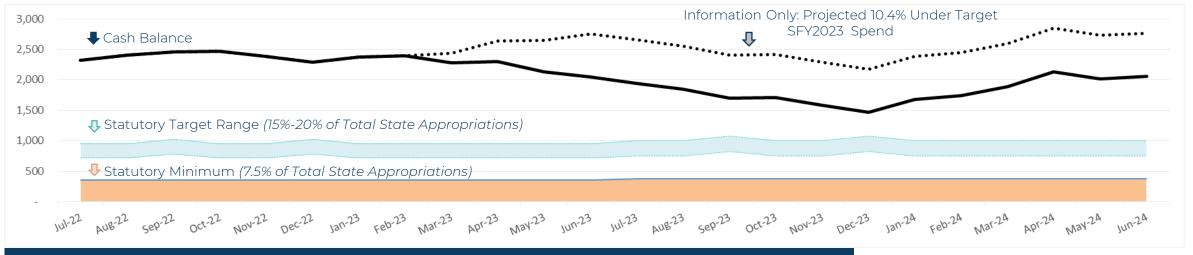
# Financial and Spend Plan Update

Actual
<b>Revenues and</b>
<b>Expenditures</b>
<b>Compared to</b>
<b>Spend Plan</b>

Actuals		Variance - Fiscal Year to Date				Track Against Full Year Spend Plan		
Description	Actuals As of 02/28	Fiscal YTD		riance, FYTD	% Variance,	Full Year Spend	% of SFY 2023 Spend Plan	
<u>'</u>		Spend Plan		rianico, i i i b	FYTD	Plan	<u> </u>	
State revenues	3,002.55	2,998.02	4.53		0% 7%	4,580.60	66% 65%	
Federal aid	1,035.79	967.77	68.02			1,587.97		
Federal aid - USDOT Discretionary Grants	13.48	21.48	(8.00)		-37%	23.98	56%	
Turnpike Federal Aid	0.11	(0.03)	0.14		-507%	(0.03)	-407%	
Sales Tax	106.16	96.55	9.61		10%	193.10	55%	
Other	133.45	339.31	(205.85)		-61%	444.27	30%	
Garvee	106.47	108.93	(2.46)		-2%	150.06	71%	
BuildNC Total Revenues & Other Receipts	199.59 <b>4,597.58</b>	219.51 <b>4,751.53</b>	(19.92) ( <b>153.94)</b>		-9% - <b>3%</b>	304.68 <b>7,284.63</b>	66%	
Total Revenues & Other Receipts	4,597.56	4,751.55	(155.54)		-3 %	7,204.03	03 %	
Garvee Expenditures	150.79	356.60	(205.81)		-58%	554.29	27%	
Garvee Debt Service	154.33	154.34	(0.01)		0%	154.34	100%	
Division of Mitigation Services (Formerly EEP)	0.04	16.53	(16.48)		-100%	23.13	0%	
BUILDNC Expenditures	421.06	388.80	32.26		8%	581.69	72%	
BUILDNC Debt Service	26.81	26.81	-		0%	121.44	22%	
STIP Construction - SAS	1,016.18	793.50	222.67		28%	1,201.88	85%	
NC Mobility Fund	0.00	(0.00)	0.00		-1686%	(0.00)	-1586%	
STIP Preconstruction & Holdouts	467.35	856.51	(389.16)		-45%	1,286.82	36%	
TIP - USDOT Discretionary Grants	157.04	141.89	15.15		11%	220.03	71%	
Turnpike Authority	27.67	1.77	25.90		1466%	2.25	1232%	
Internal Orders	4.89	(0.85)	5.74		-673%	3.15	155%	
Congestion Mitigation & Air Quality (CMAQ)	20.47	20.94	(0.46)		-2%	30.94	66%	
Total Construction	2,446.64	2,756.83	(310.20)		-11%	4,179.94	59%	
	,	•	,			•	<del></del>	
Other Construction - Secondary Roads	9.88	9.63	0.25		3%	20.43	48%	
Other Construction - Spot Safety Improvements	9.28	10.07	(0.79)		-8%	13.53	69%	
Other Construction - Contingency	9.85	8.65	1.20		14%	10.02	98%	
Other Construction - Mobility/Modernization	303.61	411.11	(107.50)		-26%	447.19	68%	
General Maintenance Reserve	332.80	350.40	(17.59)		-5%	595.25	56%	
Contract Resurfacing	389.28	380.16	9.12		2%	604.04	64%	
Roadside Environmental	88.23	70.49	17.73		25%	112.34	79%	
Pavement Preservation	70.18	67.16	3.02	_	5%	107.01	66%	
Bridge Program	178.81	224.54	(45.73)		-20%	330.49	54%	
Bridge Preservation	58.42	60.18	(1.76)		-3%	98.37	59%	
Emergency GMR	38.23	76.02	(37.80)		-50%	93.73	41%	
Disaster Funding - FEMA	10.65	40.27	(29.62)		-74%	66.90	16%	
Total Maintenance	1,499.21	1,708.67	(209.46)		-12%	2,499.28	60%	
Integrated Mobility Division	402.04	00.03	4.04		40/	105.00	939/	
Integrated Mobility Division	103.84	99.83	4.01		4% -57%	125.00	83% 43%	
Ferry Capital	3.71 37.96	8.57 39.88	(4.86) (1.92)		-57% -5%	8.63 58.45	65%	
Ferry Division Rail Division	37.96 26.15	39.88 45.17	, ,		-5% -42%	121.59	22%	
			(19.02)					
Aviation Division  Total Other Modes	169.05 <b>340.71</b>	147.67 <b>341.11</b>	21.38 ( <b>0.41</b> )		14% <b>0%</b>	218.29 <b>531.96</b>	77%	
Total Other Moues	3-0.71	J-71.11	(0.41)		U /0	331.30	O-70	
Administration	198.82	232.23	(33.41)		-14%	378.45	53%	
Transfers to Other State Agencies	38.06	33.70	4.36		13%	67.39	56%	
Transfers to General Fund/NCTA - GAP Funds	36.75	36.75	-		0%	49.00	75%	
State aid to municipalities	154.85	154.88	(0.03)		0%	154.88	100%	
Debt Service	-	-	-		na	-	na na	
Other Programs	16.48	13.74	2.74		20%	21.23	78%	
Total Other Expenditures	444.97	471.30	(26.33)		-6%	670.95	66%	
Total Expenditures	4,731.52	5,277.92	(546.40)		-10%	7,882.13	60%	

# 24 Month Cash Forecast – SFY 23 / SFY 24 Spend Plan

Projected Cash Balances and Statutory Thresholds



# Commentary

- Cash balance as of February 2023 is \$2,394B.
- Balance is above the Statutory Target Range, per N.C.G.S. 143C-6-11.
  - Range is between 15% and 20% of the total appropriations for the current fiscal year or \$716 million and \$955 million, respectively.
- The Statutory Minimum line has a cash balance requirement of \$358.

### Notes on Cash Balance

- Reflects 24 mo. Spend Plan approved by BOT on October 5th
- Conventional, D-B, Build NC, USDOT Discretionary Grants & GARVEE - SAS Project Expenditure Model (Using the Hybrid Model)
- Federal Revenue including Obligation Authority
- Placeholder for Spring 2024 Build NC Issuance

ncdot.gov

# **Detailed Report**

# **YOY Financial Analysis for February**

## **Highway Fund**

### Cash balance decreased by \$36.9M or 2.6%

- \$1,437.8M in Feb22 to \$1,400.8M in Feb23
- Cash decrease can be attributable to overall expenditures increasing and overall working capital decreasing.

### Revenues increased by \$27.8M or 14.1%

- \$196.8M in Feb22 to \$224.6M in Feb23
- \$7.2M increase in MFT revenues
- \$15.8M increase in license & fee revenues
- \$2.3M increase in HUT revenues

Expenses (current accounts) increased by \$13.3M or 11.1%

YTD Revenues increased by \$158.6M
YTD Expenses (current) increased by \$21.7M

### **Highway Trust Fund**

## Cash balance increased by \$34.4M or 3.7%

- \$938.2M in Feb22 to \$972.6M in Feb23
- Cash increase can be attributable to an overall decrease in expenditures caused by labor and material shortages during SFY 2022.

## Revenues increased by \$27.1M or 22.7%

- \$119.2M in Feb22 to \$146.3M in Feb23
- \$13.8M increase in MFT revenues
- \$11.3M increase in HUT revenues
- \$0.1M increase in fee revenues

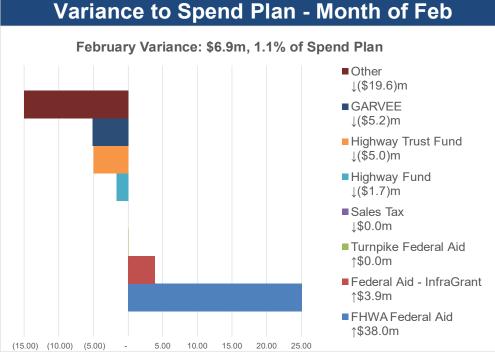
Expenses (current accounts) increased by \$0.8M or 5.6%

YTD Revenues increased by \$154.2M
YTD Expenses (current) increased by \$5.4M

# Financial Update - SFYTD 2023 as compared SFYTD 2022 (\$ in millions)

	Month ov	er Month	Year to	Date
	February	February		
HF, TF, and Ferry Capital	2023	2022	YTD 2023	YTD 2022
Collections	\$637M	\$687M	\$4,598M	\$4,440M
Expenditures	\$580M	\$566M	\$4,732M	\$3,977M
Net Change	\$58M	\$121M	-\$134M	\$463M
			February	February
Cash Balances:		_	2023	2022
Highway Fund *			\$1,401M	\$1,376M
Highway Trust Fund			\$973M	\$979M
Ferry Capital Fund			\$20M	\$21M
Totals		_	\$2,394M	\$2,376M
*Excludes bond proceeds held by Trustee			, ,=	, ,- , o-

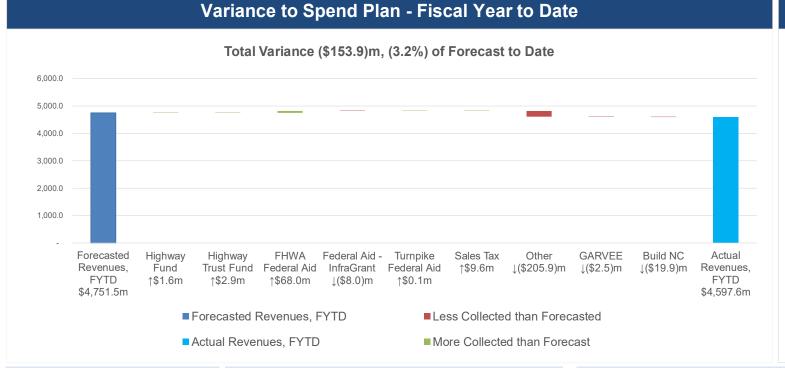
# Revenue Summary and Variances – Monthly (\$M)



- Overall positive monthly variance to spend plan: 1.1% (\$6.9M)
- Large FHWA Federal Aid variance Revenue includes GARVEE debt service reimbursement of \$129.3M. The transfer and payment was forecast for March creating a variance due to timing.
- HF and HTF revenues are largely in line with forecast with a variance of 0.7% and -3.3%, respectively.
- Other revenues had a negative variance of 200% (\$19.6M) primarily due to a transfer made to the Turnpike Authority:
  - HF to TPA (\$11.2M) due to contract payment for construction, engineering, and system implementation hitting all at once.
  - TF to TPA (\$2.8M) due to contract payment for construction, engineering, and system implementation hitting all at once.

Actua	ls		Variance to S	Spend Plan - Monthly		Variance to Prior Year- Monthly					
Description	Actuals For Month Ending 02/28	Spend Plan	\$ Variance, Mo	nthly % Variance, N	lonthly	Prior Year	\$ Variance, Mo	nthly % Variance, Mo	nthly		
Highway Fund	224.63	226.29	(1.66)	-1%		196.78	27.85	14%			
Highway Trust Fund	146.34	151.31	(4.96)	-3%		119.23	27.11	23%			
FHWA Federal Aid	243.69	205.73	37.96	18%		229.06	14.63	6%			
Federal Aid - InfraGrant	4.43	0.53	3.90	730%		4.16	0.27	6%			
Turnpike Federal Aid	0.00	-	0.00	na		0.03	(0.03)	na			
Sales Tax	-	-	-	na		-	-	na			
Other	(9.83)	9.81	(19.64)	-200%		126.76	(136.58)	-108%			
GARVEE	8.75	13.93	(5.18)	-37%		4.25	4.51	106%			
Build NC	19.28	22.82	(3.54)	-16%		7.14	12.14	170%			
Total Revenues	637.30	630.43	6.88	1%		687.41	-50.11	-7.3%			

# Revenue Summary and Variances – Fiscal Year to Date (\$M)

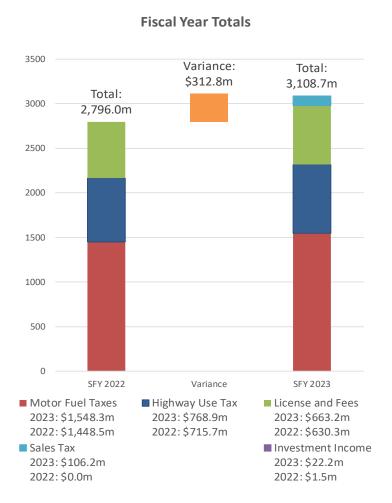


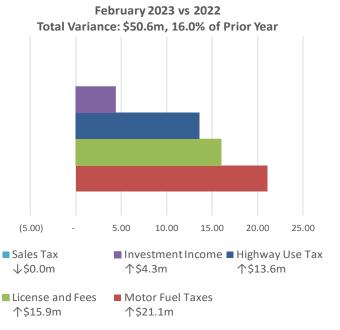
- Overall negative FYTD variance to spend plan is -3.2% or \$-153.9M.
- HF and HTF revenues are on point with forecast; 0.1% and 0.2%, respectively.
- YOY growth in HF (3.0%) & HTF (14.7%) revenues.
- Negative FYTD variance can be attributable to Other Revenue due to the Economic Development transfer from the Department of Commerce (DOC).

Actuals		V	/ariance - Fiscal Year to	Date	Track Ag	jainst Full Year Spend Plan		Variance to Prior Year- F	YTD
Description	Actuals As of 02/28	Fiscal YTD Spend Plan	\$ Variance, FYTI	% Variance, FYTD	Full Year Spend Plan (Amendment 2)	% of SFY 2023 Spend Plan	Prior Year	\$ Variance, FYTD	% Variance
Highway Fund *	1,802.65	1,801.02	1.63	0%	2,749.45	66%	1,749.51	53.13	3%
Highway Trust Fund	1,199.90	1,197.00	2.90	0%	1,831.16	66%	1,045.70	154.20	15%
FHWA Federal Aid	1,035.79	967.77	68.02	7%	1,587.97	65%	791.65	244.14	31%
Federal Aid - InfraGrant	13.48	21.48	(8.00)	-37%	23.98	56%	12.69	0.79	6%
Turnpike Federal Aid	0.11	(0.03)	0.14	-507%	(0.03)	-407%	0.30	(0.19)	-64%
Sales Tax	106.16	96.55	9.61	10%	193.10	55%	-	106.16	na
Other	133.45	339.31	(205.85)	-61%	444.27	30%	422.21	(288.76)	-68%
GARVEE	106.47	108.93	(2.46)	-2%	150.06	71%	223.48	(117.02)	-52%
Build NC	199.59	219.51	(19.92)	-9%	304.68	66%	194.69	4.90	3%
Total Revenues	4,597.58	4,751.53	-153.94	-3.2%	7,284.63	63%	4,440.24	157.34	3.5%

# **Highway Fund & Trust Fund Details February 2023(\$M)**

FYTD YoY Variance Monthly YoY Variance Commentary

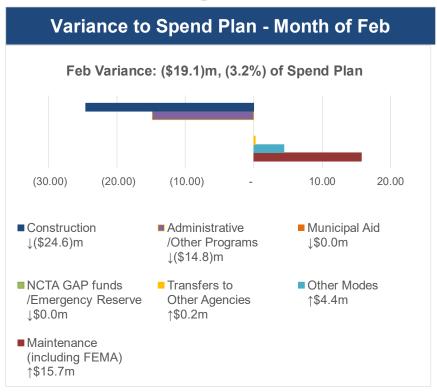


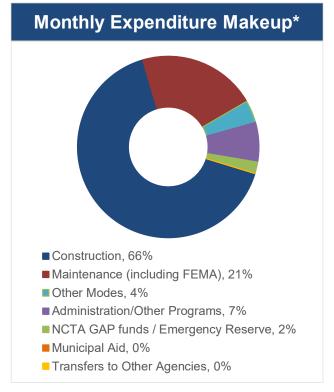


- FYTD Highway Fund and Trust Fund revenues have grown by 7.4% on a combined basis as compared to Feb 22.
- February YTD Motor Fuel Tax, Highway Use Tax, and License & Fees are up YOY; 6.9%, 7.4%, and 5.2%, respectively.
- Investment income increased exponentially YOY due to rising interest rates.
- There was no Sales Tax revenue in February.

Prior Year Comparison												
Comparison to Prior	r Year - Month of F	ebruary	Comparison	to Prior Year - Fiscal Year	to Date	ite						
Revenue	February 2023	February 2022	Current FYTD Actual Revenue (Jul '22 - Feb '23)	Previous FYTD Actual Revenue (Jul '21 - Feb '22)	FYTD YoY\$∆	FYTD YoY %∆						
Motor Fuel Taxes	188.3	167.2	1,548.3	1,448.5	99.8	6.9%						
Highway Use Tax	94.4	80.8	768.9	715.7	53.3	7.4%						
License and Fees	83.7	67.8	663.2	630.3	32.9	5.2%						
Sales Tax	_	-	106.2	-	106.2	na						
Investment Income	4.6	0.3	22.2	1.5	20.7	1375%						
Total Revenue	\$371.0	\$316.0	\$3,108.7	\$2,796.0	\$312.8	11.2%						

# Overall Expenditure Variances – Monthly (\$M)





- Overall negative monthly variance to spend plan in February of 3.2% due to Construction.
- Construction has a negative variance of 6.3% or \$24.6M.
- Maintenance has a positive variance of 12.4% due to Mobility Modernization, Contract Resurfacing, and GMR.
- Modal has a positive variance of 18.3% due to Aviation.

Actuals			Varia	ance - Mor	nthly		Variance to Prior Year- Monthly				
Description	Actuals For Month Ending 02/28	Spend Plan	\$ Variance, Mo	nce, Monthly % Variance, Monthly		Prior Year	\$ Variance, M	onthly	% Varia	% Variance, Monthly	
Construction	368.87	393.47	(24.60)		-6%		349.42	19.45		6%	
Maintenance (including FEMA)	142.51	126.76	15.74		12%		159.52	(17.01)		-11%	
Other Modes	28.36	23.96	4.39		18%		27.49	0.87		3%	
Administration/Other Programs	27.43	42.25	(14.82)		-35%		17.13	10.30		60%	
NCTA GAP funds / Emergency Reserve	12.25	12.25			0%		12.25	-		0%	
Municipal Aid	-	-	-		na		(0.00)	0.00		-100%	
Transfers to Other Agencies	0.21	-	0.21		na		0.45	(0.24)		-53%	
Total Expenditures	579.61	598.70	-19.09		-3%		566.24	13.37		2%	

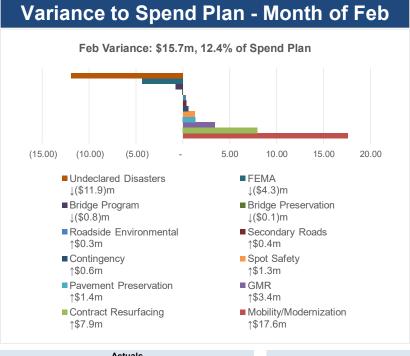
# Overall Expenditure Summary and Variances – Fiscal YTD (\$M)

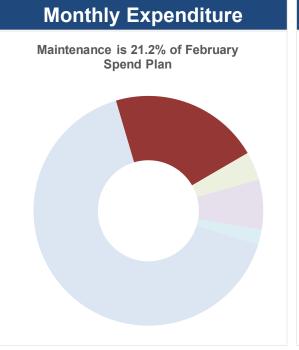


- Overall expenditures are up YOY, increasing by 19.0% from \$3,977.0M
   FYTD February 2022 to \$4,731.5M FYTD
   February 2023, although labor and material shortages are continuing to lead to expenditures falling behind forecast.
- The FYTD variance to spend have dropped from October to February. October having a -15% FYTD variance, November's FYTD variance at -14%, December's at -12%, January's at -11%, and February now at -10%.

Actuals		٧	ariance - Fiscal Year t	o Date	Track Ag	ainst Full Y	ear Spend Plan	Variance to Prior Year- FYTD			
Description	Actuals As of 02/28	Fiscal YTD Spend Plan	\$ Variance, FY	TD % Variance, FYTD	Full Year Spend Plan (Amendment 2)	% of S	SFY 2023 Spend Plan	Prior Year	\$ Variance, F	YTD .	% Variance
Construction	2,446.64	2,756.83	(310.20)	-11%	4,179.94	59%		2,163.19	283.44		13%
Maintenance (including FEMA)	1,499.21	1,708.67	(209.46)	-12%	2,499.28	60%		1,053.19	446.03		42%
Other Modes	340.71	341.11	(0.41)	0%	531.96	64%		266.03	74.68		28%
Administration/Other Programs	215.30	245.97	(30.67)	-12%	399.68	54%		198.06	17.24		9%
NCTA GAP funds / Emergency Reserve	36.75	36.75	· -	0%	49.00	75%		97.75	(61.00)		-62%
Municipal Aid	154.85	154.88	(0.03)	0%	154.88	100%		159.21	(4.36)		-3%
Transfers to Other Agencies	38.06	33.70	4.36	13%	67.39	56%		39.57	(1.50)		-4%
Total Expenditures	4,731.52	5,277.92	-546.40	-10%	7,882.13	60%		3,976.99	754.53		19%

# Maintenance Expenditure Variances – Monthly (\$M)

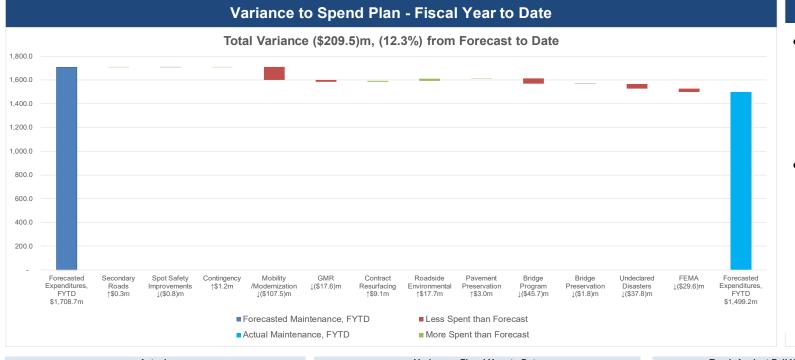




- Maintenance expenditures had an overall positive monthly variance to spend plan in February of 12.4%.
- Overall positive variance can be attributable to Mobility Modernization (\$17.6M), Contract Resurfacing (\$8.0M), and GMR (\$3.4M).
- Undeclared Disaster expenditures had a negative variance of \$11.9M as a result of the mild winter weather.

Actuals				Variance - M	onthly		Variance to Prior Year- Monthly				
Description	Actuals For Month Ending 02/28	Spend Plan		\$ Variance, Monthly		% Variance, Monthly			\$ Variance, Monthly		Variance, Monthly
Secondary Roads	1.08	0.71	0.37		52%		0.42	0.66		159%	
Spot Safety Improve.	1.93	0.66	1.27		192%		0.70	1.24		177%	
Contingency	0.72	0.15	0.58		398%		0.88	(0.15)		-17%	
Mobility/Modernization	30.72	13.17	17.55		133%		66.12	(35.40)		-54%	
GMR	46.90	43.51	3.39		8%		34.85	12.05		35%	
Contract Resurfacing	12.79	4.85	7.95		164%		4.14	8.66		209%	
Roadside Environmental	6.76	6.45	0.30	***	5%		6.31	0.45		7%	
Pavement Preservation	2.44	1.09	1.36		125%		1.71	0.74		43%	
Bridge Program	21.80	22.57	(0.77)		-3%		14.58	7.22		50%	
Bridge Preservation	6.69	6.75	(0.07)		-1%		3.69	2.99		81%	
Undeclared Disasters	9.36	21.22	(11.86)		-56%		24.02	(14.66)		-61%	
FEMA	1.30	5.63	(4.33)		-77%		2.11	(0.81)		-38%	
Total Maintenance	142.51	126.76	15.74		12%		159.52	-17.01		-11%	

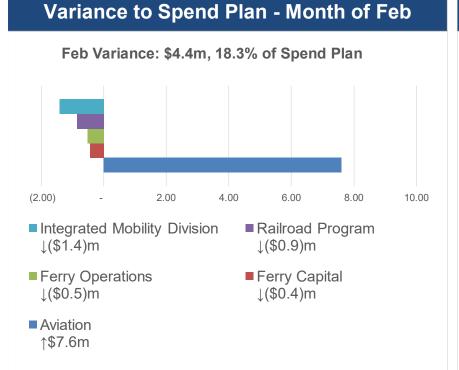
Maintenance Expenditure Summary and Variances – FYTD (\$M)

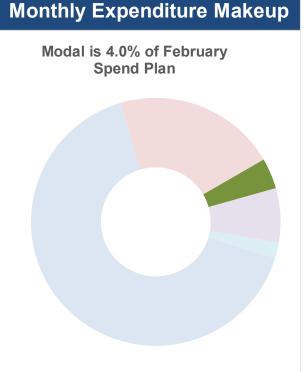


- Maintenance expenditures are up significantly YOY, increasing by 42.4% from \$1,053.2M FYTD February 2022 to \$1,499.2M FYTD February 2023.
- Overall FYTD negative variance of 12.3% is due to Mobility Modernization (-\$107.5M), Bridge Program (-\$45.7M), and Undeclared Disasters (-\$37.8M).

Actuals			Variance - Fiscal Year	r to Date	Track	Against Full Year Spend	Plan	Variance to Prior Year- FYTD		
Description	Actuals As of 02/28	Fiscal YTD Spend Plan	\$ Variance, FYT	D % Variance, FYTD	Full Year Spend Plan (Amendment 2)	% of SFY 2023 Sp	end Plan Prio	r Year	\$ Variance, FYTD	% Variance
Secondary Roads	9.88	9.63	0.25	3%	20.43	48%		7.75 2.13	3	100%
Spot Safety Improve.	9.28	10.07	(0.79)	-8%	13.53	69%		9.69 (0.4)	)	-4%
Contingency	9.85	8.65	1.20	14%	10.02	98%		6.99 2.86	6	41%
Mobility/Modernization	303.61	411.11	(107.50)	-26%	447.19	68%		81.08 222.53	3	274%
GMR	332.80	350.40	(17.59)	-5%	595.25	56%		52.11 80.69		32%
Contract Resurfacing	389.28	380.16	9.12	2%	604.04	64%	3	21.13 68.15	5	21%
Roadside Environmental	88.23	70.49	17.73	25%	112.34	79%		68.84 19.39	)	28%
Pavement Preservation	70.18	67.16	3.02	5%	107.01	66%		49.00 21.18	3	43%
Bridge Program	178.81	224.54	(45.73)	-20%	330.49	54%		23.59 55.22	2	45%
Bridge Preservation	58.42	60.18	(1.76)	-3%	98.37	59%		40.19 18.23	3	45%
Undeclared Disasters	38.23	76.02	(37.80)	-50%	93.73	41%		55.99 (17.76	6)	-32%
FEMA	10.65	40.27	(29.62)	-74%	66.90	16%		36.83 (26.18	3)	-71%
Total Maintenance	1,499.21	1,708.67	-209.46	-12%	2,499.28	60%	1,0	53.19 446.0	3	42%

**Modal Expenditure Variances – Monthly (\$M)** 





#### Commentary

- Modal expenditures had an overall positive monthly variance to spend plan in February of 18.3%.
- Overall positive variance can be attributable to Aviation (\$7.6M).
- Third Quarter commercial service airport payouts are ahead of spend plan; corrections expected to show in March.
- State and federal grant reimbursements have increased into the construction season.
   A continual upward trend is expected.

Actua	ıls		Varian	ce - Monthly			Varia	nce to Prior Year- Monthly	
Description	Actuals For Month Ending 02/28	Spend Plan	\$ Variance, Monthl	y % Variance, Mont	thly	Prior Year	\$ Variance, Mo	onthly % Va	iance, Monthly
Integrated Mobility Division	5.35	6.75	(1.40)	-21%		3.33	2.02	60%	
Ferry Capital	0.95	1.39	(0.43)	-31%		0.01	0.94	6847%	
Ferry Operations	4.18	4.69	(0.51)	-11%		4.37	(0.20)	-5%	
Railroad Program	5.12	5.98	(0.86)	-14%		1.12	4.01	358%	
Aviation	12.75	5.15	7.60	147%		18.65	(5.89)	-32%	
Total Modal	28.36	23.96	4.39	18%		27.49	0.87	3%	

Modal Expenditure Summary and Variances – FYTD (\$M)



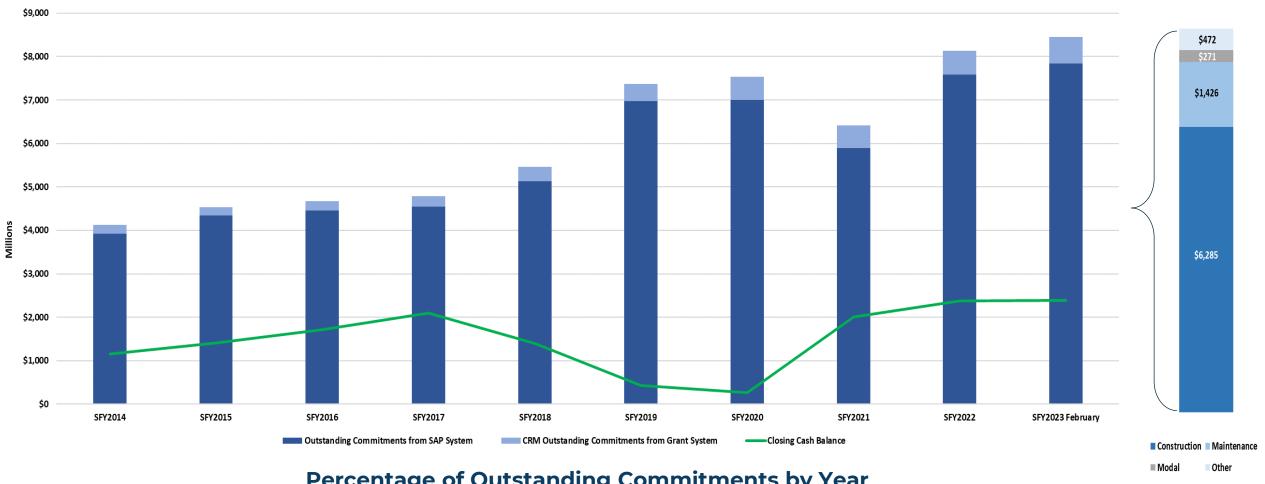
#### Commentary

- Modal expenditures are up significantly YOY, increasing by 28.1% from \$266.0M FYTD February 2022 to \$340.7M FYTD February 2023.
- IMD has reached 83% of spend for the year.
- Aviation has reached 77% of spend for the year.

Actuals		V	/ariance - Fiscal Year to	Date	Track Ag	ainst Full Year Spend Plan		Variance to Prior Y	ear- FYTD
Description	Actuals As of 02/28	Fiscal YTD Spend Plan	\$ Variance, FYTD	% Variance, FYTD	Full Year Spend Plan (Amendment 2)	% of SFY 2023 Spend Plan	Prior Year	\$ Variance, FY	TD % Variance
Integrated Mobility Division	103.84	99.83	4.01	4%	125.00	83%	129.86	(26.02)	100%
Ferry Capital	3.71	8.57	(4.86)	-57%	8.63	43%	-	3.71	na
Ferry Operations	37.96	39.88	(1.92)	-5%	58.45	65%	33.31	4.66	14%
Railroad Program	26.15	45.17	(19.02)	-42%	121.59	22%	18.86	7.30	39%
Aviation	169.05	147.67	21.38	14%	218.29	77%	84.00	85.05	101%
Total Modal	340.71	341.11	-0.41	0%	531.96	64%	266.03	74.68	28%

#### ncdot.gov

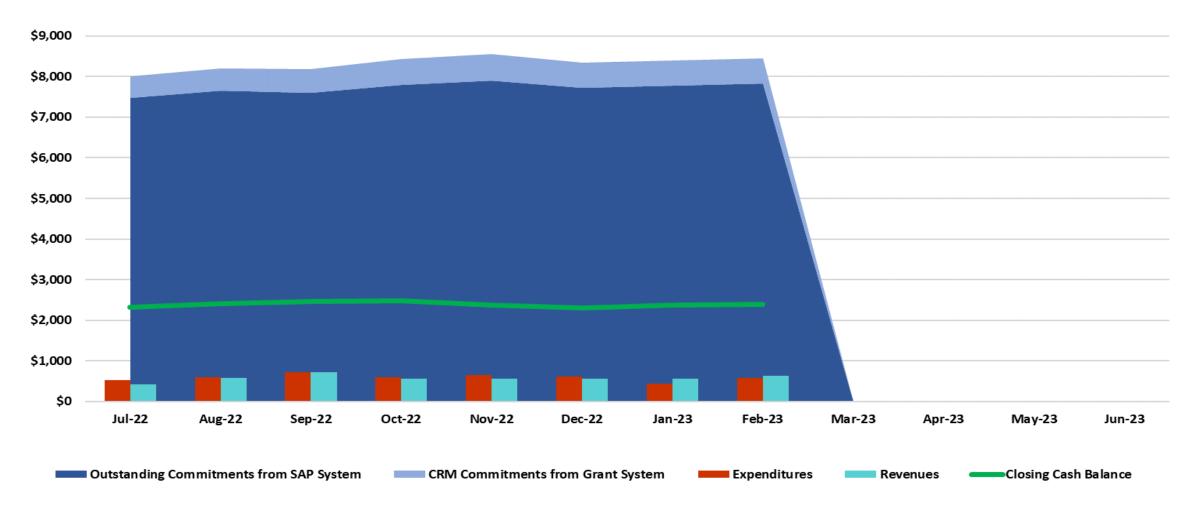
#### **NCDOT Outstanding Commitments & Closing Cash Balances by State Fiscal Year**



#### **Percentage of Outstanding Commitments by Year**

SFY 2014-17	SFY 2018	SFY 2019	SFY 2020	SFY 2021	SFY 2022	SFY 2023
3.16%	2.65%	10.04%	12.86%	5.27%	35.51%	30.50%

#### **NCDOT Outstanding Commitments & Closing Cash Balances by Month**



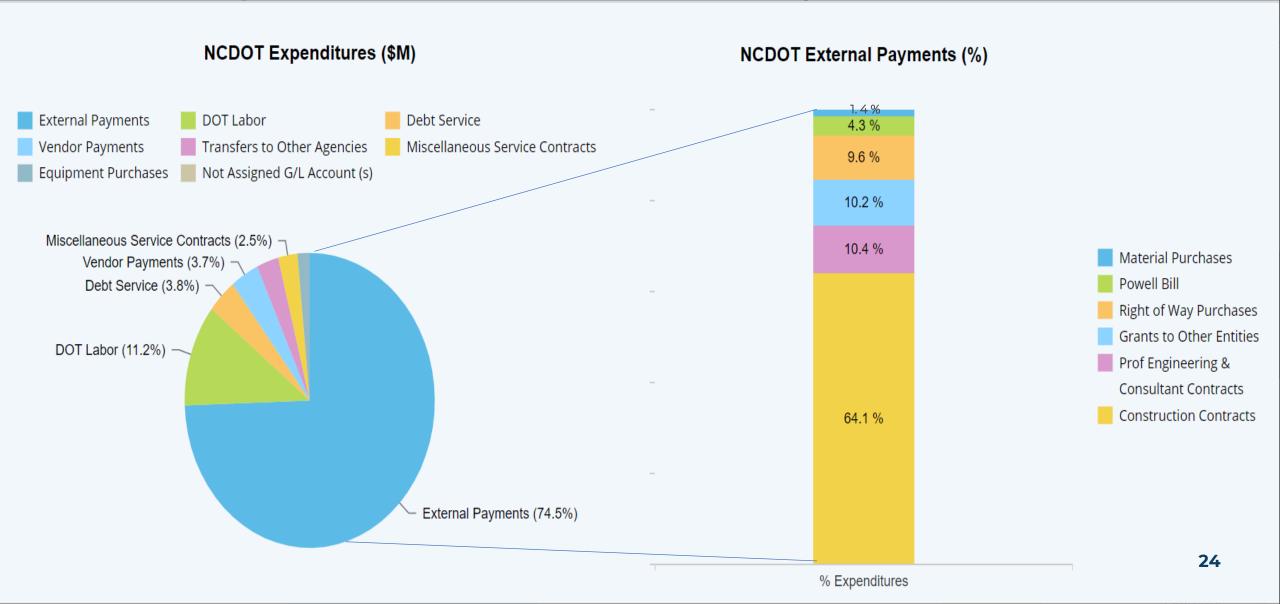
#### **Cash Reporting**

**Joint Legislative Transportation Oversight Committee** 

#### February 2023 – Reporting Required

- N.C.G.S 143C-6-11(m) requires DOT to report each month when the department's combined average daily cash balance for the month is outside of the statutory target range.
- For February 2023, the **combined average daily cash balance** of the Highway Fund and the Highway Trust Fund was \$2.33 billion.
- The cash target amounts representing 15% and 20% of the total appropriations for the current fiscal year are \$716 million and \$955 million, respectively.
- The closing cash balance for February was \$2.39 billion which is above the target range and above the minimum cash balance requirement of \$358 million under N.C.G.S. 143C-6-11.

#### NCDOT Expenditures SFY2023 as of February 28, 2023



Highway Fund Programs							Carry Forward Aut	hority														
2022-23				G.S. 136-44.2 (f1) (1-4)	G.S. 136-16.10	Unexpended A	Allotments	Unallotted Ap	propriations	=+F+G+H+I						-	APPROVED 10/5/2	2				
		SL 2022-74	SL 2021-180	Credit Balance	FY22 Overdrafts Accounted By FY23					Carry Forward	FY23 Cashflow	FY24	Net FY23	Federal Carry	State	Federal	Total	State & Other Total Spent	Federal Total Spent	Total Spent	Difference	Diff.
		Budget	Section 3.2	Legislation	Approp Authority	State	Other	State	Other	Authority	Payback	Cashflow	Appropriations	Forward	Spend Plan	Spend Plan	Spend Plan	thru 2/28/23	thru 2/28/23	thru 2/28/23	\$	%
DOT-General Administration	٧,	447 700 070											447 700 070		A40,000,070		*Includes Federal \$	05 740 040 00		05 740 040 00	¢ /F4.00F.700\	4.40/
Highway Division Administration	2	117,732,373 37,278,745			•	•				•			117,732,373 37,278,745		\$ 116,982,373 38,028,745		\$ 116,982,373 38.028.745	65,746,613.38 19.935.568.47		65,746,613.38 19.935.568.47	\$ (51,235,760) (18,093,177)	-44% -48%
Total Admin	•	155,011,118 \$			•					<u> </u>			\$ 155,011,118	· ·	\$ 155,011,118	¢	\$ 155,011,118	85,682,181.85		85,682,181.85 \$		-40% -45%
Total Aulilli	Ď	100,011,110 \$	·										\$ 100,011,110	•	\$ 100,011,110	•	\$ 100,011,110	00,002,101.00	•	00,002,101.00 \$	- \$ (09,320,930)	-4070
Construction Program																						
Primary Construction-Cost Escalations	,	135,000,000											135,000,000		135,000,000		135,000,000	83.228.90		83,228.90	(134,916,771)	-100%
State Secondary System	4	12,000,000		(22,610	0) (152,521)	53,913,107	712,441	3,336,346		57,961,893			69,786,762		20,434,169		20,434,169	9,880,899.29		9,880,899.29 (a		-52%
Spot Safety Improvements		12,100,000			- (1,580,063)	35,169,141				35,169,141			45,689,078		13,532,557		13,532,557	9,280,194.88		9,280,194.88	(4,252,362)	-31%
Contingency Funds		12,000,000		(39,907		39,519,245	1,054,060	67,960,250		108,533,555			119,976,811		10,015,306		10,015,306	9,848,088.98		9,848,088.98	(167,217)	-2%
Mobility Modernization	4	41,443,078		(485,348	8) (52,529,947)	34,552,279	121,543,398	485,349		156,581,026			145,008,808		447,185,755		447,185,755	303,611,353.28		303,611,353.28 (j)	(143,574,402)	-32%
Total Construction Program	\$	212,543,078 \$	-	(547,865	5) (54,779,368)	163,153,772	123,309,899	71,781,945		358,245,615	-		515,461,460		\$ 626,167,787	\$ -	\$ 626,167,787	332,703,765.33		332,703,765.33	\$ (293,464,022)	-47%
-																						
Maintenance Program																						
General Maintenance Reserve	1	615,657,817			- (3,199,190)	145,826,451	29,248,306	22,765,975	11,714,119	209,554,851	(181,989,911)	121,326,607	761,350,174		755,879,059		755,879,059	381,679,972.86		381,679,972.86	(374,199,086)	-50%
Contract Resurfacing		570,599,527		(12,278	8) (5,900,551)	683,615,639	1,332,482	4,237,890		689,186,011	(399,593,670)	376,588,816	1,230,867,855		604,036,876		604,036,876	389,279,271.42		389,279,271.42	(214,757,605)	-36%
Bridge Program		275,167,830		(598,997	7) (1,176,744)	493,650,859	2,889,883	16,553,607		513,094,350	(27,396,483)		759,089,956		330,490,315		330,490,315	178,805,908.02		178,805,908.02	(151,684,407)	-46%
Bridge Preservation		69,899,551				36,278,884	(3,406)	4,951,433		41,226,910			111,126,461		98,365,000		98,365,000	58,420,845.49		58,420,845.49	(39,944,155)	-41%
Roadside Environmental		117,177,694			- (1,571,236)	11,267,312	-	945,186		12,212,497	(13,813,029)		114,005,926		112,337,219		112,337,219	88,226,579.89		88,226,579.89	(24,110,639)	-21%
Pavement Preservation		85,358,348			- (8,341,276)	113,760,197		10,390,554		124,150,751	(47,764,540)	44,405,272	197,808,555		107,007,265		107,007,265	70,177,898.41		70,177,898.41	(36,829,367)	-34%
Total Maintenance Program	\$	1,733,860,767 \$		(611,275	5) (20,188,997)	1,484,399,343	33,467,264	59,844,645	11,714,119	1,589,425,371	(670,557,633)	542,320,695	3,174,248,928		\$ 2,008,115,734	\$ -	\$ 2,008,115,734	1,166,590,476.09		1,166,590,476.09	\$ (841,525,258)	-42%

Highway Fund Programs						Carry Forward Auti	nority														
2022-23			G.S. 136-44.2 (f1) (1-4)	G.S. 136-16.10	Unexpended A	llotments	Unallotted Ap	propriations	=+F+G+H+I						A	APPROVED 10/5/2	2				
			Credit	FY22 Overdrafts					Carry				Federal				State & Other	Federal			
	SL 2022-74	SL 2021-180	Balance	Accounted By FY23					Forward	FY23 Cashflow	FY24	Net FY23	Carry	State	Federal	Total	Total Spent	Total Spent	Total Spent	Difference	Diff.
	Budget	Section 3.2	Legislation	Approp Authority	State	Other	State	Other	Authority	Payback	Cashflow	Appropriations	Forward	Spend Plan	Spend Plan	Spend Plan	thru 2/28/23	thru 2/28/23	thru 2/28/23	\$	%
Ferry Operations	57,897,653	-		- '' -	(70,554)	72,997	-	175,244	177,687			58,075,340	248,241	58,453,727		58,453,727	37,959,674.72	3,446.26	37,963,120.98 (b) (l)	(20,490,606)	-35%
Ferry Capital Fund	-	-		-	7,406,269	-	-	-	7,406,269			7,406,269		8,632,877		8,632,877	3,705,476.97		3,705,476.97	(4,927,400)	-57%
State Aid to Municipalities	154,875,000			-	486,210	-	-	-	486,210			155,361,210	-	154,875,000		154,875,000	154,849,268.84		154,849,268.84	(25,731)	0%
State Aid to Railroads	52,140,338			- (693,462)	77,170,593	53,684,062	2,258,789	-	133,113,444			184,560,321	50,968,394	56,787,477	64,800,474	121,587,951	26,006,375.95	145,535.81	26,151,911.76 (c)	(95,436,039)	-78%
Integrated Mobility Division	71,394,735			- (1,481)	54,067,388	129,885,980	-	12,582,280	196,535,648			267,928,902	136,894,617	61,033,826	63,966,174	125,000,000	59,143,772.54	44,696,232.30	103,840,004.84	(21,159,995)	-17%
Airports	209,774,818			(1)	129,308,813	27,922,949	1	22,136,950	179,368,713			389,143,530	50,129,899	197,439,019	20,847,930	218,286,949	147,561,246.98	21,486,064.25	169,047,311.23 (k)	(49,239,638)	-23%
OSHA Program	358,030			(399)	491,078	-	22,720	-	513,798			871,429	-	358,030		358,030	282,200.01		282,200.01	(75,830)	-21%
Governor's Highway Safety Program	305,546			-	5,601	14,483,495	153,237	29,569,691	44,212,023			44,517,569	44,052,837	305,546	13,500,000	13,805,546	155,253.39	9,359,177.48	9,514,430.87	(4,291,115)	-31%
Division of Motor Vehicles	152,428,637				-	-	-	-	-			152,428,637	-	152,428,637	70,000	152,498,637	91,070,853.94		91,070,853.94	(61,427,783)	-40%
Performance Energy Debt									-			-	-			-	273,250.00		273,250.00	273,250	
Non-System Streets					-	15,207,725	-	-	15,207,725			15,207,725	-			-	4,576,643.26		4,576,643.26	4,576,643	
MCSAP/DMV Grants	2,196,571				677,274	10,440,024	2,788,172	10,943,471	24,848,941			27,045,512	21,383,495	2,196,571		2,196,571	294,938.37	683,071.79	978,010.16	(1,218,561)	-55%
N.C.G.S 147-86.15 Cash Management												-		(205,000,000)		(205,000,000)	(205,300,000.00)		(205,300,000.00)	(300,000)	0%
Total Misc	701,371,328	-	-	(1) (695,342)	269,542,672	251,697,233	5,222,919	75,407,635	601,870,459	-	-	1,302,546,444	303,677,483	487,510,710	163,184,578	650,695,288	320,578,954.97	76,373,527.89	396,952,482.86	\$ (166,931,755)	-26%
Transfers to Other State Agencies																				-	
Emergency Reserve per SL2019-251												_		_		_				_	
Agriculture	5,977,526								_			5,977,526	-	5,977,526		5.977.526	4.901.782.00		4,901,782.00	(1,075,744)	-18%
Revenue	6,091,861											6,091,861	_	6,091,861		6,091,861	2.903.416.29		2,903,416.29	(3,188,445)	-52%
OSC-BEST	557,395								_			557,395	-	557.395		557.395	453.384.25		453.384.25	(104,011)	-19%
State Ethics Commission	56,816											56,816	_	56,816		56,816	52,267.18		52,267.18	(4,549)	-8%
OSBM-Oversight Manager	163,384								_			163,384	_	163,384		163,384	89,191.16		89,191.16	(74,193)	-45%
Commerce - Econ Dev Liaison	(160,000)											(160,000)	_	-		-	(160,000.00)		(160,000.00)	(160,000)	
DHHS - Chemical Test	674.363								_			674.363		674.363		674.363	519.416.00		519.416.00	(154,947)	-23%
Total Transfers to Other State Agencies	\$ 13,361,345 \$	\$ -			-	-	-	_	_	-	-	13.361.345	-	\$ 13,521,345	\$ -	\$ 13,521,345	8.759.456.88	-	8,759,456.88	\$ (4,761,888)	-35%

Highway Fund Programs						Carry Forward Auth	hority														
2022-23			G.S. 136-44.2 (f1) (1-4)	G.S. 136-16.10	Unexpended Al	llotments	Unallotted App	propriations	=+F+G+H+I						A	APPROVED 10/5/2	22				
	OL 0000 T4	01 0004 400	Credit	FY22 Overdrafts					Carry	E)/00 0 15	F) (0 (	N / FV00	Federal	21.1			State & Other	Federal	<b>T</b> . 10	B///	D.C.
	SL 2022-74	SL 2021-180	Balance	Accounted By FY23		1			Forward	FY23 Cashflow	FY24	Net FY23	Carry	State	Federal	Total	Total Spent	Total Spent	Total Spent	Difference	Diff.
	Budget	Section 3.2	Legislation	Approp Authority	State	Other	State	Other	Authority	Payback	Cashflow	Appropriations	Forward	Spend Plan	Spend Plan	Spend Plan	thru 2/28/23	thru 2/28/23	thru 2/28/23	\$	%
Reserves																				- 1	
Minority Contractor Development	150,000				296,535		-		296,535			446,535	-	150,000		150,000			-	(150,000)	-100%
State Fire Protection Grant	158,000								-			158,000	-	158,000		158,000	158,000.00		158,000.00	-	0%
Stormwater Discharge Permit	500,000				2,706,769	-	-	- /	2,706,769			3,206,769	-	500,000		500,000			-	(500,000)	-100%
Global Transpark	8,862,833								-			8,862,833	-	8,862,833		8,862,833	6,647,124.00		6,647,124.00	(2,215,709)	-25%
Admin Reduction	(581,441)								-			(581,441)	-	(581,441)		(581,441)			-	581,441	-100%
Salary Adjustment Fund	6,896,387								-			6,896,387	-	6,896,387		6,896,387			•	(6,896,387)	-100%
Reserve for Call Center Consolidations	556,074								-			556,074	-	556,074		556,074			-	(556,074)	-100%
Reserve for Legislative Increase	26,710,425								-			26,710,425	-	26,710,425		26,710,425			•	(26,710,425)	-100%
Reserve for State Health Plan	6,062,824								-			6,062,824	-	6,062,824		6,062,824			-	(6,062,824)	-100%
Short Term Disability									-/			-	-	-		-			-		/
Employer's Contribution to Retirement	8,800,548											8,800,548	-	8,800,548		8,800,548			-	(8,800,548)	-100%
Total Reserves	\$ 58,115,650 \$			-	3,003,304		-	-	3,003,304	-	-	61,118,954	-	\$ 58,115,650	\$ -	\$ 58,115,650	6,805,124.00	-	6,805,124.00	\$ (51,310,526)	-88%
Total Current Operations	2,874,263,286	-	(1,159,141	(75,663,707)	1,920,099,090	408,474,396	136,849,509	87,121,755	2,552,544,750	(670,557,633)	542,320,695	5,221,748,249	303,677,483	3,348,442,344	163,184,578	3,511,626,922	1,921,119,959.12	76,373,527.89	1,997,493,487.01	- (1,427,322,385)	
Capital Improvements	10,409,756			(31,558)	46,342,543		344,809	-	46,687,351			57,065,550		3,543,972		3,543,972	1,836,065.25		1,836,065.25 <b>(d)</b>		-48%
STIP/Right of Way Acquisition Transfer	109,834,972						-	-				109,834,972		109,834,972		109,834,972				(109,834,972)	-100%
Total Highway Fund Appropriation	\$ 2,994,508,014	š -	\$ (1,159,141	1) \$ (75,695,265) \$	1,966,441,633 \$	408,474,396	\$ 137,194,317 \$	87,121,755	\$ 2,599,232,101	\$ (670,557,633)	542,320,695	\$ 5,388,648,771	\$ 303,677,483	\$3,461,821,288	\$ 163,184,578	\$ 3,625,005,866	1,922,956,024.37	76,373,527.89	1,999,329,552.26	\$ (1,538,865,263)	

Trust Fund Programs																					
2022-23		G.S.1	136-186 (f)		Unexpended Allo	tments	Unallotted Ap	propriations													
		C	Credit	FY22 Overdrafts					Carry				Federal				State & Other	Federal			
	SL 2022-74	Ba	alance A	Accounted By FY23					Forward	FY23 Cashflow	FY24	Net FY23	Carry	State	Federal	Total	Total Spent	Total Spent	Total Spent	Difference I	Difference
	Budget	Leg	islation	Approp Authority	State	Other	State	Other	Authority	Payback	Cashflow	Appropriations	Forward	Spend Plan	Spend Plan	Spend Plan	thru 2/28/23	thru 2/28/23	thru 2/28/23	\$	%
Program Administration	\$ 39,433,938			-			-		-			39,433,938	-	\$ 37,900,919		37,900,919	22,066,756.65		22,066,756.65	\$ (15,834,162)	-42%
Bond Redemption	52,290,000			-					-			52,290,000	-	67,824,474		67,824,474	-			(67,824,474)	-100%
Bond Interest	40,757,650								-			40,757,650	-	53,618,178		53,618,178	26,809,088.75		26,809,088.75	(26,809,089)	-50%
Turnpike Authority	49,000,000						-		-			49,000,000	-	49,000,000		49,000,000	36,750,000.00		36,750,000.00	(12,250,000)	-25%
State Ports Authority	45,000,000			-					-			45,000,000	-	45,000,000		45,000,000	22,500,000.00		22,500,000.00	(22,500,000)	-50%
FHWA State Match	5,104,440			-	34,152,049	-	13,154,890	-	47,306,939			52,411,379	-	5,104,440		5,104,440	9,354,919.20		9,354,919.20 (i)	4,250,479	83%
Transfer to Visitor Center	640,000			-					-			640,000	-	640,000		640,000				(640,000)	-100%
Strategic Prioritization & Other Capital Pro	1,603,273,972		(250,000)	(70,728,890)	4,285,313,578	3,529,038,253	187,914,327	4,508,782,817	12,511,048,975	(1,104,511,093)	1,773,911,263	14,712,744,228	7,946,801,184	1,603,273,972	2,199,600,546	3,802,874,518	1,450,084,587.56	959,155,348.99	2,409,239,936.55 (e)	(1,393,634,581)	-37%
N.C.G.S 147-86.15 Cash Management												-		205,000,000		205,000,000	205,300,000.00		205,300,000.00	300,000	0%
STIP/Right of Way Acquisition Transfer												-		(109,834,972)		(109,834,972)				109,834,972	-100%
NCTA Loan														100,000,000		100,000,000	10,312.89		10,312.89	(99,989,687)	-100%
Total Trust Fund Appropriation	\$ 1,835,500,000	\$ - \$	(250,000) \$	(70,728,890) \$	4,319,465,627 \$	3,529,038,253	\$ 201,069,217	\$4,508,782,817	\$ 12,558,355,914	\$ (1,104,511,093)	1,773,911,263	\$14,992,277,195	\$7,946,801,184	\$ 2,057,527,011	\$2,199,600,546	\$ 4,257,127,557	1,772,875,665.05	959,155,348.99	2,732,031,014.04	\$ (1,525,096,543)	
										A // === AAA =AA		***							. =	A /A AAA AA4 AAA	
	\$ 4,830,008,014	\$ - \$	(1,409,141) \$	(146,424,154) \$	6,285,907,260 \$	3,937,512,649	\$ 338,263,535	\$4,595,904,571	\$ 15,157,588,015	\$(1,775,068,726)	2,316,231,958	\$20,380,925,966	\$8,250,478,667	\$5,519,348,299	\$2,362,785,124	\$ 7,882,133,422	3,695,831,689.42	1,035,528,876.88	4,731,360,566.30	\$ (3,063,961,806)	

<sup>(</sup>a) Actuals for Secondary Construction from the Trust Fund are included

Contingency Carry Forward includes unexpended Cash Flow requested by Legislature for the Glen Laurel Road Project, currently in the second year of an anticipated 3 year project.

<sup>(</sup>b) Ferry Capital Fund carry forward authority includes funds transferred from Ferry Operations as required by G.S. 136-82 (h).

<sup>(</sup>c) Actuals for Railroad Program from the Highway Trust Fund are included

<sup>(</sup>d) Actuals for Capital Improvement from the Highway Trust Fund are included, will also include expenditures from the State Capital Infrastructure Fund

<sup>(</sup>e) Capital Program includes both the Highway Trust Fund and FHWA Funds in the Highway Fund

<sup>(</sup>f) Carry Forward Authority includes state funding, federal grants and local participation funding.

<sup>(</sup>g) Other Funds includes local participation and federal grants.

<sup>(</sup>h) GMR carry forward authority includes funding from programs such as LOGO and TODS.

<sup>(</sup>i) FHWA State Match expenditures include HPR/SPR state match and STI state match.

<sup>(</sup>j) Mobility Modernization expenditures and Spend Plan includes \$59,500,000 in Dept. of Commerce funds.

<sup>0)</sup> 

<sup>(</sup>I) Ferry expenditures and spend plan include \$556,074 in call center consolidation reserve funds.

#### SFY 23 Approved Spend Plan Versus Adjusted Spend Plan

• •																
	Jul-22		ug-22	Sep-22	Oct-22	Nov-22	Dec-22	Jan-23	Feb-23	Mar-23	A 22	May 22	Jun-23	SFY 2023	Approved 10/05/22	
	Jui-22	A	ug-22	Sep-22	Oct-22	NOV-22	Dec-22	Jan-23	Feb-23	Mar-23	Apr-23	May-23	Jun-23			
														Adjusted	SFY 2023	
	1		2	3	4	5	6	7	8	9	10	11	12	Workplan	Work Plan	Delta
OPENING CASH BALANCE	\$ 2,37	77   \$	2,325	\$ 2,406	\$ 2,459	\$ 2,473	\$ 2,380	\$ 2,294	\$ 2.377	\$ 2,394	\$ 2,279	\$ 2,298	\$ 2.132			
	+ -/-		,	7 2/100	7 2/102	7 -/::-	<del></del>	T -/	7 2/5	7 -/	7 -/	7 -/	+ -/			
REVENUES																
State revenues	\$ 35	58 \$	385	\$ 398	\$ 373	\$ 360	\$ 377	\$ 381	\$ 371	\$ 400	\$ 390	\$ 387	\$ 408	\$ 4,589	\$ 4,581	8
Federal aid		39	145	234	71	99	118	86	244	141	139	141	131	1,588	1,588	0
Federal aid - USDOT Discretionary Grant		1	2	1	1	1	2	1	4	0	4	5	2	24	24	0
Turnpike Federal Aid		(0)	(0)	(0)	-	_	0	_	0	-	-	_	-	0	(0)	0
Sales Tax	_		- ` `	_ ` `	_	54	_	52	-	_	51	_	51	207	193	14
Other		3	9	16	61	18	21	16	(10	) 11	67	14	13	238	444	(206)
	40	)1	540	649	506	531	518	536	609		652	547	604	6,647	6,830	(183)
BOND PROCEEDS/GARVEE			13	20	21	9	21	13	9	8	9	12	11	146	150	(4)
BUILDNC REIMBURSEMENT FROM TRUSTEE		9	27	51	37	18	24	15	19		24	19	19	284	305	(21)
TOTAL REVENUES & OTHER RECEIPTS	\$ 4:	_	581	\$ 719		\$ 558	\$ 563	\$ 565	\$ 637		\$ 684		\$ 633		\$ 7,285	(208)
TOTAL REVENUES & OTHER RECEIPTS	<b>3</b> 4.	то ф	361	\$ 719	\$ 505	\$ 556	\$ 303	\$ 303	\$ 037	\$ 363	\$ 004	\$ 379	\$ 033	\$ 7,077	\$ 7,205	(206)
CONSTRUCTION EXPENDITURES																
Garvee Expenditures		0	(54)	(20)	(28)	(22)	11	(15)	(23	) (25)	(32)	(35)	(38)	(281)	(554)	273
Garvee Debt Service	_		(25)			(0)	0		(129					(154)	(154)	0
Division of Mitigation Services (Formerly EEP)		(0)	(0)	(0)	(0)	(0)	(0)	(0)	(0	) -	(7)	_	-	(7)	(23)	16
BUILDNC Expenditures		18)	(51)	(50)	(53)	(65)	(72)	(32)	(51			(39)	(43)	(575)	(582)	7
BUILDNC Debt Service	_					(27)			1 2	1 2 1		(95)		(121)	(121)	0
STIP Construction - SAS	(10	)3)	(170)	(132)	(154)	(140)	(99)	(121)	(99	) (62)	(71)	(88)	(100)	(1,337)	(1,202)	(135)
NC Mobility Fund		0	(0)	(0)	(0)	(0)	(0)	(0)	(0	) -	2		-	(0)	0	(0)
STIP Preconstruction & Holdouts	(8	35)	(3)	(116)	(28)	(47)	(91)	(54)	(44		(185)	(145)	(154)	(1,132)	(1,287)	155
TIP - USDOT Discretionary Grant		28)	(17)	(28)	(17)	(18)	(28)	(12)	(9	(12)	(16)	(16)	(10)	(211)	(220)	9
Turnpike Authority		(o)	(1)		(0)	(1)	(10)	(0)	(15			(0)	(0)	(28)	(2)	(26)
Internal Orders		(6)	13			6	` 4 <sup>°</sup>		1				(1)		(3)	(6)
Congestion Mitigation & Air Quality (CMAQ)		(4)	(2)		(2)	(2)	(5)	(1)	(1		(3)		(3)		(31)	0
Total Construction		74) \$	(309)	\$ (356)	\$ (284)	\$ (315)	\$ (289)	\$ (250)	\$ (369		\$ (348)		\$ (348)		(4,180)	294
MAINTENANCE EXPENDITURES																
Other Construction - Secondary Roads		(1)	(1)	(2)	(2)	(1)	(2)	(1)	(1	) (1)	(3)	(3)	(3)	(20)	(20)	0
Other Construction - Secondary Roads  Other Construction - Spot Safety Improvements		(1)	(1)		(1)	(2)	(1)	(1)	(2				(1)		(14)	0
Other Construction - Contingency		(2)	(2)		(3)	(2)	1	(1)	(1				(0)		(10)	0
Other Construction - Mobility/Modernization		54)	(36)	(39)	(47)	(33)	(30)	(24)	(31			(32)	(28)	(447)	(447)	0
General Maintenance Reserve		35)	(44)		(47)	(33)	(38)	(42)	(47			(61)	(82)		(595)	0
Contract Resurfacing		75)	(69)		(46)	(61)	(36)	(17)	(13				(59)		(604)	0
-			(15)		(13)	(13)			•							0
Roadside Environmental		(8)	(15)	(15)	(13)	(13)	(9)	(8)	(7	) (4)	(5)	(5)	(10)	(112)	(112)	0

SFY 23 Approved Spend Plan Versus Adjusted Spend Plan

of 1 25 Apploye						G		<b>V C</b> I		$\mathbf{u}$	10													
Pavement Preservation		(4)	(15)		(15)		(15)	(16)		(2)	(1)	(2)		(1)		(11)	(14)	)	(11)	)	(107)		(107)	0
Bridge Program		(22)	(24)		(22)		(23)	(26)		(21)	(20)	(22)		(30)		(43)	(39)	)	(40)	)	(330)		(330)	0
Bridge Preservation		(6)	(10)		(8)		(7)	(6)		(7)	(6)	(7)		(8)		(9)	(11)	)	(11)	)	(98)		(98)	0
Emergency GMR		0	(1)		(3)		(3)	(4)		(9)	(9)	(9)		(33)		(9)	(6)	)	(8)	)	(94)		(94)	0
Disaster Funding - FEMA		(2)	(1)		(2)		(2)	(1)		0	(1)	(1)		(13)		(12)	(14)	)	(17)	)	(67)		(67)	0
Total Maintenance	\$	(220)	\$ (218)	\$	(222)	\$ (2	207)	\$ (204)	\$	(154)	\$ (131)	\$ (143)	\$	(226)	\$ (	251) \$	(253)	) \$	(270)	\$	(2,499)		(2,499)	0
OTHER MODES																								
Integrated Mobility Division		(4)	(8)		(6)		(54)	(6)		(11)	(10)	(5)		(5)		(6)	(5)	)	(4)	)	(125)		(125)	0
Ferry Capital		(2)	(1)		0		1	(1)		(0)	(1)	(1)		(0)		-	-		-		(4)		(9)	5
Ferry Division		(3)	(6)		(6)		(5)	(4)		(4)	(5)	(4)		(5)		(5)	(5)	)	(5)	)	(58)		(58)	0
Rail Division		(2)	(3)		(3)		(5)	(2)		(3)	(3)	(5)		(67)		(8)	(9)		(12)	)	(122)		(122)	0
Aviation Division		(4)	(13)		(7)		(11)	(76)		(34)	(12)	(13)		(21)		(4)	(4)	)	(21)	)	(218)		(218)	0
																					-			
Total Other Modes	\$	(15)	\$ (30)	\$	(21)	\$	(75)	\$ (89)	\$	(52)	\$ (30)	\$ (28)	\$	(99)	\$	(23)	(22)	) \$	(42)	\$	(527)		(532)	5
OTHER EXPENDITURES																								
Administration		(19)	(26)		(27)		(24)	(29)		(24)	(24)	(26)		(33)		(41)	(33)	)	(39)	)	(345)		(378)	33
Transfers to Other State Agencies		(0)	(4)		(12)		(5)	(0)		(12)	(5)	(0)		(17)		-	-		(17)	)	(72)		(67)	(4)
Transfers to General Fund/NCTA/ER Fund		-	(12)		-		-	(12)		-	-	(12)		-		-	(12)	)	-		(49)		(49)	0
State aid to municipalities		-	-		(77)		-	-		(77)	-	-		-		-	-		-		(155)		(155)	0
Debt Service		-	-		-		-	-		- 1	-	_		-		-	-		-		-		- 1	0
Other Programs		(1)	(3)		(3)		(1)	(4)		(3)	(1)	(1)		(2)		(2)	(2)	)	(4)	)	(26)		(21)	(5)
Total Other Expenditures	\$	(20)	\$ (45)	\$	(119)	\$	(30)	\$ (46)	\$	(116)	\$ (29)	\$ (40)	\$	(52)	\$	(43)	(48)	) \$	(60)	\$	(647)		(671)	24
·																								
TOTAL EXPENDITURES	\$	(530)	\$ (603)	\$	(717)	\$ (!	97)	\$ (654)	\$	(611)	\$ (441)	\$ (580)	\$	(698)	\$ (	665)	(745)	) \$	(719)	\$	(7,559)	\$	(7,882)	323
OTHER CHANGES IN CASH																								
N.C.G.S 147-86.15 Cash Management																								
Highway Fund		(40)	(50)		(30)		(30)	(25)		(30)	-	-		-		-	-		(109)	)	(314)			
Highway Trust Fund		40	50		30		30	25		30	-	-		-		-	-		109		314			
Total Cash Management Transfers	\$	-	\$ -	\$	-	\$	-	\$ -	\$	-	\$ -	\$ -	\$	-	\$	- \$	-	\$	-		-			
Working capital changes	\$	67	\$ 104	\$	51	\$	47	\$ 2	\$	(38)	\$ (41)	\$ (41)			<u> </u>	- 9		\$						
	\$	67	\$ 104	\$	51	\$	47	\$ 2	\$	(38)	\$ (41)	\$ (41)	\$	-	\$	- 9	-	\$	-					
		(50)	00					. (0.0)	١.	(0.5)				(4.4.5)					(0.5)					
NET CHANGE IN CASH	\$	(52)	\$ 82	\$	53	\$	13	\$ (93)	\$	(85)	\$ 83	\$ 17	\$	(115)	\$	19 9	(167)	) \$	(86)	)				
	_								١.									١.						
CLOSING CASH BALANCE*	\$	2,325	\$ 2,406	\$ 7	2,459	\$ 2,4	/3	\$ 2,380	\$	2,294	\$ 2,377	\$ 2,394	\$ <u>2</u>	2,2/9	\$ 2	298   9	2,132	\$	2,046					
CLOCTNG CACH DALANCE (UE O TE)																								
CLOSING CASH BALANCE (HF & TF)																				_				
***************************************																						-		
*Cash Balance includes Ferry Capital Fund																								

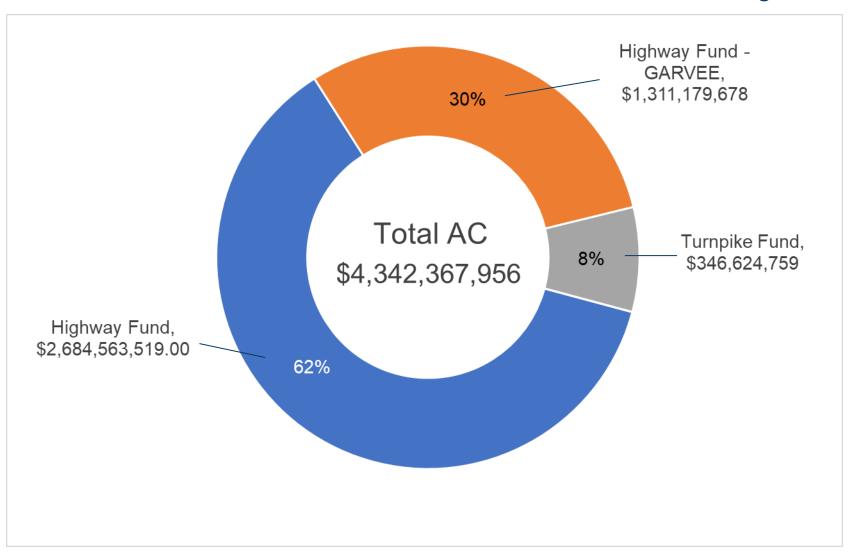
#### **Advance Construction**

Funding Source	Unreimbursed Expenditures as of March 15, 2023	Apportionment in FY 2023**	Within Prescribed Limit?
National Highway Performance Program (NHPP)	\$127,077,575	\$772,579,357	YES
Surface Transportation Block Grant (STBG)*	\$72,745,723	\$375,849,417	YES
Highway Safety Improvement Program (HSIP)	\$52,272,646	\$80,520,985	YES

<sup>\*</sup> Includes bridge replacement balance

<sup>\*\*</sup> Allowable AC amount is annual FY 2023 Apportionment less Projected GARVEE Obligations

#### **Advance Construction Balance as of February 2023**



#### **Advance Construction**

Funding Source	AC Amount - March 15, 2023	Allowable AC amount FY 2023**	Within Prescribed Limit?
National Highway Performance Program (NHPP)	\$2,087,051,474	\$2,617,638,024	YES
Surface Transportation Block Grant (STBG)*	\$589,819,831	\$1,493,699,032	YES
Highway Safety Improvement Program (HSIP)	\$187,484,048	\$322,083,940	YES

<sup>\*</sup> Includes bridge replacement balance


<sup>\*\*</sup> Allowable AC amount is 4 times FY 2023 Apportionment less Projected GARVEE Obligations

## **Contact Us**

**Stephanie King** 

sjking@ncdot.gov











o ncdotcom



► NCDOTcommunications



ncdot\_comm

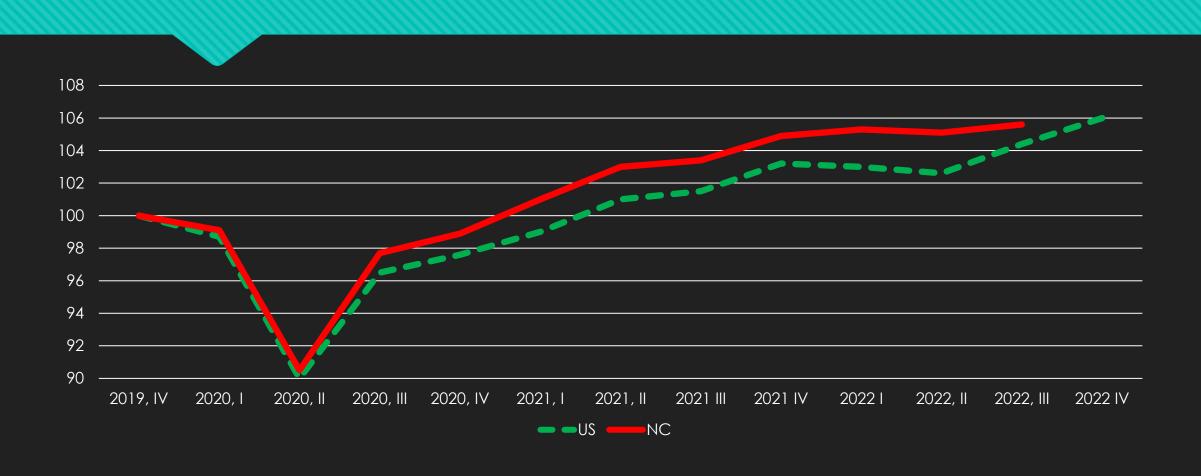
## Thank you!

# ECONOMIC OUTLOOK AND IMPLICATIONS FOR NC TRANSPORTATION FINANCES

Dr. Michael L. Walden, Reynolds Distinguished Professor Emeritus North Carolina State University

### THE ECONOMIC RECOVERY FROM THE PANDMIC CONTINUES

(QUARTERLY REAL GDP AS PERCENT OF 2019 IV REAL GDP)

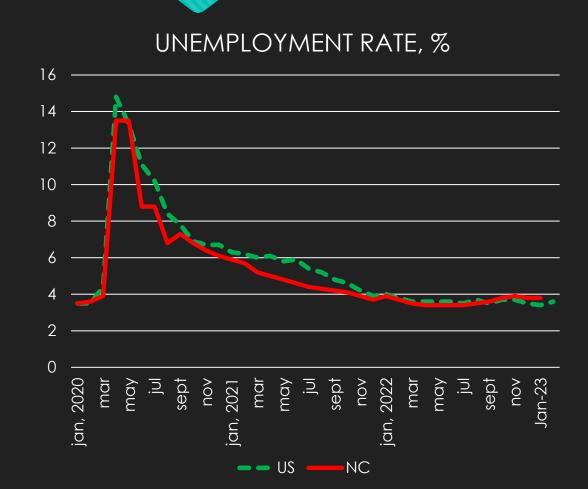


# A CLOSER LOOK AT THE US, NC, AND MAJOR METROS

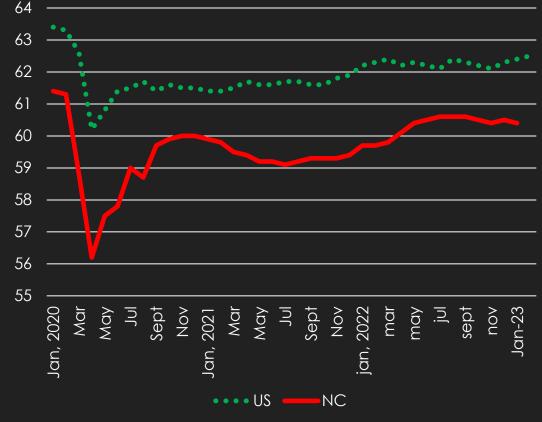
% CHANGE IN REAL (INFLATION-ADJUSTED) GDP

	<u>2019-2020</u>	<u>2020-2021</u>
US	-2.8%	5.9%
NC	-1.2%	7.0%
RALEIGH	0.2%	12.1%
CHARLOTTE	1.3%	6.7%
DURHAM-CH	1.1%	7.8%

## TWO PICTURES OF THE LABOR MARKET



#### LABOR FORCE PARTICIPATION RATE



### JOB NUMBERS FOR NC HEAVY CONTRUCTION ARE BACK

EMPLOYMENT IN "NC HEAVY AND CIVIL ENGINEERING CONSTRUCTION"

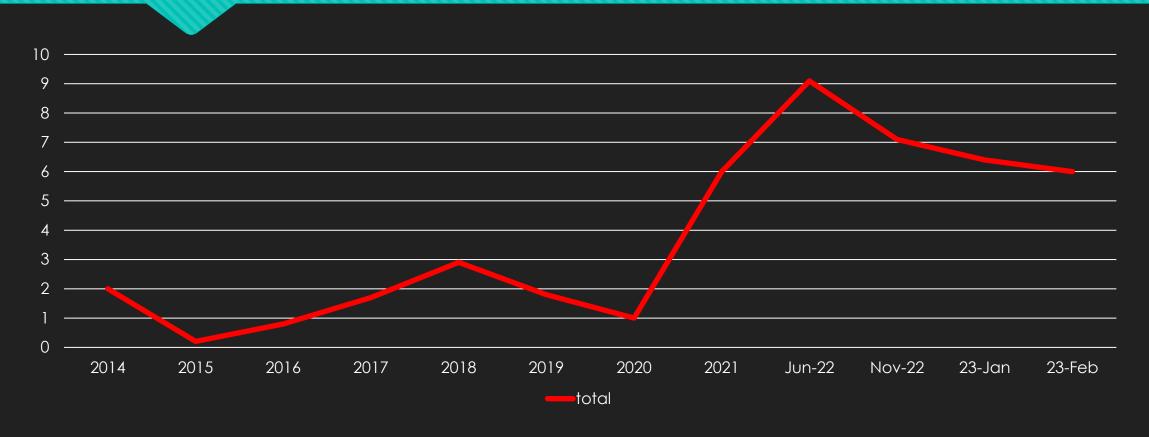
2020: 35,100

NOW: 36,400



## PATH OF INFLATION: YEAR-OVER-YEAR

(% CHANGE OF CONSUMER PRICE INDEX)



## WHAT INITIALLY CAUSED INFLATION?

DEMAND (BUYING) EXCEEDED SUPPLY (PRODUCTION)

- STIMULUS PROGRAMS
- SUPPLY-CHAIN PROBLEMS



# WHY HAS INFLATION RATE MODERATED?

"SUPPLY CHAIN" HAS IMPROVED



shutterstock.com · 1875848542

# WHY HAS INFLATION RATE MODERATED?

#### PRICE PER BARREL

BIG PULLBACK IN OIL PRICES

2019: \$60

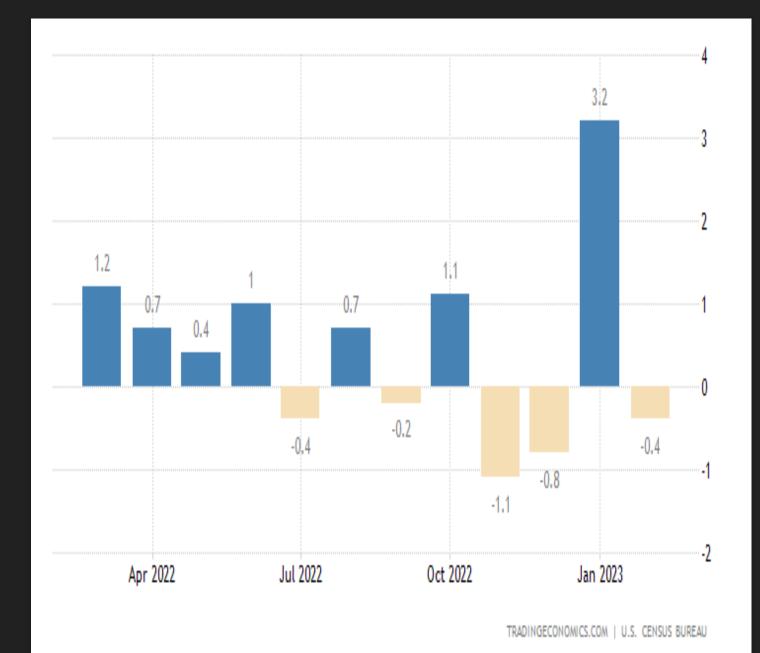
2020: \$17

2022: \$110

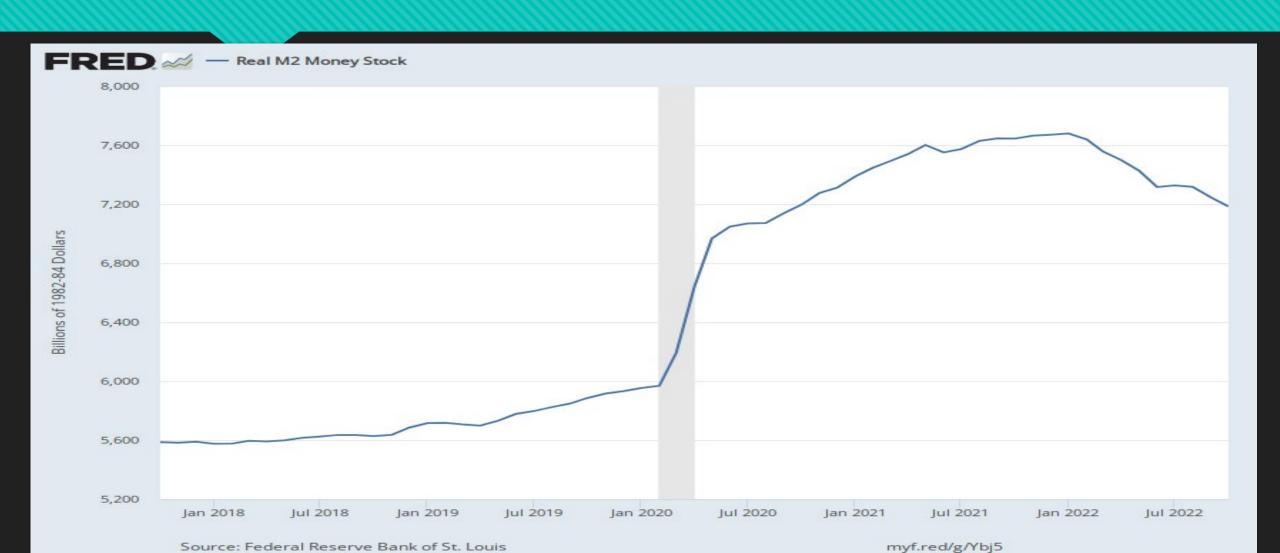
2023: \$70

# WHY HAS INFLATION RATE MODERATED?

MONTH-OVER-MONTH CHANGE IN RETAIL SALES HAVE FALLEN IN 3 OUT OF LAST 4 MONTHS



# ALSO, FEDERAL RESERVE HAS PULLED MONEY OUT OF THE ECONOMY



# BUT ROAD CONSTRUCTION COSTS HAVE RISEN MUCH MORE THAN OTHER COSTS

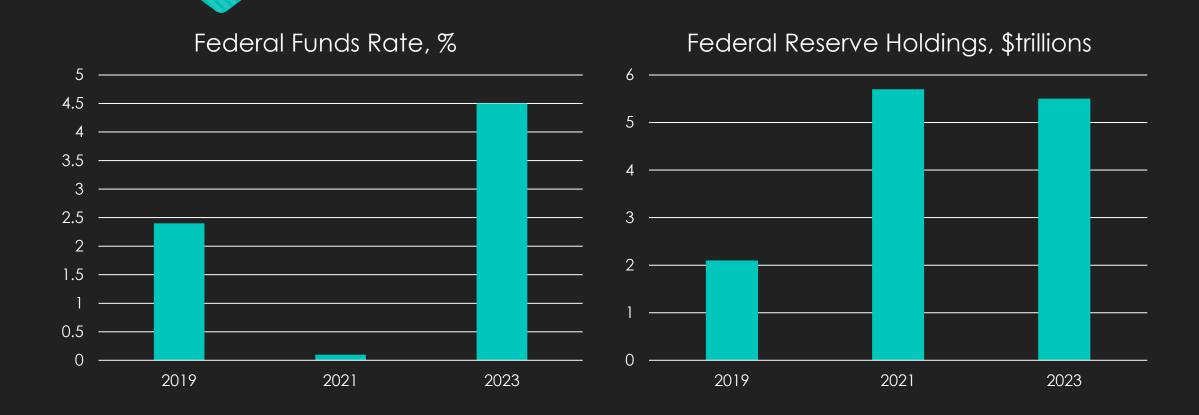
FROM 2020 -\TO 2023

ALL CONSUMER PRICES: UP 16%


NATIONAL HIGHWAY COST INDEX: UP 41%



# FEDERAL RESERVE HELPED STIMULATE SPENDING DURING COVID; NOW IT IS USING ITS TOOLS TO DO THE OPPOSITE



# FED WANTS TO ACHIEVE A "SOFT LANDING": LOWER INFLATION RATE WITHOUT CRASHING THE ECONOMY



## COULD WE HAVE A RECESSION WITHOUT JOB LOSSES?

REDUCE LABOR COSTS BY REMOVING JOB OPENINGS

WORRIED ABOUT LOSING WORKERS PERMANENTLY

MOST ECONOMISTS THINK UNLIKELY

#### NORTH CAROLINA LEADING INDICATOR INDEX HAS BEEN FALLING

#### NCSU INDEX OF NORTH CAROLINA LEADING ECONOMIC INDICATORS



### FORECASTED PATH OF NORTH CAROLINA'S REAL GDP



# HOW HIGH COULD UNEMPLOYMENT GO?

FROM UNDER 4% TO BETWEEN 5% AND 6%

RELATIVELY LOW, BUT STILL BETWEEN 50,000 AND 75,000 MORE UNEMPLOYED PERSONS IN NC



## IMPLICATIONS FOR TRANSPORTATION

SHORT RUN: IF A RECESSION, TRAVEL REDUCTION AND POTENTIAL DROP IN GAS REVENUES; BUT ANY RECESSION WILL LIKELY BE SHORT AND MODEST

LONG RUN: NC WILL CONTINUE TO GROW AND REQUIRE MORE TRANSPORTATION INVESTMENTS

BUT: WHAT KIND OF TRANSPORTATION INVESTMENTS?

AND, HOW FINANCED?



# State Revenue Update: Ten-Year Forecast

Am na Cam eron

April 5, 2023

Connecting people, products and places safely and efficiently with customer focus, accountability and environmental sensitivity to enhance the economy and vitality of North Carolina

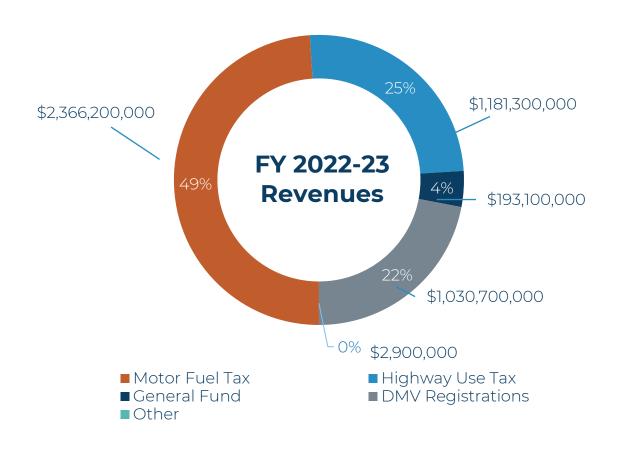
### **Highlights**

### Themes

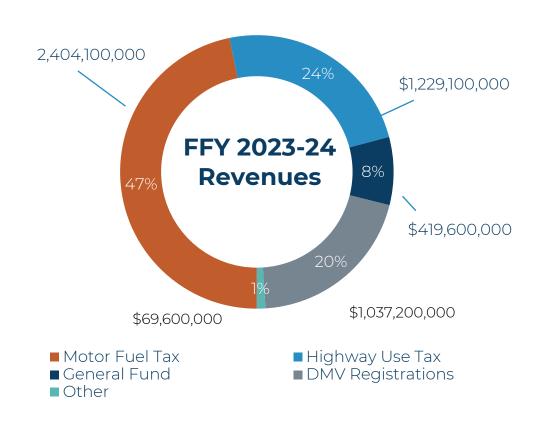
- Periods of economic slowing and periods of growth
- Statutory changes create revenue growth
  - Annual adjustment of motor fuels tax rate
  - Phase-in of sales tax proceeds
  - Quadrennial adjustment to DMV fees
- Population increases
- Long-term economic condition is stable/low growth (GDP, personal income, consumer prices, unemployment rate, federal funds rate)

\$5.2B	\$5.9B	\$6.4B
FY 2024	FY 2028	FY 2032

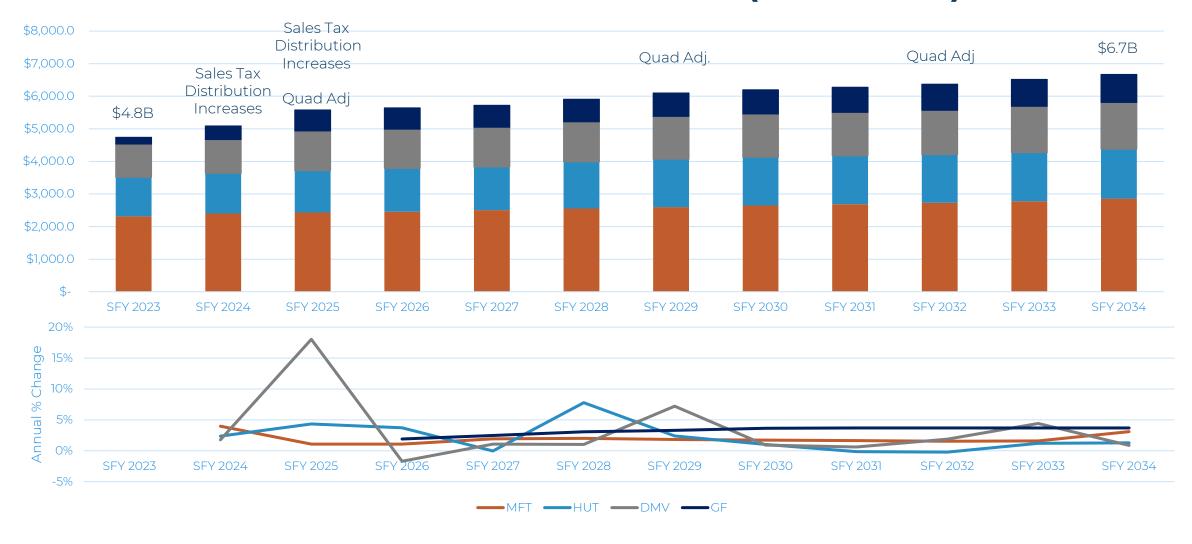
### Certified State Revenues (FY 2023) \$4.7 billion



# Estimated State Revenues (FY 2024) \$5.2 billion



### FY 2022-23 - FY 2033-34 Consensus Forecast (March 2023)



### Revenue Forecast Update

### **Motor Fuels Tax**

\$2.3B (FY2023) to \$2.86B (FY2034)

### What the future holds:

### **Negative revenue trends**

- Gallonage nearly flatlines
  - Vehicles are becoming more fuel efficient
  - Electric vehicles are increasing

#### Mixed revenue trends

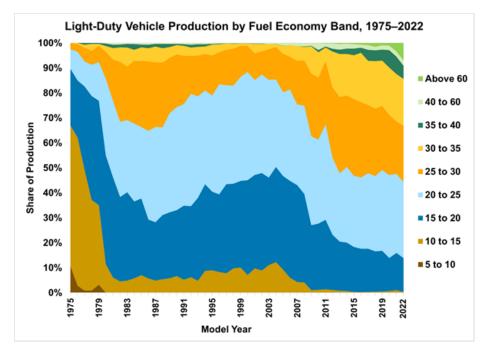
- While personal VMT grows, the rate of growth is slowing
- Individuals are taking more trips, but the trip distance is shorter

#### Positive revenue trends

- Population grows at a steady 1% each year
- Consumer preference towards lower MPG vehicles continues
- Commercial VMT grows

#### Blended Motor Fuels Tax Rate





14% OF 2022 model year light-duty vehicles had fuel economy of 35 MPG or higher (includes EVs) Source: EPA

### **Highway Use Tax**

\$1.2B (FY2023) to \$1.5B (FY2034)

#### What the future holds:

### **Negative revenue trends**

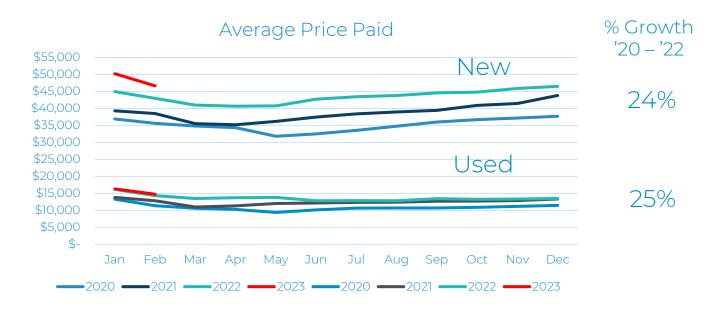
- New vehicle transactions down
- Used vehicle sales stagnant

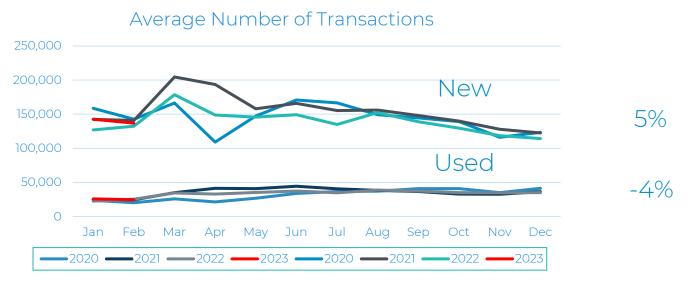
#### Mixed revenue trends

- Used auto spending lower in 2024, higher in 2025, moderate growth at midpoint, then stagnant/ declining
- Lease spending grows '25-'27, then declines

#### Positive revenue trends

 After post-inflation readjustment, new vehicle prices will grow





### **DMV Fees**

\$1.0B (FY2023) to \$1.4B (FY2034)

#### Quadrennial Adjustment 7/1/2020 7/1/2024 7/1/2028 7/1/2032 7.9% 18.9% 8.8% 8.6%

### Estimated Change in DMV Fees

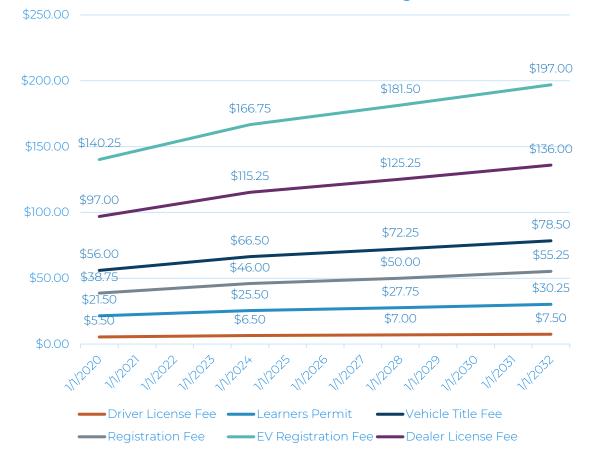
#### What the future holds:

### **Negative revenue trends**

- New and used vehicle transactions will suppress title fees
- The population is aging, with highest percent change in aged 65 and up and 85+
- Car ownership will decline due to advances in transit, population shift to urban areas, and increase in ride-hailing, ride-sharing, and subscription services.

#### Positive revenue trends

- Growth driven by quadrennial adjustment
- Excluding fee adjustment, DMV fees will continue to see minor YOY growth



### **Sales Tax**

\$207M (FY2023) to \$857M (FY2034)

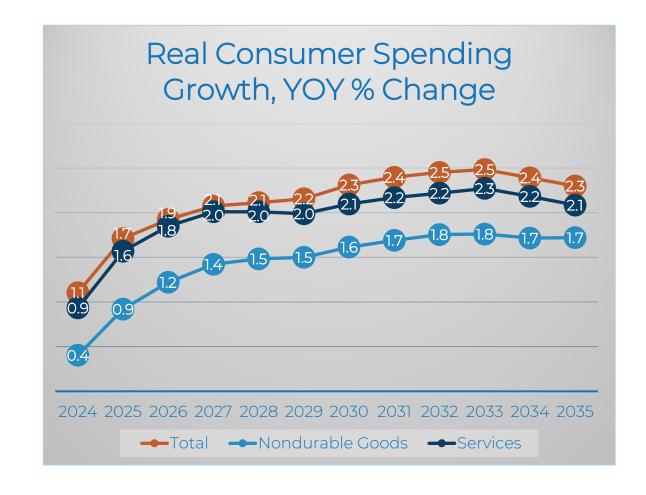
#### What the future holds:

#### Mixed revenue trends

 Motor vehicle lease growth is unstable YOY

#### Positive revenue trends

- Personal consumer spending returns grows slowly
- Percent of disposable income grows
- Core personal consumption expenses stabilize in 2025



### **Contact Us**


Amna Cameron accameronl@ncdot.gov 919-707-2851















ncdotcom



► NCDOTcommunications



ncdot\_comm

# Thank you!



# **NCDOT Toll Credits**

Leigh M. Wing

April 5, 2023

Connecting people, products and places safely and efficiently with customer focus, accountability and environmental sensitivity to enhance the economy and vitality of North Carolina

### What Are Toll Credits?

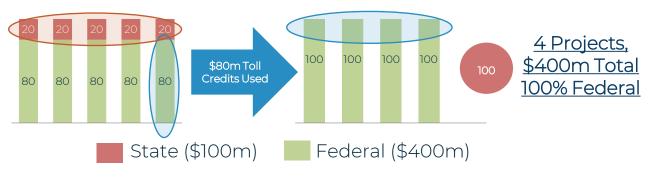
Toll Credits provide flexibility on how a Department of Transportation can allocate its federal dollars



### **Toll Credits ARE:**

- A tool the Department can use to increase the federallyfunded share of eligible projects, beyond the normal 80%
- Toll credits = toll revenues used to construct transportation infrastructure
- Reduce the number of projects it takes to utilize a given amount of federal appropriations



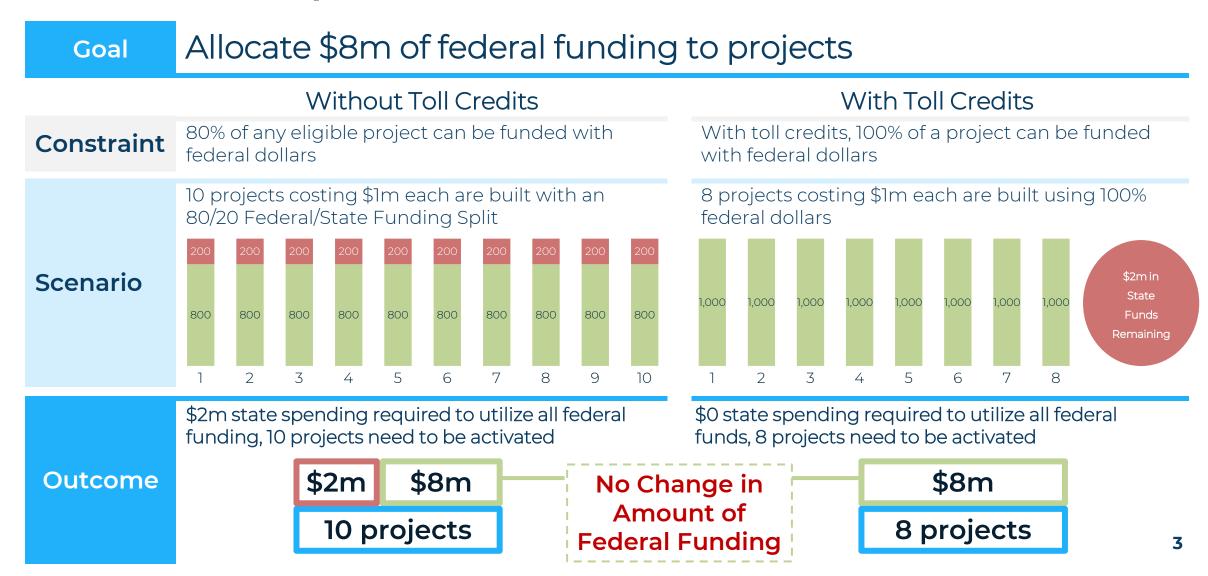


### (3)

### **Toll Credits are NOT:**

- Additional Federal funding
- An increase in the amount of total spend authority available to the Department

### **Toll Credits Example**



### **How Are Toll Credits Obtained?**

Toll Credits are earned when the Department spends toll revenues on eligible projects



The Department earns toll credits when toll revenues are used to build, improve, or maintain highways, bridges, or tunnels that serve interstate commerce



A 'maintenance of effort' requirement exists, evaluating the state's non-federal transportation capital expenditures to ensure continuity of investment of state resources

3

The amount of toll credits earned is **dependent on the federal vs non-federal funding split** of a project's cost



If **no federal funds were spent** on an eligible project:





Toll Revenues Expended



If **federal funds were spent** on an eligible project:





Toll Revenues Expended



Non-Federal % of Project Funding

### The Benefits of Using Toll Credits

Provide the Department with another tool to optimize use of available funding



- Provides opportunities to explore various scenarios to utilize toll credits to maximize benefits of both state and federal funding for DOT's capital program
- Toll credits can be used to concentrate the same amount of federal funds on fewer projects (funding up to 100% of a project instead of 80%)



### **August Redistribution**

- Toll credits provide the Department with more flexibility in August redistribution requests
- Using toll credits, NCDOT can concentrate
  the same amount of federal dollars on fewer
  projects, making it easier to gather a group of
  projects that maximize redistribution requests

# **Thank You!**



# HIGHWAYS COMMITTEE AGENDA

# BOARD OF TRANSPORTATION APRIL 5, 2023

TIME: Immediately following the EDIR and DMV Committees

**LOCATION: Room 150 (Board Room)** 

Members of the Board will participate in person or via Microsoft Teams.

Торіс	PRESENTER	Тіме
Call to Order Roll Call Declaration of Quorum Approval of the March 1, 2023 Meeting Minutes	Meagan Phillips Committee Vice-Chair	5 min.
Interstate Designation Process	Mr. Kevin Lacy, PE Director Office of Strategic Planning & Programming	30 min.
Other Discussion	Committee Vice-Chair Phillips	10 min.
Adjourn	All	



**DATE:** March 1, 2023 **TIME:** 3:00 PM **LOCATION:** Room 150 (Board Room)

MEETING CALLED BY	Committee Chair Dirk Cody
BOARD ATTENDEES	Members Meagan Phillips, Grady Hunt, Melvin Mitchell, Stephen Rosenburgh, Andy Wells, and Billy Clarke.

### **AGENDA TOPICS**

	eclaration of Quorum, Non-Conflict Statement and Consideration of the nutes – Committee Vice Chair Cody	
DISCUSSION SUMMARY	Committee Chair Cody called the meeting to order at 2:57pm. He declared a quorum was present. Chairman Cody stated that the November 2 <sup>nd</sup> minutes were distributed prior to the meeting, and if there are no additions or corrections, he would accept a motion that the minutes be approved as submitted.	
ACTIONS TAKEN	Committee Chair Cody asked for a motion to approve the November 2 <sup>nd</sup> meeting minutes. Board Member Billy Clarke made the motion to approve the minutes, and Board Member Melvin Mitchell provided the second. Members voted in favor of approving the minutes. The minutes were approved unanimously.	
2. Material Escalation Adjust Presented by Mr. Boyd T		
	The Highways Committee heard two presentations on March 1, 2023.	
	The first presentation, titled <i>Material Escalation Adjustments Update</i> , was provided by Mr. Boyd Tharrington, Director of Field Support. Mr. Tharrington discussed the Department's time-limited cost escalation program.	
	The program provided a way for contractors and vendors to request material price adjustments on eligible contracts.	
DISCUSSION SUMMARY	Background:	
	<ul> <li>Legislation: House Bill 103 was signed into law on July 11, 2022</li> <li>This legislation provided \$135 million to address the steep rise in material prices.</li> <li>NCDOT developed a document-driven process for claim submittals.</li> <li>A memorandum was sent to industry partners on July 12, 2022</li> <li>Distribution included prime contractors, subcontractors, and material suppliers.</li> <li>Requests for adjustments had to be submitted by September 10, 2022</li> </ul>	



#### Contract Eligibility Requirements:

- Contracts had to be awarded on or before March 1, 2022
- Contract performance had to be ongoing (not complete), or the final estimate was not paid by this date.
- Materials had to be purchased after July 1, 2020
- Materials had to be permanently incorporated into the work
- Vendors had to provide documentation to show price quotes for materials, invoices for materials, and/or purchase order contracts
- Adjustments were for materials only not for labor, transportation charges, profit, markup etc.

#### Claim Totals:

- The Department received 457 material escalation requests.
- Total amount requested was roughly \$143 million
- Vendors had the opportunity to appeal the initial review decision
- The Department received 223 appeals
- In total, the Department approved over \$98 million for eligible materials
- The most common reason for not approving requests was lack of documentation or poor documentation.

#### Subcontractors:

- 166 subcontractors submitted requests.
- Approximately \$56 million of the approved claims were for subcontractors.
- 55 subcontractors were certified DBEs (Disadvantaged Business Enterprises)
- Approximately \$19 million (or 20%) of the total approved amount was for DBEs

#### Next Steps:

- Supplemental agreements or lump sum price adjustments will be executed on all contracts with approved requests
- Agreements will document dollar values approved for each subcontractor and/or material supplier to ensure funds are passed through appropriately
- These funds are starting to pay out now
- Unused funds (roughly \$35 million) will be transferred to General Maintenance Reserve (GMR) per legislation

#### Discussion followed.



3. Roadside Environmental Unit: Beyond the Pavement Presented by Mr. David Harris, PE

#### Roadside Environmental Unit: Beyond the Pavement

The second presentation, *Roadside Environmental Unit: Beyond the Pavement*, was provided by Mr. David Harris, State Roadside Environmental Engineer. Mr. Harris' presentation highlighted three Roadside activities: (1) Rest Areas, (2) Aesthetics and Landscape Design, and (3) Litter Management.

#### Rest Area System

- Rest areas are considered part of the highway system
- NCDOT operates and maintains 59 rest area facilities across the state
- 9 of the facilities are also North Carolina Welcome Centers
- Approximately 24.2 million visitors last year
- Facilities are inspected and monitored to rate the condition of the facilities.
- Condition rating is used to focus repairs and renovation efforts
- NCDOT also tracks operational history to determine functionality, such as facility capacity and truck parking.
- Fiscal Year 2022 rest area costs were \$16.5 million

#### Rest Area Challenges:

- Truck parking
- Contractor issues: labor shortages and material costs
- Increasing operational costs: growing populations and visitation
- Social issues
- Funding challenges, especially for renovations and construction

#### Aesthetics and Landscape Design

- NCDOT Landscape policy and Aesthetics guidance manuals were discussed.
- Most projects are eligible for landscaping funds = 1% of construction costs
- Requires approval from the Chief Engineer
- Example landscape projects were highlighted
- Scenic by-ways were also reviewed: NC maintains 62 scenic by-ways

#### Litter Management

- ✓ Contracts: Correctional Enterprises and Contractors
- ✓ NCDOT Forces
- ✓ Adopt-A-Highway
- ✓ Sponsor-A-Highway
- ✓ Other volunteers

Discussion followed.

#### **DISCUSSION SUMMARY**



ACTIONS TAKEN	NONE TAKEN
4. ADJOURNMENT	Committee Chair Cody asked for a motion to adjourn the meeting.  Board Member Billy Clarke made the motion to adjourn. Board Member Andy Wells provided the second. The meeting was adjourned unanimously.

Meeting adjourned at 3:42pm



### **NORTH CAROLINA**

Department of Transportation



















# Interstate Designation Process

Kevin Lacy

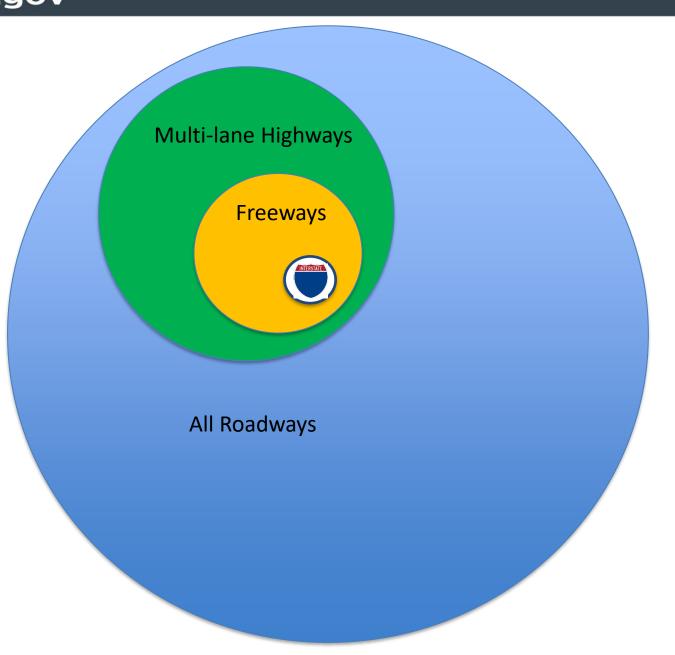
April 2023

# **Key Point**

• Interstates are freeways (or tollways) that have grade separated interchanges with limited access.

 Freeways also have interchanges and limited access but not all are built to interstate standards.

 There are many millions of dollars difference between Freeway standards and Interstate Standards.



Interstates \$\$\$\$\$/mile Freeways \$\$\$/mile Multi-lane Highway \$\$/mile Two Lane Roadway \$/mile

# **MOST IMPORTANT Key Point**

Interstate Designation Timeline Expectations

All expectations of the process from start to finish should be **DECADES** 

















### Two Paths

- Administrative Process Interstate System Route Designation (23 USC 103 c 4 A and 23 CFR Part 470)
- Congressional Process Interstate Addition as a High Priority Corridor (Section 1105 (c) of ISTEA)

# **Administrative Process**

- The NCDOT must coordinate and obtain a resolution from all local officials, County Commissions, and MPO's
- The NCDOT must request, through FHWA NC Division the addition to the Interstate system
- The route must be on the National Highway System (NHS)
- The route must meet Logical Addition Criteria
- The route must meet Interstate System design criteria
- The route number and addition must be approved by AASHTO(\*) and FHWA

# Logical Addition Criteria

- The route is a viable transportation route –Interstate Travel, Connect principle metropolitan centers for national defense and economic development
- Route should not duplicate another Interstate
- Route directly serves:
  - a) Major traffic generators (urban area over 100,000)
  - b) Major government centers
  - c) Principle Industrial Centers
  - d) Major Military Complexes
  - e) Major transportation terminals
- Route connects
  - a) Interstate to Interstate route
  - b) Interstate route to International boarder
  - c) Interstate route to major traffic generator
- The route meets Interstate Design Criteria

# Interstate Design Criteria

Control Access	Shoulder Width
Design Speed	Median Width
Minimum Number of Lanes	Recovery Area
Maximum Grade	Vertical Clearance
Minimum Lane Width	Horizontal Clearance

# What is the National Highway System (NHS)

The NHS includes the Interstate System as well as other roads important to nation's economy, defense and mobility

- Interstate
- Other Principal Arterials
- Strategic Highway Network (STRAHNET)- US strategic defense policy, defense access
- Major Strategic Highway Network Connectors Provide access between major military installations
- Intermodal Connectors
- NHS Route additions also have a formal process

# Interstate Corridors for North Carolina

### **Administrative Route Examples**

- I-540 Northern section of Raleigh outer loop from I 40 to I 87
- I-140 From I 40 in New Hanover County to US 17 in Brunswick County
- I-587/Future I-587 US 264 from Zebulon (Future I-87) to Greenville
- I-285 US 52 from Lexington to Winston Salem
- I-485 Charlotte outer loop
- I-840 Northern part of Greensboro loop from I-40/1-73 to I-40/I-85/I-785
- I-885 Durham County Eastend Connector from I-40 to I-85

# Congressional Process

- The United States Congress must designate route
- The NCDOT must request, through FHWA NC Division the addition of a high priority route to the Interstate System
- Approval for the addition of a high priority route to the Interstate System is left with the US Secretary of DOT
- The high priority route must meet Interstate System design standards
- Must be connected to an Interstate Route at one end and an NHS route at the other end.
- The route number must be approved by AASHTO

# High Priority Corridors for North Carolina

### **Congressional Route**

- I-73/74 through Winston Salem
- I-73- US 220 from VA State Line to NC 68 to I-40 to US 220 in Greensboro to US 1 Rockingham to SC Line
- I-74 I-77 in Surry County to US 52 to US 311 to US 220 to US 74 Rockingham to US 76 Whiteville to US 74/76 to SC Line
- I 87/ Future I 87 Raleigh-Norfolk Corridor; Raleigh, NC, to Norfolk VA
- I-785 / Future I-785 The Greensboro Corridor from Danville, VA to Greensboro, NC along US Route 29 (overlap with Route 29 Corridor)
- I-795 / Future I-795 US 117/ I-795 from US 70 in Goldsboro, to I-40 West of Faison
- I-42 / Future I-42 US 70 from I-40 Garner to Port at Morehead City
- Future I-685 US 421 corridor from Greensboro to I-95

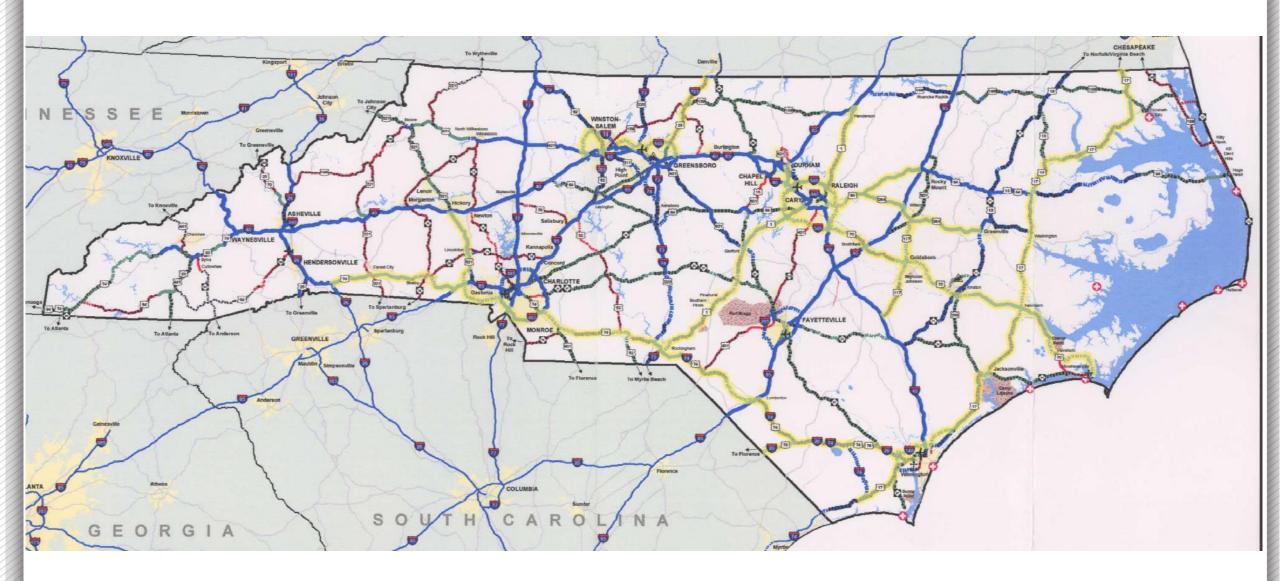


Figure from a 2004 study that the Traffic Engineering Branch completed looking at Conceptual Interstate Corridors.

# Questions?

We will be glad to have Interstate discussions at the local level



### INSPECTOR GENERAL COMMITTEE MEETING AGENDA

# BOARD OF TRANSPORTATION APRIL 5, 2023

TIME: 10:30AM - 11:45AM

**LOCATION: ROOM EIC** 

Members of the Board will participate in Room EIC or via Microsoft Teams.

Торіс	PRESENTER	ТІМЕ
Welcome	Andy Perkins, Chair	5 minutes
Call to Order		
Roll Call		
Declaration of Quorum		
Approval of November 2, 2022 Meeting Minutes		
Introduction of Inspector General, Lonnetta Raynor	Andy Perkins, Chair	5 minutes
<ul> <li>Status of OIG (November 2, 2022 – Present)</li> <li>Staffing Updates – CURT employee hired</li> <li>Engagements: completed         <ul> <li>Business Administration Procurement</li> <li>Physical Security – Badge Access</li> </ul> </li> <li>Single Audit – consultant reviewing engagements from outside CPA firms</li> <li>Single Audit Compliance Supplements</li> <li>Attestation Report – 01-31-23 completed</li> <li>Internal Audit Plan</li> <li>Investigations Unit update</li> <li>Questions</li> </ul>	Lonnetta Raynor, Inspector General  Wayne Davenport, Mgr. Karen Thomas, Mgr.	5 minutes 5 minutes 5 minutes
Adjourn	Andy Perkins, Chair	5 minutes



#### **INSPECTOR GENERAL COMMITTEE MEETING MINUTES**

DATE:	11-02-22	TIME:	10:30 am	LOCATION:	EIC Room or Microsoft TE	AMS
MEETING C	ALLED BY	Chairmar	n Perkins			
BOARD AT	TENDEES		mphy, Billy Clarke, Dii via TEAMS: Jerry Til	•	II, Allen Moran, Merrie Jo Alcoke.	Others

AGENDA TOPICS			
Call to Order, Roll Call, Declaration of Quorum, Non-Conflict Statement and Consideration of the August 10, 2022 Meeting Minutes – Chairman Perkins			
	Chairman Perkins called the Inspector General Committee Meeting to order.		
DISCUSSION SUMMARY	Chairman Perkins asked if everyone had read the minutes. Dirk Cody motioned that the minutes be approved. Melvin Mitchell seconded the motion. Motion carried.		
DISCUSSION SUMMANT	Chairman Perkins did a roll call and determined that a quorum was present.		
	Chairman Perkins recognized Lonnetta Raynor (Inspector General) and turned the meeting over to her.		
ACTIONS TAKEN	NONE TAKEN		
2. OIG Updates – Lonnetta Raynor			
	Lonnetta Raynor provided the Committee the following updates:		
	Staffing:		
	Currently two vacancies in the <i>Consultant Utility Railroad Turnpike</i> (CURT). Interviewing for one of the vacancies this week. All other units are fully staffed. On August 21, 2022, OIG obtained an outside consultant to assist with Single Audit desk reviews. OIG's total staff is 17. State Auditor's Office recommended OIG have a staff of 25 internal auditors. All staff is referenced as Internal Audit; however, not all staff conducts internal audits.		
DISCUSSION SUMMARY	Training:		
	Internal audit staff attended an AASHTO audit conference.		
	Engagements/Audits:		
	Internal audit is using the Auto Audit software. Internal audit has begun two new engagements: (1) P-cards and (2) Badges. <i>CARES Act Grants - Integrated Mobility Division (IMD)</i> has been completed and submitted. The findings with this engagement were larger than the findings for <i>CARES Act Grants –</i> Aviation. OIG is working with management regarding the findings.		



# INSPECTOR GENERAL COMMITTEE MEETING MINUTES

#### Activities:

Annual Audit Plan – submitted to OSBM website meeting the 09/30/22 deadline.

Annual Audit Attestation - submitted to OSBM website meeting the 09/30/22 deadline.

Self-Assessment Maturity Model (SAMM) – submitted to OSBM website meeting the 09/30/22 deadline.

Each committee member will be emailed a copy of the current audit plan.

Quarterly Attestation - submitted to OSBM website meeting the 10/31/22 deadline.

CURT is in the process of moving away from the approval of PO's and invoices. Hope to have this completed sometime the first of next year. CURT will then audit on the "backend". We also have the Hotline which is a valuable asset. Most of this process if electronic. OIG handles documentation through SAP. It was mentioned that some small firms may be limited with technology.

OIG is also in the process of taking another look at the current Charter and rewriting it to better reflect current activities by the various units.

#### Closing:

Billy Clarke reminded that we want to make sure we are transparent.

Pat Molamphy asked about P-card limits. Chairman Pekins gave an example of P-card limits at his place of employment. There is a process where items may be purchased that are below \$10,000. There is another process of items that can be purchased that are above \$10,000. Then there is another limit for \$25,000 and more.

Billy Clarke asked the District Engineer from the division that he represents to give a brief description of how things work in his department with P-cards. One of the big vendors that is used with P-cards is Grainger. Different employees have different dollar limits on their P-card depending on the need and usage of the P-card. All mechanics have P-cards to allow for efficiencies when purchasing parts needed for repairs. The business officer looks at the activity almost each day. It is possible that the P-card could be tailored for each division. Another division engineer spoke giving how P-cards work in his division. They are very similar. Allen Moran suggested that we keep DOT safe while making sure we allow for work to get done. P-cards are limited in what types of items may be purchased. So how many P-cards are out there and what are they purchasing?

#### **ACTIONS TAKEN**

#### **NONE TAKEN**

#### 3. Adjournment - Chairman Perkins



# INSPECTOR GENERAL COMMITTEE MEETING MINUTES

ACTIONS TAKEN	Chairman Perkins asked for a motion to adjourn the November 2, 2022 meeting.  Allen Moran made a motion. Pat Molamphy seconded. Motion carried.
	• •



# MULTI-MODAL TRANSPORTATION COMMITTEE MEETING AGENDA

# BOARD OF TRANSPORTATION WEDNESDAY, APRIL 5, 2023

TIME: IMMEDIATELY FOLLOWING THE DMV AND EDIR COMMITTEE MEETINGS

LOCATION: NC DEPARTMENT OF TRANSPORTATION HIGHWAY BUILDING

**ROOM EIC** 

Members of the Board will participate in Room EIC or via Microsoft Teams.

Торіс	Presenter	Тіме
Welcome		
Call to Order Roll Call		
Declaration of Quorum	Lisa Mathis, Chair	5 Mins
Approval of NOVEMBER 2, 2022, Meeting Minutes	Lisa Mathis, Chair	3 IVIII IS
Opening Remarks		
Funding Items	Multi-Modal Directors	10 Mins
Multi-Modal Updates	Julie White Deputy Secretary for Multi-Modal Transportation	5 Mins
Locally Administered Project (LAP)	David Wasserman, P.E. – STIP Unit	
Funding – BOT Multimodal Committee	Marta Matthews – Local Programs Management Office (LPMO)	30 Mins
	Matt Clarke, P.E. – Technical Services Unit	
	Ryan Brumfield – Integrated Mobility Division	
Q & A	Multi-Modal Committee Members	5 Mins
Adjourn	Lisa Mathis, Chair	5 Mins



# MULTI-MODAL TRANSPORTATION COMMITTEE MEETING MINUTES

DATE: NOVEMBER 2, 2022	TIME:	3:37 PM	LOCATION:	EIC Immediately Following the EDIR and DMV Committees Raleigh, NC Virtual / Microsoft
				Teams

MEETING CALLED BY	Chair Lisa Mathis
BOARD ATTENDEES	Board Member Brad Lail, Board Member Landon Zimmer, Board Member Leo Daughtry, Board Member Merrie Jo Alcoke, Board Member Allen Moran, and Board Member Tony Lathrop

#### **AGENDA TOPICS**

1. Call to Order, Roll Call, Declaration of Quorum, Non-Conflict Statement and Consideration of the September 7, 2022, Meeting Minutes – Chair Mathis			
DISCUSSION SUMMARY	Chair Mathis called the Multi-Modal Committee to order and asked for a motion to approve the September 7, 2022, minutes as distributed.		
ACTIONS TAKEN	A motion to approve September 7, 2022, minutes as distributed was made by Board Member Leo Daughtry and seconded by Board Member Valerie Jordan.  The Committee approved the meeting minutes unanimously.		
2. Multi-Modal Funding Items (PU	BLIC TRANSPORTATION, AVIATION, AND RAIL) – Multi-Modal Directors		
	Information was presented by the Integrated Mobility Division (IMD) Director, Aviation Division Director, and Rail Division Director.		
DISCUSSION SUMMARY	All funding items were recommended for approval by the Multi-Modal BOT Committee for Public Transportation, Aviation, and Rail Division.		
ACTIONS TAKEN	Motion to approve Public Transportation, Aviation, and Rail funding items was made by Board Member Landon Zimmer and seconded by Board Member Chuck McGrady.		
	The Committee approved the funding items unanimously.		
3. Multi-Modal Updates – Julie W	hite, Deputy Secretary for Multi-Modal Transportation		
DISCUSSION SUMMARY	FRA and NCDOT jointly hosted a Grade Crossing Safety and Railroad Trespass Prevention Workshop for three days this week. Sec. Boyette kicked it off which we appreciated as trespassing along railroad rights of way is the leading cause of rail related deaths in the U.S. while railroad crossing incidents are the second leading cause.		
	The General Assembly provided the Ferry system funding to address Labor Market challenges which has been implemented and should help address our vacancy challenges.		
	The agency sponsored and participated in the BikeWalkNC Summit in Greenville last week where our team were speakers and served as resources for those in attendance.		



# MULTI-MODAL TRANSPORTATION COMMITTEE MEETING MINUTES

ACTIONS TAKEN	None Taken		
Presentations – Ryan Brumfield, IMD Director, NCDOT'S Integrated Mobility Division and Jason Orthner, Rail Director, NCDOT Rail Division Update			
DISCUSSION SUMMARY	The Integrated Mobility Division Director and Rail Division Director presented updates about the S-Line Rail Corridor, which focuses on connecting urban communities and rural communities.		
ACTIONS TAKEN	None Taken		
4. Adjournment – 4:19 PM			
ACTIONS TAKEN  A motion to adjourn was made to adjourn by Board Member Daughtry and seco Member Zimmer.			



# Locally Administered Project (LAP) Funding – BOT Multimodal Committee

David Wasserman, P.E. - STIP Unit

Marta Matthews – Local Programs Management Office (LPMO)

Matt Clarke, P.E. – Technical Services Unit

Ryan Brumfield - Integrated Mobility Division

# **Topics**

- Locally Administered Projects (LAP) & Federal -Aid Funding
- LAP and NCDOT Oversight Process
- LAP Workgroup



# Locally Administered Projects (LAP) & Federal-Aid Funding

David Wasserman, P.E. STIP Western Region Manager

# **Abbreviations**

#### **Fund Sources**

- STBG-DA Surface Transportation Block Grant Direct Attributable (allocated to MPOs)
- TAP-DA Transportation Alternatives Program Direct Attributable (allocated to MPOs)
- CRP-DA Carbon Reduction Program Direct Attributable (allocated to MPOs)
- CMAQ Congestion Mitigation Air Quality
- BA Bonus Allocation
- NHPP National Highway Performance Program
- HSIP Highway Safety Improvement Program
- PL Planning Funds
- NHFP National Highway Freight Program
- PROTECT Promoting Resilient Operations for Transformative, Efficient, and Cost-Saving Transportation (Resiliency)

#### Other

- STI Strategic Transportation Investments
- IIJA Infrastructure Investment and Jobs Act

# LAP Project Selection

STI (Prioritization)

Locally Selected Process (STBG-DA, TAP-DA, CRP-DA, CMAQ, BA)

- MPO project discretionary process (varies by MPO)
- Some do a combined call, others do individual calls based on funding source

#### Statewide calls

- Carbon Reduction
- CMAQ

Federal law requires competitive process for TAP funds

Federal -Aid Funding Apportionment **NHPP** STBG **TAP HSIP** RAIL-PL**NHFP** CRP **PROTECT CMAQ** (3%) (2%) (<1%) (3%)(6%) HWY (55%)(24%)(4%) (3%)**XINGS** (<1%)

STBG-DA

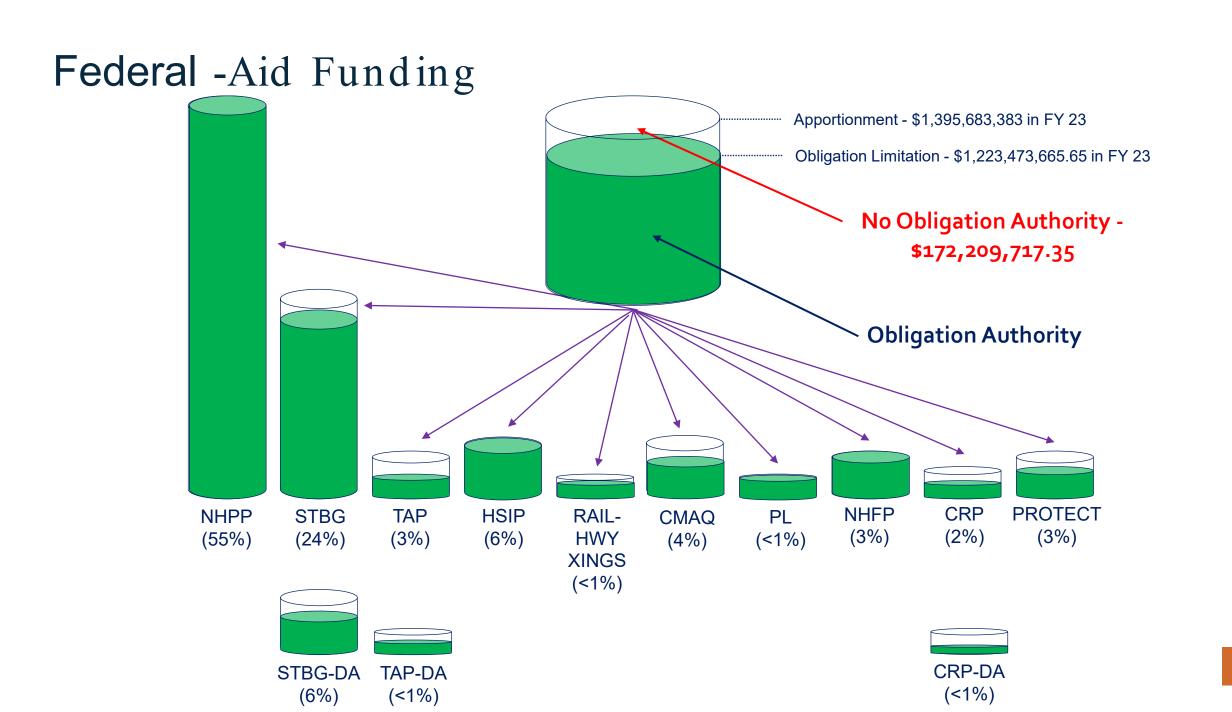
(6%)

TAP-DA

(<1%)

CRP-DA

(<1%)



# Ways NCDOT can lose federal funds

### Lapse

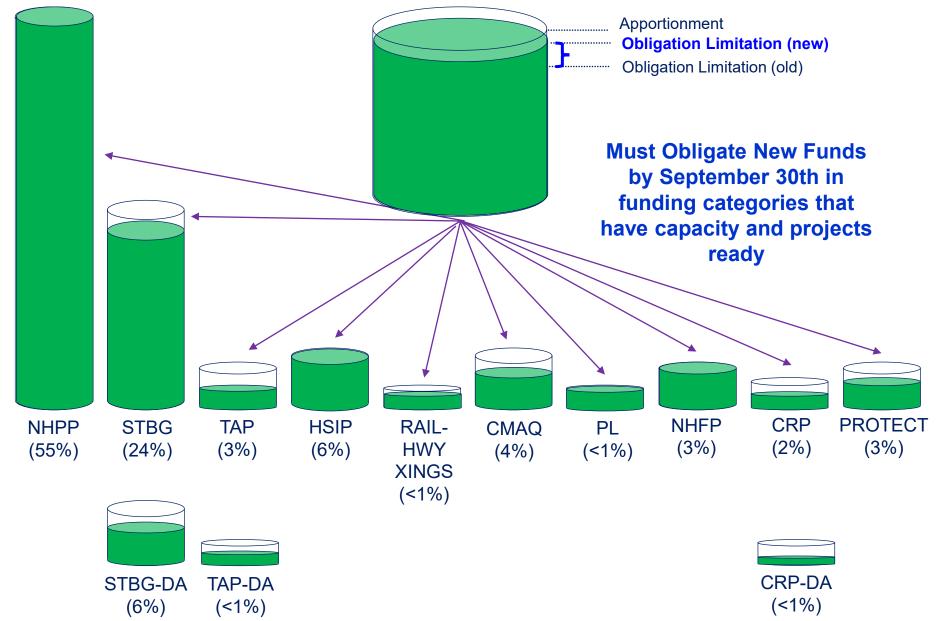
- Apportioned funds are available for 4 years. At the end of the 4
- FY 2017 \$4,067,845 of TAP funding lapsed
- After FY 2017, NCDOT began transferring unused TAP funds to prevent future lapses.
   \$47,962,999 has been transferred.
- IIJA modified transfer rules for TAP, making it difficult to transfer

#### Rescission

- Legislation enacted by Congress that cancels the availability of budget authority before
  it's set to expire (lapse)
- There was a 6/30/2017 rescission of \$2,458,105 of TAP funds
- There was a planned rescission in FY 2019 of \$7,569,000,000 nationwide (cancelled)

# Loss of opportunity in August Redistribution

August Redistribution



# August Redistribution results

- 2018 \$168M
- 2019 \$116M
- 2020 \$144M
- 2021 \$103M
- 2022 \$277M
- 2023 If NCDOT had projects ready in every category with remaining funds, our August redistribution request could be \$367M

# Discussion

# Locally Administered Projects (LAP) and NCDOT Oversight Process

Marta Matthews
Local Programs Management Office (LPMO)

## **Locally Administered Projects**

#### **Agreements**

- Project is programmed into the STIP
- Local Government Agency (LGA) requests a Municipal Agreement
  - Identifies scope of work and amount of funding based on what is programmed in the STIP
  - Outlines all responsibilities for LGA and NCDOT for project delivery
  - Identifies those activities that are eligible for reimbursement of funds
  - Executed between the Municipality and NCDOT

\*\*\*No work can begin until an agreement is fully executed\*\*\*

# **Locally Administered Projects**

#### **Project Delivery**

NCDOT, per our Stewardship and Oversight Agreement with FHWA, provides oversight to LGAs for Project Delivery, which includes review and approval of various steps:

- Procurement and contracting with Private Engineering Firms (PEF)
- Plan Review
- Environmental Documents
- Right of Way (ROW) Acquisition
- Utility Relocation / Railroad Coordination
- Contract Proposal and Estimate
- Bidding and Letting Construction Contract
- Construction Oversight
- Project Closeout
- Reim bursem ent of eligible costs

## **Locally Administered Projects**

#### **Funding Authorization**

Throughout the Project Delivery process, the LGA requests authorization of funds, based on the Municipal Agreement:

- Preliminary Engineering
  - may be authorized once the Agreement is executed
  - Reimburses costs of a PEF performing any part of pre -construction
- Right of Way / Utility
  - May be authorized once the environmental document is approved and ROW plans are complete
  - Reimburses costs of ROW Acquisition (including those services needed for appraisals and negotiation)
  - Reimburses costs of eligible utility relocation (generally above -ground utilities)

#### Construction

 May be authorized once the environmental document is approved, a final PS&E package (plans, specifications, and estimate) is approved, and we have ROW certification and Utility certification/RR Coordination on file.

\*\*\*Costs incurred prior to Funding Authorization are not eligible for reimbursement\*\*\*

## **Locally Administered Projects**

#### **Current Policies and Procedures**

- NCDOT BOT policy ( A.09.0101) requires the LGA to deliver all locally selected (MPO/RPO selected projects)
  and to provide the non -federal match
  - Requests for NCDOT to administer pre -construction and construction activities may be considered on a case-by-case basis.
  - Policy does not apply to projects prioritized and selected by the NCBOT, but our general operating
    policy is to treat those projects in the same way.
- LPMO provides
  - Municipal Agreements and any supplemental agreements
  - Technical assistance and oversight to the LGAs through the existing Handbook and various training sessions, primarily hosted by the planning organizations.
  - Process documents and template letters for both LGAs and internal staff.
  - A resource to internal staff on questions and guidance on appropriate oversight.
- Division Project Managers provide
  - Technical requirements and review (plans, environmental, right of way, specifications, construction oversight, reimbursement of ROW and construction costs)
  - Schedule management
  - Close-out of project with FHWA

#### **ISSUES with LOCAL PROJECT DELIVERY**

Failure of LGAs to obligate funding in the year in which it is programmed.

#### Multiple reasons:

- Lack of budget to cover actual costs
- Unrealistic schedule (i.e., all phases program med in one year)
- Lack of com m itm ent by LGA in term s of priority and resources (staff turn over)
- General lack of knowledge of project delivery, which tends to slow everything down
- Other...

# Locally Administered Projects (LAP) Workgroup

Matt Clarke, PE
Technical Services Director

## LAP Workgroup

- Organized in December 2021 to address issues with Local Project Delivery
- Workgroup identified NCDOT staff, Planning Organizations, Local Governments, and FHWA as the key stakeholders
- Initial group was 11 but has expanded to about 23 members
- Organized three subcommittees
  - Selection, programming and funding
  - Project Development (pre -construction)
  - Project Delivery (construction and close -out)
- Extensive brainstorming of the variables affecting LAP and potential focus areas for improvement.
- Consensus of group was to first develop a survey that could be shared with a larger audience to gain a more comprehensive perspective on LAP issues.

# **LAP Workgroup**

- The Workgroup paused in November 2022
- Management suggested bringing on a consultant to assist with LPMO duties.
- It was determined that a PEF could provide dedicated staff to facilitate/expedite the LAP improvement initiative.
- In developing a scope of services, LPMO proposed the following programmatic tasks:
  - Complete data collection and processing and conduct targeted stakeholder meetings
  - Condense and outline improvement focus areas and begin developing deliverables
  - Update existing Local Programs Management Handbook
  - Develop guidance and training protocol for internal staff to ensure appropriate oversight of LAPs
- A consultant has been selected, we're finalizing a scope and we anticipate the firm to be under contract by late spring.

# **Moving Forward**

The LAP Program is complex with multiple phases, numerous variables in each phase, and varied partners at different levels of ability.

To improve as a whole, overall improvement is needed in the following:

- Improved screening, selection, estimating and scheduling of candidate projects
- Consistent training in each phase of LAP delivery (internal and external)
- Additional staff resources (Internal and external)
- Potentially protocols for de-program ming projects that do not progress through the LAP process

# **Transportation Alternatives Program (TAP)**

Ryan Brumfield
Integrated Mobility Division

# Transportation Alternatives Program (TAP) Overview

- Federal funding provided to states and MPOs to support design and construction of multimodal projects.
- Set-aside from the federal Surface Transportation Block Grant (STBG) program.
- Pre-determined set -asides and suballocations:
  - Recreational Trails Program
  - 41% for use any where in the state administered by NCDOT
  - 59% suballocated based on population MPOs administer funds for urbanized areas over 200,000 population

# **TAP Funding Trends**

- Bipartisan Infrastructure Law (BIL) increased TAP funding levels by 60-70%
- Statewide TAP funding increased from \$22M to \$35M per year
- Average annual TAP obligations have been \$18.3M the past 6 years

Year	<b>TAP Funds Obligated</b>
2017	\$8,077,687
2018	\$24,371,735
2019	\$45,756,364
2020	\$(101,685)
2021	\$16,371,445
2022	\$15,168,274
Total over 6 years	\$109,643,820
Average	\$18,273,970

# **TAP Projects in NC**

- Projects selected through Strategic Prioritization that meet TAP eligibility criteria.
  - Typically bicycle and pedestrian improvement projects.
- ADA sidewalk curb ramp installation by Highway Divisions.
- MPOs administer independent selection processes to choose projects in urbanized areas.
- Projects selected by MPOs or through STI are typically locally administered and matched with local funds.

# **TAP Project Delivery Issues**

- Low delivery rate compared to other programs.
- Key reasons for delivery issues include:
  - Local capacity to administer projects.
  - Changes in local leadership before project proceeds.
  - Local match constraints.
  - Inflation.

Of 69 projects selected in the P3 cycle of STI (2016) and programmed with TAP funds, only a few have been delivered.

Over half did not move forward and were deleted from the STIP.

# Recent Efforts to Improve TAP Project Delivery

- The Integrated Mobility Division (IMD) surveyed local agencies and NCDOT Highway Divisions regarding all TAP projects for a status update and assessment of challenges.
- Projects were categorized based on delivery status and challenges impacting delivery.
- Acceleration plans are under development for each project.
- IMD retained consultant support to manage implementation of the acceleration plans.
- Creative solutions to accelerate fund obligation and delivery include
  - Increasing direct support from NCDOT to design and administer projects.
  - Flexing TAP funds from FHWA to FTA for projects near transit facilities.

Thank you!